

ROS GOLDE

EMENT

N×ASTR





2022



FFICIAL ASTROS

GI

HOUSTON★**ASTROS**

2023 SCHEDULE









AUGUST	SUN	MON	1	7:10	2	1:10 C	3	6:15 K	4 6:05	5 12:05
AU	6 12:35	7	8	6:05	9	6:05	10	11:35	11 7:10 Â	12 6:15 Â
	13 1:10 Â	14 5:40	15	5:40	16	5:40	17		18 7:10 S .	19 6:10 S
	20 12:05 S	21 7:10	22	7:10	23	7:10	24	1:10	25 6:10 1	26 5:10 頂 .
	27 12:40 到 _	28 6:10	29	6:10	30	3:10	31			
	SCHEDULE AS D SUBJECT TO CH			AWAY	1					



ON THE COVER:

Coaching Staff

The 2023 Houston Astros, the reigning World Series Champions, are led by Manager **Dusty Baker**, who's guided the club to three postseason berths in his three years at the helm. Overall, the Astros have made the postseason in a club record six consecutive seasons, and have played in the World Series in four of the last six seasons, winning twice (2017, 2022).

Baker, who enters the season ranking ninth all-time in Major League history in managerial wins, also ranks fourth all-time in postseason managerial wins (51), including a 28-14 (.667) record in the postseason with the Astros. By virtue of the Astros winning 105 games last season, Baker became just the fourth manager in MLB history to win 100 games in a single season in both leagues (also, Sparky Anderson, Whitey Herzog and Tony LaRussa). A steadying presence for the Astros since his arrival, Baker is making his second straight appearance on the club's Media Guide.

Second baseman **Jose Altuve**, returns to the Astros Media Guide cover for the ninth time in his career (also, 2013, 2015-19, 2021-23) and the third consecutive. Altuve is coming off his eighth career All-Star season, which is a franchise record, topping Hall of Famer Craig Biggio (seven selections).

Perennial MVP contender and the Astros third baseman **Alex Bregman** is making his third appearance on the cover (also, 2019, 2021), while left fielder **Yordan Alvarez** returns for his second (also, 2020).

Two breakout stars from the 2022 season will be making their debuts on the Astros Media Guide cover in shortstop **Jeremy Peña** and starting pitcher **Framber Valdez**. Peña had a magical rookie season in 2022, which culminated in him earning the MVP of the American League Championship Series and the World Series. Valdez also had a stellar 2022 season, in which he served as the Astros Opening Day starter, was the winning pitcher in the All-Star Game and starred in an undefeated postseason.

TABLE OF CONTENTS:

All-Star Games 413 1968 All-Star Game 413
1968 All-Star Game 413
1986 All-Star Game 414
2004 All-Star Game 415
All-Star Selections 391
All-Time Roster 394
Attendance Records 378
Astros Attendance in Houston 380
Astros Attendance on the Road 380
Home Series Attendance 380
Monthly Attendance 378
Team Series Attendance 379
Top 10 Postseason Home Crowds 381
Top 25 Reg. Season Home Crowds 381
Year-by-Year Attendance 378
Awards
BBWAA Awards 388
Gold Glove Award Winners 390
MVP Winners
Pitchers of the Month 391
Player Development Awards 226
Players of the Month391
Batting Records
Hitting Streaks
Individual Batting 341
Season and Career Top 10 355
Single-Season Leaders by Position 385
Team Batting346
Year-by-Year Individual Leaders 359
Year-by-Year Team Statistics 361
Best Win-Loss Records by Game 377
Birthdays222
Broadcasters
Current

All-Time Roster 394
Current Staff
Communications Staff 433
Community
Astros Foundation 4
Astros Youth Academy 6
Community Leaders 5
Doubleheaders All-Time 374
Fielding Records
Individual Records 351
Team Fielding 352
Front Office
Staff Directory 10
Executive Bios 14
History and Records 307
Houston's Major League History 316
Retired Numbers 308
Stadium History 326
Uniform History 327
Home Runs
Double-Digit Rookie Homers 363
Grand Slams
Inside-the-Park Home Runs 370
Walk-Off Home Runs 369
Last Time It Happened 335
Last Trade With 405
League Leaders 371
Managerial History 376
Media Information 425
Media Wall of Honor 331
Minute Maid Park 435
Ballpark Information 436
By the Numbers/Dimensions 440
Construction Facts 440

Home Run Distance Leaders 406
Leaders
Seating Diagram 442
Obituaries, 2021 276
Opening Day
Game Results
Lineups
Opponents
Orbit
Pinch-Hitting Records 350
Pitching Records
20-Game Winners/No-Hit Games 373
Individual Pitching 344
Team Pitching 348
Season and Career Top 10 357
Year-by-Year Individual Leaders 360
Year-by-Year Team Statistics 362
Player Biographies
Postseason Game Logs 409
Rookie Records
Batting/Pitching 350
Rules
Media Guidelines 426
MLB Retractable Roof Guidelines 441
Scouting and Player Development 223
Affiliate Directory 224
Minor League Coordinators 227
Minor League Players
Scouting Staff 227
Season in Review, 2021 261
Spring Training 417
Sweeps Charts
Win-Loss Records 352
Year-by-Year Results 376

ALL RIGHTS RESERVED, COPYRIGHT 2023, HOUSTON ASTROS BASEBALL

The Houston Astros official 2023 Media Guide was printed on March 18, 2023. It was prepared by the Astros Communications Department with information available by that date. Statistics were generated by the Major League Baseball, MLB.com, Mil.B.com, Baseball-Reference.com, the Elias Sports Bureau, STATS, Inc, and Fangraphs.com. For more information and updates on materials, please contact the Astros Communications department.

Editor: Steve Grande

Editorial Assistance: Anita Sehgal, Gene Dias, Rachel Caton, Meshach Sullivan, Ryan Posner, Hunter Hippel, Matt McCarthy

Cover, Interior and Additional Graphics: Anita Sehgal, Jason Wooden, Alex Herko, Ruben Valdez, Clint Self, Jake Chambers, Larry Provitt **Photography:** Cato Cataldo, Evan Triplett, Getty Images, Major League Baseball

Printing: Absolute Color

PARK

CONTENTS

9

ASTROS IN THE COMMUNITY

CEMENT THE DY

CTROS A GOLDEN ERA 9090 HO

OVERVIEW

® HOUSTON★ASTROS **GOLDE**

The Astros Foundation and Community Relations team manage a wide variety of community and charitable programs that focus on supporting youth baseball and softball, honoring members of our nation's military and veterans, aiding in the fight against childhood cancer, and helping address pervasive issues in our society such as homelessness and domestic violence. These efforts are an investment in the Houston community and speak to a culture of giving back that touches every facet of the Astros organization.

2022, the first full season under the leadership of Paula Harris, Executive Director, Astros Foundation and Senior VP of Community Affairs was a very successful one for the Foundation, as \$5.3 million was donated to community programs. The Astros also embraced the community of Uvalde, Texas, after the shooting at Robb Elementary School, engaging in community activities, having a Uvalde Strong Day at Minute Maid Park, making 2023 Astros Caravan stops in the community and making Uvalde Little League a Community Leader Little League.

A cornerstone of the Astros Foundation is the Astros Youth Academy, which offers local youth an opportunity to learn about and experience the game of baseball and softball. In 2022, the Astros Youth Academy softball team made it to the finals of the MLB Reviving Baseball in Inner Cities World Series Championship.

Each year, the Astros Foundation continues to grow the Community Leaders program, which provides young baseball and softball players with the environment and resources they need to develop mentally and physically.

Through fundraising and volunteer efforts, the Astros Foundation supports many local non-profits, dedicating thousands of volunteer hours each year.

In 2017, the Astros Foundation was awarded the Allan H. Selig Award for Philanthropic Excellence, Major League Baseball's highest recognition of the charitable efforts of its clubs, for the Astros Community Leaders program.

To learn more about the Astros Foundation and community programs, please visit www.astros.com/community or www.astros.com/foundation. Also follow along on social media, on Twitter: @AstrosCares, Facebook: Facebook.com/AstrosFoundation and Instagram: astrosfoundation.



ASTROS IN THE COMMUNITY

ASTROS ITEMS

○ HOUSTON ★ASTROS

The Astros' commitment to our community includes assisting qualified local 501(c)(3) nonprofits with their fundraising efforts through in-kind donations, including promotional or autographed items, tickets or ballpark related in-kind experiences. All requests must be made online. Information is available at Astros.com/community.



ASTROS PLAYER, ALUMNI AND FRONT OFFICE APPEARANCES

Astros players, alumni, owners and executives make a select number of appearances throughout the year. Businesses and groups who wish to request an appearance by an Astros player, alumnus or front office member should complete and submit an appearance application at least four to six weeks prior to the proposed event. The application should include detailed information on the event including specific date, time, exact location of the appearance, how many people will be in attendance and the purpose of the event. The Astros online appearance request forms are available at www.astros.com/community.



THE ASTROS FOUNDATION

The Astros Foundation is the official 501(c)(3) team charity of the Houston Astros. We seek to harness the passion of our fans to support youth sports and education programs, the recognition/honor of our nation's military, childhood cancer and domestic violence awareness and efforts to reduce homelessness. Our cornerstone initiatives include the Community Leaders program, the Astros MLB Youth Academy and the Astros RBI Program (Reviving Baseball in Inner Cities).

○ HOUSTONASTROS

GOLDE





STROS GOLDEN ER



The Astros Foundation hosts several marquee events throughout the year, including the Diamond Dreams Gala, Share2Care 50/50 Raffle, The MVP Series, the Astros Foundation/AT&T SportsNet Charity Broadcast and more.









ASTROS COMMUNITY LEADERS



Developed by Astros Owner and Chairman Jim Crane, the Community Leaders program seeks to provide the next generation of young athletes with the environment and resources they need to develop physically and mentally. Baseball and softball teach young players the importance of teamwork, perseverance and commitment, principles that will serve them not only on the field, but throughout their lives.

The Community Leaders program has grown significantly since its inception in 2013. Through the help of its generous corporate partners, the program now impacts thousands of children and their youth baseball and softball leagues throughout the city, providing additional resources, instructional player and coaching clinics, infrastructure enhancements, uniforms and equipment. The Community Leaders program has expanded its footprint and scope to include established community centers and youth programs throughout Greater Houston, and down to Uvalde, Texas, and provides tens of thousands of uniforms and equipment to children at no cost.

For its efforts, the Community Leaders program received the 2017 Allan H. Selig Award for Philanthropic Excellence, Major League Baseball's highest honor for the charitable efforts of its clubs.



○ HOUSTON ★ ASTROS





ASTROS YOUTH ACADEMY 2801 VICTORY DRIVE, HOUSTON, TX 77088

ENT THE DYNASTY

The Astros Youth Academy is the cornerstone of the Astros Foundation with the initiative to provide youth baseball and softball to the young athletes in the Greater Houston Area. The Academy's experienced staff serve over 20,000 participants providing free baseball and softball instruction, life-skills training, academic support, and initiatives to young athletes year-round. The Astros Youth Academy staff plays a vital role in the expansion and development of the Foundations' Community Leader program.

The Academy is also home to the Houston Astros RBI program and host summer camps and year-round clinics. Astros RBI is in its 10th year as an Astros Foundation-run program. The Astros RBI program has established a legacy of success nationally, particularly the Astros RBI Softball Team, which has won three recent MLB RBI World Series titles (2018, 2019 and 2021). The Astros RBI Senior Boys advanced to the MLB RBI World Series in 2014, 2015, 2016, 2017, and 2022 and the Junior Boys advanced to this prestigious event in 2015, 2016, 2017 and 2018.

Since 2014, over 200 RBI members have received baseball or softball opportunities to continue playing at the collegiate level, with 31 AYA members receiving baseball/softball college opportunities in 2022. Since 2015, 9 RBI members have been drafted by Major League Baseball teams.



O HOUSTON * ASTROS - COLDEN E DESIGNATION GCHAMPS









ASTROS FOUNDATION IN 2022

The 2022 season, the first full year under the leadership of Paula Harris, Executive Director, Astros Foundation and Senior VP of Community Affairs was a very successful one for the Foundation, as \$5.3 million was donated to community programs.

The Astros also embraced the community of Uvalde, Texas, after the shooting at Robb Elementary School, engaging in community activities, having a Uvalde Strong Day at Minute Maid Park, making 2023 Astros Caravan stops in the community and making Uvalde Little League a Community Leader Little League.

The Astros Foundation participated in granting the 10,000th wish for the Make-a-Wish Foundation Texas Gulf Coast and Louisiana on Oct. 4 at the Astros game against the Philadelphia Phillies. The wish kids ranged in ages from 12 to 18 and signed a one-day contract, were presented with custom Astros jerseys and special goodies, and enjoy the opportunity of a lifetime to meet players during batting practice prior to the start of the game, among many other special activities.

The 2022 Astros Foundation Charity Game, presented by AT&T SportsNet was once again a successful event for the Astros, as proceeds from the telecast benefitted the Astros Foundation, the Boys and Girls Club of Greater Houston, Kids' Meals and the Uvalde Little League.

The Astros Foundation also put on the Diamond Dreams Gala presented by Chevron in November of 2022, a wonderful night of fundraising for the Astros Foundation and New Hope Housing, an organization combatting homelessness by providing housing and support services for those in need. The event featured a fantastic dinner, live and silent auctions and a concert by Boyz II Men.

The Astros Foundation could not have had the success they did in 2022 without World Champion Volunteers, a group of over 2,800 that served over 19,000 hours at 626 events for over 94 partner organizations. The Astros volunteers were named the 2022 Volunteer Group of the Year by Kids Meals.

Additionally, in February of 2023, the Astros Foundation and Minute Maid Park hosted the first Cactus Jack HBCU Classic, a round-robin collegiate baseball tournament featuring six Historically Black Colleges and Universities (HBCUs).



○ HOUSTON * ASTROS











ORBIT

EN BRA SO SO HOUSTON * ASTE

OO MASCOI

Height: Can you really put a measurement on FUN?
Weight: A lot less in outer space
Species: Homerunus Spectacularus
Birthplace: Foul Territory of the Grand Slam Galaxy
Age: How long is a light-year?

Since rejoining the team in 2012 as the official mascot of the Houston Astros, Orbit has quickly become one of the most popular mascots in baseball and all of sports! During pregame, you can often find him giving a fun Astros "welcome" to top athletes, entertainers and dignitaries from around the world. During the game itself, be on the lookout for some of Orbit's signature shenanigans which can happen on the field or even right next to you in the stands.

Whether it's on the dugout, in the stands or on the field, Orbit's hilarious hijinks have garnered attention from some of the world's top media outlets, including ESPN, MLB Network, FOX Sports, CBS Sports, SB Nation, Yahoo! Sports, The Huffington Post, USA Today, E! Online, MTV, and GQ Magazine to name a few! Many of these performances can be found online, where their respective videos have collectively garnered nearly two billion views.

Orbit's contributions don't stop on the field. In the community, Orbit makes nearly 300 appearances a year! These include everything from public appearances such as

NOTES

- · He's a two-time World Series Champion!
- · Starred in an ESPN "This Is SportsCenter" commercial.
- Has been named the Best Mascot in Houston by the Houston Press on three occasions.
- Is a three-time nominee of MLB.com's "Greatness in Baseball Yearly Awards" (GIBBYs).
- Is a two-time winner of the GameOps.com "Best Mascot" Award.
- Selected as the only mascot to represent MLB's All-Star team in the 2014 Japan All-Star Series and the only mascot to represent MLB in the Inaugural MLB Cub in Taiwan.
- Was the winner of the inaugural "Mascot Madness" contest by Yahoo! Sports.
- · Voted "Sexiest Alien Alive" by Extraterrestrial Magazine.

community festivals and parades, to private events such as corporate events and birthday parties. Orbit also has been known to participate in a number of promotional stunts throughout the year, including taking on the BP MS 150 bike ride from Houston to Austin, rappelling down the side of the Four Seasons hotel, and tag-teaming events such as the Houston Marathon and the Cypress Triathlon with other Houston-area mascots. Additionally, Orbit offers a series of educational assembly shows geared toward elementary schools that cover topics such as literacy, anti-bullying, having character, making smart choices during Red Ribbon Week, STEM and preparing for the STARR test.

In 2019, Orbit joined the team on their trip to Monterrey, Mexico, as they played the Los Angeles Angels as a part of MLB's International Series. This was Orbit's fourth international trip, including a trip to Japan (2014) and Mexico (2016) and Taiwan (2018).

In 2017, Orbit released his very first children's book, Orbit's First Day of School! The book covers topics such as making new friends, how to handle bullies, embracing differences, celebrating strengths and practicing respect. They are available for purchase exclusively at the Astros Team Store at Minute Maid Park.

ORBIT APPEARANCES

Book Orbit for your next event! He does school shows birthdays, corporate events, Bar-Mitzvahs, sorority inductions, surprise haircuts and potty-training celebrations just to name a few!

For more information, please call 713-259-8303 or visit www.astros.com/orbit. You can also find Orbit on Facebook, Twitter, and Instagram @OrbitAstros!



EXECUTIVE OFFICE

⊕ HOUSTON *ASTROS < GOLDEN

Owner and Chairman	Jim Crane
Senior Vice President, Business Operations	
Senior Vice President, Community Affairs and Executive Director, Astros Foundation	
Senior Vice President, Corporate Partnerships	
Senior Vice President, Affiliate Business Operations	Creighton Kahoalii
Senior Vice President, General Counsel & President of Astros Golf Foundation	Giles Kibbe
Senior Vice President, Marketing and Communications	Anita Sehgal
Senior Vice President, Marketing and Communications	Michael Slaughter
Vice President, Affiliate Operations	Thomas Bell
Vice President, Accounting	
Vice President, Tax	
Vice President, Communications	Gene Dias
Vice President, Stadium Operations	Bobby Forrest
Vice President, Information Technology	Chris Hanz
Vice President, Foundation Development	
Vice President, Merchandising and Retail Operations	Tom Jennings
Vice President, Ticket Sales & Services	P.J. Keene
Vice President, Finance	Doug Seckel
Vice President, Human Resources	Jennifer Springs
Vice President, Event Sales and Operations	Stephanie Stegall
Vice President, Business Strategy and Analytics	Jay Verrill
Vice President, Marketing	Jason Wooden
Paralegal	Jessi Merlo
Business Analyst	
Executive AssistantsEileen	Colgin, Mary Kate Hail
Administrative Assistant	Brittany Redeaux

BASEBALL OPERATIONS

General Manager	Dana Brown
General ManagerAssistant General Manager	Andrew Ball
Assistant General Manager	Bill Firkus
Assistant General Manager	Charles Cook
Special Assistant to the General Manager	Craig Biggio
Special Advisor to Baseball Operations	Will Sharp
Director, Latin American Operations	Caridad Cabrera
Director, Minor League Operations	Derrick Fong
Director, Player Development	Sara Goodrum
Director, Player Personnel	Matt Hogan
Director, Research and Development	Sarah Gelles
Director, Amateur Scouting	Kris Gross
Director, International Scouting	Brian Rodgers
Manager, Travel	
Manager, Baseball Operations	
Manager, Baseball Technology	Sam Visser
Manager Player Development	
Manager, Player Personnel	Aaron Del Giudice
Senior Advisor, Latin American Development	
Coordinator, Baseball Operations	Natan Cristol-Deman
Coordinator, Dominican Academy Operations	
Coordinator, Minor League Operations	Rafael Soto
Assistant, Latin American Operations	
Analyst/Coordinator, Player Evaluation	Cam Pendino
Amateur Scouting Coordinator	TJ. Tullis

BASEBALL OPERATIONS, RESEARCH AND DEVELOPMENT

Program Manager, Research and Development	Catherine Cage
Senior Analyst, Research and Development	Ryan Ferguson
Senior Architect, Research and Development	Andy Dysart
Senior Architect, Research and Development	
Manager, Research and Development	Adam Brodie
Manager, Software Development	Kenneth Krampoa
Senior Developer	Jason Christian
Senior Front-End Developer, R&D	Charlie Young

Senior Machine Learning Engineer, Research and Development John Rub Data Engineer Jonathan Sande Analyst, Biomechanics Bradley Moore, Michael Poz. Analyst, Sports Science Daniel Kurtzer, David Pajo Analyst, Sports Science Daniel Kurtzer, David Pajo Analyst, Sports Science Daniel Kurtzer, David Pajo Analyst, Sports Science Max Bay, Connor Kurcon, Arjun Ravid Pajo Analyst, Sports Science Max Bay, Connor Kurcon, Arjun Ravid Pajo Analyst, Sports Science Max Bay, Connor Kurcon, Arjun Ravid Pajo Analyst, Sports Science Max Bay, Connor Kurcon, Arjun Ravid Pajo BROADCASTING Manager, Broadcasting Ginny Grand TV Announcers Machine Maximum Geriff Blum, Todd Kale Radio Announcers Geriff Blum, Todd Kale Radio Announcers Ford, Steve Sparl Spanish Radio Announcers Francisco Romero, Alex Trevin Radio Produce/Fingineer Matt Both BUSINESS OPERATIONS Senior Director, Risk Management Manager Clubhouse and Equipment Manager Steve Perr Unpires Attendant Science Maximum Glubhouse Attendants Science Clubhouse Attendants August Both Manager Science Clubhouse Attendants August Both Manager Science Conditions Attendants Charle Cale Science Coordinator, Communications Rachel Cato Senior Coordinator, Communications Manager, Manager, State Science Manager, Corporate Partnerships Learnerships Craig Bristo Science Science Manager, Corporate Partnerships Lauren Hill, Cam Copeland, Brittary Bivens, Jakes Sim Ranager, Engineering Manage	TON * ASTROS & BULLEY RELIGIOUS RELIGIONS RELI	THE WEIGHT WE RANGE THE WEIGHT WEIG
Analyst, Sports Science	Senior Machine Learning Engineer, Research and	d DevelopmentKristen Mo
Analyst, Sports Science	Lead Innovator	John Rub
Analyst, Sports Science	Data Engineer	Jonathan Sande
Analyst, Research and Development		
Front-End Developer		
Junior Data Engineer		
BROADCASTING Manager, Broadcasting		
Manager, Broadcasting	Junior Data Engineer	Nicole Lope
TV Announcers		
Radio Announcers. — Robert Ford, Steve Spark Spanish Radio Announcers. — Francisco Romero, Alex Treviñ Radio Producer/Engineer . — Matt Bolt BUSINESS OPERATIONS Senior Director, Risk Management. — Monica Rusc CLUBHOUSE CLUBHOUSE CLUBHOUSE Clubhouse and Equipment Manager . — Carl Schneide Visiting Clubhouse Manager . — Steve Perr Umpires Attendant . — Charlie Cabrer Home Clubhouse Attendants. — David Burd, Stacy Gallagher, Jake Kucherk Visiting Clubhouse Attendants. — David Burd, Stacy Gallagher, Alex Mooka Director, Security-Team Operations — Armando Jurad COMMUNICATIONS Director, Communications — Steve Grand Manager, Business Communications — Steve Grand Manager, Business Communications — Rachel Cato Senior Coordinator, Communications — Ryan Posne COMMUNITY AFFAIRS, ASTROS FOUNDATION, ASTROS YOUTH ACADEMY Director, Youth Academy — Daryl Wad Manager, Youth Academy — David Stell Program Manager, Community Relations and Astros Foundation — Hugo Mojic Coordinator, Community Relations and Astros Foundation — Hugo Mojic Coordinator, Community Relations and Astros Foundation — Markey McMulli Coordinator, Community Relations and Astros Foundation — Markey McMulli Coordinator, Corporate Partnership Sales — Matt Richardso Director, Corporate Partnership Sales — Matt Richardso Director, Corporate Partnership Sales — Matt Richardso Senior Strategic Account Manager, Corporate Partnerships — Craig Briston — Craig Briston — Response Partnerships — Craig Briston — Response Partnerships — Chris Leah — Response Partnerships — Response Partnerships — R	3 ,	,
Spanish Radio Announcers. Radio Producer/Engineer. Matt Bolt BUSINESS OPERATIONS Senior Director, Risk Management. CLUBHOUSE Clubhouse and Equipment Manager. Clubhouse Attendant. Charlie Cabre Home Clubhouse Attendants. Visiting Clubhouse Attendants. Charlie Cabre Home Clubhouse Attendants. Cohuck New, Corey Gallagher, Alex Mooka Director, Security-Team Operations. COMMUNICATIONS Director, Communications. Steve Grand Manager, Business Communications. Senior Coordinator, Communications. Senior Coordinator, Communications. Meshach Sulliva Coordinator, Youth Academy Director, Youth Academy. Director, Community Relations and Astros Foundation. Andrew McMulli Coordinator, Youth Academy. Megan Hay CORPORATE PARTNERSHIPS Senior Director, Corporate Partnerships. Jimmy Comerota, Melissa Hahn, Keisha Henderso Senior Strategic Account Manager, Corporate Partnerships. Jimmy Comerota, Melissa Hahn, Keisha Henderso Senior Strategic Account Manager, Corporate Partnerships. Lauren Hill, Cam Copeland, Brittany Bivens, Jake Sim Manager, Corporate Partnerships. Lauren Hill, Cam Copeland, Brittany Bivens, Jake Sim Manager, Corporate Partnerships. Lauren Hill, Cam Copeland, Brittany Bivens, Jake Sim Manager, Corporate Partnerships. Lauren Hill, Cam Copeland, Brittany Bivens, Jake Sim Manager, Corporate Partnerships. Lauren Hill, Cam Copeland, Brittany Bivens, Jake Sim Manager, Corporate Partnerships. Lauren Hill, Cam Copeland, Brittany Bivens, Jake Sim Manager, Corporate Partnerships. Lauren Hill, Cam Copeland, Brittany Bivens, Jake Sim Manager, Corporate Partnerships. Craig Briston Senior Manager, Carporate Partnerships. Cordinator, Parking. Cordinator, Parking. Cordinator, Parking. Cordinato		······································
Radio Producer/Engineer		
BUSINESS OPERATIONS Senior Director, Risk Management		
Senior Director, Risk Management	Radio Producer/Engineer	Matt Bolt
CLUBHOUSE Clubhouse and Equipment Manager	BUSINESS OPERATIONS	
Clubhouse and Equipment Manager	Senior Director, Risk Management	Monica Rusc
Visiting Clubhouse Manager	CLUBHOUSE	
Umpires Attendant		
Home Clubhouse Attendants		
Visiting Clubhouse Attendants		
Director, Security-Team Operations		
COMMUNICATIONS Director, Communications		
Director, Communications	, ,	Armando Jurad
Manager, Business Communications		
Senior Coordinator, Communications	•	
Coordinator, Communications		
COMMUNITY AFFAIRS, ASTROS FOUNDATION, ASTROS YOUTH ACADEMY Director, Youth Academy		
Director, Youth Academy	•	,
Manager, Youth Academy		-
Program Manager, Community Relations and Astros Foundation		
Coordinator, Community Relations and Astros Foundation		
Cordinator, Youth Academy		
CORPORATE PARTNERSHIPS Senior Director, Corporate Partnership Sales		
Senior Director, Corporate Partnership Sales		Inegan nay
Director, Corporate Partnerships		M ·· P· I · I
Senior Strategic Account Manager, Corporate Partnerships		
Senior Account Manager, Corporate Partnerships		
Account Manager, Corporate Partnerships	Director, Corporate Partnerships	
Manager, Corporate Partnership Sales	Director, Corporate Partnerships Senior Strategic Account Manager, Corporate Pa	Chuirleah
Partnership Lead	Director, Corporate PartnershipsSenior Strategic Account Manager, Corporate Pasenior Account Manager, Corporate Partnership	
ENGINEERING, SECURITY AND STADIUM OPERATIONS Director, Security	Director, Corporate PartnershipsSenior Strategic Account Manager, Corporate Pasenior Account Manager, Corporate Partnership Account Manager, Corporate Partnerships	Lauren Hill, Cam Copeland, Brittany Bivens, Jake Sim
Director, Security Freddrick Richardso Senior Manager, Stadium Operations William Connaugh Senior Manager, Parking Gary Rowberr Manager, Engineering Orlando Mendenha	Director, Corporate PartnershipsSenior Strategic Account Manager, Corporate Pasenior Account Manager, Corporate Partnership Account Manager, Corporate Partnerships	Lauren Hill, Cam Copeland, Brittany Bivens, Jake SimKyle McLaughli
Senior Manager, Stadium Operations	Director, Corporate PartnershipsSenior Strategic Account Manager, Corporate Partnership Account Manager, Corporate Partnership Account Manager, Corporate PartnershipsManager, Corporate Partnership Sales	Lauren Hill, Cam Copeland, Brittany Bivens, Jake SimKyle McLaughli Kyle McLaughli Alexis Phillips, Justin Carte
Manager, EngineeringOrlando Mendenha	Director, Corporate Partnerships	Lauren Hill, Cam Copeland, Brittany Bivens, Jake SimKyle McLaughli Kyle McLaughli Alexis Phillips, Justin Carte M OPERATIONS
	Director, Corporate Partnerships	Lauren Hill, Cam Copeland, Brittany Bivens, Jake SimKyle McLaughli Alexis Phillips, Justin Carte M OPERATIONS Freddrick Richardso William Connaugh
Manager, SecurityRov Pippi	Director, Corporate Partnerships	Lauren Hill, Cam Copeland, Brittany Bivens, Jake Sim
Engineering Supervisor	Director, Corporate Partnerships	Lauren Hill, Cam Copeland, Brittany Bivens, Jake Sim Kyle McLaughli Alexis Phillips, Justin Carte W OPERATIONS Freddrick Richardson William Connaugh Gary Rowberr Orlando Mendenha

TY GOLDEN SEMANDO THE HEAD TO THE WEIGHT THE	CEME
ON *ASTROCHAMPS THEO TO THAT WE MADE THE THE THE THEO TO THE THEO TO THE THEO THEO	STROS COLDEN BRAG
FINANCE CHAPTE USED TO THE WEIGHT THE WEIGHT THE DYNASTY OF HOUSTON *A	STROS GOLDEN
FINANCE 23 * LEFT HOUSTON XA	E SAWYD !
vialiayei, filialice	Di du nussei
Senior Manager, Payroll	
Senior Accountant	
taff AccountingBroo	ke Taylor, Kaitlyn Stavinoha
GOLF FOUNDATION	
Fournament Director, Astros Golf Foundation/Houston Open	
Manager, Operations Astros Golf Foundation/Houston Open	
Sales Manager, Astros Golf Foundation/Houston Open	Brian White
Manager, Volunteers and Events, Astros Golf Foundation/Houston Open	
Coordinator, Tournament, Astros Golf Foundation/Houston Open	Brian Levy
Accountant/Finance, Astros Golf Foundation/Houston Open	srooke layloi
olunteer & Charity Coordinator	Jaclyn Escarenc
GROUNDS CREW	
Head Groundskeeper	
Assistant Groundskeeper	
Groundskeeper	
Groundskeeper III	Mike Lidecker, Sixto Zapata
GUEST SERVICES AND TOURS	
Senior Director, Guest Services	
Senior Manager, Guest Services	
oordinator, Tours	Patrick LaPadula
HUMAN RESOURCES	
Senior Director, Human Resources	
Manager, Human Resources	
HR Business Partner	
HR Technology Analyst	
Administrator, Human Resources	
Administrator, Billingual Benefits	Cynthia Cepeda
NFORMATION TECHNOLOGY	
Director, Applications and Data	
Director, Project Management	
enior Manager, Service Desk	
nalyst, Data & Security	
echnical Analyst	Jonathan Viernes, Tam Vu
T Client SupportChris Fuentes, Merli	ın Griggs, Kenneth Taylor Jr
MARKETING	
enior Director, Fan Experience	
irector, Advertising and Digital Marketing	
Director Content	Alex Herko

Chris GarciaDaniel KlimpelAlex HerkoKyle Hamsher, Richard Tapia
Daniel Klimpel
Alex Herko
Kyle Hamsher, Richard Tapia
Larry Provitt
Garret Young
Jake Chambers
Evan Triplett
Carolyn Scherpe Meehee Kim
Meehee Kim
Logan Lozano
Dusti Loreant
Harrison Zhang
Armando Lugo
Logan Lozano Dusti Loreant Harrison Zhang Armando Lugo Matt Blum, Matt Rewis, Michael Eng
Jeff Bagwell, Enos Cabell, Jose Cruz

HE DYNASTY GOLDEN BEE

THE DYNASTY CEMENT THE DYNASTY	GOLDEN ERA
MEDICAL STAFF	*ASTROS CUAMPS
ead Athletic Trainer and Head Physical Therapist	Jeremiah Randall
lajor League Assistant Athletic Trainer	Eric Velazquez
Najor League Assistant Athletic Trainer/Physical Therapist	Taylor Witczak
ead of Strength and Conditioning	
lajor League Assistant Strength and Conditioning CoachConstitution	
Najor League Assistant Strength and Conditioning CoachCoach	
Pirector, Sports Medicine & Performance	
Pirector, Performance Science	
Manager, Player Care and Education	
lead Dietitian	
Najor League Dietitian	
Vietitian	
R Academy Dietitian/Nutritionist	
Nassage Therapistoordinator, Mental Health & Performance	Laura Ramos
Medical Liasion	
Mental Health & Performance Provider	
	Justin Micklasick
RETAIL AND MERCHANDISING OPERATIONS	
enior Buyer	
enior Buyer	
enior Manager, Retail Operations	
lanager, Warehouse	
oordinator, Office Services	
ssistant Manager, Retail Store	
PECIAL EVENT SALES AND OPERATIONS	
	Alayandria Driga
Virector, Special Events	
Anager, Special Eventsepressentative, Special Eventsepressentative, Special Events	
ccount Executive, Special Events	
oordinator, Special Events	
COURT CALLS AND CEDIUSES	
ICKET SALES AND SERVICES ICKET OPERATIONS:	
icket Operations: birector, Ticket Operations	Mark Cole
enior Manager, Ticket Technology and Solutions	
enior Manager, Picket Teermology and Solutionsenior Manager, Box Office and Ticket Services	Marcus Barefield II
epresentative, Ticket Operations	Ray Cervenka
ccount Executive, Ticket Sales Amanda Roggeman, Ashli Henk, Jacob Pad	
Hugo Cortes E	
usiness Development Assistant	
	Joshua Pieniazek
usiness Strategy & Analytics Analyst	
usiness Strategy & Analytics Analyst REMIUM SERVICES:	
usiness Strategy & Analytics Analyst REMIUM SERVICES: Manager, Premium Suites	
usiness Strategy & Analytics Analyst	Jeff Troncoso
usiness Strategy & Analytics Analyst	Jeff Troncoso Robertson, Sarah Salibo Wheeler
usiness Strategy & Analytics Analyst	Jeff Troncoso Robertson, Sarah Salibo Wheeler
usiness Strategy & Analytics Analyst	Blake Mullen, Curtis Grice
usiness Strategy & Analytics Analyst	Jeff Troncoso Robertson, Sarah Salibo Wheeler Blake Mullen, Curtis Grice Mariza Lerma
usiness Strategy & Analytics Analyst	Jeff Troncoso Robertson, Sarah Salibo Wheeler Blake Mullen, Curtis Grice Mariza Lerma Brent Broussard
usiness Strategy & Analytics Analyst	Jeff Troncoso Robertson, Sarah Salibo Wheeler Blake Mullen, Curtis Grice Mariza Lerma Brent Broussard
usiness Strategy & Analytics Analyst	"Jeff Troncoso Robertson, Sarah Salibo Wheeler "Blake Mullen, Curtis Grice "Mariza Lerma "Brent Broussard "Olivia Podaras, Ryan Veinotte
usiness Strategy & Analytics Analyst	Jeff Troncoso Robertson, Sarah Salibo WheelerBlake Mullen, Curtis GriceMariza LermaBrent BroussardOlivia Podaras, Ryan Veinotte
usiness Strategy & Analytics Analyst	
usiness Strategy & Analytics Analyst	
usiness Strategy & Analytics Analyst	Jeff Troncoso Robertson, Sarah Salibo WheelerBlake Mullen, Curtis GriceMariza Lerma Brent BroussardOlivia Podaras, Ryan VeinotteAdam MartelliMichael HurleyAdlai Koepp
usiness Strategy & Analytics Analyst	Jeff Troncoso Robertson, Sarah Salibo WheelerBlake Mullen, Curtis GriceMariza Lerma Brent BroussardOlivia Podaras, Ryan VeinotteAdam MartelliMichael HurleyAdlai Koepp
usiness Strategy & Analytics Analyst	Jeff Troncoso Robertson, Sarah Salibo WheelerBlake Mullen, Curtis GriceMariza Lerma Brent BroussardOlivia Podaras, Ryan VeinotteAdam MartelliMichael HurleyAdlai KoeppChristian DudaJuan Guerrero
usiness Strategy & Analytics Analyst	Jeff Troncoso Robertson, Sarah Salibo WheelerBlake Mullen, Curtis GriceMariza Lerma Brent BroussardOlivia Podaras, Ryan VeinotteAdam MartelliMichael HurleyAdlai KoeppChristian DudaJuan Guerrero
usiness Strategy & Analytics Analyst	Jeff Troncoso Robertson, Sarah Salibo WheelerBlake Mullen, Curtis GriceMariza Lerma Brent BroussardOlivia Podaras, Ryan VeinotteAdam MartelliMichael HurleyAdlai KoeppChristian DudaJuan Guerrero



JIM CRANE

OWNER & CHAIRMAN

On Nov. 17, 2011, Major League Baseball unanimously approved the purchase of the Houston Astros by a group headed by Houston businessman Jim Crane, marking the beginning of a new era of Astros baseball

As Owner and Chairman, Jim Crane hit the ground running upon taking control of the Astros in 2011 by immediately putting his plan to rebuild the franchise into action. As a highly successful businessman in Houston and former standout college pitcher, Jim's credentials made him the perfect choice to build a winning team both on and off the field in Houston.

From the start, Jim was clear about his goals: to make the Astros a ballclub that can have sustained success at the Major League



level by building a top-notch farm system and to provide Astros fans with an outstanding experience at Minute Maid Park.

In just six years, Jim Crane took the Astros from worst to first in spectacular fashion. Houston's farm system, which was ranked as one of the worst in baseball in 2011, recovered in a three-year span to be ranked as the best in baseball in 2014. Since then, that same farm system has produced multiple Major Leaguers and everyday players and has given the Astros the ability to pull off multiple trades, all signed off on by Crane, including the acquisitions of Justin Verlander in 2017, Gerrit Cole in 2018 and Zack Greinke in 2019.

Buoyed by promotions and acquisitions, the Major League club went from a 111-loss season in 2013 to ultimately winning its first World Series Championship in 2017. The club has continued to produce at the highest level, as the Astros posted 100-plus win seasons in five of the last six years (did not reach the mark in 2020 due to a shortened season because of the COVID-19 pandemic). Not only have the Astros reached the postseason each of the last six seasons, but they have advanced to the ALCS in all six of those years, becoming just the second team in MLB history to advance to six-straight LCS. In 2019, the Astros set a franchise record with 107 regular season wins and won the American League pennant. Last season in 2021, the Astros won their fourth American League West Division title and third American League pennant in five seasons. Overall, three of the club's four World Series trips, including the 2017 World Series Championship, have come under Crane's ownership.

In order to make the experience at Minute Maid Park one of the best in baseball, the Astros have made several large-scale renovations to the ballpark under Jim's leadership. The multi-million-dollar investment in center field, the addition of the Astros Hall of Fame Alley and the renovations and enhancements to the ballpark's suites were the most recent innovative updates that showcase Jim's commitment to making Minute Maid Park a great destination for fans of all ages.

Jim recognized the need for a new Astros Spring Training facility and successfully moved the team to West Palm Beach in 2017, where players and fans now enjoy a first-class, state-of-the-art facility, Ballpark of the Palm Beaches. Through a partnership, Jim also purchased an office building five miles from the Spring Training facility and had it redeveloped into a Hilton Garden Inn branded hotel which serves the public as well as Astros players, staff and families.

He also successfully brokered the purchase of the Double A Corpus Christi Hooks in 2015 and was closely involved with the acquisition of a Class A Advanced affiliate in the Carolina League in 2017. In 2019, that team had a new stadium built in Fayetteville, N.C., and a new nickname, Fayetteville Woodpeckers. Ballpark Digest recognized the Woodpeckers' brand with the Logo/Branding of the Year Award in 2019. Additionally, Jim continued to add to the Astros minor league system acquiring the Sugar Land Skeeters franchise to serve as the Astros Triple A affiliate prior to the 2021 season. In January of 2022, the Skeeters underwent a successful re-brand to the Sugar Land Space Cowboys.

Under Jim's leadership, the Astros have supported several of MLB's diversity initiatives, including MLB's eighth annual Civil Rights Game and ancillary activities as well as MLB's Diversity Summit, a sports employment and business opportunity career and trade fair. Houston has twice hosted the Urban Invitational, a nationally-televised collegiate baseball tournament designed to give HBCUs and their baseball programs national exposure, as well as the Breakthrough Series, a collegiate and professional scouting showcase featuring a diverse group of top high school players in the country.

Passion for the Game

Jim hails from St. Louis, Mo. where he became a loyal, spirited fan of the St. Louis Cardinals. As a teenager, he caddied for members of the Cardinals team at local golf clubs and parked cars for patrons at Cardinals games. Jim was impressed

×

by the Cardinals' caring, family atmosphere and the team's close ties with the local community. He has carried these values forward throughout his life in business, philanthropic and personal relationships.

As a young man, Jim put his innate passion for baseball into action at Central Missouri State University (now the University of Central Missouri), where he was a standout pitcher for the Mules from 1973-76 under the late, revered coach, Robert Tompkins. Jim still holds the Mules' single-game strikeout record with 18, and in 1997, was inducted into the Central Missouri State University Athletic Hall of Fame.

Jim was the primary underwriter of a \$1.2 million renovation in 1998 of the old Mules Field on the University of Central Missouri campus. On Jan. 21, 1998, the facility was renamed the James R. Crane Stadium/Robert N. Tompkins Field in honor of Jim and his



beloved coach. Jim continues to contribute to the college annually to provide athletic scholarships for Mules baseball. On Jan. 29, 2017, Jim was enshrined in the Missouri Sports Hall of Fame for his outstanding pitching career at the University of Central Missouri, his generous donations to UCM baseball and his successful efforts in rebuilding the Houston Astros franchise.

Jim earned a Bachelor of Science degree in industrial safety from Central Missouri State University in 1976. This led to a loss-control job evaluating commercial risks for an insurance company and then a move to Houston in 1982, where he entered the freight forwarding business.

Success in the Business World

HOUSTON * ASTROS

In March of 1984, at the age of 30 and with \$10,000 borrowed from his sister, Jim founded Eagle USA Airfreight (EGL, Inc.). In his first office located in Houston with a sole employee, Jim handled the loading and trucking himself. The company made money in its first month, and Jim ultimately built it into an organization of more than 10,000 employees with 400-plus facilities in 139 countries. EGL was named one of Houston's "Best Places to Work," and reached No. 599 on the Fortune 1000 list during Jim's tenure. Jim has been the recipient of a long list of awards and honors for his entrepreneurial activities and business successes. The company was acquired in an LBO transaction in August 2007.

In August of 2008, Crane formed Crane Worldwide Logistics (CWL), a premier global provider of customized transportation and logistics services. CWL continues to grow rapidly with experienced members of Crane's management team and sales force at the helm.

Jim's love of baseball is unabated, and he has added the game of golf to his athletic endeavors. He acquired the Floridian, a private golf resort in Palm City, Fla., in 2010. In 2017, Jim ventured into the restaurant business and opened Osso & Kristalla and Potente named after his children. In 2018, he also took ownership of the Houston Open, the PGA TOUR tournament that was in danger of leaving the city. The tournament is operated under the Astros Golf Foundation transitioned to the newly renovated Memorial Park Golf Course in 2020.

Jim also acquired Davaco, a leader in high-volume remodels and technology deployments for global brands. He then started a software company, Modiant, as well as Crane Safety, a commercial safety supply company.



Stepping Up and Giving Back

As Astros Owner and Chairman, Jim has embraced the opportunity to give back to the City of Houston and beyond. Since he took ownership of the club, the Astros Foundation has donated and invested over \$50 million into the Houston community and beyond.

In 2021, the Astros Foundation led the way in the fight against COVID-19, partnering with the City of Houston to use Minute Maid Park as both a COVID-19 testing site and as a vaccination site.

In April of 2020, during the early stages of the pandemic, Jim stepped up to connect the Astros Foundation with Crane Worldwide Logistics, which resulted in millions of medical supplies being delivered to Houston hospitals within the Texas Medical Center. The goal of the partnership was to provide funding, logistics and transportation support for much-needed medical supplies and Personal Protective Equipment (PPE) being used by healthcare professionals to treat COVID-19 patients.

In 2020, Jim also connected the Astros Foundation and Crane Worldwide with Astros players Carlos Correa and Martin Maldonado plus other MLB players from Puerto Rico to assist with delivering medical supplies to the island during the COVID-19 pandemic. In that endeavor, the Astros Foundation and Crane Worldwide covered 100% of the freight and transportation costs and also coordinated the logistics to get those much-needed medical supplies to Puerto Rico.

Crane and the Astros Foundation are the first to jump to action after natural disasters in the area, holding supply drives at Minute Maid Park to support relief efforts for communities impacted by storms. Most recently, drives were held

to collect supplies for communities in Louisiana impacted by Hurricane Laura in 2020 and Hurricane Ida in 2021. In 2021, the Astros Foundation and Alex Bregman held a water distribution drive to support local Houstonians during recovery from Winter Storm Uri.

In the immediate aftermath of Hurricane Harvey in 2017, Jim and the Astros ownership group were among the first to pledge \$4 million to relief efforts. Jim also facilitated the shipment of more than 240,000 pounds of disaster relief supplies to Puerto Rico, where he was instrumental in transporting families of Astros and other MLB players, as well as hospitalized patients in critical condition, to safety.

In 2018, when the City of Houston was in danger of losing the Houston Open golf tournament, Jim helped establish the Astros Golf Foundation to ensure that the historic, PGA Tour tournament



would remain in Houston. As a result, since 2019, the Houston Open has been presented by the Astros Golf Foundation and has had a tremendous impact on the Houston community, becoming the single-biggest fundraiser for the Astros Foundation. The Astros Golf Foundation spearheaded a \$34 million renovation to Memorial Park Golf Course, which now plays host to the Houston Open. One of the key goals of the Astros Golf Foundation is to provide much-needed resources and funds to the citizens and community of Houston through park improvements, charitable fundraising and investing in youth programs.

Jim is committed to providing local children the opportunities he feels baseball afforded him in his youth. One of his first initiatives after purchasing the Astros was the creation of the Astros Community Leaders program, which won MLB's prestigious Allan H. Selig Award for Philanthropic Excellence in 2017. As part of the program, a multi-million-dollar partnership was formed with the City of Houston's Parks and Recreation Department and included participation from several corporate partners, whose financial donations supported the field refurbishments, year-round maintenance, league programming and uniforms. Now, tens of thousands of young athletes receive free uniforms, equipment, tickets to Astros games and professional instruction through the Community Leaders program. The parents, coaches and league participants also benefit from different types of clinics through the Community Leaders program, attending clinics on coaching, groundskeeping, nutrition, education, and much more.

"Baseball was very important to my development," Jim said. "Playing baseball made me a lot more confident and comfortable in my ability to achieve things. I'd like to be able to help more kids get the opportunities that I had through baseball."

Jim has been the recipient of a long list of awards and honors for his entrepreneurial activities and business successes. In 2019, Jim was recognized as the MD Anderson "Living Legend" and was also presented with the Ben Taub Humanitarian Award at their Jubilee of Caring event. He also won the 2019 Houston Sports Award Executive of the Year award. In May of 2018, he received the Public Service Award from the American Leadership Forum and was also inducted into the St. Louis Sports Hall of Fame where he received the August A. Busch, Jr. Award. On November 1, 2018, Jim was inducted into the Texas Business Hall of Fame and in December 2018 received the Jack Buck Award from the Missouri Athletic Club in St. Louis, Missouri.

HOUSTON ASTROS OWNERSHIP HISTORY

Roy Hofheinz, R.E. "Bob" Smith (1962-65)	and partners 1962-1976	Drayton McLane Jr
GE Credit, Ford Motor Credit	1976-1979	Jim Crane
John McMullen	1979-1992	



DANA BROWN

GENERAL MANAGER

Dana Brown was named the 14th General Manager in Astros franchise history on Jan. 25, 2023.

Brown becomes the second African-American general manager in Astros history, joining Bob Watson (1994-95).

Brown joins the Astros after spending the last four seasons (2019-22) with the Atlanta Braves organization as their Vice President, Scouting. In that role, he oversaw several successful drafts in which the Braves selected impact players such as outfielder Michael Harris, right-handed pitcher Spencer Strider and infielder Vaughn Grissom. In 2022, Harris earned National League Rookie of the Year honors while Strider finished second.

The Braves success in recent years, which includes five straight division titles



and a World Series championship in 2021, has in large part been the result of a solid farm system.

Prior to joining the Braves, Brown spent nine seasons (2010-18) with the Toronto Blue Jays as a special assistant to the general manager. In that span, the Blue Jays earned an American League East Division title in 2015 and a Wild Card berth in 2016. The postseason appearance in 2015 was the first for the Blue Jays since 1993.

Before his stint in Toronto, Brown served as the Director of Scouting for the Nationals/Expos franchise for nine seasons (2001-09). During his tenure, the Nationals/Expos would draft over 40 players that would go on to appear in the Major Leagues. Seven players drafted in that span would earn All-Star status, including lan Desmond, Stephen Strasburg and Ryan Zimmerman.

Brown's career also includes an eight-year stint with the Pittsburgh Pirates, where he served as their area scouting supervisor and east coast cross checker.

Brown also played professionally for three seasons as an outfielder in the Phillies minor league system after being drafted out of Seton Hall University in the 35th round of the 1989 June Draft. In three minor league seasons as an outfielder, Brown hit .262 in 280 games with 82 stolen bases, advancing as high at Double-A in his final season in 1991.

One of his teammates at Seton Hall was Astros Hall of Famer Craig Biggio. Brown also played with three other future Major Leagues while at Seton Hall: former All-Star and MVP first baseman Mo Vaughn, shortsop John Valentin and left-handed pitcher Kevin Morton. Brown was inducted into the Seton Hall Hall University Hall of Fame in 2008 and the New Jersey Sportswriter Hall of Fame in 2012 for notable accomplishments in baseball.

Brown and his wife, Casandra, have two children, Dana Jr. and Autumn.

HOUSTON ASTROS GENERAL MANAGER HISTORY

Gabe Paul	Oct. 25, 1960 – April 27, 1961	Bob Watson
Paul Richards	Sept. 7, 1961 – Dec. 12, 1965	Gerry Hunsicker
Spec Richardson	July 27, 1967 – July 10, 1975	Tim Purpura
Tal Smith	Aug. 7, 1975 – Oct. 26, 1980	Ed Wade
Al Rosen	Oct. 26, 1980 – Sept. 13, 1985	Jeff Luhnow
Dick Wagner	Sept. 13, 1985 – Oct. 23, 1987	James Click
Bill Wood	Dec. 7, 1987 – Oct. 5, 1993	Dana Brown

Bob Watson	Oct. 5, 1993 - Oct. 23, 1995
Gerry Hunsicker	Nov. 10, 1995 - Nov. 1, 2004
Tim Purpura	Nov. 1, 2004 – Aug. 27, 2007
Ed Wade	. Sept. 20, 2007 - Nov. 27, 2011
Jeff Luhnow	Dec. 7, 2011-Jan. 13, 2020
James Click	Feb. 3, 2020-Nov. 1, 2022
Dana Brown	Jan. 26, 2023-present



ANDREW BALL

ASSISTANT GENERAL MANAGER

Andrew Ball is in his second season as Assistant General Manager for the Astros. In his role, he assists Dana Brown with all aspects of Baseball Operations, primarily focusing on Major League roster management, player evaluation and procurement, contract negotiations, and rules compliance. Ball also oversees departmental administration and works closely with all departments on long-term strategy, innovation, and facilitating learning and development.

Prior to joining the Astros, Ball spent five seasons (2017-2021) as the Director of Baseball Operations for the Los Angeles Angels and three seasons (2014-2016) with the Tampa Bay Rays in their Pro Scouting department. He began his career in professional baseball with the independent York Revolution, starting as an intern in 2011 before spending two seasons as Manager of Baseball Operations.

Ball graduated from Gwynedd-Mercy College, where he earned a business administration degree and pitched for the baseball team. He lives in Houston with his wife, Rachel.



CHARLES COOK

ASSISTANT GENERAL MANAGER

Charles Cook enters his eighth year with the Astros, seventh in a full-time capacity and first as Assistant General Manager. Charles previously held the roles of Senior Director of Player Evaluation, Baseball Operations Coordinator, Manager of Amateur Scouting Analysis and Director of Player Evaluation for the Astros.

Charles is a 2015 graduate of Yale University, where he was a member of the baseball and football teams. As a student, he held a summer internship with the Astros business strategy & analytics department.



BILL FIRKUS

ASSISTANT GENERAL MANAGER

Bill Firkus is entering his first season as an Astros Assistant General Manager after being named to the position in January of 2023. In his role, Bill oversees player personnel, research & development, sports medicine & performance and performance science.

Bill joined the Astros in July of 2013 and has served a myriad of roles in the Astros baseball operations department, including most recently working as the team's Senior Director of Baseball Operations (2019-22). He also served as the club's Director of Sports Medicine and Performance (2015-19) after originally joining the club as a Medical Analyst (2013-15).

Prior to joining the Astros, Bill worked in the healthcare field, for nearly three years in healthcare investment banking with Piper Jaffray and for nearly four years in marketing and strategy with Medtronic, the largest medical device manufacturer in the world.

Bill received his bachelor's degree in finance from the University of Wisconsin, Madison and his MBA from the University of California, Berkeley. He resides in Houston.

ASTROS FRONT OFFICE



JEFF BAGWELL

SPECIAL ADVISOR TO BASEBALL OPERATIONS & COMMUNITY OUTREACH EXECUTIV

Jeff Bagwell, who was inducted into the National Baseball Hall of Fame in 2017 and the Astros Hall of Fame in 2019, was one of the greatest sluggers of all-time.

In his current role as Special Advisor to Baseball Operations & Community Outreach Executive, Jeff is an active member of the Astros front office staff and of the Houston community. In addition to making public appearances and acting as an ambassador for the organization, Jeff can also be heard on the club's TV and radio broadcasts, serving as a part-time color analyst on both platforms.

In his illustrious playing career with the Astros, which spanned 15 years, Bagwell hit .297 with 488 doubles, 32 triples, 449 home runs, 1,529 RBI with a .948 OPS (.408 OBP/.540 SLG) in 2,150 games. The four-time All-Star and three-time Silver Slugger Award winner was the first player in Astros history to be named the MVP of his league (1994), as well as the first player to receive a Rookie of the Year Award (1991). The franchise leader in homers, walks and RBI, Bagwell was also known for his elite defense at first base, winning a Rawlings Gold Glove Award in 1994. He is the only first baseman in MLB history to record a 30-homer, 30-stolen base season, which he accomplished twice (1997, 1999). Under Bagwell's leadership, the Astros won four division titles and made the playoffs six times, reaching the National League Championship Series in 2004 and the World Series in 2005.



CRAIG BIGGIO

SPECIAL ASSISTANT TO THE GENERAL MANAGER

Hall of Famer and longtime Astros icon Craig Biggio is in his 16th season as a special assistant to the General Manager. In this role, Craig works in several areas, including with the baseball operations staff in its Major and minor league player development programs with special emphasis on instruction, the amateur draft and scouting, and Major and minor league talent evaluation. Additionally, Craig participates in the club's community development program.

On Jan. 6, 2015, Craig Biggio became the first player in Astros history to be voted into the National Baseball Hall of Fame after receiving 82.7 percent of the total votes from the Baseball Writers' Association of America. He was officially inducted into the HOF during the annual ceremony in Cooperstown on July 26, 2015. Craig was also inducted to the Astros Hall of Fame on August 3, 2019, as a part of the inaugural class.

The franchise career leader in hits, games played, runs scored, and at-bats, Craig retired at the end of the 2007 season following a stellar, 20-year career, all with the Astros. His No. 7 was retired by the ballclub on Aug. 17, 2008.

He finished his career with 3,060 hits, 668 doubles, 291 homers, 1,175 RBI, and a .281 career average in 2,850 games. He remains the franchise leader in several categories, including hits, doubles, games played and runs (1844).

A first-round selection by Houston in the June 1987 draft, Craig became the first Astro to reach the 3,000-hit plateau with a seventh-inning single against Colorado's Aaron Cook on June 28, 2007 at Minute Maid Park. His 3,060 hits rank 25th all-time, and his 668 career doubles are the 2nd-most of any right-handed hitter in Major League history (sixth all-time overall).

Craig's 20 seasons with Houston are a franchise record, and he also made a club-best 19 consecutive Opening Day starts. He is also the only player in Major League history to reach all of the following milestones: 600 doubles (668), 250 home runs (291), 2,700 hits (3,060), and 400 stolen bases (414). Craig and Cal Ripken Jr. are the only middle infielders (only 13 players all-time) to collect 3,000 hits and 1,000 extra-base hits.

Craig was named to a franchise-record seven National League All-Star teams, received five Silver Slugger Awards, four Rawlings Gold Glove Awards and was a member of six Astros playoff teams. Craig holds National League records for leadoff home runs with 53 (ranks second all-time) and for hits in interleague play with 201. He also led all players during the 2005 postseason with 18 hits.

Additionally, Craig was the 2007 recipient of the Roberto Clemente Award, a prestigious honor bestowed upon one Major League player each season by Major League Baseball and the Clemente family recognizing community service. Craig has been actively involved with the Sunshine Kids throughout his career, a support organization for children with cancer and their families.

Craig and wife Patty reside in Houston and have two sons, Conor and Cavan, and one daughter, Quinn. In 2010, Craig coached his sons' St. Thomas High School baseball team to the Texas Class SA state championship. Both Conor (graduate '15) and Cavan (drafted '16) played baseball for the University of Notre Dame. Cavan was drafted by the Blue Jays and made his Major League debut for Toronto in 2019. On Sept. 17, 2019 in Baltimore, Cavan hit for the cycle, making he and his father just the second father-son duo to each hit for the cycle in a MLB game; Quinn is a member of the Notre Dame softball team.



® HOUSTON ★ ASTROS

RUSS BOVE

SPECIAL ASSISTANT TO THE GENERAL MANAGER

Russ Bove (pronounced boe-vay) joined the Astros in 2023 as a special assistant to the general manager.

Bove brings close to 40 years of experience in professional scouting to the Astros. His current role will include assisting with the amateur draft as well as minor league player evaluation.

Prior to joining the Astros, Bove had served as a special assignment scout for the Toronto Blue Jays since 2010, during which time he worked alongside current Astros General Manager Dana Brown. While in Toronto, Bove was a part of the signing of several current Major League players, including Bo Bichette, Marcus Stroman and Vladimir Guerrero Jr. During his stint in Toronto, Bove was named East Coast Scout of the Year at the Winter Meetings in December of 2017.

Bove's career in scouting began in 1983 with the Major League Scouting Bureau. In 1992, he was hired by the Brewers organization where he would first serve as an area scout before being promoted to East Coast Supervisor. In 2004, he worked as an area scout for the Montreal Expos for one season before being hired by the New York Mets as amateur scouting director. He would remain with the Mets until 2011, at which time he would join the Blue Jays.

A native of Queens, NY, Bove received a Bachelor's of Science degree in business from St. John's University. While in college, he was the Team MVP of the St. John's baseball team in 1971 was twice named as a District II All-American.



ENOS CABELL

COMMUNITY OUTREACH EXECUTIVE & SPECIAL ADVISOR TO BASEBALL OPERATIONS

Enos Cabell is in his 19th season as a special assistant to the General Manager after being named to the post on Nov. 17, 2004. He had been serving as a consultant since joining the Astros front office on July 29, 2004. Enos assists the Astros Baseball Operations staff and the Astros scouting department in evaluating the Astros Major and minor league players, along with other projects and assignments within the scouting area.

During his 15-year Major League playing career, Enos played for the Astros from 1975-80 and 1984-85 and is in the top 10 in franchise history in several categories. In 1978, he was named the team's MVP after setting club records in at-bats (660) and games (162) and tallying a then-record 195 hits, which ranked third in the National League. He currently ranks tied for eighth on the club's all-time list in stolen bases (191) and tied for sixth in career batting average (.281).

Enos stole more than 30 bases for four straight seasons (1976-1979) while with Houston. In 1,688 career big league games from 1972-86, he hit .277 (1647x5952) with 60 home runs and 596 RBI. He started 149 games at third base for the 1980 National League West Champion Astros and played on two other division-winning clubs, the 1974 Baltimore Orioles and the 1985 Los Angeles Dodgers.

From 1991-94, Enos was an analyst on Home Sports Entertainment telecasts of Astros home games and from 1991-96, he hosted the weekly call-in show, Astros Report, on KCOH Radio. He was a member of the Texas Southern University's Board of Regents from 1995-2001 and served as interim athletic director for the school in 2000.

Enos is a graduate of L.A. Harbor Junior College in San Pedro, Calif., where he was an all-conference selection in baseball. He is a cousin of former Major Leaguers Dick Davis and Ken Landreaux. He and his wife, Ruby, make their home in Missouri City, Texas. Enos has three sons, Marcus, Stephen and Cordell.

ASTROS FRONT OFFICE



JOSE CRUZ

COMMUNITY OUTREACH EXECUTIVE

The 2023 season is the 40th with the Houston Astros organization for Jose Cruz, who is one of the most popular figures in franchise history.

Jose has served in several roles with the Astros during his long, distinguished tenure. In his current role as community outreach executive, Jose makes public appearances on behalf of the club and serves as an ambassador for the organization.

Prior to his current role, he spent five seasons as a special assistant to the general manager (2010-14). Prior to that, he was a Major League coach for 13 seasons (1997-2009).

On the field, Jose spent 13 of his outstanding 18-year Major League playing career as an outfielder with the Astros (1975-87). In that span, he developed into an All-Star and one of the most popular players ever to wear the Astros uniform. Nicknamed "Cheo", Jose held franchise records in games, at-bats, hits, total bases and triples at the time of his retirement. His 80 career triples remain the franchise record. In addition to his Astros career, Jose also played for the St. Louis Cardinals (1970-74) and the New York Yankees (1988).

Jose holds the distinction of being involved with the first nine of the Astros postseason appearances, three as a player (1980, '81 and '86) and six as a coach (1997-99, '01, '04-05). He was the Astros Team MVP four times and hit .300 six times in his career while stealing 317 bases.

Jose's uniform No. 25 was retired by the Astros on Oct. 3, 1992, along with former teammate Mike Scott's No. 33. They were the third and fourth numbers retired by the team. In 1999, Jose was selected by a panel of experts as one of the three outfielders on the franchise's All-Astrodome team. In 2003, he was inducted into the Texas Baseball Hall of Fame. On August 3, 2019, Jose was inducted into the Astros Hall of Fame as a part of the inaugural class.

Jose and his wife, Zoraida, make their home in Houston and have four children: Jose Javier, Jose Cheito, Shakira and Jose Enrique. His son, Jose Jr., was the first-round selection (third player overall) of the Seattle Mariners in the 1995 June free agent draft. Jose Jr. graduated from Bellaire (TX) High School and attended Rice University, where he currently serves as the Owls Head Coach. As a high school player, he led Bellaire to the number one national ranking by USA Today and was a finalist for the Golden Spikes Award while at Rice. Jose Enrique also excelled on the baseball diamond, helping to lead Rice University to a national championship in 2003 before being drafted by the New York Yankees in the 13th round of the 2003 June Draft.



GAVIN DICKEY

SPECIAL ASSISTANT TO THE GENERAL MANAGER

Gavin Dickey was promoted to special assistant to the general manager in March of 2023.

He has been with the Astros organization since 2011, which is when he was hired as an area scout. As part of his current duties, Dickey will be involved in this year's amateur draft as well as all aspects of player acquisition and evaluation.

After a six-year minor league playing career as an outfielder, Dickey was hired by the Astros as an area scout in September of 2011, covering South Texas. From 2013-15, his territory to cover was moved to Georgia and North Florida. In 2016, he was promoted to regional cross checker, covering the Southeast region of the country, before being named national crosschecker in 2018. In 2021, he was named as a special assignment scout, handling those duties until this year when he was promoted to special assistant to the general manager.

Dickey was originally drafted out of the University of Florida by the Seattle Mariners in the 12th round of the 2006 June Draft. He ended up playing six seasons of minor league baseball (2006-11) advancing as high as Double-A.

Prior to his college career, Dickey was a highly-recruited quarterback and centerfielder at Lincoln High School in Tallahassee, FL. As a quarterback (4.4 time in the 40-yard dash), Dickey received several scholarship offers before deciding to attend the University of Florida, where he would play football and baseball. On the gridiron, he served as a backup for both Rex Grossman and Chris Leak. During his junior year on the baseball diamond, he would hit .304 with 11 home runs and 41 RBI in just 50 games prior to being drafted by Seattle.

Dickey and his wife, Rachel, have two children, son Tristan (5) and daughter Alessa (3).



WILL SHARP

SPECIAL ADVISOR TO BASEBALL OPERATIONS

Will Sharp is entering his 11th season with the Houston Astros and was promoted to Special Advisor to Baseball Operations in November 2021. Sharp is focused on management of the Astros' Major League and 40-man rosters, ingame strategy, and facilitating communication within and outside of Baseball Operations.

Prior to this role, Sharp worked as an Analyst, Pro Scouting and Manager, Major League Strategy while based in Houston, beginning in December 2017. Sharp was originally hired by the Astros in December 2012 as a professional scout based out of Athens, Ga., a role in which he was responsible for evaluations of Major and minor league players and contributed work to arbitration and other roster management decisions in the offseason.

Sharp began his career as a Baseball Operations intern with the Los Angeles Dodgers during his sophomore year of college in January 2007. He then worked for the Dodgers as a Baseball Operations Assistant with a focus on pro scouting, serving as a liaison between the club's professional scouts and its front office decision makers, from November 2009 to November 2012.

A Los Angeles native and 2009 graduate of the University of Southern California with a major in Economics and a minor in Religion, Sharp resides in Houston, TX with his wife, Tatiana, and their two dogs, Pooch and Penny.



JACOB BUFFA

DIRECTOR, PERFORMANCE SCIENCE

Jacob Buffa joined the Astros in January 2019 as a development coach and was promoted to Director of Performance Science in January 2022. In this role, Buffa oversees biomechanics and sports science, which will include the recruiting, hiring, and development of staff. He will also assist with technology acquisition, data collection, and research initiatives.

Prior to joining the Astros, Buffa co-founded a baseball performance facility in St. Louis Missouri. A 2016 Graduate of Missouri State University, Buffa currently resides in Houston with his wife, Shanna.



CARIDAD CABRERA

DIRECTOR, LATIN AMERICAN OPERATIONS

Caridad Cabrera joined the Astros in January 2010 as the DR Academy administrator. She is now in her 14th season with the organization and fourth as Director, Latin American Operations. Caridad oversees all aspects of the Astros Latin American development and operations in addition to overseeing the administrative aspects of the Astros Academy in the DR. In addition to administrator, Caridad also served in the positions of Supervisor, Latin American Operations and Manager, Latin American operations.

Prior to joining the Astros, Caridad served as Analyst in the pledge's unit of the Dominican Ministry of Agriculture. Before that, she served as administrative assistant in EMC Abogados, handling all aspects related to human resources and payroll.

Caridad graduated, cum laude, from O&M with an engineering degree in computer systems and holds a master's degree in business administration (senior management) from INTEC.

ASTROS FRONT OFFICE



DERRICK FONG

DIRECTOR, MINOR LEAGUE OPERATIONS

Derrick Fong joined the Astros in 2019 as the Director of Minor League Operations. Prior to joining the Astros in 2019, Derrick interned for the Minnesota Twins in 2005 and 2006, and then spent more than 10 years with the Chicago Cubs, starting as a Community Affairs intern in 2008. From 2009 – 2013, he served as the Accounts Receivable/ Accounts Payable Administrative Assistant for the Cubs before transitioning to baseball operations as Minor League Administration Coordinator and Manager. In that role, he oversaw all transactions, budgeting and daily administrative operations.

Derrick, a native of Wilmette, Illinois, is a 2007 graduate of the University of Minnesota with a degree in Business, Marketing Education and Communications Studies.



SARAH GELLES

DIRECTOR, RESEARCH AND DEVELOPMENT

Sarah Gelles, who joined the Houston Astros in November 2018, was promoted in December 2019 to her current role as Director of Research and Development. In this role, Sarah leads an R&D team that is central to the Astros' data-driven approach.

Prior to joining the Astros, Sarah served for three years as the Director of Analytics & Major League Contracts for the Baltimore Orioles. In that role, she oversaw the club's analytics department, led development of internal baseball operations systems, handled Major League roster management and rules compliance, and assisted the General Manager with player acquisitions, negotiations and other aspects of baseball operations.

Sarah began her career with the Orioles as a Baseball Operations intern in 2011 and served as Coordinator of Baseball Analytics from 2012-14. During that time, she built out the club's internal database infrastructure and oversaw an expansion of the use of data and analytics across baseball operations. She was promoted to Director of Baseball Analytics in 2014. Before arriving at the Orioles, Sarah worked for the Philadelphia Phillies, Pittsburgh Pirates, and Major League Baseball's Labor Relations Department.

A 2010 summa cum laude graduate of Amherst College, Sarah currently resides in Houston with her husband, Jonathan.



SARA GOODRUM

DIRECTOR, PLAYER DEVELOPMENT

Sara Goodrum is in her second season with the Astros serving as the Director of Player Development. In her role with the Astros, Goodrum oversees all Player Development staff and collaborates with coordinators on the core duties of the recruiting, hiring and development of the Player Development staff. She also spearheads the formation and execution of coaching philosophies as well as the formation and execution of the Player Development goal process. Prior to joining the Astros, she worked for the Milwaukee Brewers since 2017 previously holding the role of Minor League Hitting Coordinator in the 2021 season.

Sara played college softball and received a bachelor's degree in Human Physiology from the University of Oregon before receiving a master's degree in Exercise and Sports Science from the University of Utah. She resides in Houston.



KRIS GROSS

DIRECTOR, AMATEUR SCOUTING

Kris Gross enters his 11th season with the Astros organization since joining the club as the team's West Coast Supervisor in 2012. Since he joined the Astros scouting staff, the club has produced more players (58) via the draft than any other Major League organization.

Promoted to the club's Director of Amateur Scouting role in 2020, Gross oversees the Astros Domestic Scouting operation. He works heavily on the Major League Baseball First-Year Player Draft, but also spends time assisting in the International and Professional Scouting landscapes.

Prior to his current role, Gross has also served as the club's West Coast Supervisor (2013-15), National Supervisor (2016-17) and Domestic Scouting Supervisor (2018-19). In those roles, Gross assisted and/or selected many successful early draft picks (C Korey Lee (1st round), SS Jeremy Peña (3rd round), RHP Hunter Brown (5th round) and several later-round picks to eventually make the Astros Major League roster (C Garrett Stubbs (8th), LHP Patrick Sandoval, RHP Brandon Bielak (11th), and Jake Meyers (13th)).

Gross played three seasons in the Cubs minor league system (2003-05), making 70 relief appearances at the rookie level and Class A levels. Following his playing career, he joined the Cardinals front office in 2008 and eventually served as the club's Upper Midwest Area Supervisor for three seasons (2010-12).

Gross holds a B.A. in Business from the University of New Mexico where he was a four-year varsity letter winner for the Lobos baseball team. A native of Lee's Summit, MO, Gross currently resides in with his wife Blair, and two children, Landry and Charlie, in Houston.



BRIAN RODGERS

DIRECTOR, INTERNATIONAL SCOUTING

Brian Rodgers enters his sixth season with the Astros organization. In his role as International Scouting Director, Rodgers oversees the club's International Amateur Scouting operation, while also providing support in International Pro Scouting and International Player Development.

Rodgers joined the organization in 2017 in the role of Player Acquisition Assistant (2017-2019), where he was instrumental in the day-to-day operations of the club's Amateur and International Scouting efforts. He later served as Manager, International Scouting (2019-2021) and Assistant Director, International Scouting (2021-2022), where he focused on process improvement, data integration, and emphasizing evidence-based decision-making within the International department. In his time with Houston, Rodgers has been heavily involved in signing decisions for current Astros Top Prospects such as Pedro Leon, Miguel Ullola, Kenni Gomez, Luis Baez, Edinson Batista, Camilo Diaz, Jose Fleury, and Alimber Santa.

Prior to joining the Astros, Rodgers worked for Major League Baseball's Office of the Commissioner in Santo Domingo, Dominican Republic. He holds a B.S. in Sport and Entertainment Management and a Minor in Spanish from the University of South Carolina, where he worked for two seasons with the Gamecocks baseball team. Originally hailing from Hamilton, MA., Rodgers currently resides in Houston.



MATT HOGAN

DIRECTOR, PLAYER PERSONNEL

Matt Hogan joined the Astros in 2014 and prior to his current position he held roles in Advance Scouting and Pro Scouting Analysis. He joined the Astros after working for Stats LLC in Northbrook, IL. A native of New Berlin, Wisconsin, he graduated from the University of Wisconsin-Madison with a degree in Economics. He resides with his wife and two children in Houston.



MARCEL BRAITHWAITE

SENIOR VICE PRESIDENT, BUSINESS OPERATIONS

Marcel Braithwaite joined the Astros in 2012 and enters his 10th full season with the ballclub. As the Senior Vice President of Business Operations, Marcel runs the operational side of the organization. He oversees various departments and projects, including Stadium Operations and Engineering, Safety and Security, Guest Services, Facilities, and Food and Beverage provided by Aramark. As an operator that likes to roll up his sleeves, Marcel is involved in the daily meetings and coordination of each department and manages the club's Aramark contract and partnership in a similar, hands-on fashion. Since joining the Astros, Marcel has played a pivotal role in the many renovations and improvements to Minute Maid Park.

Marcel began his career in the logistics industry with Aeronet Worldwide in 1993 and then joined Eagle Global Logistics in 1995. Over the course of his career, Marcel worked his way up to senior leadership positions, finally serving in the role of Vice President of the Program Management Office, Americas for CEVA Logistics. In that position, he managed the shared services group responsible for third party vendor services to the company, as well as large scale strategic and transformational projects throughout the Americas driving shareholder value. Marcel was featured this year in American Builders Maqazine, which highlighted his professional career.

Born in Rotterdam, The Netherlands, Marcel is fluent in Dutch and has lived in a number of locations throughout North America and Europe, including Canada, Seattle, southern California and now Texas.



PAULA HARRIS

SVP, COMMUNITY AFFAIRS & ASTROS FOUNDATION EXECUTIVE DIRECTOR

Paula Harris was hired as the Astros Foundation Executive Director and Senior Vice President, Community Affairs in November 2021 and enters her second season in the role in 2023.

Harris has over 33 years of experience in the Houston community, both the in professional space as an executive with Schlumberger Ltd and in the community with a passion for civic interest and volunteerism.

Harris has extensive connections throughout the Houston community, as she currently serves on the boards of Chart Industries (GTLS) Helix (HLX), Hunting (HTG), The Houston Children's Museum, and the Petroleum Club of Houston. She is a founding board member of the Young Women's College Preparatory Academy, an all-girl's engineering school serving primarily minority communities in Houston with the goal to graduate girls prepared to attend top engineering universities. Harris has a particular passion for advancing STEM education and career opportunities for all communities, but especially women and underrepresented minorities.

Previously she served on the boards of the Houston Independent School District, the Permian Strategic Partnership in Midland, Texas, the Space Center Houston and numerous other education and outreach associations. In 2020, Harris received the Women Who Mean Business Lifetime Achievement award from the Houston Business Journal and in 2019, the Women on the Move award from Texas Executive Women and the United Nations Global Citizenship Award.

In her over 33 years in the international oilfield services with Schlumberger Ltd., Harris, educated as a Petroleum Engineer, worked in many roles over three decades with the company. She worked her way up from Field Engineer, working on offshore rigs to leadership positions such as Director of Community Affairs and she retired as the Director of Global Stewardship.

A native Houstonian, Harris graduated with a B.S. in Petroleum Engineering from Texas A&M University and a Master's of Education in Technical Instruction and Learning from Abilene Christian.

The owner of her own publishing company, Harris has authored, published and distributed two books, including "When I Grow Up I want to be an Engineer." The book was translated into four languages and over 150,000 copies were distributed globally to schools, museums, and non-profit organizations.

NO. So

ASTROS FRONT OFFICE

PLAYER DEVELOPMENT

2022 SEASON IN REVIEW

OPPONENTS

DRECORDS

AINING

MEDIA

PARK



CREIGHTON KAHOALII

SENIOR VICE PRESIDENT, AFFILIATE BUSINESS OPERATIONS

Creighton Kahoalii joined the Astros in July 2012 and has served in a number of leadership roles in key revenue generating business units including Vice President of Corporate Partnerships and Vice President of Ticket Sales & Service. In his current role, Creighton leads the business operations for all Astros operated affiliate properties including The Sugar Land Space Cowboys (Triple-A affiliate), Corpus Christi Hooks (Double-A affiliate), Fayetteville Woodpeckers (Low-A affiliate), and the Astros interest in the Ballpark of the Palm Beaches Spring Training complex. Prior to joining the Astros, Creighton spent the first seven seasons of his career with The Sacramento River Cats and New Orleans Hornets in various Ticket Sales & Service leadership positions.

Baseball has always been a part of Creighton's life. He played collegiate baseball at The University of Hawaii and The University of California-Berkeley and was a late a draft pick for the Arizona Diamondbacks in the 2000 Amateur Draft. A native of Fremont, CA, Creighton, his wife Shasta and two children currently reside in Cypress, TX.



GILES KIBBE

SVP, GENERAL COUNSEL & PRESIDENT, ASTROS GOLF FOUNDATION

Giles Kibbe serves as Senior Vice President and General Counsel for the Houston Astros, LLC. Giles has been General Counsel for all of Jim Crane's companies since February of 2010. His responsibilities for the Crane companies range from mergers and acquisitions, litigation, employment matters, contracts, real estate acquisitions, real estate developments and human resources.

In 2018, after Jim Crane took over control of the Houston Open, Giles was named President of the newly-formed Astros Golf Foundation and oversees all operations for the Houston Open. In 2019, AGF undertook a \$34 million dollar renovation of Memorial Park Golf Course to bring the PGA Tour event back to the City's iconic park. In November of 2020, the Houston Open made a triumphant return to Memorial Park to positive reviews.

Giles is a graduate of Louisiana State University Law School (1993) and Lamar University (1990).



MATT BRAND

SENIOR VICE PRESIDENT, CORPORATE PARTNERSHIPS

Matt Brand joined the Houston Astros organization in 2011 and now enters his 11th full season with the ballclub as the team's Senior Vice President, Corporate Sponsorships.

Prior to coming on board with the Astros, Matt spent 25 years in the supply chain industry, holding various executive sales leadership positions specializing in the retail, automotive, and energy sectors. While with Eagle Global Logistics, he served as Vice President of Sales for Asia-Pacific, living in both Hong Kong and Singapore.

Matt has served on the board of the Make-A-Wish Foundation for the Texas and Gulf Coast Region, the Baylor Sports Management Advisory Board, the General Motors (GM) Supplier's Council and was a member of the Petroleum Equipment Suppliers Association (PESA).

Matt was raised in Selah, Wash., and played baseball at Lewis & Clark State College. He and his wife, Casey, have two sons, Josh and Jake, and make their home in Houston.



ANITA SEHGAL

SENIOR VICE PRESIDENT, MARKETING & COMMUNICATIONS

Anita Sehgal is currently in her ninth year with the Houston Astros as Senior Vice President, Marketing & Communications. In her role, Anita provides strategic leadership for the ballclub's retail, advertising, marketing, communications, broadcasting, and alumni relations, including support for a broad variety of sponsorship, ticket, special event, community, and the Astros Golf Foundation and Houston Open initiatives.

Prior to joining the Houston organization, Anita spent over 20 years in various strategic marketing functions with several organizations, including FGL Sports, Best Buy and most recently Academy Sports + Outdoors. Hailing from Canada's Regina, Saskatchewan, Anita, who earned her United States citizenship in September of 2019, received a bachelor's of business administration degree, with a focus in marketing and human resources, from the University of Regina. She plays an active role in several Houston-based organizations, including her position as an Executive Committee Board Member of the Boys and Girls Club of Greater Houston and a board member of WISE Houston. She is also an active Brand 50 member of World 50. Anita serves as an Independent Board Director with Reitman's Canada, Ltee, Escalade Inc, and Holley Inc – where she recently took on the role as Chair for the Governance & Nominating Committee.

In 2016, Anita was honored as one of Houston's Top 15 Business Women by the National Diversity Council. In 2018, Anita was honored again by the National Diversity Council as the National Business Woman of the Year. She also received honors in 2018 as one of Texas Executive Women's Women on the Move. Most recently, Anita was recognized in 2021 by the National Diversity Council as a Power 50, for her contributions and commitment to both business and community. In November 2021, Anita was celebrated as the 2021 Woman of Inspiration by WISE Houston.



MICHAEL SLAUGHTER

SENIOR VICE PRESIDENT, CHIEF FINANCIAL OFFICER

Michael Slaughter joined the Astros in October 2015 and enters his eighth season with the ballclub as Senior Vice President and Chief Financial Officer. Mike comes to the Astros with extensive executive experience in finance, accounting and mergers and acquisitions involving both public and private companies.

Most recently, Mike served as the Chief Financial Officer of Crane Capital Group. In that position, he assisted Jim Crane in the successful acquisition, operation and disposition of businesses in a wide range of industries, including Crane Worldwide Logistics, Crane Freight Services and the Houston Astros. In particular, Mike played an integral role in the purchase of the Houston Astros and subsequently the Double A Corpus Christi Hooks and Triple A Sugar Land Skeeters. From June 2008 to September 2015, Mike also served as the Chief Financial Officer of Champion Energy Marketing LLC, a leading retail electricity provider.

Prior to 2008, Michael was the Principal Financial Officer at EGL, Inc., a Nasdaq-listed global transportation and logistics company. Previously, Michael had also been EGL's Chief Accounting Officer and VP Finance and Investor Relations.

Michael began his career at Price Waterhouse, where he rose to the position of senior auditor while serving public and private clients across a broad spectrum of businesses. Michael earned a bachelor's degree in business administration with a major in accounting from the University of Texas-Austin in 1988. He and his wife Susan reside in Houston, TX, and have a son, Nick and daughter, Emma.



○ HOUSTON ★ASTROS

THOMAS BELL

VICE PRESIDENT, AFFILIATE OPERATIONS

Thomas Bell began his career with the Astros in 2017 at The Ballpark of the Palm Beaches, the spring training site for the Astros. He was the Assistant General Manager/Director of Operations for both the Astros and Washington Nationals coordinating spring training, Gulf Coast League season, Instructional League, Minor League Spring Training and Extended Spring Training before becoming the club's Vice President of Affiliate Operations.

Prior to that, he worked with the Washington Nationals from 2007-2017, taking on the role of Director of Florida Operations.

Bell earned his B.A. in English Writing and Literature from Loras College in Dubuque, Ia. In 1990.



ABBY BRANTLEY

VICE PRESIDENT, ACCOUNTING

Abby Brantley enters her 14th season with the club, currently serving as Vice President, Accounting. In this role, Abby oversees the Accounting and Payroll functions of the organization. Prior to her promotion to this role in 2021, Abby held the position of Controller for the club since 2013, and Senior Accountant before that.

Prior to joining the Astros, Abby worked in public accounting for Deloitte and Pannell Kerr Forster, with a focus on corporate and partnership taxation.

Abby is a graduate of the University of Texas at Austin where she earned a Bachelor of Business Administration in Accounting, as well as a Master in Professional Accounting. Abby also earned her CPA license in 2006.

She resides in Pearland with her family.



VITO CIMINELLO

VICE PRESIDENT, TAX

Vito Ciminello enters his seventh full season as the club's Vice President, Tax. In his role, he is responsible for all tax compliance and planning functions for the Houston Astros.

Prior to joining the ballclub, Vito held various tax management positions with companies such as KBR and Waste Management and public accounting positions with KPMG.

Vito received his undergraduate degree from Brown University and his Masters in Management from Northwestern University. He resides in League City, Texas.

ASTROS FRONT OFFICE



GENE DIAS

VICE PRESIDENT, COMMUNICATIONS

Gene Dias joined the Astros in February of 2009 and now enters his 15th season with the ballclub. Prior to joining the Houston organization, he spent close to 20 years with the Philadelphia Phillies in both Media and Community Relations.

Following the 2017 season, Gene was named the recipient of the 2017 Robert O. Fishel Award for Public Relations Excellence. The Fishel Award goes to the "active, non-uniformed representative of Major League Baseball whose ethics, character, dedication, service, professionalism and humanitarianism best represent the standards propounded by Robert O. Fishel."

Gene plays a major role in baseball and business communications for the Astros and supports initiatives throughout the organization. He has guided his staff through seven of the last eight postseasons, including Houston's first World Series Championship in franchise history in 2017 and it's second World Series title in 2022, along with it's AL Pennant-winning runs in 2019 and 2021. Since 2017, the Astros have played more postseason games (86) and have the most postseason wins (53) of any club in baseball, having advanced to the ALCS in each of the past six seasons and the World Series in four of the last six seasons.

In 2017, the Astros also received the Allan H. Selig Award for Philanthropic Excellence in recognition of the Houston Astros Community Leaders program. Additionally, Gene and his staff oversaw the Hall of Fame inductions of Craig Biggio (2015) and Jeff Bagwell (2017), who were the first two Astros ever to reach Cooperstown. The Astros' Communications team assembled far-reaching media campaigns for each player.

From 1989 to 2008, Gene worked for the Phillies, first as an intern in the ticket sales office before joining the Media Relations staff full-time. After serving as Media Relations Manager, he was promoted to Director of Community Relations in 2000, where he was instrumental in creating a number of community-based programs and events, many of which are still in place today. Gene also helped to grow the club's footprint in the community through increased media coverage and by increasing the dollars raised for the club's charity. He was also successful in increasing the player's community involvement and was a member of the Phillies Charities, Inc. Board of Directors. In 2003, the Phillies received the prestigious Philadelphia Sports Congress Community Service Award for the first time. Prior to joining the Phillies, Gene worked as a sports editor for Associated Newspapers in Stoughton, Mass.

Throughout his career in baseball, Gene has worked with Major League Baseball, assisting with the media relations duties at several World Series, League Championship Series and All-Star Games. Gene is also currently a board member of the Houston Chapter of the NAACP and volunteers his time to assist with the charitable efforts of the Astros Foundation.

Gene received his Bachelor of Arts degree in journalism from the University of Massachusetts where he was a member of the varsity baseball team. He and his wife Kandee live in Kingwood, Texas and have two children, son Maxwell and daughter Sydney. Maxwell is a current member of the University of New Orleans baseball team.



BOBBY FORREST

VICE PRESIDENT, STADIUM OPERATIONS

Bobby Forrest has served as the club's Vice President of Stadium Operations since January of 2007. He originally joined the Astros franchise on Jan. 2, 1995, as a member of the engineering department. Bobby was subsequently promoted to Engineering Supervisor in 1997, Engineering Manager in 1999, and Senior Director of Engineering and Maintenance in 2003. He is responsible for all building operations, which includes the Engineering, Groundskeeping, Guest Services and Security and Parking departments. Bobby also played a key role in the club's move from the Astrodome to its current home, Minute Maid Park, prior to the 2000 season.

Bobby is a member of the International Association of Assembly Managers, and the Stadium Managers Association.

He and his wife, Tiffani, reside in Magnolia, Texas.



CHRIS HANZ

VICE PRESIDENT, INFORMATION TECHNOLOGY

Chris Hanz joined the Astros in March 2016 and enters his eighth season as Vice President, Information Technology. Chris came to the Astros with over 25 years of information technology leadership experience across a variety of industries, including consulting, energy trading, oil and gas, chemicals, and logistics and transportation. Chris provides strategic leadership for the club's information technology investments and oversees the day-to-day operation of technology for the Astros and Minute Maid Park, plus the club's minor league affiliates and other operating locations.

Prior to joining the Astros, Chris worked in a variety of information technology leadership roles with several companies, including Accenture, Duke Energy, CEVA Logistics and, most recently, Halliburton. Chris joined Halliburton in 2014 and served as Senior Manager of IT Mergers and Acquisitions where he was instrumental in executing two major divestitures from the company's business portfolio. Prior to holding that post, Chris was a partner in the CIO Advisory practice for Tatum, LLC and led a number of business process improvement, technology strategy and M&A projects.

A lifelong Texan, Chris was raised in New Braunfels and went on to graduate from the University of Texas at Austin with a bachelor's of business administration degree in finance and honors business. Chris and his wife, Gayle live in Kingwood, Texas, and have two daughters, Hannah and Sarabeth.



MARIAN HARPER

VICE PRESIDENT, FOUNDATION DEVELOPMENT

The 2023 season marks Marian Harper's 33rd with the Astros. As Vice President of Foundation Development, Player Engagement and Family Relations, she helps manage programs and fundraising for the Astros Foundation, the official team charity of the Astros. She was instrumental in the development of the Astros MLB Youth Academy, a cornerstone program of the Astros Foundation.

Marian assists with the team's community relations efforts, which includes organizing the Astros players and wives programs as well as utilizing her extensive knowledge of local non-profit organizations and her dedication to the Houston community. Marian also works to further develop the Astros Alumni Association.

Marian serves on the board of directors for the Downtown Management District Board, the Ensemble Theatre and the Texas Southern University Foundation. She is also a member of the Astros Hall of Fame Selection Committee. She is a graduate of Leadership Houston and was honored with the prestigious Jimmy Wynn Toy Cannon Award for exceptional community service at the Texas Baseball Hall of Fame induction ceremony in 2007.

A native of Pittsburg, Texas, Marian started with the Astros in 1992 and rose through the ranks, starting as a promotions coordinator for the Marketing and Sponsorship departments, then as Director of Community Relations, working with players, alumni, fans, businesses and non-profit leaders. Over the past two decades, Marian has been a key executive for all of the team charities, fundraising efforts and outreach initiatives.



TOM JENNINGS

VICE PRESIDENT, MERCHANDISING & RETAIL OPERATIONS

Tom Jennings, the Astros Vice President of Merchandising and Retail Operations, is entering his 11th season with the organization.

In his role, Tom manages all aspects of the Astros Team Stores at Minute Maid Park. Over the course of his tenure with the club, Tom has led the Astros retail growth from the lowest-ranked in Major League Baseball to one of the top teams, which included winning the 2014 MLBPA Team Retailer Award. Tom's team is also responsible for the merchandising of the three Astros owned Minor League affiliates: Triple A Sugar Land, Double A Corpus Christi and Low A Fayetteville. The work on the Woodpeckers brand and subsequent retail assortment led to the team being awarded the 2019 Best New Logo/Branding Award by Baseball Digest.

His team also oversees merchandising for the Astros Spring Training site in West Palm Beach, Fla., where they are in charge of purchasing product for both the Astros and Washington Nationals, the latter of whom shares the same ballpark.

Tom began his retail career in the buying office of Montgomery Ward in Chicago. He has spent time with May Department Stores, Home Shopping Network and Kohl's on their e-commerce side. He started his sports career by running the retail department for the Milwaukee Brewers with their concessionaire, Sportservice, where he helped the team achieve the MLB Retailer of the Year award in 2008.

Born in Hinsdale, Ill., Tom has lived in Pittsburgh (twice), Cleveland, Detroit, St. Louis, Tampa, Milwaukee, Chicago (twice) and Gary, Ind., where he went to high school and subsequently graduated from Indiana University in Bloomington, Ind.

Tom has two children, son Jack and daughter Quinn.



P.J. KEENE

VICE PRESIDENT, TICKET SALES AND SERVICES

P.J. Keene, who is entering his 12th season with the club, joined the Houston Astros in 2012 as Director of Group Sales before moving to Sr. Director of Ticket Sales where he oversaw the club's new sales efforts and growth of the Astros season ticket base. In his time with the club, P.J. has directly overseen every aspect of the Ticket Sales & Service Team, including Season Ticket Retention and Premium Sales. As Vice President of Ticket Sales, P.J. works hand in hand with the Astros Marketing and Analytics Teams to ensure the best possible ticketing experience for all Astros fans. Under his leadership, the Ticket Sales team continues to ensure Astros Season Tickets holders, the best in all of sports, always know that Minute Maid Park is home while simultaneously growing the fan base by bringing in more fans each year to enjoy Astros baseball.

Prior to joining the Astros, P.J. worked in Ticket Sales for the Arizona Diamondbacks and Columbus Blue Jackets of the NHL.

He is originally from Springfield, Illinois and a graduate of Illinois State University. Keene is married with three kids and currently resides in Spring, TX. When not at Minute Maid Park, he spends much of his time coaching youth sports and traveling around between much smaller ballparks and venues to watch his kids play sports.

SCOUTING + PLAYER DEVELOPMENT

ASTROS FRONT OFFICE

IN REVIEW

OPPONENTS

AND RECORDS

TRAINING

MEDIA

PARK



○ HOUSTON ★ ASTROS

DOUG SECKEL

VICE PRESIDENT, FINANCE

The 2023 season will be Douglas Seckel's 12th with the Astros as the Vice President of Finance. Doug's responsibilities include treasury and debt management, investments and general accounting for both the Houston Astros and the Astros Foundation.



STEPHANIE STEGALL

VICE PRESIDENT, EVENT SALES & OPERATIONS

Stephanie Stegall joined the Astros in September 2013 and enters her 10th season with the ballclub and her seventh as Vice President of Event Sales and Operations. In her role, Stephanie books and manages non-baseball events at Minute Maid Park. She has landed several large-scale concerts, including Ed Sheeran, the Eagles, Taylor Swift, Beyoncé, Elton John and Billy Joel and has booked high-profile sporting events, including the Canelo Alvarez vs. James Kirkland boxing match (broadcast live on HBO) and the popular WWE Royal Rumble. Stephanie also directs the operations of all events at the ballpark.

Prior to joining the Astros, Stephanie served as the Manager of Entertainment and Concert Production for the Houston Livestock Show and Rodeo. In that capacity, she annually booked 20 consecutive nights of live entertainment in NRG stadium and was responsible for all artist logistics as well as the conversion of space from a rodeo to concert venue.

Stephanie is currently a board member of the GHCVB where she also serves as an executive committee member, a founding board member of the Houston chapter of WISE and was a member of the 2017 Super Bowl Central Committee focusing on Fan Experience.

 $She \ received \ her \ bachelors \ from \ Texas \ A\&M \ University \ and \ resides \ in \ Houston \ with \ her son \ Jackson \ and \ daughter \ Stella.$

HOUSTON * ASTROS

Prior to joining the Astros, Jay started his career in the Boston area, doing strategy consulting at Putnam Associates, Inc.

A native of Maine, Jay studied as an undergraduate at Tufts University, earning a BA in Economics, and then later earned his MBA at the MIT Sloan School of Management. He was a part of the student leadership team for the MIT Sloan Sports Analytics Conference.

Jay has served as a Big Brother with the Big Brothers, Big Sisters organization since 2007. He lives in Houston with his wife and three-year-old daughter.



JASON WOODEN

VICE PRESIDENT, MARKETING

Jason Wooden joined the Astros in December 2015 and enters his eighth season with the ballclub as Vice President of Marketing. In his role, Jason oversees the marketing and advertising aspects of the organization through the development of core strategic campaign initiatives and media planning as well as creative services and overall content strategy. In his role he also helps lead the marketing and advertising efforts for the PGA Houston Open in partnership with the Astros Golf Foundation since 2019.

Jason started his professional career at Academy Sports + Outdoors and spent 12 years in various roles within the company before joining the Astros. In his most recent role at Academy as Media Director, Jason oversaw the strategic planning and execution of print, TV/radio media buying and commercial production. He also served as Regional Promotions Director and was responsible for developing key sponsorships and partnerships both at the grassroots and professional levels.

Jason is a graduate of Texas Christian University where he earned a BFA in graphic design. Jason is a longtime Houston resident and Astros fan.

PLAYER DEVELOPMENT

ASTROS FRONT OFFICE

INREVIEW

2023 OPPONENTS

AD RECORDS

TRAINING

INFORMATION

PARK



GET AUTHENTIC, ON-FIELD GEAR FROM THE OFFICIAL SOURCE.







DUSTY BAKER JR. 12

Full Name: Johnnie B. Baker Jr.

Opening Day Age: 73

Bats/Throws: Right/Right

Bats/Throws: Right/Right

Bats/Throws: Right/Right

MAJOR LEAGUE COACHING CAREER

First Base Coach, San Francisco Giants (1988); Hitting Coach, San Francisco Giants (1989-92); Manager, San Francisco Giants (1993-2002); Manager, Chicago Cubs (2003-06); Manager, Cincinnati Reds (2008-13); Manager, Washington Nationals (2016-17); Manager, Houston Astros (2020-present)

Dusty Baker was named the Astros 19th field manager in franchise history on Jan. 29, 2020.

In what was his 25th year as a Major League manager, the 2022 season was perhaps Baker's most memorable as he guided the Astros to a World Series championship. En route to the title, Baker's Astros posted one of the most dominant seasons in recent history. After leading the American League with 106 wins, the Astros went 11-2 in the postseason, which included a combined 7-0 record in the ALDS (3-0 vs. Seattle) and ALCS (4-0 vs. New York)., before defeating the Phillies in the World Series in six games. The title was Baker's first as a manager and second overall as he was a part of the championship 1981 Dodgers club as a player. Additionally, Baker has now won three pennants as a manager in his career, including in back-to-back seasons as the Astros skipper (2021-22).

Baker also reached another historic milestone in 2022 when he became just the 12th manager and first African-American manager ever to reach 2,000 career wins with a 4-0 victory over the Mariners on May 3. The future Hall of Famer enters the 2023 season with 2,093 career wins, which ranks ninth all-time. For his efforts, Baker was named named 2022 Coach/Manager of the Year by the Houston Sports Awards Association.

In Baker's three seasons at the helm, the Astros have gone 28-14 (.667) in the postseason, giving them more playoff wins than any other club in that span. Baker's win percentage (.667) in the postseason is the best in club history. Baker's Astros are also 230-154 (.599) in the regular season, giving him the best winning percentage of any manager in franchise history (min. three seasons).

The 2021 season included multiple highlights and historical milestones for Baker. Most importantly, he led the Astros the AL pennant, marking the club's fourth trip to the Fall Classic in franchise history. It also marked the second time that Baker had led his club to the World Series.

Along the way, the Astros captured the AL West Division title, making Baker the first manager in Major League history to win division titles with five different clubs. In the postseason, the Astros defeated the White Sox in the ALDS in four games and then the Red Sox in the ALCS, rallying from 2-1 deficit to capture the pennant in six games. For his efforts, Baseball America named Baker as their 2021 Manager of the Year.

YEAR 1993 1994 1995 1996 1997 1998 1999	CLUB San Francisco Giants	LEAGUE National League	WON 103 55 67 68 90 89	LOST 59 60 77 94 72 74	.478 .465 .420 .556
1994 1995 1996 1997 1998	San Francisco Giants	National League National League National League National League National League	55 67 68 90	60 77 94 72	.636 .478 .465 .420
1995 1996 1997 1998 1999	San Francisco Giants	National League National League National League National League	67 68 90	77 94 72	.465 .420 .556
1996 1997 1998 1999	San Francisco Giants	National League National League National League	68 90	94 72	.420 .556
1997 1998 1999	San Francisco Giants San Francisco Giants San Francisco Giants San Francisco Giants	National League National League	90	72	.556
1998 1999	San Francisco Giants San Francisco Giants San Francisco Giants	National League			
1999	San Francisco Giants San Francisco Giants		89	7/	
	San Francisco Giants	National League		/4	.546
2000	Dani I I anicipeo Giarres		86	76	.531
		National League	97	65	.599
2001	San Francisco Giants	National League	90	72	.556
2002	San Francisco Giants	National League	95	66	.590
2003	Chicago Cubs	National League	88	74	.543
2004	Chicago Cubs	National League	89	73	.549
2005	Chicago Cubs	National League	79	83	.488
2006	Chicago Cubs	National League	66	96	.407
2008	Cincinnati Reds	National League	74	88	.457
2009	Cincinnati Reds	National League	78	84	.481
2010	Cincinnati Reds	National League	91	71	.562
2011	Cincinnati Reds	National League	79	83	.488
2012	Cincinnati Reds	National League	97	65	.599
2013	Cincinnati Reds	National League	90	72	.556
2016	Washington Nationals	National League	95	67	.586
2017	Washington Nationals	National League	97	65	.599
2020	Houston Astros	American League	29	31	.483
2021	Houston Astros	American League	95	67	.586
2022	Houston Astros	American League	106	56	.654

Baker's first season in Houston, 2020, was a memorable one, as his Astros had an outstanding postseason run, falling just one win shy of a return to the World Series. The Astros were 8-5 in the postseason with series wins in the Wild Card round at Minnesota and in the ALDS vs. Oakland. Making the club's performance even more impressive was that the club had to overcome a great deal of injuries to key players. The Astros were forced to use a club-record and MLB-high 15 rookie pitchers, including 10 that made their MLB debuts in 2020.

® HOUSTON ★ASTROS

When the Astros qualified for the playoffs, Baker once again made history, becoming the first manager in MLB history to take five different teams to the postseason. Baker also managed the Giants (1997, 2000, 2002), Cubs (2003), Reds (2010, 2012-13) and Nationals (2016-17) into the playoffs.

A three-time BBWAA NL Manager of the Year (1993, 1997, 2000), Houston is Baker's fifth managerial stop. His last four were with San Francisco (1993-2002), Chicago (2003-06), Cincinnati (2008-13) and Washington (2016-17).

An All-Star, Gold Glove, Silver Slugger, and World Series winner during his 19-year playing career, Baker has produced 12 postseason teams during his 25-year managerial career, including nine division championships (San Francisco, 1997 & 2000; Chicago, 2003; Cincinnati, 2010 & 2012; Washington, 2016-17, Houston 2021-22, and three wild card appearances (San Francisco, 2002; Cincinnati, 2013; Houston, 2020).

Baker has World Series experience as a player, coach and manager, having played in the Fall Classic in 1977, 1978 and 1981 with the Dodgers. As a manager, prior to 2022, Baker guided both the 2002 Giants and 2021 Astros to the World Series and was a coach on the 1989 NL Champion Giants club.

Baker finished his Giants managerial career with 840 victories in San Francisco, which ranks third in club history. Following his stint with the Giants, Baker served as Cubs manager for four seasons (2003-06), where he enjoyed early success as well. Despite inheriting a club that had finished with a 67-95 record the previous season, Baker guided the Cubs to the NL Central Division title in 2003 with an 88-74 mark. That club would ultimately fall just one win shy of reaching the World Series, falling to the Marlins in the NLCS in seven games. His 2003-04 Cubs teams were the first to post back-to-back winning records in Chicago since 1971-72.

A successful six-year stint in Cincinnati would follow, as he guided the Reds to three playoff appearances, including two NL Central Division titles. As a manager of the Nationals (2016-17), Baker won back-to-back NL East titles in both seasons at the helm.

Baker is also one of only two individuals in MLB history to produce at least 1,800 hits as a player and win at least 1,800 games as a manager, joining Joe Torre on that list. A seven-time All-Star (twice as a player: 1981 & 1982; three times as a member of the coaching staff: 1994, 1997 & 2001; twice as manager: 2003 & 2022), Baker has had success at every managerial stop in his career. His teams have finished first or second 17 times in his 25 years, and Baker is just the seventh manager in MLB history to win 90-plus games on 12-or-more occasions (source: Elias).

As a player, Baker tallied 242 home runs and 1,031 RBI in his 19-year career (2,039 games) that included stops with the Atlanta Braves (1968-1975), Los Angeles Dodgers (1976-1983), San Francisco Giants (1984) and Oakland Athletics (1985-1986). Baker finished in the top 10 in MVP voting twice (1980 & 1981), and won two Silver Slugger Awards. a Gold Glove, and earned two All-Star selections.

Early in his career, as an everyday player with the Braves in the 1970s, Baker found himself hitting fifth, behind Hank Aaron, during the historic 1973 and 1974 seasons as Aaron closed in on the the all-time HR record.

Baker played in four postseasons (1977, 1978, 1981 & 1983), which included three World Series (1977, 1978, 1981). He earned the NLCS MVP award with the Dodgers in 1977, hitting .357 with a .438 on-base percentage an .837 slugging percentage, two home runs and eight RBI in four games against Philadelphia), and a World Series ring, playing left field for the 1981 Dodgers.

Born Johnnie B. Baker Jr. on June 15, 1949 in Riverside, CA, "Dusty" Baker currently resides in California with his wife, Melissa, and has two children, Natosha and Darren. A 1967 graduate of Del Campo High School in Carmichael, Calif., Baker attended American River College in Sacramento, Calif. Baker's son, Darren, was selected by the Washington Nationals in the 2021 MLB Amateur Draft from the University of California (Berkley).





						BA	KER	AS	A PL	.AYE	R								
Year	Team	AVG	G	AB	R	н	2B	3B	HR	RBI	ВВ	so	SB	CS	OBP	SLG	SF	SH	НВ
1967	Austin (AA)	.231	9	39	6	9	1	0	0	1	2	7	0	0	.268	.256	0	0	0
1968	Greenwood (A)	.342	52	199	45	68	11	3	6	39	23	39	6	3	.404	.518	3	0	0
	West Palm Beach (A	.190	6	21	2	4	0	0	0	2	1	4	0	2	.208	.190	2	0	0
	ATLANTA	.400	6	5	0	2	0	0	0	0	0	1	0	0	.400	.400	0	0	0
1969	Shreveport (AA)	.257	73	265	40	68	5	1	9	31	36	41	2	4	.346	.385	3	2	2
	Richmond (AAA)	.247	23	89	7	22	4	0	0	8	11	22	3	1	.343	.292	0	0	2
	ATLANTA	.000	3	7	0	0	0	0	0	0	0	3	0	0	.000	.000	0	0	0
1970	Richmond (AAA)	.325	118	461	97	150	29	3	11	51	53	45	10	8	.400	.473	3	3	6
	ATLANTA	.292	13	24	3	7	0	0	0	4	2	4	0	0	.333	.292	1	0	0
1971	Richmond (AAA)	.311	80	341	62	106	23	2	11	41	25	37	10	5	.360	.487	1	4	2
	ATLANTA	.226	29	62	2	14	2	0	0	4	1	14	0	1	.238	.258	0	- 1	0
1972	ATLANTA	.321	127	446	62	143	27	2	17	76	45	68	4	7	.383	.504	6	2	4
1973	ATLANTA	.288	159	604	101	174	29	4	21	99	67	72	24	3	.359	.454	9	- 1	5
1974	ATLANTA	.256	149	574	80	147	35	0	20	69	71	87	18	7	.335	.422	7	3	1
1975	ATLANTA	.261	142	494	63	129	18	2	19	72	67	57	12	7	.346	.421	5	- 1	0
1976	LOS ANGELES (NL)	.242	112	384	36	93	13	0	4	39	31	54	2	4	.298	.307	4	- 1	1
1977	LOS ANGELES (NL)	.291	153	533	86	155	26	1	30	86	58	89	2	6	.364	.512	5	2	6
1978	LOS ANGELES (NL)	.262	149	522	62	137	24	1	11	66	47	66	12	3	.325	.375	3	4	3
1979	LOS ANGELES (NL)	.274	151	554	86	152	29	1	23	88	56	70	11	4	.340	.455	3	2	1
1980	LOS ANGELES (NL)	.294	153	579	80	170	26	4	29	97	43	66	12	10	.339	.503	12	- 1	3
1981	LOS ANGELES (NL)	.320	103	400	48	128	17	3	9	49	29	43	10	7	.363	.445	5	3	1
1982	LOS ANGELES (NL)	.300	147	570	80	171	19	1	23	88	56	62	17	10	.361	.458	9	2	3
1983	LOS ANGELES (NL)	.260	149	531	71	138	25	1	15	73	72	59	7	1	.346	.395	7	4	2
1984	SAN FRANCISCO	.292	100	243	31	71	7	2	3	32	40	27	4	1	.387	.374	4	0	0
1985	OAKLAND	.268	111	343	48	92	15	1	14	52	50	47	2	1	.359	.440	3	0	0
1986	OAKLAND	.240	83	242	25	58	8	0	4	19	27	37	0	1_	.314	.322	2	0	0
MINO	R LEAGUE TOTALS	.302	361	1415	259	427	73	9	37	173	151	195	31	23	.371	.444	12	9	12
MAJO	R LEAGUE TOTALS	.278	2039	7117	964	1981	320	23	242	1013	762	926	137	73	.347	.432	85	27	30
						D	IVISIO	N SER	ES RE	CORD									
Year	Club, Opp	AVG	G	AB	R	Н	2B	3B	HR	RBI	BB	SO	SB	CS	OBP	SLG	SF	SH	HB
1981	LAD/HOU	.167	5	18	2	3	1	0	0	1	2	0	0	0	.250	.222	0	0	0
					/LE	AGUE	СНАМЕ	PIONS	HIP SE	RIFS R	FCORD								
Year	Club, Opp	AVG	G	AB	R	Н	2B	3B	HR	RBI	BB	so	SB	CS	OBP	SLG	SF	SH	НВ
1977	LAD/PHI	.357	4	14	4	5	1	0	2	8	2	3	0	0	.438	.857	0	0	0
	LAD/PHI	.467	4	15	1	7	2	0	0	1	3	0	0	0	.556	.600	0	0	0
	LAD/MON	.316	5	19	3	6	1	0	0	3	1	0	0	0	.381	.368	0	0	1
	LAD/PHI	.357	4	14	4	5	1	0	1	1	2	0	0	0	.438	.643	0	0	0
	OTALS	.371	17	62	12	23	5	0	3	13	8	3	0	0	.451	.597	0	0	1
						y	WORLD	CEDII	C DE	OPD									
Year	Club, Opp	AVG	G	AB	R	н	WOKLL 2B	3B	S KEC	RBI	ВВ	so	SB	CS	OBP	SLG	SF	SH	НВ
1977	LAD/NYY	.292	6	24	4	7	0	0	_ 1	5	0	2	0	0	.320	.417	0	0	1
	LAD/NYY	.238	6	21	2	5	0	0	1	1	1	3	0	0	.273	.381	0	0	0
	LAD/NYY	.167	6	24	3	4	0	0	0	1	1	6	0	0	.192	.167	1	0	0
WS TO		.232	18	69	9	16	0	0	2	7	2	11	0	0	.260	.319	1	0	1

RONTOFFIC



BENCH COACH

MAJOR LEAGUE COACHING CAREER

Third Base Coach, Miami Marlins (2010-13); Third Base Coach, New York Yankees (2015-17); Bench Coach, Houston Astros (2018-present)

Joe Espada was named the Astros bench coach on Nov. 6, 2017.

The 2023 season is his sixth with the Astros and his 13th overall on a Major League coaching staff. In addition to his bench coach responsibilities, Espada also serves as infield coach and has mentored some of the game's biggest stars, including 2022 AL Gold Glove winner Jeremy Pena, who became the first rookie shortstop ever to win a Gold Glove. In 2021, both Carlos Correa and Yuli Gurriel earned Gold Glove Awards, while the Astros earned the Rawlings AL Team Gold Glove Award.

Additionally, under Espada's tutelage, the Astros have led the American League in fielding percentage in four of the last five seasons and have led the Majors in three of the last five seasons.

Prior to joining the Astros, Espada spent four seasons (2014-17) in the New York Yankees organization, first, as a professional scout in 2014, and then as third base coach from 2015-17. During his Yankees coaching tenure, the Yankees earned two playoff berths (2015 & 2017), advancing to the ALCS in 2017.

A native of Santurce, Puerto Rico, Espada attended the University of Mobile (Ala.), where he still owns the school's top two single-season batting averages (.468 in 1995 and .446 in 1996) and top overall career batting average of .442. Drafted in the second round in the 1996 MLB Amateur Draft by the Oakland Athletics, Espada enjoyed a 10-year playing career, playing in the Oakland (1996-2000), Florida (2001), Colorado (2001), Kansas City (2002), St. Louis (2003), Texas (2003), and Tampa Bay (2004) organizations.

After retiring as a player, Espada started his coaching career, which began with the Marlins in 2006. There, he coached from 2006-13, serving first as a hitting coach for Class A Greensboro (2006) and Class A Jupiter (2007). Next, he was the Marlins infield coordinator (2008-09) before joining the Major League club as third base coach from 2010-2013.

Espada is married to Dr. Pamela Espada and the couple has two daughters, Eliana Marie and Viviana Elena. During his off-seasons, Joe has given back to Puerto Rico both on and off the field. He managed in the Puerto Rican Winter League for Carolina (2014-15) and Manati (2012-13) and coached third base for Team Puerto Rico in the 2013 and 2017 World Baseball Classics. Active in the community both in Puerto Rico and in Houston, Espada has given countless clinics to youth baseball groups, including at the Astros Youth Academy. Espada has also been involved in various Houston charities, and enjoys spending time with his family.

						ESP	ADA	AS	A PI	.AYE	R								
Year	Team	AVG	G	AB	R	н	2B	3B	HR	RBI	ВВ	so	SB	CS	OBP	SLG	SF	SH	Н
1996	Southern Oregon (A).222	15	54	7	12	1	0	1	5	5	10	0	0	.300	.296	0	1	
	West Michigan (A)	.270	23	74	9	20	2	0	0	4	13	11	3	1	.393	.297	0	0	
1997	Visalia (A)	.274	118	445	90	122	7	3	3	39	72	69	46	17	.384	.324	3	7	
1998	Huntsville (AA)	.255	51	161	29	41	7	1	1	22	27	15	7	4	.373	.329	1	5	
1999	Midland (AA)	.338	113	435	85	147	15	2	6	51	62	51	22	16	.420	.423	3	2	
	Vancouver (AAA)	.308	6	26	2	8	1	0	0	0	3	4	1	2	.379	.346	0	0	
2000	Midland (AA)	.265	23	98	17	26	7	0	0	7	12	12	2	2	.357	.337	0	0	
	Sacramento (AAA)	.234	40	145	21	34	7	0	0	10	27	23	7	2	.358	.283	0	3	
2001	Calgary (AAA)	.300	79	290	61	87	20	2	3	30	39	49	13	7	.387	.414	3	3	
	Col. Springs (AAA)	.259	7	27	8	7	2	0	1	2	5	6	3	2	.375	.444	0	0	
2002	Omaha (AAA)	.224	74	223	18	50	12	0	0	23	19	26	14	4	.289	.278	4	6	
2003	Memphis (AAA)	.269	8	26	3	7	0	2	1	1	0	5	0	0	.269	.538	0	0	
	Palm Beach (A)	.236	47	178	17	42	7	0	0	9	20	13	10	4	.317	.275	0	1	
	Frisco (AA)	.220	13	41	4	9	0	0	0	1	3	7	0	0	.273	.220	0	0	
2004	Pensacola (IND)*	.336	71	271	53	91	4	2	4	47	22	25	18	5	.382	.410	3	8	
	Montgomery (AA)	.265	27	98	8	26	1	1	0	5	7	14	2	3	.333	.296	0	1	
2005	Pensacola (IND)*	.333	64	246	52	82	15	0	4	31	26	25	24	4	.400	.443	4	4	
	R LEAGUE TOTALS r League totals do no	.275	644	2321	379	638	89	11	16	209	314	315	130	64	.367	.343	14	29	



JOSH MILLER

Born: 2/7/79 in Melbourne Beach, FL Resides: Debary, FL 36 PITCHING

MAJOR LEAGUE COACHING CAREER

Full Name: Joshua Benjamin Miller

Opening Day Age: 44

Bats/Throws: Right/Right

Bullpen Coach, Houston Astros (2019-20); Pitching Coach, Houston Astros (2021-present)

With the departure of veteran pitching coach Brent Strom following the 2021 season, Josh Miller took on an expanded role as Astros pitching coach in 2022 and the results were historic. Houston's pitching staff led the American League in several key categories, including ERA (2.90), opponents batting average (.212) and WHIP (1.09). All three totals were the best in club history for a full, 162-game season. Additionally, the club's bullpen ERA of 2.80 was tops in the Majors and third-best in franchise history.

Pitching was the key to the Astros outstanding postseason run in 2022 as the staff posted a 2.29 ERA in 13 games overall and a minscule 0.83 ERA in the bullpen. Additionally, Astros pitchers had a .172 opponents average and an 0.95 WHIP in the postseason.

The 2023 season will be Miller's third as Major League Pitching Coach. Previously, he served as the Astros bullpen coach for two seasons (2019-20).

The 2023 season will also mark his 17th season with the Astros and his fourth at the Major League level. Prior to joining the Major League staff, Miller spent the 2018 season as the organization's minor league pitching coordinator. He also served as the Astros complex pitching coordinator for two seasons from 2016-17, overseeing the Astros pitching programs at their complex in West Palm Beach, Fla.

Miller began his coaching career in 2013 as a pitching coach at Rookie Level Greeneville, which followed a twoyear stint as a pro scout for the Astros. He next spent three total seasons as Greeneville's pitching coach, helping to lead the club to an Appalachian League Championship title in 2015.

A veteran of seven minor league seasons as a pitcher in the Phillies (2001-2003) and Astros (2005-08) organizations, Miller was originally drafted by Philadelphia in the 32nd round of the June 2001 draft out of North Carolina State University. During his 10 combined seasons in the minors and Independent leagues (2004-05, 2009-10), he posted a 67-55 record and a 4.01 ERA.

Miller makes his offseason home in Debary, FL with his wife, Danielle, and their children, Alexander and Abigail.

					M	ILLE	R AS	S A	PLAY	ER									
	w	L	ERA	G	GS	CG	SHO	SV	IP	н	R	ER	HR	НВ	ВВ	so	WP	вк	AVG
ia (A)	2	1	2.59	17	0	0	0	0	31.1	36	11	9	2	3	4	21	0	0	.283
water (A)	3	2	2.42	49	0	0	0	17	70.2	78	26	19	3	4	11	39	5	0	.278
ng (AA)	0	3	5.36	43	2	0	0	1	84.0	98	52	50	9	7	19	40	3	0	.294
· · · · · · · · · · · · · · · · ·															.000				
lersey (IND)	8	3	3.76	21	17	0	0	0	110.0	119	53	46	10	11	28	76	4	1	-
eport (IND)	7	6	3.88	20	20	2	0	0	137.0	149	63	59	11	9	35	78	0	0	-
us Christi (AA)	0	1	7.04	3	0	0	0	0	7.2	9	6	6	1	0	1	5	0	0	.281
us Christi (AA)	11	10	4.14	33	22	1	0	0	152.0	163	83	70	14	10	41	103	5	0	.278
us Christi (AA)	4	4	3.48	25	10	0	0	3	98.1	99	46	38	12	4	18	61	0	0	.261
d Rock (AAA)	2	2	3.89	10	4	1	0	0	39.1	46	18	17	4	0	7	19	0	0	.303
d Rock (AAA)	8	9	5.41	28	21	2	1	1	148.0	186	94	89	30	2	19	74	0	- 1	.309
rset (IND)	10	5	3.65	15	14	2	0	0	101.0	113	49	41	9	2	19	55	0	1	-
	12	9	365	29	29	3	0	0	187.1	200	89	76	18	8	27	101	1	0	-
rset (IND)																			
ו נו	is Christi (AA) is Christi (AA) is Christi (AA) d Rock (AAA) d Rock (AAA) rset (IND)	is Christi (AA) 0 is Christi (AA) 11 is Christi (AA) 4 d Rock (AAA) 2 d Rock (AAA) 8 rset (IND) 10	Is Christi (AA) 0 1 Is Christi (AA) 11 10 Is Christi (AA) 4 4 Id Rock (AAA) 2 2 Id Rock (AAA) 8 9 Irset (IND) 10 5	s Christi (AA) 0 1 7.04 Is Christi (AA) 11 10 4.14 Is Christi (AA) 4 3.48 Id Rock (AAA) 2 2 3.89 Id Rock (AAA) 8 9 5.41 rset (IND) 10 5 3.65	s Christi (AA) 0 1 7.04 3 Is Christi (AA) 11 10 4.14 33 Is Christi (AA) 4 4 3.48 25 Id Rock (AAA) 2 2 3.89 10 Id Rock (AAA) 8 9 5.41 28 Irset (IND) 10 5 3.65 15	s Christi (AA) 0 1 7.04 3 0 s Christi (AA) 11 10 4.14 33 22 s Christi (AA) 4 4 3.48 25 10 d Rock (AAA) 2 2 3.89 10 4 d Rock (AAA) 8 9 5.41 28 21 rset (IND) 10 5 3.65 15 14	s Christi (AA) 0 1 7.04 3 0 0 0 s Christi (AA) 11 10 4.14 33 22 1 s 1 0 0 0 0 0 0 0 0 0 0 0 0 0 0 0 0 0	s Christi (AA) 0 1 7.04 3 0 0 0 0 S Christi (AA) 11 10 4.14 33 22 1 0 S Christi (AA) 4 4 3.48 25 10 0 0 0 1 Rock (AAA) 2 2 3.89 10 4 1 0 1 Rock (AAA) 8 9 5.41 28 21 2 1 rset (IND) 10 5 3.65 15 14 2 0	s Christi (AA) 0 1 7.04 3 0 0 0 0 0 0 S Christi (AA) 11 10 4.14 33 22 1 0 0 0 s S Christi (AA) 4 4 3.48 25 10 0 0 3 3 d Rock (AAA) 2 2 3.89 10 4 1 0 0 d Rock (AAA) 8 9 5.41 28 21 2 1 1 set (IND) 10 5 3.65 15 14 2 0 0	s Christi (AA) 0 1 7.04 3 0 0 0 0 7.2 (s Christi (AA) 11 10 4.14 33 22 1 0 0 152.0 (s Christi (AA) 4 4 3.48 25 10 0 0 3 98.1 (d Rock (AAA) 2 2 3.89 10 4 1 0 39.1 d Rock (AAA) 8 9 5.41 28 21 2 1 1 148.0 (r set (IND) 10 5 3.65 15 14 2 0 0 101.0	s Christi (AA) 0 1 7.04 3 0 0 0 0 7.2 9 1	s Christi (AA) 0 1 7.04 3 0 0 0 0 7.2 9 6 is Christi (AA) 11 10 4.14 33 22 1 0 0 152.0 163 83 is Christi (AA) 4 4 3.48 25 10 0 0 3 98.1 99 46 d Rock (AAA) 2 2 3.89 10 4 1 0 0 39.1 46 18 d Rock (AAA) 8 9 5.41 28 21 2 1 1 148.0 186 94 rset (IND) 10 5 3.65 15 14 2 0 0 101.0 113 49	s Christi (AA) 0 1 7.04 3 0 0 0 0 7.2 9 6 6 6 8 15 Christi (AA) 11 10 4.14 33 22 1 0 0 152.0 163 83 70 15 Christi (AA) 4 4 3.48 25 10 0 0 3 98.1 99 46 38 16 Rock (AAA) 2 2 3.89 10 4 1 0 0 39.1 46 18 17 16 Rock (AAA) 8 9 5.41 28 21 2 1 1 148.0 186 94 89 185 (IND) 10 5 3.65 15 14 2 0 0 101.0 113 49 41	s Christi (AA) 0 1 7.04 3 0 0 0 0 7.2 9 6 6 1 1 s Christi (AA) 11 10 4.14 33 22 1 0 0 152.0 163 83 70 14 s Christi (AA) 4 4 3.48 25 10 0 0 3 98.1 99 46 38 12 d Rock (AAA) 2 2 3.89 10 4 1 0 0 39.1 46 18 17 4 d Rock (AAA) 8 9 5.41 28 21 2 1 1 148.0 186 94 89 30 rset (IND) 10 5 3.65 15 14 2 0 0 101.0 113 49 41 9	s Christi (AA) 0 1 7.04 3 0 0 0 7.2 9 6 6 1 0 1 0 1 5 Christi (AA) 11 10 4.14 33 22 1 0 0 1 5 2.0 163 83 70 14 10 10 10 10 10 10 10 10 10 10 10 10 10	s Christi (AA) 0 1 7.04 3 0 0 0 0 7.2 9 6 6 1 0 1 s Christi (AA) 11 10 4.14 33 22 1 0 0 152.0 163 83 70 14 10 41 s Christi (AA) 4 4 3.48 25 10 0 0 3 98.1 99 46 38 12 4 18 flack (AAA) 2 2 3.89 10 4 1 0 0 39.1 46 18 17 4 0 7 1 flock (AAA) 8 9 5.41 28 21 2 1 1 148.0 186 94 89 30 2 19 rset (IND) 10 5 3.65 15 14 2 0 0 10.10 113 49 41 9 2 19	s Christi (AA) 0 1 7.04 3 0 0 0 0 7.2 9 6 6 1 0 1 5 is Christi (AA) 11 10 4.14 33 22 1 0 0 152.0 163 83 70 14 10 41 103 is Christi (AA) 4 4 3.48 25 10 0 0 3 98.1 99 46 38 12 4 18 61 dRock (AAA) 2 2 3.89 10 4 1 0 0 39.1 46 18 17 4 0 7 19 dRock (AAA) 8 9 5.41 28 21 2 1 1 148.0 186 94 89 30 2 19 74 reset (IND) 10 5 3.65 15 14 2 0 0 101.0 113 49 41 9 2 19 55	s Christi (AA) 0 1 7.04 3 0 0 0 0 7.2 9 6 6 1 0 1 5 0 1 5 0 1 1 5 0 1 1 5 0 1 1 5 0 1 1 5 0 1 1 5 1 1 1 1	s Christi (AA) 0 1 7.04 3 0 0 0 0 7.2 9 6 6 1 0 1 5 0 0 1 s Christi (AA) 11 10 4.14 33 22 1 0 0 152.0 163 83 70 14 10 41 103 5 0 s Christi (AA) 4 4 3.48 25 10 0 0 3 98.1 99 46 38 12 4 18 61 0 0 d Rock (AAA) 2 2 3.89 10 4 1 0 0 39.1 46 18 17 4 0 7 19 0 0 d Rock (AAA) 8 9 5.41 28 21 2 1 1 148.0 186 94 89 30 2 19 74 0 1 rset (IND) 10 5 3.65 15 14 2 0 0 101.0 113 49 41 9 2 19 55 0 1

BILL MURPHY

Full Name: William Murphy Jr.

Opening Day Age: 33

Bats/Throws: Right/Right

Born: 11/13/89 in Summit, NJ

Resides: Palos Verdes, CA

PITCHING COACH

MAJOR LEAGUE COACHING CAREER

Assistant Pitching Coach, Houston Astros (2021); Pitching Coach, Houston Astros (2022-present)

After serving as the Astros assistant pitching coach in 2021, Bill Murphy was named as an Astros pitching coach in January of 2022.

In 2022, Murphy played an integral role in what was a record-setting season by the Astros pitching staff. Houston's staff led the American League in several key categories, including ERA (2.90), opponents batting average (.212) and WHIP (1.09). All three totals were the best in club history for a full, 162-game season. Additionally, the club's bullpen ERA of 2.80 was tops in the Majors and third-best in franchise history.

Pitching was the key to the Astros outstanding postseason run in 2022 as the staff posted a 2.29 ERA in 13 games overall and a minscule 0.83 ERA in the bullpen. Additionally, Astros pitchers had a .172 opponents average and an 0.95 WHIP in the postseason.

Murphy's current stint with the big club is his first Major League coaching assignment. Prior to joining the Major League club, Murphy served as the Astros minor league pitching coordinator for the 2019-20 seasons. In 2020, as a result of the pandemic, Murphy worked with minor league pitchers at the Astros alternate training sites and then worked with the Instructional Camp in Florida in October.

Murphy began his coaching career with the Astros organization as pitching coach for Rookie Level Greeneville in 2016. He then served as pitching coach for Class A Short Season Tri-City (2017) and Double A Corpus Christi (2018), respectively. During his time in the minors, Murphy had the opportunity to work with current Astros pitchers Brandon Bielak, Luis Garcia, Cristian Javier and Framber Valdez.

Prior to joining the Astros, Murphy served stints as the pitching coach at Brown University, and co-manager and pitching coach for the Northwoods Collegiate League Battle Creek Bombers.

In 2013, Murphy was a volunteer assistant coach at Georgetown University, and also coached in the Cal Ripken Collegiate League with the Rockville Express. Murphy was a full-time coach at Roselle Catholic High School from 2010-11 and 2012-13, which included stints as the varsity pitching coach. He has also coached at the American Legion level (2011-12), and in 2012 was an assistant coach for the Middlesex Rays of the Atlantic Baseball Confederation Collegiate League.

Murphy graduated from Rutgers University in 2010 with a bachelor's degree in psychology with a minor in history. While at Rutgers, he was a pitcher on the baseball team for three years. Murphy received his MBA in management from Wagner College in Staten Island, N.Y., where he played first base during his final year of eligibility. Murphy graduated from Roselle Catholic High School in 2007.

•

ASTROS FRONT OFFIC

OACHING STAFF

PLAYER DEVELOPMENT

N.

2023 OPPONENTS

NFORMATION

PARK



ALEX CINTRÓN

Full Name: Alexander Cintrón
Opening Day Age: 44
Bats/Throws: Switch/Right

Born: 12/17/78 in Humacao, PR Resides: Houston, TX 37 HITTING COACH

MAJOR LEAGUE COACHING CAREER

Major League Coach, Houston Astros (2017); First Base Coach, Houston Astros (2018); Hitting Coach, Houston Astros (2019-present)

Alex Cintrón was named an Astros hitting coach on Nov. 21, 2018. This will be his fifth season in the hitting coach role, and his seventh overall on the Astros Major League staff.

During his tenure as hitting coach, which began in 2019, the Astros lead the American League in runs scored, on-base percentage, slugging percentage and OPS while registering the lowest strikeout totals.

In 2022, the Astros lineup once again was one of the most productive in the American League, ranking second in home runs, third in runs, walks, and slugging percentage and fourth in on-base percentage. Also, the Astros had the second-lowest strikeout totals in the Major Leagues.

In 2021, the Astros were the top offensive club in baseball, leading the Majors in runs and batting average while ranking second in OPS and third in slugging and finishing with the second-fewest strikeouts.

Cintrón started with the Astros in 2017, working as the club's Spanish translator, advance scout and assistant coach. He also spent a portion of the 2017 season on the bench as an active coach. Cintrón was promoted in 2018 to the club's first base coach while assisting in infield positioning. He was again promoted in 2019 to hitting coach.

This past offseason, Cintrón served as manager of Cangrejeros de Santurce in the Puerto Rican Winter League. He also spent two offseasons (2018-19, 2019-20) managing the Gigantes de Carolina in the Puerto Rican Winter League. Cintrón has earned that League's Manager of the Year Award twice (2018-19).

Cintrón had a professional playing career as an infielder that lasted 16 years, from 1997-2012, which included parts of nine Major League seasons. He was originally a 36th-round pick by Arizona in 1997 and would make his debut with the Diamondbacks in 2001. He played parts of five seasons with the D-backs (2001-05), before finishing his career in Chicago-AL (2006-07), Baltimore (2008) and Washington (2009). He's a career .275 Major League hitter, including a great 2003 season with Arizona, in which he hit .317 (142x448) with 51 RBI in 117 games.

Born in Humacao, Puerto Rico, Cintrón is a resident of Houston. He has one daughter, Alexandra.

						CIN [°]	TRÓN	I AS	A P	LAYI	ER								
Year	Team	AVG	G	AB	R	Н	2B	3B	HR	RBI	ВВ	so	SB	CS	OBP	SLG	SF	SH	HB
1997	AZL D-backs (R)	.197	43	152	23	30	6	1	0	20	21	32	1	4	.301	.250	1	3	2
	Lethbridge (R)	.333	1	3	0	1	0	0	0	0	0	1	0	0	.333	.333	0	1	0
1998	Lethbridge (R)	.264	67	258	41	68	11	4	3	34	20	32	8	4	.319	.372	2	3	2
1999	High Desert (A)	.307	128	499	78	153	25	4	3	64	19	65	15	8	.333	.391	4	17	3
2000	El Paso (AA)	.301	125	522	83	157	30	6	4	59	29	56	9	9	.336	.404	7	13	2
2001	Tucson (AAA)	.292	107	425	53	124	24	3	3	35	15	48	9	6	.315	.384	6	20	2
	ARIZONA	.286	8	7	0	2	0	1	0	0	0	0	0	0	.286	.571	0	0	0
2002	Tucson (AAA)	.322	85	351	53	113	22	3	4	26	11	33	9	5	.345	.436	1	10	2
	ARIZONA	.213	38	75	11	16	6	0	0	4	12	13	0	0	.322	.293	0	3	0
2003	Tucson (AAA)	.393	26	107	21	42	11	2	2	21	8	6	1	0	.435	.589	0	0	0
	ARIZONA	.317	117	448	70	142	26	6	13	51	29	33	2	3	.359	.489	3	5	2
2004	ARIZONA	.262	154	564	56	148	31	7	4	49	31	59	3	3	.301	.363	4	12	2
2005	ARIZONA	.273	122	330	36	90	19	2	8	48	12	33	1	2	.298	.415	3	2	1
2006	CHICAGO (AL)	.285	91	288	35	82	10	3	5	41	10	35	10	3	.310	.392	3	1	2
2007	CHICAGO (AL)	.243	68	185	23	45	7	1	2	19	9	35	2	1	.281	.324	1	0	1
2008	Norfolk (AAA)	.288	16	66	9	19	1	0	2	10	2	11	0	0	.329	.394	0	1	2
	BALTIMORE	.286	61	133	12	38	5	1	1	10	7	15	0	2	.321	.361	0	4	0
	Bowie (AA)	.333	3	9	0	3	0	0	0	0	1	2	0	0	.400	.333	0	0	0
	Frederick (A)	.600	2	5	2	3	0	0	1	2	0	1	0	0	.600	1.200	0	0	0
2009	Syracuse (AAA)	.500	5	18	2	9	1	0	0	3	0	1	0	0	.474	.556	1	0	0
	WASHINGTON	.077	21	26	1	2	0	0	0	0	2	7	0	0	.143	.077	0	0	0
	AZL Mariners (R)	.333	3	6	1	2	-1	0	0	0	2	1	1	0	.500	.500	0	0	0
	Tacoma (AAA)	.248	30	113	8	28	4	1	2	9	2	18	2	0	.261	.354	0	3	0
2010	Buffalo (AAA)	.228	20	57	5	13	1	0	1	3	4	12	0	1	.279	.298	0	0	0
2011	Laguna (MEX)	.364	5	22	3	8	1	0	0	1	1	0	0	0	.375	.409	1	- 1	0
	Tucson (AAA)	.350	17	60	9	21	4	1	1	6	5	9	0	0	.394	.500	1	0	0
2012	Mexico City (MEX)	.240	7	25	7	6	2	0	0	3	6	2	0	0	.375	.320	1	0	0
	R LEAGUE TOTALS	.296	678 680	2651 2056	388 244	786 565	141	25 21	26 33	292	139	328	55 18	37 14	.332	.398	23 14	71	15 8
	TELEGOL TOTALS	.2/3	000	2000		203	104	-1	33		112	230	10		.515	.554		-/	

HITTING COACH



TROY SNITKER

Full Name: Troy Michael Snitker Opening Day Age: 34 Bats/Throws: Right/Right

Born: 12/5/88 in Atlanta, GA Resides: Marietta, GA

MAJOR LEAGUE COACHING CAREER

Hitting Coach, Houston Astros (2019-present)

Troy Snitker was named an Astros hitting coach on Nov. 21, 2018.

Since he joined the Major League staff in 2019, the Astros lead American League in runs scored, on-base percentage, slugging percentage and OPS while registeriing the lowest strikeout totals.

In 2022, the Astros lineup once again was one of the most productive in the American League, ranking second in home runs, third in runs, walks, and slugging percentage and fourth in on-base percentage. Also, the Astros had the second-lowest strikeout totals in the Major Leagues.

In 2021, the Astros were the top offensive club in baseball, leading the Majors in runs and batting average while ranking second in OPS and third in slugging and finishing with the second-fewest strikeouts.

The 2023 season will be Snitker's fifth season on the Major League coaching staff, but his eighth with the Astros organization overall. Prior to joining the Astros big club, he spent his 2018 season as the hitting coach at Double A Corpus Christi, where he was named as the Texas League's Inaugural Mike Coolbaugh Memorial Coach of the Year, which is given to a Texas League figure who has shown an outstanding baseball work ethic, knowledge of the game, and skill in mentoring young players on the field.

Snitker originally joined the Astros in 2016 as the organization's rehab hitting coordinator and a coach for the GCL Astros. In 2017, he was the hitting coach at Class A Advanced Buies Creek and the next season, he was promoted to Corpus Christi.

Prior to joining the Astros, Snitker was a graduate assistant on the baseball coaching staff at his alma mater, the University of North Georgia.

The former catcher played two seasons in the Atlanta Braves minor league system (2011-12) before getting traded to Pittsburgh in 2013. He then played one season in the Independent Atlantic League (2013).

Snitker was drafted by the Braves in the 19th round of the 2011 draft after a highly successful two-year run at North Georgia. During his final season at the school in 2011, Snitker was named Peach Belt All-Conference after hitting .340 with a team-best six home runs and 44 RBI, while starting behind the dish in all 54 of the Saints' games.

Snitker has a bachelor's degree in exercise science and a master's degree in physical education. He is also a Certified Strength and Conditioning Specialist (CSCS).

Troy is the son of Atlanta Braves manager Brian Snitker, and is a graduate of Brookwood High School in Snellville, Ga.

						SNI	ΓKΕF	R AS	ΑP	LAYE	R								
Year	Team	AVG	G	AB	R	Н	2B	3B	HR	RBI	ВВ	so	SB	CS	OBP	SLG	SF	SH	НВ
2011	GCL Braves (R)	.200	36	110	9	22	7	0	3	14	8	25	0	1	.282	.345	1	0	- 5
	Rome (A)	.222	3	9	0	2	1	0	0	0	0	3	0	0	.222	.333	0	0	0
2012	Danville (R)	.274	25	73	15	20	7	0	1	7	10	24	0	0	.369	.411	0	2	1
	Lynchburg (A)	.000	1	3	0	0	0	0	0	0	0	1	0	0	.000	.000	0	0	0
2013	S. Maryland (IND)	.353	5	17	4	6	1	0	1	2	3	5	0	0	.450	.588	0	0	0
	R LEAGUE TOTALS or League totals do no		65 de Inde	195 pendent	24 Leagu	44 ie statis	15 stics	0	4	21	18	53	0	1	.309	.364	1	2	6



OMAR LÓPEZ

Full Name: Omar E. López Opening Day Age: 45 Bats/Throws: Right/Right Born: 1/3/77 in Valencia, VZ Resides: Orlando, FL 22 FIRST BASE COACH

MAJOR LEAGUE COACHING CAREER

First Base Coach, Houston Astros (2020-present)

In 2022, Omar López returned to his role as the Astros first base coach after filling in for Gary Pettis as the club's third base coach from September 2020 through the 2021 season while Pettis recovered from multiple myeloma.

The 2023 season is López'fourth on the Astros Major League staff, but his 25th season in the Astros organization. He joined the Astros Major League staff in 2020 after a successful two-year stint as manager of the Double-A Corpus Christi Hooks (2018-19). In 2018, López was named the Texas League Manager of the Year after guiding the Hooks to an 82-56 record and a spot in the postseason.

In 2023, Lopez will miss a portion of the Astros Spring Training camp while serving as the manager for Team Venezuela in the World Baseball Classic, whose roster will include Jose Altuve, Luis Garcia and several other star Major League players. His Venezuela club will hold their early workouts at the Astros Spring Training complex in West Palm Beach before departing for the start of the tournament. Lopez, who was born in Valencia, VZ, has some previous experience participating in the World Baseball Classic as he served as the quality control coach for Venezuela in the 2017 WBC.

Overall, Lopez spent 12 seasons managing in the Astros farm system. Prior to managing the Hooks, he had stints at Buies Creek (2017), Quad Cities (2013-14, 2016), Lancaster (2015), Greeneville (2011-12), the Gulf Coast League (2009-10) and the Venezuelan Summer League (2008). In 2013, López led Quad Cities to a Midwest League Championship title after an 81-57 finish in the regular season. That team featured 16 future Major Leaguers, including two future All Stars in shortstop Carlos Correa and right-handed pitcher Lance McCullers Jr.

Additionally, López was named the Manager of the Year in the Venezuelan Professional Baseball League for the 2014-15 season after guiding the Caribes de Anzoategui to a league-best 39-24 regular season record and an LVBP Championship title in what was his first year as the club's manager. As a 38-year-old, López was the youngest manager in the league and became the third manager in the history of the Caribes club to win the prestigious award.

In 2010, López earned the Astros Player Development Man of the Year award, as he was credited with guiding the organization's Spanish-speaking prospects through their first year of professional baseball in the United States. Prior to starting his managerial career in 2008, López served as a hitting and infield instructor in the Astros Venezuelan program and was a full-time scout from 1999-2007. While in Venezuela, López was one of the scouts who recommended that the Astros sign Jose Altuve, who was a little-known, 16-year-old free agent at the time.

A native of Valencia, Venezuela, López played three seasons of minor league baseball with the Chicago White Sox (1996-97) and Arizona Diamondbacks (1998). He played his first professional season with Rookie Level Bristol in 1996, leading the club in walks over 55 games. In 1997 at Bristol, the third baseman hit .276 with 23 RBI while setting career highs in almost every category. He finished his playing career in 1998 with Arizona's Class A affiliate at South Bend.

López and his wife, Helen, reside in Orlando, Fla. They have two children, Omar Eduardo and Emily Gabriela.

						LO	PEZ	AS A	A PL	AYEF	?								
Year	Team	AVG	G	AB	R	Н	2B	3B	HR	RBI	ВВ	so	SB	CS	OBP	SLG	SF	SH	НВ
1996	Bristol (R)	.216	55	171	19	37	8	1	1	14	27	30	6	4	.328	.292	1	4	2
1997	Bristol (R)	.276	49	170	29	47	4	0	3	23	24	22	7	3	.369	.353	2	2	2
1998	South Bend (A)	.143	- 11	35	4	5	2	0	0	2	5	8	0	0	.244	.200	1	0	0
MINO	R LEAGUE TOTALS	.237	115	376	52	89	14	1	4	39	56	60	13	7	.339	.311	4	6	4

ASTROS RONT OFFICE



CARY PETTIS

Full Name: Gary George Pettis

Opening Day Age: 64

Bats/Throws: Switch/Right

Born: 4/3/58 in Oakland, CA

Resides: San Clemente, CA

THIRD BASE

MAJOR LEAGUE COACHING CAREER

First Base Coach, Chicago White Sox (2001-02); First Base Coach, New York Mets (2003-04); First Base Coach, Texas Rangers (2007-12); Third Base Coach, Texas Rangers (2013-14); Third Base Coach, Houston Astros (2015-present)

Gary Pettis returned to his familiar third base coaching box in 2022 after missing time while recovering from multiple myeloma. In 2021, Pettis was away from the club at the start of the season before returning in July, resuming his duties as the club's outfield and baserunning instructor.

Pettis was named the Astros third base coach on Oct. 17, 2014. In addition to that position, Pettis is the club's out-field and baserunning instructor. He played a key role in Kyle Tucker earning his first career Gold Glove Award in 2022.

Additionally, Astros outfielders have the highest combined fielding percentage (.991) in the Majors from 2017-22.

Prior to joining the Astros, Pettis spent eight seasons (2007-14) on the Major League coaching staff of the Texas Rangers, spending his last two seasons (2013-14) as their third base coach after spending six seasons (2007-12) as

the club's first base coach. Over those eight years, Pettis also served as the club's outfield and baserunning instructor. Pettis also served on the Major League staffs of the New York Mets (2003-04) and Chicago White Sox (2001-02) as first base and outfield coach. Pettis began his coaching career as a roving minor league instructor for the Angels (1995) and White Sox (1997-2000), and later had a two-year stint as Milwaukee's Triple A hitting instructor (2005-06).

The former outfielder was a five-time Gold Glove winner during his 14-year Major League career with the California Angels (1982-87), Detroit Tigers (1988-89, 1992), Texas Rangers (1990-91) and San Diego Padres (1992). He amassed 354 career steals and stole at least 40 bases five times during his career, which included a pair of 50-steal seasons. His Gold Gloves came in 1985, 1986, 1988, 1989 and 1990, which made him the fifth player in Major League history to win a Gold Glove with three different teams. Pettis hit .346 (9x26) for the Angels in the 1986 ALCS vs. Boston.

Pettis makes his offseason home in San Clemente, Calif., with his wife Peggy. The couple has two daughters, Paige and Shaye, and two sons, Kyler and Dante. Dante, who currently is a receiver in the NFL for the Chicago Bears, was a second-round pick of the San Francisco 49ers in 2018 after starring as a consensus All-American at the University of Washington. He owns the NCAA record for career punt return touchdowns with nine. Kyler is a model/actor, who appeared on the television soap opera Days of Our Lives for four years (2015-18), appearing in over 120 episodes.

						PE	TTIS	AS I	A PL	AYE	R								
Year	Team	AVG	G	AB	R	Н	2B	3B	HR	RBI	ВВ	so	SB	CS	OBP	SLG	SF	SH	НВ
1979	Idaho Falls (R)	.318	50	198	39	63	10	10	3	26	17	53	15	5	.384	.515	0	1	4
1980	Salinas (A)	.239	118	393	71	94	15	3	2	31	79	128	43	13	.379	.308	2	1	11
1981	Holyoke (AA)	.266	120	421	77	112	8	9	3	36	86	93	55	12	.394	.349	2	4	4
1982	Spokane (AAA)	.288	133	528	108	152	22	14	1	59	78	107	53	18	.380	.388	1	4	1
	CALIFORNIA	.200	10	5	5	1	0	0	1	1	0	2	0	0	.200	.800	0	0	0
1983	Edmonton (AAA)	.285	132	529	138	151	27	8	- 11	52	81	121	52	6	.382	.429	5	4	5
	CALIFORNIA	.294	22	85	19	25	2	3	3	6	7	15	8	3	.348	.494	0	1	0
1984	CALIFORNIA	.227	140	397	63	90	11	6	2	29	60	115	48	17	.332	.300	1	5	3
1985	CALIFORNIA	.257	125	443	67	114	10	8	1	32	62	125	56	9	.347	.323	2	9	0
1986	CALIFORNIA	.258	154	539	93	139	23	4	5	58	69	132	50	13	.339	.343	5	15	0
1987	CALIFORNIA	.208	133	394	49	82	13	2	1	17	52	124	24	5	.302	.259	0	1	1
	Edmonton (AAA)	.125	8	16	6	2	1	0	0	1	3	5	3	1	.263	.188	0	0	0
1988	DETROIT	.210	129	458	65	96	14	4	3	36	47	85	44	10	.285	.277	0	6	1
1989	Toledo (AAA)	.333	6	21	6	7	1	0	1	3	7	2	4	3	.500	.524	0	0	0
	DETROIT	.257	119	444	77	114	8	6	1	18	84	106	43	15	.375	.309	0	8	0
1990	TEXAS	.239	136	423	66	101	16	8	3	31	57	118	38	15	.333	.336	3	11	4
1991	TEXAS	.216	137	282	37	61	7	5	0	19	54	91	29	13	.341	.277	1	6	0
1992	SAN DIEGO	.200	30	30	0	6	1	0	0	0	2	11	1	0	.250	.233	0	0	0
	Toledo (AAA)	.171	10	35	5	6	0	0	0	3	8	10	5	2	.326	.171	0	0	0
	DETROIT	.202	48	129	27	26	4	3	1	12	27	34	13	4	.338	.302	1	3	0
1993	Tacoma (AAA)	.237	26	76	16	18	4	0	0	6	22	24	5	2	.408	.289	0	2	0
MINO	R LEAGUE TOTALS	.273	603	2217	466	605	88	44	21	217	381	543	235	62	.384	.381	10	16	25
MAJO	R LEAGUE TOTALS	.236	1183	3629	568	855	109	49	21	259	521	958	354	104	.332	.310	13	65	9
							CHAME		and the same of		-								
Year	Club, Opp	AVG	G	AB	R	H	2B	3B	HR	RBI	BB	SO	SB	CS	OBP	SLG	SF	SH	HB
1986	CAL/BOS	.346	7	26	4	9	1	0	1	4	3	5	0	2	.414	.500	0	2	0



DAN FIROVA

Full Name: Daniel Firova Opening Day Age: 66 Bats/Throws: Right/Right Born: 10/16/56 in Refugio, TX Resides: Laredo, TX QUALITY ASSURANCE COACH

MAJOR LEAGUE COACHING CAREER

Bullpen Coach, Washington Nationals (2016-17); Quality Assurance Coach, Houston Astros (2021-present).

Dan Firova was named Astros quality assurance coach on Jan. 28, 2021. However, during the 2021 season, he served as the Astros first base coach when Omar Lopez took over as third base coach to fill in for Gary Pettis returned to his thrid base coaching position in 2022, with Lopez moving back to first base.

The 2023 season will be Firova's third on the Astros Major League staff. Prior joining Houston, Firova's previous Major League coaching stint was for two seasons (2016-17) as the Washington Nationals bullpen coach, under Dusty Baker, who was the club's manager at that time. The Nationals won the NL East in both 2016-17. In 2016, the Nats pen posted an MLB-best 3.35 ERA.

Prior to his stint with the Nationals, Firova enjoyed a long run of success as a manager for 19 seasons in the Mexican League, where he won three championships as skipper of the Mexico City Tigres (1997, 2000-01). His last managerial stop in the Mexican League was for two seasons with the Piratas de Campeche (2014-15). For his career, Firova won more games as a manager in league history than any other non-native of Mexico. He is fourth all-time in victories among all managers in the Mexican League.

A native Texan, Firova was born in Refugio (birthplace of Nolan Ryan) and played several seasons of professional baseball as a catcher after being drafted by the Seattle Mariners in the second round of the 1980 January Draft (secondary phase). He would reach the Major Leagues for two brief stints with the Mariners in 1981-82, and for a one-game stint with Cleveland in 1988.

Firova's hobbies include darts and basketball. He and his wife, Esther, reside in Laredo, TX. They have four children, Chanel, DJ, Joeandre and Ishmael.

						FIR	OVA	AS	A PL	AYE	R								
Year	Team	AVG	G	AB	R	н	2B	3B	HR	RBI	ВВ	so	SB	cs	OBP	SLG	SF	SH	НВ
1980	Spokane (AAA)	.071	11	28	1	2	1	0	0	0	4	9	1	0	.188	.107	2	0	0
	Jacksonville (AA)	.556	3	9	0	5	2	0	0	1	1	3	0	0	.600	.556	0	0	0
	San Jose (A)	.143	4	14	2	2	0	0	0	2	1	5	0	0	.200	.143	0	0	0
	Bellingham (A)	.202	63	218	33	44	6	3	1	31	34	35	5	7	.311	271	4	1	1
1981	SEATTLE	.000	13	2	0	0	0	0	0	0	0	1	0	0	.000	.000	0	0	0
1982	SEATTLE	.000	3	5	0	0	0	0	0	0	0	0	0	0	.000	.000	0	0	0
	Nueva Laredo (MX)	.256	72	238	18	55	5	0	1	15	17	41	1	3	.309	.293	5	1	0
	Bakersfield (A)	.231	11	39	3	9	2	0	0	5	2	7	0	0	.268	.282	1	0	0
1983	Nueva Laredo (MX)	.256	72	218	17	55	3	1	2	14	6	33	0	1	.259	.289	4	3	1
1984	Saltillo (MX)	.315	91	330	54	104	20	6	4	50	27	44	0	3	.372	.448	9	0	3
1985	Chattanooga (AA)	.240	110	346	28	83	14	2	3	22	12	32	0	2	.277	.318	8	1	6
1986	Calgary (AAA)	.249	67	209	19	52	9	0	3	22	5	25	0	1	.263	.335	6	3	0
1987	Calgary (AAA)	.158	8	19	2	3	0	0	0	0	1	3	0	0	.200	.158	0	0	0
	Chattanooga (AA)	.200	52	165	19	33	7	0	1	21	4	19	0	1	.228	.261	2	3	2
	Salinas (A)	.333	23	75	5	25	3	0	1	10	7	12	1	4	.390	.413	0	1	0
1988	CLEVELAND	.000	1	0	0	0	0	0	0	0	0	0	0	0	.000	.000	0	0	0
	Col. Springs (AAA)	.309	17	55	7	17	2	0	0	4	5	9	0	0	.361	.345	2	1	0
	Williamsport (A)	.228	42	127	8	29	3	0	0	11	10	21	2	1	.283	.252	1	1	0
	Saltillo (MX)	.269	8	26	5	7	0	0	0	5	2	3	0	0	.333	.269	0	1	1
1989	Charlotte (AA)	.269	34	78	6	21	6	0	0	8	6	11	1	3	.315	.346	1	4	1
	Winston-Salem (A)	.240	26	75	3	18	2	0	0	6	2	14	1	0	.260	.267	-1	0	0
1990	Reno (A)	.262	57	183	17	48	7	2	0	21	14	34	3	2	.318	.322	2	0	1
1991	Reno (A)	.345	10	29	2	0	0	0	0	4	2	1	0	0	.375	.414	0	1	0
MINO	R LEAGUE TOTALS	.240	538	1669	159	401	66	7	9	168	110	240	14	21	.290	.304	32	12	11
MAJO	R LEAGUE TOTALS	.000	17	7	0	0	0	0	0	0	0	1	0	0	.000	.000	0	0	0



JASON KANZLER

Full Name: Jason Kanzler Opening Day Age: 32 Bats/Throws: Right/Right Born: 8/20/90 in Penfield, NY Resides: Houston, TX ASSISTANT HITTING COACH

MAJOR LEAGUE COACHING CAREER

Major League Coach, Houston Astros (2022); Assistant hitting coach, Houston Astros (2023)

Jason Kanzler, who joined the Astros coaching staff as Major League coach in 2022, will make the transition to Astros assistant hitting coach in 2023.

This season is Kanzler's fifth in the Astros organization. In 2021, he served as minor league hitting coordinator. In 2020, he was to serve as hitting coach at Corpus Christi (AA), but when the minor league season was cancelled due to the pandemic, he ended up being one of the coaches assigned to the Astros alternate training sites (Univ. of Houston and Corpus Christi), which were formed as a result of the pandemic.

In 2019, which was his first in the Astros system, Kanzler was the hitting coach at Fayetteville (A).

Before becoming a coach, Kanzler spent three seasons (2013-15) as an outfielder in the Minnesta Twins farm system. He was selected by the Twins in the 20th round of the 2013 MLB amateur draft after starring at the University of Buffalo. His best minor league season came in 2014, when he hit a combined .282 in 111 games at Fort Myers (A) and Cedar Rapids (A) with nine triples, 12 home runs and 27 stolen bases. In 2015, he played in several Spring Training games with the Twins Major League club.

Kanzler enjoyed an oustanding career at the University of Buffalo, shining both offensively and defensively. In 2013, he hit .330 in 57 games with six triples, 12 home runs and 53 RBI with a 1.008 OPS, earning Mid-American Conference Player of the Year honors. He was also named University of Buffalo Male Athlete of the Year that season as well. As a centerfielder, he became the first player in NCAA history to win two Rawlings Gold Glove Awards (2012-13).

Kanzler earned a degree in psychology from Buffalo and is also a certified strength and conditioning specialist.

						KAN	ZLEF	RAS	A P	LAYE	R								
Year	Team	AVG	G	AB	R	Н	2B	3B	HR	RBI	ВВ	SO	SB	CS	OBP	SLG	SF	SH	НЕ
2013	GCL Twins (R)	.220	44	159	19	35	6	6	3	15	13	50	13	1	.286	.399	1	1	2
2014	Fort Myers (A)	.267	27	101	23	23	3	1	3	11	12	33	12	0	.376	.430	0	0	3
	Cedar Rapids (A)	.286	84	315	48	90	8	8	9	48	16	105	15	7	.334	.448	2	1	8
2015	Fort Myers (A)	.224	100	344	41	77	9	8	8	35	25	96	17	9	.295	.366	5	3	12
MINO	R LEAGUE TOTALS	.249	255	904	131	225	26	23	23	109	66	284	57	17	.315	.405	8	5	25



MICHAEL COLLINS

Full Name: Michael John Donald Collins
Opening Day Age: 38
Bats/Throws: Right/Right

Born: 7/18/84 in Canberra, AUS Resides: Phoenix, AZ MAJOR LEAGUE COACH

MAJOR LEAGUE COACHING CAREER

Major League Coach, Houston Astros (2020-present)

Michael Collins is in his sixth season with the Astros, and his fourth as a Major League coach. He spent his first two seasons as the Astros catching coach and bullpen catcher.

Collins joined the Astros in 2018 after a seven-year stint (2011-17) in the San Diego Padres organization, including a six-year run (2012-17) as a minor league manager. He last served as the manager in the Arizona Rookie League, holding that post for three seasons overall (2013, 2016-17). He also managed in the Dominican Summer League (2012), at Class A Fort Wayne (2014) and at Class A Lake Elsinore (2015). While with Fort Wayne, Collins led his club to a division championship and earned the Padres 2014 Jack Krol Award for his contributions to player development.

A native of Australia, Collins managed his hometown Canberra Cavalry team of the Australian Baseball League for six offseasons from 2012-18. In his six years on the job, he led Canberra to one Australian Baseball League Championship (2012-13) and two second place finishes (2013-14, 2017-18).

Collins is a former player, having played 10 years in minor league baseball with the Los Angeles-AL (2001-08) and San Diego (2009-10) organizations. He topped out at the Triple A level in 2009 and 2010, but had his best minor league season in 2005 at Class A Advanced Cedar Rapids. That season, Collins appeared in 100 games, hitting .320 (116x363) with 32 doubles, seven home runs and 64 RBI with an .894 OPS.

Following his minor league career, Collins played two seasons (2010-11, 2011-12) for Canberra before taking the reigns as the club's manager in for the 2012-13 campaign.

A native of Canberra, Australia, Collins originally signed as a 16-year-old minor league free agent with the Angels in 2001.

						COL	LINS.	SAS	A P	LAYE	R								
Year	Team	AVG	G	AB	R	Н	2B	3B	HR	RBI	ВВ	so	SB	CS	OBP	SLG	SF	SH	НВ
2001	AZL Angels (R)	.179	20	39	2	7	0	0	0	1	3	11	1	0	.256	.179	0	0	1
2002	AZL Angels (R)	.275	43	153	23	42	10	1	0	22	14	31	7	3	.353	.353	1	0	5
2003	Provo (R)	.333	37	132	20	44	8	2	1	15	3	19	0	0	.353	.447	2	0	2
	AZL Angels (R)	.368	11	38	9	14	5	1	0	6	2	5	0	0	.409	.553	2	0	2
2004	Cedar Rapids (A)	.207	33	111	10	23	6	0	1	12	13	21	0	3	.313	.288	0	1	4
2005	Cedar Rapids (A)	.320	100	363	64	116	32	3	7	64	34	44	16	8	.412	.482	3	1	25
2006	Rancho Cuc. (A)	.291	125	477	61	139	29	1	7	82	29	74	9	9	.371	.400	3	1	33
2007	Arkansas (AA)	.242	119	429	43	104	18	3	5	45	12	70	5	4	.286	.333	2	5	15
2008	Arkansas (AA)	.264	67	250	45	66	18	2	5	37	15	37	8	5	.351	.412	5	2	21
2009	Portland (AAA)	.091	5	11	1	1	0	0	0	0	4	1	0	0	.333	.091	0	0	0
	San Antonio (AA)	.240	53	150	13	36	9	0	3	20	24	32	0	0	.375	.360	1	0	9
2010	Portland (AAA)	.250	3	8	0	2	1	0	0	0	0	1	0	0	.250	.375	0	0	0
	San Antonio (AA)	.260	41	146	24	38	7	3	3	26	14	29	1	0	.337	.411	0	0	3
	Lake Elsinore (A)	.311	28	106	14	33	11	2	6	19	9	17	2	1	.359	.623	2	0	0
	AZL Padres (R)	.000	3	9	0	0	0	0	0	1	1	3	0	0	.091	.000	1	0	0
MINO	R LEAGUE TOTALS	.275	688	2422	329	665	154	18	38	350	177	395	49	33	.351	.400	22	10	120



PLANNING Born: 6/6/92, Seattle, WA Resides: Houston, TX COACH

MAJOR LEAGUE COACHING CAREER

Game Planning Coach, Houston Astros (2023)

Tommy Kawamura was announced as the Astros Major League game planning coach on Dec. 15, 2022, which is a new position for the club.

Although the 2023 season will be the first as part of the Major League coaching staff, Kawamura has played a significant role in the Astros baseball operations department for several years, most recently serving as manager of advance scouting. In that role, he worked in the clubhouse directly with the players, coaches and manager for all home and road games.

Kawamura first joined the Astros organization as a development coach at Double A Corpus Christi, serving in that role for the 2016 and 2017 seasons. He joined the Astros Major League staff as coordinator, Major League advance information in November of 2017. He would later be promoted to manager of advance scouting in November of 2020.

Prior to joining the Astros, Kawamura spent the 2015 season as a baseball operations intern with the New York Mets organization. Before joining the Mets, he was a video intern for Baseball Info. Solutions in 2014.

Kawamara is a graduate of Willamette University, in Salem, Oregon, where he was an infielder and four-year starter. He served as team captain for the varsity for two seasons. Kawamura earned a bachelors of arts degree at Willamette in mathematics and economics.



○ HOUSTON * ASTROS

JEREMIAH RANDALL

HEAD ATHLETIC TRAINER

Jeremiah Randall was named the Astros Major League head athletic trainer on Nov. 9, 2015. The 2023 season will be his eighth atop the Astros athletic training staff.

Randall and his staff proved to be invaluable in 2020 and 2021 as they oversaw much of the Astros COVID-19 safety protocols as the club navigated through two challenging seasons. Randall oversaw the testing of players and staff, which became a daily occurrence in 2020 during the Astros extended playoff run.

Randall and his staff are recognized as one of the best in baseball, as the group was named the Major League Baseball Athletic Training Staff of the Year in 2017, an award that's given out by PBATS (Professional Baseball Athletic Trainers Society) and voted on by training staffs from throughout the league.

Prior to joining the Astros, Randall spent the previous three seasons with the Pittsburgh Pirates serving as the club's Major League rehab coordinator and physical therapist/assistant athletic trainer.

Prior to joining the Pirates, Randall worked two seasons with the Los Angeles Dodgers, serving as their minor league rehab coordinator in 2010 and as their Major League physical therapist for the 2011 season. In addition to his time in Major League Baseball, Randall spent time as an intern in the NFL with the Seattle Seahawks and New England Patriots. He has also presented at several national sports medicine conferences and has contributed as an author to various sports medicine and rehabilitation textbooks.

Currently, he is the principal investigator for the testing of several functional upper extremity assessment tools for use in the overhead throwing athlete. In addition to his clinical research, he has co-authored several case studies that are under peer review for publication in the American Journal of Sports Medicine.

Randall received his Doctor of Physical Therapy Degree in 2009 from the University of Miami (FL). While there, he conducted research involving active military members and aided in the development of the Comprehensive High-level Activity Mobility Predictor (CHAMP).

He received his undergraduate degree in biology from Tabor College in Hillsboro, Kan., and went on to the University of Kansas to obtain his athletic training degree. During his time at Tabor College, he was a three-year letterman in basketball and track and received all-conference honors in both sports.

Randall was born in Mound City, Kan. Currently, he resides in The Woodlands, TX, with his wife, Kelly, daughter Aliann and son Declan.



ERIC VELAZQUEZ

ASSISTANT ATHLETIC TRAINER

Eric Velazquez joined the Astros organization in 2022 as Major League assistant athletic trainer.

Velazquez previously served as the athletic training coordinator for the Boston Red Sox from 2019-2021. Prior to that, he worked in the Boston system as an affiliate athletic trainer for the Triple A Pawtucket Red Sox for two seasons (2017-18) and for Double A Portland for one season (2016).

Velazquez began his career in baseball in 2010 with the New York Mets organization, working at their Dominican Republic Academy. He then was named as their Latin America coordinator in 2011. Over the next few seasons, he served as athletic trainer for Short-A Brooklyn (2012-2013) and Single-A Savannah (2014-2015).

Additionally, Velazquez has worked as an athletic trainer for the Dominican Winter League (2011), Arizona Fall League (2012), Venezuelan Winter League (2014-15) and the World Baseball Classic (2017).

He received his bachelor's degree in exercise biology from the University of California, Davis, and his master's in athletic training from Stephen F. Austin University.

Originally from Los Angeles, CA, Velazquez now resides in Pflugerville, TX, with his wife and two daughters.

ASTROS FRONT OFFICE



TAYLOR WITCZAK

ASSISTANT ATHLETIC TRAINER

Taylor Witczak joined the Astros organization in December of 2022 as assistant athletic trainer/physical therapist for the Major League club.

Witczak recently worked for the Miami Marlins during the 2021-22 seasons, serving as the minor league medical coordinator for most of 2022 and as minor league rehabilitation coordinator from 2021-22.

Prior to beginning his career in baseball, he completed a seasonal athletic training/physical therapy internship with the San Francisco 49ers during the 2020 season.

Witczak received his Bachelor's degree in athletic training and Doctorate of physical therapy from Grand Valley State University (MI), where he completed internships with EXOS, the Arizona Diamondbacks, and Northwestern University Football.

Witczak is from Hudsonville, Michigan and currently resides in Houston, Texas with his wife, Jessi, and their dogs, Izzy and Marlin.



TAYLOR RHOADES

MAJOR LEAGUE STRENGTH & CONDITIONING COACH

Taylor Rhoades is in his fourth season with the Astros Major League staff, and his second as the club's Major League strength & conditioning coach. He spent the previous two years as the Astros assistant strength & conditioning coach.

Prior to joining the big club, Rhoades spent his previous six years in the Astros minor league system, most recently serving as the club's assistant minor league strength and conditioning coordinator for two seasons (2018-19), working out of the Astros Spring Training complex in West Palm Beach, Fla.

Rhoades originally joined the Astros in 2014 as the atrength and conditioning coach for the Class A Short Season Tri-City ValleyCats. He then moved up to Class A Advanced Lancaster in 2015, where he was named the Astros strength and conditioning Coach of the Year. Rhoades then served as the strength and conditioning coach for Double A Corpus Christi in 2016 and Triple A Fresno in 2017.

Rhoades, who played on the baseball team at Bowling Green State University, spent six months working as a graduate assistant in the university's strength and conditioning department, where he worked mainly with the Olympic sport athletes. Rhoades also spent two summers working for the Class A Kane County Cougars of the Midwest League.



HAZAEL WESSIN

ASSISTANT MAJOR LEAGUE STRENGTH & CONDITIONING COACH

Hazael Wessin joined the Astros Major League staff as an assistant strength and conditioning coach in 2022. A native of Santo Domingo in the Dominican Republic, Wessin is believed to be Major League Baseball's first full-time, Dominican-born strength and conditioning coach.

The 2023 season will be his ninth in the Astros organization, and his second at the Major League level. Prior to joining the Major League staff, Wessin served as strength coach for the Triple A Sugar Land Skeeters in 2021. In 2020, he was part of the staff assigned to the Astros alternate training site, which was a result of the 2020 minor league season being cancelled due to the pandemic.

In 2019, Wessin, who is fluent in Spanish, was the Astros Latin America strength and conditioning coordinator. Prior to that, he was the strength and conditioning coach for Class A Quad Cities in 2017 and Class A Advanced Buies Creek in 2018, with both of those clubs winning their respective titles.

Prior to joining the Astros, Wessin assisted the Boston Red Sox Dominican Summer League operations in 2014. Wessin received his bachelor's degree in sports management from Faulkner University in 2014. He also received his associate of arts degree in liberal arts from Western Oklahoma State College in 2012, where he played catcher on the baseball team. In 2011, his Western Oklahoma State squad captured the NJCAA National Championship.

Additionally, Wessin is a certified strength and conditioning specialist (CSCS).



LISA CLARK

MAJOR LEAGUE DIETITIAN

Lisa Clarke began her position as the Major League dietitian in February of 2022. She serves as the nutritional resource for the Astros players, coaches, support staff and medical staff. As part of her duties, Clarke coordinates and executes nutrition programming, which includes medical nutrition therapy and performance nutrition. The athlete's progress is monitored and evaluated by combining their individual blood work, body composition, supplements, and hydration plans. Clarke oversees organization of home and travel nutrition and catering and assists with the development of the department's policies and procedures, and supervises the Triple A minor league dietitian.

Prior to her position as the Major League dietitian, she served as the Triple A minor league dietitian apprentice for the 2020 season and assisted the Major League club in the 2021 Postseason. In this position, Clarke oversaw the Triple A Minor League athletes' nutritional needs and individual performance fueling plans, as well as organized home and travel nutrition and catering.

Before working for the Astros, she was the director of sports nutrition at Lamar University in Beaumont, Texas, serving as the dietitian for 15 teams competing at the Division I level. In that position, she prioritized the nutrition care of high-risk athletes, provided regular team nutrition educations, and conducted consultations creating individualized performance nutrition plans for the athletes. Prior to Lamar Athletics, Clarke served as the primary sports dietitian for the spirit squads and assisted the football dietitian at the University of Texas at Austin. As a part of the Texas Performance Nutrition staff, her main responsibilities were to assess and provide nutrition interventions and education for the three spirit squads and assist the football dietitian in execution of the football athletes' nutrition needs.

Clarke earned her bachelor's degree in nutritional sciences from the University of Texas at Austin and completed her master's degree in sports nutrition at Auburn University. She is a registered dietitian, licensed in the state of Texas, and is a certified specialist in Sports Dietetics (CSSD).



JAVIER BRACAMONTE

BULLPEN CATCHER

Javier Bracamonte has spent the last 22 seasons as the Astros bullpen catcher, joining the club in that role in 2001. In his role, Javier, who wears jersey number 85, travels to Spring Training and on every road trip assisting the coaching staff by catching bullpens, throwing batting practice and hitting infield practice.

During his time with Houston, Javier has taken part in six MLB All-Star Games, including as the batting practice pitcher in the Home Run Derby for Alex Bregman in 2018-19. He also took part in the 2004 All-Star Game in Houston, catching bullpens and working pregame activities. He would also pitch batting practice in the next two All-Star Games, throwing to Andruw Jones and Jason Bay in 2005 in Detroit and to Miguel Cabrera in Pittsburgh in 2006.

A former shortstop and second baseman, Bracamonte played at the New York Yankees Venezuelan Academy from 1988-90, which made him just the third Venezuelan to sign a professional contract after serving as a bat boy in the Venezuelan Winter League. He would join the Astros organization in 2001 after five years of giving private baseball lessons.

Born in Caracas, Venezuela, he now resides in Houston, Texas, with his wife, Katie, and his daughters, Jaelyn and Jade. His son Gustavo, currently works in the Miami Marlins organization.

ASTROS FRONT OFFICE



CARL SCHNEIDER

CLUBHOUSE MANAGER

Carl Schneider, who has been with the Astros organization since 1989, became the Astros clubhouse manager in 2011. While with the Astros, Schneider has worked 16 Astros playoff runs, four All-Star Games (1998, 2003-04, 2018) and six World Series (2005, 2017, 2019, 2021-22).

In 2020, Schneider was named the winner of the Fred Hartman Long and Meritorious Service to Baseball Award, named by the Houston Chapter of the Baseball Writers Association of America.

Additionally, in 2017, Schneider was named the winner the Pete Sheehy Clubhouse Award (Clubhouse Manager of the Year), which is given out annually to a home and visiting clubhouse manager, and voted on by the MLB Clubhouse Manager's Association.

Schneider, who is one of the longest-tenured employees in the organization, originally joined the Astros in 1989 as a bat boy and also handled clubhouse duties during the baseball season. He joined the home clubhouse staff full time in 1995 and would work in that role until assuming the clubhouse manager duties in 2011.

A Texas native, Schneider currently resides in Houston where he has enjoyed raising his sons Zachry and Max and daughters Amie and Madyson. Schneider's oldest son, Zach, is currently a left-handed pitcher at Truman State University in Missouri.



STEVE PERRY

VISITING CLUBHOUSE MANAGER

Steve Perry has worked for the Astros organization since 1979 and has served as the visiting clubhouse manager since 1989.

Over the years, Perry has developed a fine reputation in Major League Baseball for his work. He is a three-time winner (2000, 2008-09) of the Pete Sheehy Clubhouse Award (Clubhouse Manager of the Year), which is given out annually to a home and visiting clubhouse manager. The award is voted on by his peers within the MLB Clubhouse Manager's Association.

He also earned the Fred Hartman Long and Meritorious Service to Baseball Award in 2013, named by the Houston Chapter of the Baseball Writers Association of America.

Perry joined the Astros as a bat boy at the start of the 1979 season, but by the All-Star Break was promoted to an assistant in the visiting clubhouse. He was named visiting clubhouse manager in 1989, and has filled that role since. During his Astros tenure, Steve has worked five All-Star games and 16 postseason runs.

Perry is fluent in Spanish, having spent several years of his childhood in South America after his father was relocated for work. He and his wife, Jessica, reside in Houston and have two daughters, Nicole and Amanda.

Additional Clubhouse Staff

HEAVY IS THE HEAD COVY THE WEIGHT



⊕ HOUSTON *ASTROS - GOLDEN

David 'Tweety' Burd Home Clubhouse Assistant



Stacy Gallagher Home Clubhouse Assistant



Jake Kucherka Home Clubhouse Attendant



Corey Gallagher Vis. Clubhouse Assistant



Mark Landwehr Vis. Clubhouse Assistant



Chuck New Vis. Clubhouse Assistant

HOUSTON ASTROS



READY PREICH



BRYAN ABREU

Born: 4/22/97 in Santo Domingo, DR

Opening Day Age: 25

Contract Status: Signed through 2023

Acquired: Signed as a non-drafted free agent on Nov. 11, 2013.

Resides: Santo Domingo, DR ML Service: 2.022

CAREER HIGHLIGHTS

- Electric right-handed reliever has appeared in 97 games in the Majors with Houston over the last four seasons (2019-22)...owns a 7-3 record with three saves, a 3.16 ERA (38ER/108.1IP) and 140 strikeouts in 108.1 Major League innings.
- Had a breakout 2022 season, spending the entire year at the Major League level...posted a 1.94 ERA (13ER/60.1IP) in a career high 55 relief appearances... finished the year ranking fourth among AL relievers in SO/9 (13.13), tied for fourth in strikeouts (88) and seventh in ERA (1.94).
- Continued his 2022 regular season success into the postseason...made 10 appearances in the 2022 postseason, tossing 11.1 scoreless innings, while striking out 19 and allowing just four hits... recorded five holds, including two in the World Series, one being in Game 6 of the Fall Classic, the Astros series-clinching win.
- Made 31 appearances for the Astros in 2021... picked up his first Major League win on April 2, 2021 at OAK (0ER/2.1IP) and his first MLB save on May 26. 2021 vs. LAD (0ER/1IP)...also picked up seven holds while serving as a set up reliever for the club.
- Advanced from Class A Advanced Favetteville to the Majors in 2019, making seven regular season appearances for the Astros...was also on the club's ALCS roster, making one appearance in the series against the Yankees...also had a banner 2019 year at Double A Corpus Christi, as he was named a Texas League Midseason All-Star, the first All-Star honors of his professional career.
- Added to the Astros 40-man roster following the 2018 season after he went 6-1 with a 1.49 ERA (9ER/54.1IP) and 90 strikeouts in 14 games (seven starts) between Class A Quad Cities (10g) and Class A Short Season Tri-City (4g).

2022 SEASON:

- Went 4-0 with two saves and a career-best 1.94 ERA in 60.1 innings...in 55 games, gave up just two homers...recorded eight holds and struck out 13.13 batters per 9 innings.
- Reached career-highs in appearances (55), IP (60.1), wins (4), saves (2), WHIP (1.18 min. 8g), holds (8), ERA (1.94, min. 8g) and strikeouts (88)...finished seventh in ERA among qualified AL relievers.
- Made his second career **OPENING DAY** roster.

NOTES

- Signed by Houston as a 16-year-old non-drafted free agent out of Santo Domingo, DR on Nov. 11, 2013... signed by Astros scouts Oz Ocampo, Marc Russo and Rafael Belen.
- At the age of 13 and prior to his professional signing. worked construction and helped his uncle, a mechanic, fix cars, in Santo Domingo,
- Grew up playing youth baseball and basketball in the Dominican Republic...at the age of 14, was requested by his mother to choose baseball or basketball as a singular focus...chose baseball and was rewarded with a professional contract just two years later...still loves the game of basketball, and in Spring Training of 2019, Abreu, who was an unknown prospect at the time, was selected by Justin Verlander to be his partner during the team's annual basketball shooting contest... Abreu grew up idolizing Verlander and still holds that idol today.
- During his time in the minors, learned to speak English through the Astros ESL program...has great confidence in his English skills and looks for opportunities to improve and utilize his English abilities...at times in his minor league career, has helped Spanish-speaking teammates as an interpreter for interviews.
- As a prospect, was a longterm project of former Astros pitching coach Brent Strom, who always believed in Abreu's abilities...in the offseason prior to the 2022 season, honed in on improving his command with the assistance of Astros minor league pitching coach Erick Abreu, who has worked with Bryan at various levels of the Astros organization since his professional debut in 2014.
- After that offseason work, had a breakout 2022 season and postseason behind an overpowering arsenal of a 97mph fastball and a high spin rate slider...primarily mixes those two pitches, throwing the fastball 45% of the time, compared to the slider at 44%...his fastball topped out at 100.8 in 2022, the hardest pitch of his Major League career
- Was added to the Astros 40-man roster on Nov. 20. 2018...is currently signed to a one-year contract for the 2023 season...received 1.000 full year of service time in 2022 and is still under control by the Astros for another four years.

- In his last 25 regular season games: 0.72 ERA, 36 strikeouts in 25 IP and five holds.
- Posted an ERA+ of 200 this season, 100 points higher than the average mark...his strikeout percentage of 35.5% ranked in the top 3% of MLB, while his xBA of .196 ranked in the top 10% and xSLG of .274 ranked in the top 3% of baseball.
- Averaged 97.2 mph on his fastball this season, the highest of his MLB career...topped out at 100.8 mph this season on April 12 at ARI (hardest pitch of MLB career).
- Finished the year ranked seventh in ERA among AL relievers (1.94), tied for fourth among AL relievers in strikeouts (88) and fourth among AL relievers in SO/9 (13.13), which also led the Astros...also ranked tied for seventh among AL relievers in HRs allowed per 9IP (0.30).

- Posted a 0.83 ERA at Minute Maid Park...flourished in day games, tossing a 0.54 ERA across 16.2 IP...was great in one-run games, allowing a .154 opponent batting average and tossing a 1.20 ERA...had high success rate against lefties, allowing them to hit just .189 off him with no homers.
- Changed his jersey number to #52 on May 24...had worn #66 for the Astros since debuting in the 2019 season.
- Entered POSTSEASON having pitched in one playoff game prior and proceeded to turn in a dominant tournament, allowing no runs over the 11.1 innings and 10 games he pitched in...struck out 19, allowed just four hits...earned five holds as batters hit just .105 (4x38) against him...the Astros went 9-1 in the games he pitched in.
- Led the postseason in holds with five...also pitched more than any other reliever in the playoffs (11.1 innings) and had an ERA of 0.00....became the 11th reliever in MLB history to throw 11.1 or more scoreless innings in a single postseason.

2021 SEASON:

HOUSTON * ASTROS

- Made the Astros OPENING DAY roster and pitched primarily with the Major League club for the first four months of the season...ended up having three different Major League stints.
- Made 31 MLB appearances, going 3-3 with a save and seven holds, while posting a 5.75 ERA (23ER/36IP)...struck out 36 in his 36.0 innings.
- Earned his first MLB win on April 2 at OAK (0ER/2.1IP) and his first MLB save on May 26 vs. LAD (0ER/1IP).
- Pitched better than his ERA indicated, as he allowed seven runs in 0.2 of an inning in his final Major League outing...in his first 30 appearances on the season, owned a 4.08 ERA.
- Pitched most of April and May in the Astros bullpen...sidelined from May 30-July 6 with a left calf strain...returned to the club for July before being optioned for the first time on the season on July 31 following the Astros trade deadline acquisitions...would bounce between Triple A and the Majors for the remainder of the season.

- Had a great year at Triple A Sugar Land, posting a 1.76 ERA (3ER/15.1IP) with 24 strikeouts in 15.1 innings pitched...also picked up six holds in his 15 appearances.
- Was on the Astros Taxi Squad for the entirety of the POSTSEASON, but was not elevated to an active roster.
 - Following the season, pitched for the Toros del Este in the Dominican Winter League, making seven starts and posting a 1-4 record and a 2.42 ERA (7ER/26IP)...struck out 28 in his 26.0 innings.

2020 SEASON:

- Made four appearances over one stint with the Astros, posting a 2.70 ERA (2ER/12IP) with seven walks and three strikeouts.
- OPENING DAY: Made his first Opening Day roster.
- Was placed on the Injured List on Sept. 29 for an undicsclosed injury.

2019 SEASON:

- Had an impressive seven-game showing in his first MLB season.
- Averaged 13.50 strikeouts per nine innings (1350/8.2IP) and held opponents to a .138 (4x29) batting average.
- Was scoreless in six of seven MLB appearances.
- Held the opposition to 1x8 (.125) with runners in scoring position.
- Made his MLB debut on July 31 at CLE, throwing 1.0 scoreless inning.
- POSTSEASON: Made the Astros ALCS roster, appearing in one game vs. NYY (Game 1)...at 22 years, 173 days old, became the second-youngest pitcher to appear in a postseason game for the Astros, older than only Lance McCullers Jr. (22 yr., 10 days old) who did so in ALDS Game 4 vs. KC in 2015.
- Was a Double A Texas League Midseason All-Star.
- Received Texas League Pitcher of the Week honors on May 19.

SCOUTING + ABREL
PLAYER DEVELOPMENT BRYAI

ASTROS FRONT OFFICE

1022 SEASON IN REVIEW

2023 OPPONENTS

MINOR LEAGUES:

○ HOUSTON ★ASTROS

- In 2018, combined to go 6-1 with a 1.49 ERA (9ER/54.1IP), 23 walks, 33 hits allowed and 90 strikeouts in 14 games (7 starts) at Class A Quad Cities (10g) and Class A Short Season Tri-City (4g).
- Posted a scoreless innings streak of 16.2 innings over five games from July 3-21, 2018.
- Struck out a career-high 11 batters on July 28, 2018 at Cedar Rapids.
 - Spent his first four pro seasons (2014-17) pitching at the rookie levels of the Astros system...tallied 152 strikeouts in 141.2 innings pitched during those four years, but also allowed 97 walks.

					[BRY	AN	ENR	IQI	JE AE	REU									
Year	Team	w	L	ERA	G	GS	CG	SHO	sv	IP	Н	R	ER	HR	НВ	ВВ	SO	WP	BK	AVG
2014	DSL Astros Orange (R)	0	2	6.55	16	0	0	0	2	22.0	19	20	16	0	5	20	23	9	0	.238
2015	DSL Astros Orange (R)	2	2	3.83	14	10	0	0	0	51.2	34	29	22	2	8	36	48	3	0	.195
2016	Greeneville (R)	0	1	11.81	3	1	0	0	0	5.1	6	8	7	0	2	5	6	3	0	.286
	GCL Astros (R)	2	4	3.78	10	3	0	0	0	33.1	33	20	14	0	0	15	35	3	1	.250
2017	Greeneville (R)	1	3	7.98	8	6	0	0	0	29.1	29	27	26	4	0	21	40	8	0	.259
2018	Tri-City (A)	2	0	1.13	4	2	0	0	0	16.0	11	3	2	2	0	6	22	3	0	.196
	Quad Cities (A)	4	1	1.64	10	5	0	0	3	38.1	22	8	7	2	2	17	68	4	1	.165
2019	Fayetteville (A)	1	0	3.68	3	3	0	0	0	14.2	9	6	6	2	2	6	25	2	1	.176
	Corpus Christi (AA)	6	2	5.05	20	13	0	0	2	76.2	60	45	43	6	7	48	101	14	1	.217
	HOUSTON	0	0	1.04	7	0	0	0	0	8.2	4	1	1	0	0	3	13	0	0	.138
2020	HOUSTON	0	0	2.70	4	0	0	0	0	3.1	1	2	1	0	2	7	3	0	0	.091
2021	HOUSTON	3	3	5.75	31	0	0	0	1	36.0	35	26	23	4	3	18	36	4	0	.254
	Sugar Land (AAA)	0	0	1.76	15	0	0	0	0	15.1	11	3	3	0	0	13	24	0	0	.200
2022	HOUSTON	4	0	1.94	55	0	0	0	2	60.1	45	16	13	2	4	26	88	7	0	.207
MINO	R LEAGUE TOTALS	18	15	4.34	103	43	0	0	7	302.2	234	169	146	18	26	187	392	49	4	.214
MAJO	R LEAGUE TOTALS	7	3	3.16	97	0	0	0	3	108.1	85	45	38	6	9	54	140	11	0	.215
							MVICI	ON SE	DIE	S RECOR	n.									
Year	Team/Opponent	w	L	ERA	G	GS	CG	SHO		IP	н	R	ER	HR	НВ	ВВ	s٥	WP	вк	AVG
2022	HOU/SEA	0	0	0.00	3	0	0	0	0	3.1	1	0	0	0	0	1	6	0	0	.091
2022	1100/3LA	U	U	0.00	3	U	U	U	U	3.1	'	U	U	U	U	'	0	U	U	.051
						СНА	MPIC	NSHII	P SE	RIES RE	CORD									
Year	Team/Opponent	w	L	ERA	G	GS	CG	SHO		IP	Н	R	ER	HR	НВ	BB	SO	WP	вк	AVG
	HOU/NYY	0	0	27.00	1	0	0	0	0	0.2	2	2	2	1	0	2	0	0	0	.500
	HOU/NYY	0	0	0.00	3	0	0	0	0	3.0	2	0	0	0	0	1	4	0	0	.182
TOTA		0	0	4.91	4	0	0	0	0	3.2	4	2	2	1	0	3	4	0	0	.267
.,					_					RECORI		_								
Year	Team/Opponent	W	_ <u>L</u>	ERA	G	GS	CG	SHO		IP.	<u>H</u>	R	ER		HB	BB		WP	BK	AVG
2022	HOU/PHI	0	0	0.00	4	0	0	0	0	5.0	1	0	0	0	1	2	9	0	0	.063

ABREU CAREER TRANSACTIONS

- Signed by Houston as a non-drafted free agent on Nov. 11, 2013.
- On Injured List, Sept. 29-Nov. 2, 2020.
- On Injured List, May 30-July 6, 2021 (left calf strain).

Ann	1-1	αn		OI I	•
ABR	,,,,,,,,,,,,,,,,,,,,,,,,,,,,,,,,,,,,,,,		1337	 IMER	
ADR		LU/AIN			Ð

Longest Winning Streak:	5 July 6, 2021-June 14, 2022
Longest Losing Streak:	2 May 18-21, 2021
Strikeouts:	4 (3x) last, May 11, 2022 at Minnesota
Walks:	3 Aug. 4, 2020 at Arizona
Innings (starter):	none
Innings (relief):	
Low-Hit Game (CG):	none



JOSÉ ABREU

Born: 1/29/87 in Cruces, Cuba Opening Day Age: 36

Contract Status: Signed through 2025

6'3

250

RONTOFFICE ASTROS

Acquired: Signed as a free agent on Nov. 28, 2022. Resides: Miami, FL

ML Service: 9.000

CAREER HIGHLIGHTS

- Slugging veteran first baseman ioined the Astros as a free agent this offseason...is a former American League MVP (2020), Rookie of the Year (2014), three-time ALL-STAR (2014, 2018, 2019) and a three-time Silver Slugger Award recipient (2014, 2018, 2020)...is one of 25 players in MLB history to win both MVP and Rookie of the Year honors during their career.
- Prior to this year, spent his entire nine-year Major League career with the Chicago White Sox, hitting .292 (1445x4954) with 243 home runs, 863 RBI, 697 runs and a .860 OPS (.354 OBP/ .506 SLG)...from 2014-22, led the American League in total bases (2,509), and games played (1,270)...also ranked second in hits (1,445) and RBI (863) and third in home runs (243)...additionally, has played in 152 or more games in six of his eight full seasons in Majors...in the COVID-shortened 2020 season, he played in all 60 of the White Sox games.
- Ranks among White Sox all-time leaders in homers (3rd, 243), slugging (3rd, .506), HBP (3rd, 117), OPS (4th, .860), extra-base hits (5th, 562), RBI (5th, 863), doubles (6th, 303) and total bases (7th, 2,509).
- With the White Sox in 2022, Abreu batted .304 (183x601) with 15 home runs, 75 RBI, a career-high 62 walks, and a .824 OPS (.378 OBP/.446 SLG.)...he also ranked second in hits, third in multi-hit games (53) and fifth in batting average in the AL.
- In 2020, Abreu earned the AL MVP after he batted .317 (76x240) with 19 home runs, 60 RBI, 148 total bases and a .987 OPS during the COVID-shortened season...he led the AL in hits, RBI, slugging percentage and total bases.. became the only player in White Sox history to lead the Majors in RBI
- In seven career **POSTSEASON** games, Abreu has hit .321 (9x28) with a home run and five RBI (.871 OPS)... his two career postseason series were the 2020 Wild Card round at OAK and the 2021 ALDS vs. Houston... hit .357 (5x14) in the ALDS.
- Has won the AL Player of the Month Award four times: April 2014, July 2014, July/August 2020 and August 2021...was named AL Rookie of the Month in April, June and July 2014.
- Prior to signing with the White Sox, had an incredible 10-year career playing for Cienfuegos in Cuba's Serie Nacional...hit .341 (884x2592) with 178 homers in 640 career games in Cuba.

NOTES

- Was born and raised in Cruces, which is a small town in the Cienfuegos Province in Cuba...Cruces is around 150 miles southeast of Havana, the Cuban capital city...in Cuba, players compete for their provinces, so at the age of 16, Abreu joined Cienfuegos in Cuba's top league, the Serie Nacional.
- Played 10 seasons (2004-13) with Cienfuegos before defecting in August of 2013...played in multiple International tournaments throughout his Cuban career, which exposed his talents to the rest of the baseball world...last competed Internationally for Cuba in the 2013 World Baseball Classic, during which he made the decision to eventually defect.
- Defected in August of 2013 along with his wife, Yusmary, his parents, his sister and her husband... had to leave behind his two-year old son Dariel, due to the dangerous nature of their defection...went over two years without seeing his son before returning to Cuba as part of Major League Baseball's goodwill tour in December of 2015...Dariel resides in Cuba with his mother, but has been able to visit his father in Miami on visitor visas dating back to the 2016 season.
- At the time of his defection, first went to Haiti, where he established residency, then on to the Dominican Republic, living in Santo Domingo...worked out in showcases for three months before signing with the White Sox as a free agent on Oct. 29, 2013.
- Wears the number 79 in honor of his mother. Daisy Correa, who was the driving force behind the families defection from Cuba...when signing with the White Sox, José asked his mother to pick a jersey number that would stand out, and she chose #79...he's now set to become the first player to wear #79 in a regular season game in Astros history.
- IN THE COMMUNITY: Throughout his time in Chicago, established the "Abreu's Amigos", which were visits to the ballpark by special-needs youth from the Easterseals, a nationwide organization dedicated to children and adults with disabilities.
- After nine seasons (2014-22) in Chicago, signed on with the Astros on Nov. 28, 2022...signed a threeyear deal, which will keep Abreu in an Astros uniform through at least the 2025 season.

ABREU, JOSÉ

SCOUTING + PLAYER DEVELOPMENT

2022 SEASON

HOUSTON*ASTROS

- Played in 157 games in his final season in Chicago, hitting .304 (183x601) with 40 doubles, 15 home runs, 75 RBI, a career-high 62 walks, and a .824 OPS (.378 OBP/.446 SLG).
- With 75 RBI on the season, got his career total up to 863, which ranks second in the Majors since making his debut in 2014.
- Hit 30-plus doubles for his eighth straight full season (15 in 2020).
- Started 157 of Chicago's 162 games...ranks second in the AL since 2019 with 528 games played.
- Ranked second in hits, third in multi-hit games (53), fourth in singles (128) and fifth in batting average in the AL.
- Slashed .334/.403/.476 (153x458) over his last 119 games (since May 22).
 - Recorded his 300th career double and 2,500th career total base on Sept. 28 at MIN.

2021 SEASON:

- Finished second in the Majors with 117 RBI and recorded his fifth career 30-plus home run/100plus RBI season...ranked second in the AL in RBI (117) and third in HBP (22).
- Joined Frank Thomas (eight) and Paul Konerko (five) as the only players in White Sox history with five-plus career 30-HR/100-RBI seasons.
- Finished with five points (14th place) on the AL MVP ballot a year after winning the award.
- Recorded 30-plus doubles for the seventh time in the last eight seasons (since 2014), joining Nolan Arenado as the only players in baseball to accomplish the feat.
- Registered seven four-plus RBI games, tied with Boston's Rafael Devers and San Diego's Fernando Tatís Jr. for the most in the Majors.
- Established career highs in walks (61) and HBP (22).
- Slashed .294/.366/.603 (40x136) with 11 home runs vs. left-handed pitchers...went 6x13 (.462) with two homers and 20 RBI with the bases loaded.
- Ranked among the AL first base leaders in fielding percentage (T-1st, 995), ultimate zone rating (T-2nd, 1.4) and zone rating (5th, .853)...committed just five errors in 135 games at first base, his fewest in a full season.
- Was the White Sox OPENING DAY first baseman for the eighth straight season...hit safely for the seventh time on Opening Day on April 1 at LAA.
- Connected on his third career grand slam on April 2 at Angel Stadium...also marked the first slam of the MLB season...hit his second grand slam of the season off Keynan Middleton in the 8th on April 6 at SEA...became the first player in Sox history to hit a slam for his first two home runs of a season.

- Drove in three runs on May 12 vs. MIN to become the 11th player in franchise history to reach 700 RBI... joined Rafael Palmeiro, José Canseco, Tony Pérez, Tony Oliva and Kendrys Morales as the only Cubanborn players in baseball history with 200-plus homers and 700-plus RBI.
- Left on May 14 vs. KC after colliding with Hunter Dozier
 on the first-base line during a pop up...suffered a
 facial contusion and laceration but tested negative for
 a concussion...was in the lineup the following night
 vs. the Royals and homered in the 4th inning.
- Was named AL Player of the Week for May 24-30, his sixth career weekly honor, after going 9x24 (.375) with two doubles, two home runs, 10 RBI and four walks in seven games...drove in five runs, including a tworun homer, in the doubleheader sweep on May 29 vs. BAL...snapped a 5-5 tie with a game-winning sacrifice fly in the 8th on May 31 at CLE.
- Was named AL Player of the Month for August, his fourth career monthly honor...batted .330/.382/.661 (37x112) with seven doubles, 10 home runs, 25 RBI and 22 runs scored over 28 games to win his second consecutive August AL Player of the Month Award.
- Hit the first-ever regular-season home run in the state
 of lowa in the "MLB at Field of Dreams" Game on Aug.
 12 vs. the Yankees, a solo shot off Andrew Heaney in
 the 1st inning.
- In the POSTSEASON, went 5x14 (.357) with three RBI, a run scored, two walks and two HBP in the ALDS loss to Houston...went 2-4 with a RBI in both Game 1 and 2 at Minute Maid Park.

- Won the 2020 American League MVP Award...
 joined Minnesota's Zoilo Versalles (1965) and
 Oakland's José Canseco (1988) as the only Cuban
 natives to win MVP honors...also won his third
 career Silver Slugger Award (also 2014 and 2018).
- Ranked among the AL leaders in numerous categories...was the only player to rank in the Top 5 of the following categories in the AL: hits (1st, 76), RBI (1st, 60), slugging percentage (1st, .617), extrabase hits (1st, 34), total bases (1st, 148), home runs (2nd, 19), average (4th, .317) and OPS (5th, .987).
- Became the first player in White Sox history to lead the Major Leagues in RBI.
- Became the first qualifying player to record as many RBI (60) as games played (60) in a season since the Cubs' Sammy Sosa (160) and Cleveland's Juan González (140) in 2001.
- Was on a 162-game pace to record 205 hits, 51 home runs, 162 RBI, 92 extra-base hits and 400 total bases.
- Ranked among the MLB Statcast leaders in 95-plus mph contact (3rd, 97) and total barrels (T-3rd 26).

- Recorded a career-high, 22-game hitting streak from Aug. 16-Sept. 9...batted .370/.414/.772 (34x92) with seven doubles, 10 home runs, 28 RBI, 18 runs scored and a 1.186 OPS during the streak...marked the longest hitting streak in MLB in 2202...also marked the longest hitting streak by a Cuban-born player since Rafael Palmeiro in 1994 (24 games).
- Was named AL Player of the Month for the third time in his career in July/August after hitting .315/.359/.636 (45x143) with 10 doubles, 12 home runs, 32 RBI, a .996 OPS over 35 games.
- Was named AL Player of the Week for Aug. 17-23 (fifth career weekly honor) after batting .533/.563/1.333 (16x30) with three doubles, seven home runs, 15 RBI and nine runs scored...became the second player in Sox history to hit .500 or better with at least seven homers and 15 RBI over a sevengame span...OF Albert Belle hit .517 with eight home runs and 17 RBI from July 10-15. 1998.
- Hit six home runs in the three-game series from Aug. 21-23 at CHC...hit a career-high three home runs (all in the sixth inning or later), matched his career high with four hits (13th time) and recorded his 16th game with four-plus RBI on Aug. 22 at Wrigley Field...hit a solo home run in his first at-bat in the series finale on Aug. 23, becoming the first player in franchise history with a homer in four consecutive plate appearances...became the fifth MLB player since at least 1913 to hit six home runs in a three-game series (STATS LLC).
- Went 4x5 with two home runs, a career-high tying seven RBI and five runs scored on Sept. 12 vs. DET... became the first player in Sox history to record at least four hits, two homers, seven RBI and five runs scored in one game.
- In his POSTSEASON debut, hit .286/.286/.571(4x14) with one double, one home run, two RBI and one run scored in three games of the AL Wild Card Series loss at Oakland...hit a two-run homer off Jesús Luzardo in the 3rd inning of Game 1.

2019 SEASON:

HOUSTON * ASTROS

- Was among the AL Leaders in RBI (1st, 123); games (5th, 159); HBP (T-5th, 13); hits (7th, 180); TB (8th, 319); PA (8th, 693)...reached 300 total bases for the fourth time in his career.
- Led the AL with a career-high 123 RBI, joining Dick Allen (113 in 1972) as the only players in White Sox history to accomplish the feat.
- Hit 20-plus homers for the sixth straight season, extending his club record for the longest careeropening streak in Sox history...joined Albert Pujols (10, 2001-10) and Joe DiMaggio (eight, 1939-42, '46-49) as the only players in history to record 30-plus doubles and 20-plus homers in his first six seasons.
- Made his third career AL ALL-STAR team via the player vote.

- Ranked fourth in the AL with a .360 (59x164) average vs. LHP and 10th with a .337 (56x166) mark with RISP.
- Collected nine straight RISP hits from April 22-May 1, the longest streak in MLB since Troy Tulowitzki in 2014 (Elias).
- Went 4x5 with a homer and five RBI on April 26 vs. DET...would have recorded a multi-homer game in the 7th but passed Tim Anderson on the bases and was credited with a single.
- Broke up Justin Verlander's bid for a no-hitter with a solo home run in the 7th inning on May 21 at HOU.
 - Hit a game-ending, three-run home run in the 12th on July 3 vs. DET...marked his second career walkoff homer (also April 25, 2014 vs. TB).

2018 SEASON:

- Won his second career AL Silver Slugger Award (also 2014) and made his second AL ALL-STAR Team.
- Hit his second career OPENING DAY home run on March 29 at KC.
- Became the first Sox player voted into the All-Star Game since Frank Thomas in 1996...became the first Cuban-born first baseman since 1970 to be voted a starter.
- Was placed on the 10-day injured list on Aug. 22 following surgery to repair a testicular torsion... returned to the lineup on Sept. 10...missed the final 13 games following a procedure to treat an infection in his right thigh (played his final game on Sept. 16).
- Was the White Sox nominee for the Roberto Clemente Award.

2017 SEASON:

- Finished among AL leaders in multiple categories, including: TB (1st, 343), XBH (2nd, 82), multi-hit G (2nd, 58), HBP (3rd, 15), triples (T3rd, 6), hits (4th, 189) and SLG (4th, .552).
- Was a finalist for the Hank Aaron Award and the White Sox nominee for the Clemente Award.
- Reached 30-plus homer for the third time in his career and 100-plus RBI for the fourth time.
- Became the first player in White Sox history (10th in MLB history) to begin his career with four straight 25-plus homer seasons,
- Joined Al Simmons (1924-34), Albert Pujols (2001-10), Ted Williams (1939-42, '46-49) and Joe DiMaggio (1936-42) as the only six players in history to record 100-plus RBI in his first four-plus seasons.
- Ranked among the AL leaders in average vs. LHP (3rd, .356) and with RISP (3rd, .357).
- Reached base on an error, advanced to second and third base and scored on three wild pitches on 5 May 13 vs. SD...was the first White Sox player to accomplish the feat since J.C. Martin on 7/14/1961 vs. the Yankees (Elias).

PLAYER DEVELOPMEN

FRONTOFF

NFORMATION

Was named AL Player of the Week for May 22-28 after batting .452 (14x31) with three doubles, two home runs, five RBI, seven runs scored and a 1.194 OPS (fourth career weekly honor).

Recorded the sixth cycle in White Sox history on Sept. 9 vs. SF and first since José Valentín on April 27, 2000 vs. BAL...hit his 29th home run in the first, doubled in the third, singled in the seventh and tripled in the eighth...according to Elias, became the first Cuban-born player in Major-League history to record a cycle.

2016 SEASON:

HOUSTON * ASTROS

- Recorded his third consecutive season of 30-plus doubles, 25-plus home runs and 100-plus RBI.
- Joined Albert Pujols and Joe DiMaggio as the only players in Major League history to record the following numbers in his first three-plus seasons: 25-plus home runs, 100-plus RBI and 175-plus hits.
- Reached base in a career-high 29 consecutive games from Aug. 2-Sept. 2.
- Played in front of his son, Dariel, for the first time in his career on Aug. 12 at Miami...his son was visiting the U.S. from Cuba.

2015 SEASON:

 Became just the second player in Major League history to record 30-plus home runs with 100-plus RBI in each of his first two seasons, joining Albert Pujols (2001-02 with St. Louis).

- Joined Pujols and Ryan Braun (2007-08) as the only players in baseball history to hit 30 or more homers in each of his first two seasons.
- Hit his first career OPENING DAY homer on April 6 at KC

2014 SEASON:

- In his rookie season, led the AL in SLG (.581), while ranking second in TB (323) and OPS (.964), third in HR (36), and fourth in RBI (107) and XBH (73)... became the first rookie in Major League history to rank among the Top 5 in his league in each Triple Crown category.
- Was named AL Rookie of the Year by the BBWAA, Sporting News and Baseball America...was a unanimous choice by the BBWAA (ninth overall in AL)...also received the Players Choice AL Outstanding Rookie.
- · Placed fourth in the AL MVP voting.
- Won his first AL Silver Slugger Award...he and Alexei Ramírez became the first Cuban-born teammates to win the award in the same season.
- Was named an AL ALL-STAR, becoming just the fifth White Sox rookie to accomplish the feat...Abreu and Ramírez also became the eighth set of Cuban teammates to be All-Stars (last, Minnesota's Tony Oliva and Leo Cárdenas in 1971).
- Went 2x4 with a double, RBI and run scored on OPENING DAY vs. MIN...doubled off Ricky Nolasco in his first at-bat.
- Earned AL Player of the Month honors in April and July and Rookie of the Month for April, June and July...became the first rookie to be named Player of the Month twice in one season and fourth player to earn three-plus rookie awards.

- Became the first AL player ever to receive both honors in his first month in the Majors...joined the Dodgers' Yasiel Puig (June 2013) as the only players in history to be named Player of the Month in his first month in the majors.
- Hit .270 (31x115) with eight doubles, 10 homers and 32 RBI through April, earning both AL Player and Rookie of the Month awards...set Major League rookie records in home runs, RBI, extra-base hits (19) and total bases (71) through April.
- Was walked intentionally twice on April 2 vs. MIN, becoming the first player since 1955 (when the stat was first tracked) to accomplish the feat within his first two games.
- Became the first rookie since Minnesota's Kent Hrbek in 1982 to lead the Majors in home runs and RBI through April.
- Won June Rookie of the Month honors after batting .313 (31x99) with 10 homers, 22 RBI and a .677 slugging.
- Was named AL Player of the Month for July after hitting .374/.432/.667 (37x99) with 11 doubles, six homers and .19 RBI...became the fourth rookie to earn three-plus Rookie of the Month honors (also Ichiro Suzuki, Mike Trout and Jason Bay).

FOREIGN LEAGUES:

- Played in 42 games for Cienfuegos during a shortened season in 2013...led Serie Nacional in homers (19), slugging percentage (.604) and total bases (163) and ranked second in average (.345)... was named the All-Star first baseman for the fourth consecutive year...represented Cuba at the WBC.
- His 35 home runs in 2012 were the second-most in Serie Nacional history finished second in the Most Valuable Player voting...led the league in AVG (.394), OBP (.542), SLG (.837) and HBP (22), and ranked second in homers (2nd) and RBI (99).

ABREU, JOSÉ

- Was named the 2011 MVP of Serie Nacional, becoming the second winner in Ciengfuegos history...established a then league record with 33 home runs (shared with Yoenis Céspedes)...led the league in average (.453), slugging percentage (.986) and ranked second in RBI (93)...represented Cuba at the Baseball World Cup and Pan American Games... was named the World Cup MVP after hitting .442 with three home runs and 10 RBI over 11 games...batted .524 with three homers and nine RBI on Cuba's bronze medal winning team at the Pan Am Games.
- In 2010, led Serie Nacional in slugging percentage (.822) and ranked second in average (.399) and home runs (30).
- Ranked eighth in Serie Nacional in home runs (19) and slugging percentage (.630) in 2009...was named to Cuba's provisional roster for the WBC but did not make the final roster.
- Played in his first five full seasons with Cienfuegos of Cuba's Serie Nacional from 2004-08...combined to hit 42 home runs with 85 RBI...made his professional debut with Cienfuegos at age 17 in 2004.

PERSONAL:

 José and his wife, Yusmary, live in Miami, FL, in the offseason...José has two sons: Dariel Eduardo and Josué Dariel.

	JOSE DARIEL ABREU CORREA																			
Year	Team	AVG	G	AB	R	н	2B	3B	HR	RBI	ВВ	so	SB	cs	ОВР	SLG	SF	SH	нв	E
2004	Cienfuegos (CNS)	.271	-	258	27	70	8	1	5	21	9	57	1	0	.306	.368	3	2	5	7
2005	Cienfuegos (CNS)	.228	-	167	19	38	7	2	4	17	16	50	0	0	.311	.365	2	0	5	10
2006	Cienfuegos (CNS)	.337	84	312	53	105	20	5	11	64	28	61	2	2	.423	.539	2	0	20	5
2007	Cienfuegos (CNS)	.293	85	283	39	83	11	3	9	42	20	47	0	1	.382	.449	1	0	21	12
2008	Cienfuegos (CNS)	.318	71	239	48	76	22	0	13	43	24	43	1	2	.418	.573	1	0	18	10
2009	Cienfuegos (CNS)	.346	81	289	60	100	23	1	19	69	19	69	0	0	.438	.630	2	0	30	3
2010	Cienfuegos (CNS)	.399	89	286	82	114	25	3	30	76	74	49	2	1	.555	.822	3	0	30	10
2011	Cienfuegos (CNS)	.453	66	212	79	96	14	0	33	93	58	32	2	1	.597	.986	2	0	21	8
2012	Cienfuegos (CNS)	.394	87	282	71	111	18	1	35	99	75	40	1	0	.542	.837	5	0	22	11
2013	Cienfuegos (CNS)	.345	77	264	60	91	15	0	19	60	54	39	2	5	.481	.617	2	0	17	5
2014		.317	145	556	80	176	35	2	36	107	51	131	3	1	.383	.581	4	0	11	6
2015		.290	154	613	88	178	34	3	30	101	39	140	0	0	.347	.502	1	0	15	11
2016		.293	159	624	67	183	32	1	25	100	47	125	0	2	.353	.468	9	0	15	10
2017	CHICAGO (AL)	.304	156	621	95	189	43	6	33	102	35	119	3	0	.354	.552	4	0	15	8
2018	CHICAGO (AL)	.265	128	499	68	132	36	1	22	78	37	109	2	0	.326	.473	6	0	11	8
2019	CHICAGO (AL)	.284	159	634	85	180	38	1	33	123	36	152	2	2	.330	.503	10	0	13	8
2020	CHICAGO (AL)	.317	60	240	43	76	15	0	19	60	18	59	0	0	.370	.617	_1	0	3	5
2021	CHICAGO (AL)	.262	152	566	86	148	30	2	30	117	61	143	1	0	.351	.481	10	0	22	5
2022	CHICAGO (AL)	.305	157	601	85	183	40	0	15	75	62	110	0	0_	.379	.446	4_	0	12	
	IGN (10 SEASONS		640	2592	538	884	163	16	178	584	377	487	11	12	.456	.622	23		189	81
MAJC	OR LEAGUE TOTALS	5 .292	12/0	4954	697	1445	303	16	243	863	386	1088	11	5	.354	.507	49	0	117	72
							WILD	CARD	RECO	RD										
Year	Team	AVG	G	AB	R	н	2B	3B	HR	RBI	ВВ	so	SB	CS	OBP	SLG	SF	SH	НВ	E
2020	CWS/OAK	.286	3	14	1	4	1	0	1	2	0	1	0	0	.286	.571	0	0	0	0
			_					-		_			-	-			-	-	-	_
							VISION													
Year	Team	AVG	G	AB	R	<u>H</u>	2B	3B	HR	RBI	BB	SO	SB	CS	OBP	SLG	SF	SH	HB	<u>E</u>
2021	CWS/HOU	.357	4	14	1	5	0	0	0	3	2	3	0	0	.500	.357	0	0	2	0

ABREU CAREER TRANSACTIONS

- Signed by Chicago (AL) as a non-drafted free agent on Oct. 29, 2013.
- On Injured List, May 18-June 2, 2014 (left ankle tendinitis).
- On Injured List, Aug. 22-Sept. 10, 2018 (abdominal surgery).
- · Signed by Houston as a free agent on Nov. 28, 2022.

ABREU GAME HIGHS

HE DYNASTI

O HOUSTON *ASTROS A COLDEN S

O HOUSTON *ASTROS CHAMPS

Hits:	4 (17x) last, June 29, 2022 at Los Angeles (AL)
Home Runs:	3 Aug. 22, 2020 at Chicago (NL)
RBI:	7 (2x) last, Sept. 12, 2020 vs. Detroit
Stolen Bases:	2 April 14, 2019 at New York (AL)
Longest Hitting Streak:	22 Aug. 16-Sept. 9, 2020
Career Grand Slams (4):	April 25, 2014 vs. Tampa Bay (Grant Balfour)
	April 18, 2015 at Detroit (Anibal Sanchez)
	April 2, 2021 at Los Angeles-AL (Andrew Heaney) April 6, 2021 at Seattle (Keynan Middleton)

LEA		PINC	CH HIT	HR	WALK-OFF HR							
No. Date	Opp.	Pitcher	No.	Date	Opp.	Pitcher	No.	Date	Opp.	Pitcher		
none			none	2			1	4/25/14	TB	Balfour		
							2	7/3/19	DET	Ramirez		

	ABREU CAREER FIELDING														
YEAR	POSITION	PCT.	G	PO	Α	E	TC	DP							
2022	First Base	.989	128	954	51	11	1016	96							
TOTALS	First Base	.992	1071	8579	551	72	9202	903							
	Third Base	-	1	0	0	0	0	0							

190 L/R 6'1

Born: 12/17/1996 in Findlay, OH

Opening Day Age: 26

Contract Status: Signed through 2023

Acquired: From New York (NL) along with IF Luis Santana and C Scott Manea in exchange for IF J.D. Davis and IF Cody Bohanek.

ML Service: 0.000

CAREER HIGHLIGHTS

The left-handed hitting outfielder is entering his sixth season in professional baseball including his fifth with the Astros organization...for his MiLB career, he's recorded a .247 batting average (255x1034) with 44 doubles, 25 triples, 29 home runs, 143 RBI and a .792 OPS (.370 OBP./422 SLG.).

MINOR LEAGUE CAREER:

- In 2022, he appeared in 66 games between Double A Corpus Christi and the FCL Astros...for the season, he notched a .250 batting average (51x204) with six doubles, four triples, five home runs, 31 RBI, 11 stolen bases and a .832 OPS (.440 OBP./.392 SLG.).
- In 2021, he spent the entire season with Double A Corpus Christi (65g)...he batted .245 (53x216) with 33 runs, nine doubles, three triples, 10 home runs, 37 RBI, 24 walks, three stolen bases and a .793 OPS (.339 OBP./.454 SLG.).
- Did not appear in a game in 2020 due to the pandemic-shortened season.
- In his first season in the Astros organization in 2019, he made 114 appearances between Low A Quad Cities and High A Fayetteville...during that season, he notched a .228 batting average (87x382) with 20 doubles, six triples, seven home runs, 40 RBI, 11 stolen bases and a .723 OPS (.357 OBP./.366 SLG.).

NOTES

Resides: Findlay, OH

- In his junior season at Toledo University, he was named to the First-Team All-MAC after he tied the school single-season record with 15 home runs...he also hit .322 with 56 RBI, 14 doubles, 12 stolen bases and six triples...also slugged .654 with an OBP of .445.
- Selected by the Mets in the 12th round of the First Year Player MLB Draft.
- Received his first-career invitation to Major League Spring Training camp in 2023..is signed to a one-year contract through the 2023 season.
- After being selected in the 2018 First Year Player MLB Draft...he appeared in 61 games with Class Brooklyn, recording a .276 batting average (64x232) with 47 runs, nine doubles, 12 triples, seven home runs, 35 RBI, 14 stolen bases and a .857 OPS (.348 OBP./.509 SLG.).

	ROSS ALLEN ADOLPH																			
Year	Team	AVG	G	AB	R	н	2B	3B	HR	RBI	ВВ	so	SB	cs	OBP	SLG	SF	SH	НВ	Ε
2018	Brooklyn (A)	.276	61	232	47	64	9	12	7	35	21	52	14	3	.348	.509	4	0	7	0
2019	Quad Cities (A)	.223	71	238	45	53	15	5	6	24	37	99	9	8	.354	.403	1	0	12	4
	Fayetteville (A)	.236	43	144	24	34	5	1	1	16	24	43	2	1	.360	.306	0	0	4	1
2020				4	-Did n	ot play;	Cance	llation	of mi	nor lea	igue se	ason								
2021	Corpus Christi (AA	A) .245	65	216	33	53	9	3	10	37	24	77	3	3	.339	.454	1	0	7	0
2022	FCL Astros Blue (F	.250	1	4	0	1	0	0	0	0	0	3	0	0	.400	.250	0	0	1	0
	FCL Astros Orange (R) .294	6	17	3	5	0	1	0	2	6	4	3	2	.500	.412	0	0	1	0
	Corpus Christi (AA	.246	59	183	32	45	6	3	5	29	49	76	8	5	.435	.393	1	0	13	_1
MINC	OR LEAGUE TOTAL	5 .247	306	1034	184	255	44	25	29	143	161	354	39	22	.370	.422	7	0	45	6

ADOLPH CAREER TRANSACTIONS

- Selected by New York (NL) in the 12th round of the 2018 First Year Player MLB Draft.
- Acquired by Houston along with IF Luis Santana and C Scott Manea from the Mets in exchange for IF J.D. Davis and IF Cody Bohanek.

ADOLPH, ROSS

FRONT OFFICE ASTROS



JOSE ALTUVE

Born: 5/6/90 in Maracay, VZ Opening Day Age: 32

Contract Status: Signed through 2024

Acquired: Signed as a non-drafted free agent on Sept. 27, 2006.

Resides: Houston TX ML Service: 11.072

CAREER HIGHLIGHTS

- The eight-time All-Star (2012, 2014-18, 2021-22), five-time Silver Slugger (2014-17, 2022), three-time AL Batting Champion (2014, 2016, 2017), 2015 Gold Glover, 2017 AL MVP and 2019 ALCS MVP has played in 12 Major League seasons (2011-22), posting a .307 (1935x6305) batting average with 379 doubles, 986 runs, 192 homers, 279 steals and an .830 OPS (.362 OBP/.468 SLG) in 1,578 career Major League games.
- Enters the 2023 season as the Astros franchise leader in career batting average, while ranking among the top-10 players in club history in multiple categories, including doubles (3rd), hits (4th), runs (4th), stolen bases (4th), games (5th), onbase percentage (7th), RBI (8th) and slugging (9th).
- Has recorded 1,935 career hits, the most in the Majors since 2011 (the year of his MLB debut)... enters 2023 needing 65 hits to become the third player in club history to reach 2,000 career hits.
- Is one of two players in Astros franchise history to win a batting title (also, Yuli Gurriel in 2021), as he did so in the AL in 2014, 2016 and 2017...became the first second baseman to win multiple batting titles since Hall of Fame second baseman Rod Carew won five batting titles between 1969-75.
- Has reached 200 hits in four separate seasons (2014-17)...joined Craig Biggio (210 in 1998) as the only players in franchise history to reach 200 hits in a single season...became the eighth player in MLB history to record four 200-hit seasons prior to turning 28, joining Hall of Famers Willie Keeler, Lloyd Waner, Ty Cobb, Ducky Medwick, Chuck Klein and Paul Waner, and four-time All-Star Vada Pinson.
- Has been named the Astros MLBPAA Heart and Hustle Award winner four times (2012, 2014, 2021-22)...this honors active players who demonstrate a passion for the game and best embody the values, spirit and traditions of the game.
- Named the second Houston Astros player ever to earn league MVP honors IN 2017, joining 1994 NL MVP Jeff Bagwell...was showered with awards that season, which included being named the Sports Illustrated Sportsperson of the Year (along with J.J. Watt), the AP Male Athlete of the Year and the Baseball America Player of the Year.
- Has been one of the best postseason players in Major League history...has a career .844 OPS in 92 postseason games, the most in club history.

NOTES

- Signed by Houston as a 16-year-old non-drafted free agent out of Maracay, Venezuela, on Sept. 27, 2006... the Astros Venezuelan Coordinator at the time, Pablo Torrealba, and a local Astros scout, Wolfgang Ramos, are credited with the signing of Altuve, which might be the most influential signing in Astros history...in addition to those two men, Omar López, who was the club's Venezuelan team manager at the time, and Al Pedrique, the Astros former Special Assistant, also had strong ties to the signing...coincidentally, López now serves on the Astros Major League coaching staff.
- As it's been written, it took Altuve many trips to the Astros Venezuelan Academy to receive a contract offer from the club...he eventually made believers out of every staffer, but not yet the organization... Torrealba, Ramos and López all pleaded with Pedrique to visit the academy himself to take a look at Altuve... Pedrique agreed, made the trip, and came away a believer...Pedrique then made the pitch to Astros General Manager Tim Purpura, who signed off on the deal...Altuve signed for just \$15,000, and according to Lopez, would have signed for free for just an opportunity to play baseball.
- Sixteen years after his signing. Altuve now has eight All-Star Game selections under his belt (2012, 2014-18, 2021-22), including starting nods in 2015, 2016, 2017, 2018 and 2022...is the first player in franchise history to be named an All-Star starter five times. besting Hall of Famer Craig Biggio (1995-98), who started the All-Star Game four times in his career.
- IN THE COMMUNITY: Jose and his wife Nina have undertook several charitable initiatives in his career with the Astros, which has earned Jose three team nominations for the Roberto Clemente Award (2013, 2017, 2022), which goes to a Major League player who best represents the game of baseball through extraordinary character, community involvement, philanthropy and positive contributions, both on and off the field...Jose and Nina focus their efforts on children's causes, which has included providing support to children with serious illnesses and providing meals to child services.
- Has signed two extensions with the Astros...most recently, signed the largest contract in franchise history on March 19, 2018, a seven-year deal that will keep him in Houston through 2024.

- Ranks second all time in postseason home runs (23), trailing only Manny Ramirez (29)...also ranks third alltime in runs scored (78), tied for fourth in hits (103), eighth in RBI (49) and tied for eighth in doubles (18).
- Made his MLB debut on July 20, 2011 vs. WSH... bypassed Triple A on his ascent to the Majors...was named the Astros 2011 Minor League Player of the Year and played in the 2011 All-Star Futures Game.
- Was a South Atlantic League Midseason and Postseason All-Star in 2010 and an Appalachian League Postseason All-Star in 2009...was Greeneville's Team MVP in 2009.

2022 SEASON:

USTON * ASTROS

- Finished the season with a .300 batting average (148x527) with 28 home runs, 57 RBI, 103 runs, and a .921 OPS (.387 .OBP / .533 SLG).
- In the AL, ranked second in runs (103), third in OPS (.921), third in SLG (.533) and fourth in OBP (.387).
- Earned his sixth career Silver Slugger Award, the most in Astros franchise history.
- Went 18-for-19 in SB attempts this year and stole 16 straight without being caught...are his most SB in a season since the 2017 season (32).
- His 12 leadoff homers tied the franchise record for a single season, also George Springer in 2019.
- Named the 2022 Astros nominee for the Roberto Clemente Award and for the 2022 MLBPAA Heart & Hustle Award.
- Recorded his 11th consecutive season on the Astros
 OPENING DAY roster...was his 11th career start at
 second base on OD, which will be the second-most
 in club history, behind only Craig Biggio (19).
- Named to his eighth career ALL-STAR Game this year, which is a franchise record, besting 2B Craig Biggio, who was selected seven times in his Hall of Fame career.

- On May 18, became the fourth player in Astros history to reach 900 runs in his career, joining Craig Biggio, Jeff Bagwell and Lance Berkman...on June 6, passed George Springer for the fifth-most home run in Astros history (175 HR)...on July 25, played in his 1,517 career game passing Terry Puhl for fifth in franchise history...on Oct. 1, recorded his 376th career double, moving him past Berkman for 3rd place in Astros franchise history.
- Had one IL stint due to a left hamstring strain that cost him 11 games from April 19-May 2.
- In the POSTSEASON, he batted .190 (11x58) with three doubles, eight runs and one stolen bases...in his final eight games of the postseason, he batted .314 (11x35) with seven runs, three doubles, and a .751 OPS...began the postseason on an 0x23 hitless streak.
- Now has recorded 103 career postseason hits, which tie him with Jorge Posada for the fourthmost in MLB history...is the franchise postseason leader in games (92), hits (103) and homers (23)... ranks 2nd in RBI (49), trailing only Carlos Correa (59).

- Finished his regular season with a .278 average (167x601) with career-high tying 31 homers, 83 RBI, a career-high 117 runs and an .839 OPS.
- Recorded a single season career-high in runs scored with 117, previous high was 112, set in 2017.
- Ranked third in the AL in runs (117) and tied for fifth in multi-hit games (49).
- Led all American League leadoff hitters in runs (117), homers (31) and RBI (83), while ranking second in walks (65) and third in hits (167) and doubles (32)... set career highs in runs and walks, while tying his career high in homers.
- Made his 10th career OPENING DAY start on April 1 at OAK, making him just the fourth player in franchise history to start double-digit Opening Day games, joining 2B Craig Biggio (19 starts), 1B Jeff Bagwell (15 starts) and OF Jose Cruz (11 starts).
- Earned his seventh ALL-STAR selection, which matched the club record set by Craig Biggio (2012, 2014-18, 2021).
- On Sept. 19 vs. ARI, recorded his 850th career hit at Minute Maid Park, a stadium record...passed Lance Berkman (849) on that list.
- On Sept. 22 at LAA, played in his 1,427th game, passing Jimmy Wynn for seventh in club history.

- Recorded his 164th career home run on Sept. 28 vs.
 TB passing Cesar Cedeño for the seventh most in franchise history.
 - In the **POSTSEASON**, he batted .209 (14x67) with five home runs and nine RBI...scored 21 postseason runs, which tied a Major League record for the most runs scored in a single postseason with Carlos Beltran in 2004.
- Became fastest player in MLB history (68 G) to reach 20 career postseason HR after a homer in Game 1 of the ALCS.
- Finished his postseason ranking among the Astros career postseason leaders in hits (1st, 91), runs (1st, 70), homers (1st, 23), doubles (T-2nd,15) and RBI (2nd, 49)...in MLB postseason history, finished his postseason ranking second in home runs (23), third in runs (70) and eighth in RBI (49).
- This postseason, Altuve, 3B Alex Bregman, SS Carlos Correa and 1B Yuli Gurriel set a Major League record by starting more postseason games together than any four teammates in MLB history (73 games)...in Game 2 of the World Series, the Astros group surpassed the quintet of Derek Jeter, Bernie Williams, Tino Martinez and Paul O'Neill, which started 68 postseason games for the Yankees (1996-2001).

2020 SEASON

- Hit .219 (42x192) with a career-low .629 OPS during the regular season, but shined in the postseason.
- Served one stint on the Injured List from Sept. 4-15 (right knee sprain).
- OPENING DAY: Made his ninth-career Opening Day roster with Houston...started at second base on Opening Day for the ninth time in his career, the second-most Opening Day starts at the position in club history behind only Craig Biggio (14g).
- Hit his 300th career double on July 27 vs. SEA.
- Notched his 5,000th career at-bat in the Majors on July 28 vs. LAD.
- Batted seventh in the Astros lineup on Aug. 15 vs. SEA, his first time batting lower than third in the order since the 2014 season.

- POSTSEASON: Batted .375 (8x48) with five homers,
 11 RBI and a 1.229 OPS in 13 playoff games.
- Increased his career home run total in the postseason to 18, tying Mickey Mantle and Reggie Jackson for the sixth-most postseason homers in MLB history...hit five homers in a six-game span from Game 3 of the ALDS vs. OAK through Game 4 of the ALCS vs. TB.
- Closed out the 2020 postseason on a nine-game hiting streak (.471, 16x34).
- WILD CARD SERIES AT MIN: Drove in the goahead run on a bases-loaded walk in Game 1, becoming the fourth player in postseason history to record a bases-loaded walk in the 9th inning or later, and the first since Willy Tavares did so in Game 2 of the 2007 NLCS.

- · Named a Second Team All-MLB selection.
- Posted a .902 OPS, his third career season with an OPS over .900.
- Set a career high with 31 homers, the most by a second baseman in a single season in club history (previously Jeff Kent, 27 in 2004).
- Led MLB second basemen in HR, OPS, batting average and slugging percentage.
- Posted a career-high .550 slugging percentage, which ranked 10th in the AL.
- Following the All-Star Break, led the American League in hits (93) and total bases (178), and ranked tied for third in home runs (21).
- Dealt with his second-career stint on the IL...was placed on the 10-day IL with a strained left hamstring on May 12...was slowed by right leg weakness, which delayed his activation...was activated from the IL on June 19...served two rehab stints at Triple A Round Rock during his time on the IL (5 games).
- Over his first 39 games of the season prior to hitting the IL, batted .243 (35x144) with nine home runs, 21 RBI and an .801 OPS (.329 OBP/.472 SLG)...after getting activated from the IL, went on to hit .320 (114x356) with 21 doubles, three triples, 22 homers, 53 RBI and a .944 OPS (.363 OBP/.581 SLG) over his final 85 games of the season...raised his season batting average from .243 to .298 over this run.
- OPENING DAY: Made his eighth-career Opening Day start on March 28 at TB...homered off Blake Snell for his first-career Opening Day home run...joined Jeff Kent (April 1, 2003 vs. COL) as the only Astros second basemen to homer on Opening Day.
- Drew a bases-loaded walkoff walk on April 7 vs. OAK for his sixth-career walkoff plate appearance (first since Aug. 16, 2015 vs. DET)...was the 10th walkoff walk in Astros history.
- Homered in five consecutive games from April 8-14, tying the second-longest home run streak in franchise history with Carlos Beltrán (2004) and Cliff Johnson (1975), behind only Morgan Ensberg's sixgame streak set in 2006.

- Tied the franchise record for homers during a threegame series (4 HR) during Houston's series against the Yankees at Minute Maid Park from April 8-10... tied the record reached by Lance Berkman in a series against the Pirates in July of 2010.
- Hit his 100th career home run on April 23 vs. MIN, becoming the second player in MLB history listed at 5-foot-6 or shorter to record 100 home runs (also Hack Wilson, 244).
- On May 1, surpassed Bob Watson (1,448) for sixth place on the Astros all-time hits list.
- Tied his single-game career high for hits on July 13 at TEX in a 4x6 performance...was his 30th-career four-hit game, the second-most in club history behind Craig Biggio (34 games).
- Hit a three-run homer on July 30 at STL for his 1,500th career hit in what was his 1,190th career game...became the fastest player in franchise history to reach 1,500 career hits, besting Jeff Bagwell's record of 1,364 games.
- Led the Majors in runs scored in August with 32...set a club record for runs in a single August, surpassing Jeff Bagwell's club record of 31 set in 2000.
- POSTSEASON: Batted .329 (25x76) with six doubles, five homers, nine RBI, two stolen bases, 14 runs scored and a .971 OPS (.366 OBP/.605 SLG) in 18 postseason games.
- Tied an AL record for hits in a single postseason (25) with Darin Erstad (2002)...fell one hit shy of the MLB record of 26 set by Pablo Sandoval in 2014.
- Posted a 25-game on-base streak in the postseason that dated back to Game 7 of the 2017 World Series... was longest postseason on-base streak in club history, and tied the third-longest in MLB history with Pablo Sandoval and Boog Powell, behind only Chase Utley (27g) and Miguel Cabrera (31g).
- ALDS VS. TB: Hit a go-ahead two-run homer in Game 1 of the ALDS vs. TB, his fifth-career homer in Game 1 of the Division Series, the most in Game 1 of the Division Series in MLB history.
- Became the first player in MLB history to homer in Game 1 of the Division Series in three straight years.

ALCS VS. NYY: Was named the 2019 ALCS MVP after batting .348 (8x23) with one double, two homers, three RBI, four walks, six runs scored and a 1.097 OPS (.444 OBP/.652 SLG) in six games.

GOLDE

- Hit a two-run walkoff homer off Aroldis Chapman in the bottom of the 9th inning in Game 6 of the ALCS vs. NYY to send the Astros to the World Series.
- Was the fifth series-clinching walkoff homer in League Championship Series history, joining Travis Ishikawa's walkoff HR for SF in Game 5 of the 2014 NLCS vs. STL, Magglio Ordonez' walkoff HR for DET in Game 4 of the 2006 ALCS vs. OAK, Aaron Boone's walkoff HR for NYY in Game 7 of the 2003 ALCS and Chris Chambliss' walkoff HR for NYY in Game 5 of the 1976 ALCS vs. KC.

2018 SEASON:

HOUSTON * ASTROS

- Had his sixth-career All-Star season, ranking third in the AL in average (.316) and sixth in OBP (.386).
- Served his first-career stint on the Injured List from July 26-Aug. 21 (right knee soreness)...prior to his DL placement, was leading the Majors in hits.
- Led the Majors in road batting average with his .349 (94x269) mark...marked the third-consecutive season that he led the Majors in road batting.
- Led the Majors in batting average in the 7th inningor-later with a .380 average (57x150), a franchise record for a single season (previously Lance Berkman, .371 in 2004).
- Led the Majors in All-Star fan votes, becoming the first player in franchise history to do so...was his fourth-consecutive fan-elected start at second base.
- Became the second player in club history to start four All-Star Games, joining Craig Biggio (1995-98).
- OPENING DAY: Made his seventh-career Opening Day roster, and seventh Opening Day start at second base on March 29 at TEX.
- Played in his 1,000th career game on April 10 at MIN.
- Recorded 1,272 career hits within his first 1,000 career games, the second-most by a foreign-born player in MLB history behind only Ichiro (1,414 hits).
- Played in his 500th career game at Minute Maid Park on April 27 vs. OAK.
- Posted 41 hits prior to May, the second-most in club history prior to May of a single season behind Derek Bell and his 45 hits in 1998.
- On May 6 at ARI, became the seventh player in club history to hit a triple on his birthday.
- Logged his 1,000th career game at second base on May 22 vs. SF...became the third player in Astros history to play 1,000 games at the position, joining Craig Biggio (1,990) and Bill Doran (1,138).

- Recorded a hit in 10 consecutive at-bats spanning three games (May 25-27), topping his previous franchise record of hits in eight straight at-bats that he set in 2017.
- Combined for back-to-back-to-back homers with George Springer and Alex Bregman on June 20 vs. TB (Springer-Bregman-Altuve)...was the sixth time in club history that the Astros hit three consecutive homers in an inning, and the first since May 2, 2008 vs. MIL (Miguel Tejada-Lance Berkman-Carlos Lee).
- Recorded 129 hits prior to the All-Star Break, the second-most in franchise history for a single season and one shy of his club record of 130 set in 2014.
- Hit safely in 22 consecutive starts at home from June 2-July 14, the longest streak by an Astro in Minute Maid Park history...was the second-longest home streak in franchise history, behind Rusty Staub's 25game streak at the Astrodome in 1967.
- Went 1x3 as the starting second baseman in the 2018 ALL-STAR Game at Nationals Park...his single was his first-career hit in an All-Star Game.
- Became the ninth second baseman in AL history to start four All-Star Games, joining Roberto Alomar (9), Rod Carew (8), Nellie Fox (8), Charlie Gehringer (6), Joe Gordon (5), Bobby Doerr (5), Robinson Cano (5) and Willie Randolph (4).
- POSTSEASON: Batted .265 (9x34) with two doubles, one homer and four RBI in eight postseason games... reached base in all eight games.
- ALDS VS. CLE: Homered off Corey Kluber in Game 1 of the ALDS vs. CLE, going back-to-back with George Springer...was the fourth set of back-to-back home runs by the Astros in postseason history (first since Altuve and Carlos Correa in Game 2 of the 2017 World Series at LAD)
- Underwent surgery on his right knee on Oct. 19.

- Was named the 2017 American League MVP in what was his fifth All-Star season, joining Jeff Bagwell (1994) as the only players in Astros history to win an MVP Award
- Won the 2017 Hank Aaron Award, his fourth consecutive Silver Slugger award, his second consecutive Sporting News Player of the Year nod, the Sports Illustrated Sportsperson of the Year award, the Esurance Best Major Leaguer award, and the MLB Player of the Year and the AL Most Outstanding Player at the Player Choice Awards...also received the Lou Gehrig Memorial Award.
- Received an AL Player of the Month award (July) and an AL Player of the Week award (July 3-9).

- Won his third-career and second consecutive batting title as he led the AL with a career-high .346 batting average...led the Majors in batting average by 15 points, topping Charlie Blackmon (.331).
- Joined Ty Cobb (11), Rod Carew (7), Ted Williams (6), Wade Boggs (5), Nap Lajoi (5), Miguel Cabrera (4), Harry Heilman (4), George Brett (3), Tony Oliva (3), Carl Yastrzemski (3) and Joe Mauer (3) as the only AL players to win three-or-more batting titles.
- Led the AL in hits (204), becoming the first player in MLB history to be the outright leader in hits in his league in four consecutive seasons.
- Was his fourth-career (and fourth consecutive) 200hit season.

- Became the fourth right-handed hitter in MLB history to reach 200 hits in four straight seasons, joining Simmons, Puckett and Young.
- Led the AL in multi-hit games (59) and the Majors in games with at least three hits (23).
- Led the Majors in WAR (8.4, Baseball-Reference).

GOLDE

HOUSTON*ASTROS

- Led the AL in infield hits (35), ranked tied for second in runs (112), third in OBP (.410), third in steals (32), third in OPS (.957), fifth in total bases (323), sixth in SLG (.547) and tied for ninth in doubles (39).
- Posted his sixth consecutive 30-steal season, the only MLB player to do so in that six-season span... joined Cesar Cedeño (1972-77) as the only Astros with six consecutive 30-steal seasons.
- Posted a batting average above .290 and an OPS above .850 in every month.
- Posted a .441 (26x59) batting average in close and late situations, which led all Major League hitters.
- Hit .381 (112x294) on the road, which led the Majors and was the highest mark by a Major Leaguer since Ichiro Suzuki hit .405 on the road in 2004.
- Led MLB hitters in batting average against righthanded pitchers with a .344 (155x451) mark.
- Made his sixth consecutive OPENING DAY roster.
- Stole the 200th base of his career on April 9 vs. KC.
- Reached base safely in 11 consecutive plate appearances from April 11-14, going 8x11 (.727) with four walks and three doubles over a threegame span...became the first Astros player to reach in 11 straight plate appearances since Bill Spiers set a franchise record by reaching in 13 straight plate appearances in 1997.
- Went 4x5 with two doubles, two triples and an RBI on May 17 at MIA, becoming the first player in club history to hit two doubles and two triples in a single game, and the 12th player in MLB history to do so (first since Carl Crawford in 2005).
- Received his fifth career ALL-STAR nod, and third-career fan-elected start at second base after finishing second among all AL players in votes with 3,880,372, behind only Aaron Judge (4,488,702).
- Became the second player in club history to start three straight All-Star Games, joining Craig Biggio (1995-98 at 2B).
- Named the AL Player of the Month for July after leading the Majors in batting (.485), hits (.486), OBP (.523), OPS (1.251) and total bases (.72)...was the highest batting average by an Astros player in any month in club history.
- Was named the AL Player of the Week for the week of July 3-9...was his third career weekly award...during the week, he hit .625 (15x24) with two doubles, two homers, 10 RBI, two steals and a 1.625 OPS in five games, leading the AL in batting, OBP and OPS.
- Recorded three hits in five consecutive games from July 4-9, setting a club record for consecutive threehit games...became the ninth player in Major League history to record at least three hits in five straight games, and the first since George Brett, who tied the Major League record with a six-game run in 1976.

- Recorded consecutive four-hit games from July 23-24, tying a franchise record for most consecutive four-hit games.
- POSTSEASON: Batted .310 (22x71) with two doubles, seven HR, 14 RBI, two steals and a 1.021 OPS (.388 OBP/.634 SLG) in 18 postseason games.
- Set a franchise record for hits in a single postseason with 22, surpassing Carlos Beltrán's record of 20 set in 2004...marked the second-most hits by a second baseman in a single postseason in MLB history, behind only Marty Barrett (1986).
- Set an MLB record for RBI as a second baseman in a single postseason with 14.
- His seven HR tied for the most by a second baseman in a single postseason with Daniel Murphy (2015).
- Tied the fourth-most homers in a single postseason in MLB history, regardless of position.
- Hit six of his homers at Minute Maid Park, tying a MLB record for the most home runs at home in a single postseason (also Jayson Werth in 2009).
- Tied a Major record for most three-hit games in a single postseason with four, joining Albert Pujols (2004), Edgar Martinez (1995) and Jay Buhner (1995).
- ALDS VS. BOS: Hit three home runs in Game 1, hitting two off LHP Chris Sale...became the first player in club history with a three-homer game in the postseason, and the ninth player in MLB history to do so (first since Pablo Sandoval in 2012 World Series Game 1).
- Hit back-to-back homers off Sale with Alex Bregman in the 1st inning of Game 1, making the Astros the fifth team in AL history to hit back-to-back HR in the 1st inning of a postseason game (first since Detroit in 2011).
- Became the first player in club history to record multiple hits in each of his first three games of a single postseason.
- WORLD SERIES VS. LAD: Hit a go-ahead solo homer to lead off the 10th inning of Game 2 of the World Series, homering off his former teammate RHP Josh Fields...was the 18th extra-innings homer in World Series history, and the first since David Freese's walkoff homer for the Cardinals in Game 6 of the 2011 World Series vs. TEX.
- Became the 13th player in MLB history to post a game with three hits, four RBI and three runs scored in the World Series when he did so in Game 5...hit a game-tying, three run homer off Kenta Maeda in that game.

HOUSTON * ASTROS

- Was tabbed as an All-Star for the fourth time in his career...received the Sporting News Player of the Year, MLBPA Player's Choice Player of the Year, MLBPA Player's Choice AL Most Outstanding Player and his third-consecutive Silver Slugger Award.
- Won the AL batting title and led the AL in hits for the second time in his career with a .338 average and 216 hits.
- Became the first second baseman in Major League history to reach 100 runs, 200 hits, 40 doubles, 20 HR, 95 RBI and 30 stolen bases in one season, and the sixth player regardless of position in history with this distinction (source: Elias).
- Ranked in the top-five in the AL in several categories: batting average (1st, .338), hits (1st, 216), four-hit games (1st, 8), three-hit games (T-1st, 23), steals (T-2nd, 30), WAR (3rd, 7.7), doubles (T-3rd, 42), total bases (4th, 340), OBP (4th, .396) and OPS (5th, .928)
- Was the Astros MVP as voted by the Houston Chapter of the BBWAA and was the Astros nominee for the 2016 Hank Aaron Award.
- Batted .376 on the road, tops in the Majors.
- Named AL Player of the Month in June after hitting .420 (42x100) with six doubles, 4 HR, 15 RBI, six steals and a 1.112 OPS (.492 OBP/.620 SLG) in 26 games... led all AL players in batting average, establishing a franchise record for the month of June (min. 75PA).
- Started his second consecutive All-Star Game.
- Reached 200 hits for the third straight season, the first player to do so since Ichiro Suzuki (2001-10).
- He and shortstop Carlos Correa each had 96 RBI, becoming the first AL middle infield combo to reach 95 or more RBI in the same season since 1950, when Red Sox SS Bobby Doerr (120) and 2B Vern Stephens (144) turned the trick.
- His eight games with four-or-more hits were the most in franchise history for a single season...the last Major Leaguer with at least eight games with fouror-more hits was Ichiro Suzuki in 2004.
- Became the first Astros player with 20 homers and 20 stolen bases in the same season since Carlos Beltran in 2004 (23 HR. 28 SB).

- Became the second Astro to record 40 doubles in three straight years (Craig Biggio, 2003-05).
- Became one of three second basemen in MLB history to have a year with 40 doubles, 100 runs, 24 HR and 27 steals: also Alfonso Soriano (2002, 2005) and Roberto Alomar (1999).
- Reached 1,000 hits for his career in his 786th career game...became the quickest player in franchise history to reach 1,000 career hits, surpassing Cesar Cedeno (889 games).
- OPENING DAY: Made his fifth consecutive Opening Day roster and start.
- Named the AL Co-Player of the Week on April 8, along with Baltimore's Mark Trumbo...was his second-career Player of the Week award...hit .407 (11x27) with eight runs, three doubles, three HR, seven RBI, two steals and a 1.336 OPS (.484 OBP/.852 SLG) in seven games...led the AL in OPS in that span.
- Became the first player in MLB history to reach 11 doubles and nine steals in April in a single season.
- Became the first Astros player to record at least three leadoff home runs in April of a single season.
- Became the second player in MLB history with six leadoff HR before June of a single season, joining Brady Anderson (7 in 1996 for BAL).
- On June 9, made his first-career appearance at a position on the field other than second base, as he moved to shortstop when Correa left the game with a left ankle sprain...received two chances at shortstop and recorded two assists.
- Posted a career-high six RBI in what was his second career multi-HR game on July 24 vs. LAA...per Elias, the only other second baseman in club history to record two HR and six RBI in a single game was Craig Biggio on Aug. 23, 1998 vs. CHC...became the first Astros player with six RBI in a game since Chris Johnson on May 2, 2012 vs. NYM.
- Reached 200 career doubles on Aug. 5 at CLE in what was his 804th career game...reached the 200-double mark in the fewest amount of games in club history (previously Lance Berkman, 811 games).

2015 SEASON:

- Was named to his third career All-Star team (his first start) won his second consecutive Silver Slugger, earned his first career Gold Glove Award and was given the inaugural Majestic Always Game Award, a Players Choice Award voted on by the MLBPA.
- Led the AL in hits (200) and steals (38) for the second straight season, joining Snuffy Stirnweiss (1944-45) as the only players in Major League history to lead the AL in hits and steals in back-to-back seasons.
- Became the first player in club history to reach 200 hits in consecutive seasons.
- Was the only Major Leaguer to reach 40 doubles, 15 HR and 35 steals, and the first to do so since Jacoby Ellsbury in 2011...became the second player in club history to do this, joining Craig Biggio in 1998.
- Became the seventh player in club history to earn a fan-elected start to the All-Star Game (10th time overall), and the first to do so since Lance Berkman in 2008...joined 2015 Hall of Fame inductee Craig Biggio (1995-98) and Jeff Kent (2004) as the only Houston second basemen to earn a fan elected start.
- Led all Major League second basemen in fielding percentage (.993, 5E/669TC), closing out his season with 51 consecutive errorless games.
- Became the first player in club history to record four consecutive 30-double, 30-steal campaigns.
- Became the fourth player in MLB history with 800 hits, 150 doubles and 150 steals through his first five seasons...joined Ray Durham (1995-99), Ben Chapman (1930-34) and Del Pratt (1912-16).

ASTROS FRONT OFFICE



EW P

Joined Michael Bourn (2008-11), Jose Cruz (1977-80), Cesar Cedeno (1972-77) and Enos Cabell (1976-79) as the only players in club history with 30-ormore steals in four consecutive seasons.

GOLDE

HOUSTON * ASTROS

- Hit .372 vs. LHP, becoming the first player since 1974 to lead MLB in batting vs. lefties in consecutive years.
- OPENING DAY: Made his fourth consecutive Opening Day roster and start.
- Tied a club record by recording 39 hits through the team's first 25 games (also Billy Hatcher in 1987).
- Recorded multiple hits in nine straight games from April 22-May 1, which tied a franchise record set by Jesus Alou (1969) and Billy Hatcher (1987).
- Was named the AL Co-Player of the Week along with Josh Reddick for the week ending May 3...hit .467 (14x30) with seven runs, five doubles, one homer, eight RBI, two steals and a 1.233 OPS in the week.
- Hit his first career walk-off homer on July 23 vs. BOS, tallying a career-high tying four hits in the contest... per Elias, became the third Astros player in club history to start a game in the leadoff spot and then hit a walk-off home run, joining Craig Biggio (1998 and 2001) and Jimmy Wynn (1973).

- Hit in 18 consecutive games at Minute Maid Park from June 4-July 29, marking the longest hitting streak recorded at the venue by an Astro all-time... was the longest home-hitting streak by an Astro since Derek Bell (21 straight games in 1998).
- Recorded 26 consecutive singles from July 29-Aug. 18...marked the longest streak by an Astro since Roy Oswalt recorded 31 consecutive singles without an extra-base hit from 2007-10.
- Reached base safely in every game in August while leading the Majors with 45 hits...tied the club record for most hits in a single August (Jesus Alou, 1970).
- POSTSEASON: Made his first career postseason appearance, starting at second base and batting leadoff in all six of Houston's playoff games.
 - Tied a club record for most hits within a player's first two postseason games (4), joining Kevin Bass.

2014 SEASON:

- Was named the Astros MVP by the Houston Chapter of the BBWAA and became the first player in club history to win a batting title.
- Was the Astros nominee for Major League Baseball's Hank Aaron Award...also named the Astros recipient of the Heart and Hustle Award, presented by the MLB Players Alumni Association.
- Was named one of three finalists as the AL's Most Outstanding Player in the Players Choice Awards.
- Set a club record with 225 hits while leading the Majors in hits and batting average...surpassed Craig Biggio (210 hits in 1998) for the Astros single season hits record, while joining Biggio as the only players in club history to reach 200 hits in a single season.
- Posted single-season franchise records with 69 multi-hit games, 24 three-hit games and 168 singles (all tops in MLB in 2014).
- Won a Louisville Silver Slugger Award as the American League's top offensive second baseman... joined Biggio as the the only second basemen in Astros history to win the award.
- Became just the second player in Major League history to compile 225 hits, 47 doubles and 56 steals in a single season, joining OF Ty Cobb, who did so in 1911 (248 hits, 47 doubles, 83 steals).
- His 225 hits were the most by a second baseman in a single season since Charlie Gehringer posted 227 hits in 1936 for Detroit.
- Received his second All-Star selection after getting voted to the All-Star team via the player vote.
- Set the single-season record for hits by a Venezuelan-born player, passing Magglio Ordonez, who set the previous record with 216 hits in 2007.
- Led the AL in batting average, hits and steals, becoming the first player to lead his league in those categories since Ichiro Suzuki in 2001.

- Became the first Astros player to lead his league in stolen bases (56) since Michael Bourn in 2010 (52).
- Led the Majors with a .414 (63x152) average vs. LHP.
- His strikeout rate of 7.5% (53SO/707PA) ranked as the second-lowest in MLB.
- Tallied 130 hits prior to the All-Star Break, which marked a new Astros record, besting Bob Watson and his 123 hits prior to the 1973 All-Star Break... Altuve set the club record in 88 first half games, while Watson did so in 102 games.
- Per Elias, set a franchise record by going errorless in 88 straight games from Aug. 17, 2013-May 27, 2014.
- Became the first Major League player in 97 years to have four straight multi-steal games (June 26-29, 2014)...became just the third player in baseball's modern era (since 1900) to do this: also Ray Chapman (1917) and Bill Dahlen (1904).
- Tied a club record with 28 consecutive successful stolen base attempts from May 17-July 19, 2014... tied the record set by Carlos Beltran in 2004.
- On June 18 at WSH, recorded his 500th career hit with a 9th-inning single...marked his 426th career game, making him the fastest player to reach 500 career hits with the Astros franchise.
- Set a club record by recording a steal in seven straight games from June 24-30, 2014.
- Went 3x5 with two steals on June 30 vs. DET, making him the first player in the modern era with a four-game streak with multiple hits and steals.
- Was the first player in the All-Star era (since 1933) with 130 hits and 40 SB prior to the All-Star Break.
- Entered the ALL-STAR Game in the 5th inning at second base and drove in Alexei Ramirez on a sac fly to left field in his only PA...became the fifth Astros player to record an RBI in an All-Star Game.

 Entering the final game of the season (Sept. 28 at NYM), held a .003 advantage over Victor Martinez for the AL batting title...went 2x4 on the day to secure the title with a .341 (225x660) average, directly ahead of Martinez's .335 (188x561) mark.

 Following the season, traveled to Japan as part of the 2014 Japan All-Star Series...was a member of the MLB All-Star Team that faced off against "Samurai Japan" (Japan's National Team) for five games.

2013 SEASON:

HOUSTON * ASTROS

- Led the Astros in hits and steals, and ranked tied for first in runs (64) and games played (152).
- Ranked sixth in the American League with 35 stolen bases and fourth in multi-steal games (5).
- · Was the Astros Roberto Clemente Award nominee.
- Led all MLB second basemen in stolen bases and double plays turned (114)...among American League second basemen, finished third in hits and fifth in both batting average and fielding percentage (.987).
- Became the fifth player in club history to record 30+ doubles and 30+ stolen bases in back-to-back years.
- Made his second consecutive OPENING DAY start.
- Led the Majors in hits and led the AL in batting average (.357) during September.
- On July 13, signed a four-year contract extension for the 2014-17 seasons...the deal also included club option years for the 2018-19 seasons.

2012 SEASON:

- The first-time ALL-STAR was named the Astros recipient of the MLB Players Alumni Association's annual Heart and Hustle Award...also named the Astros MVP by the Houston Chapter of the BBWAA.
- Led the club in games played, extra-base hits, runs, hits, doubles, triples and stolen bases in what was his first full season in the Majors.
- Voted to the NL All-Star team at 22 years old, becoming the second-youngest All-Star in Astros history behind Cesar Cedeno (21 years old as a NL All-Star in 1972)...was the second-youngest NL All-Star in 2012 behind Bryce Harper.
- · Ranked seventh in the NL with 33 steals.

- Among NL second basemen, ranked first in stolen bases, second in hits and third in batting average.
- Made his first-career OPENING DAY start.
- Stole home and homered on June 10 at CWS, becoming the first Astro to do so in the same game since Jeff Bagwell on June 22, 1993 at LAD.
- Became the only player in Astros history to begin his career by posting 40+ doubles and 40+ stolen bases within his first 200 Major League games.
- Played for Navegantes del Magallanes in the Venezuelan Winter League during the 2012 offseason...hit .336 (48x143) with 10 doubles, 16 walks, eight steals and an .847 OPS (.406 OBP/.441 SLG) in 35 games with the club.

2011 SEASON:

- Had 200 hits combined between the Majors (61) and minors (139) in 578 combined at-bats.
- His 51 starts at second base ranked fifth all-time in Astros history by a rookie and were the most since Bill Doran in 1983 (151 starts).
- Named the Astros 2011 Minor League Player of the Year after leading the minors with a .389 (139x357) average between Double A Corpus Christi (.361 in 35g) and Class A Advanced Lancaster (.408 in 52g).
- Started at 2B for the World Team and went 2x3 with a double in the 2011 SiriusXM All-Star Futures Game.
- Selected to the Major League roster from Double A on July 19...made his MLB debut on July 20 in a start at second base...singled in his fifth career at-bat.
- His first career home run was a leadoff, inside-thepark homer on Aug. 20 vs. SF (Bumgarner), making him the first player to record his first career homer in that fashion since Hall of Famer Rich "Whitey"

- Ashburn did so on May 29, 1948.
- Also became the first Astro to hit an inside-the-park homer for his first Major League homer since LHP Butch Henry (May 8, 1992 at PIT), and the last Astro to lead off a game with an inside-the-parker since Bill Doran (April 22, 1987, vs. ATL) (Elias).
 - Tied the franchise record by hitting safely in each of his first seven Major League games (.423, 11x26), which was set by Russ Johnson in 1997 (.321, 9x28).
- Only two other players in Astros history collected 11-or-more hits in their first seven games in the Majors: Ken Caminiti in 1987 (11x27) and Orlando Miller in 1994 (11x23) (Elias).
 - Following the season, played for Magallanes in the Venezuelan Winter League and led the league in hits (82) while ranking third in batting average (.339).

MINOR LEAGUE CAREER:

- Named a South Atlantic League Midseason and Postseason All-Star in 2010...earned SAL Player of the Week honors for the week of June 7-13, 2010... named Lexington's Offensive Player of the Month for July of 2010.
- In 2009, was named Greeneville's Team MVP...was a 2009 Appalachian League Postseason All-Star... earned Greeneville's Player of the Month award for July of 2009.

ALTUVE, JOSE

FRONTOFF



2023 OPPONENTS

AND RECOR

- In 2008, his first year in America, hit .284 in 40
 games for Rookie Level Greeneville.
 - In 2007, led the VSL Astros in batting average (.343) and OBP (.429).

PERSONAL:

™ HOUSTON * ASTROS

• Jose and his wife Nina reside in Houston, TX, with their two daughters.

						JOSI	CA	RLC	os a	LTU	VE									
	Team	AVG	G	AB	R	Н	2B	3B	HR	RBI	ВВ	so	SB	cs		SLG	SF	SH	НВ	E
2007	VSL Astros (R)	.343	64	204	40	70	12	4	0	36	28	16	15	5	.429	.441	3	3	5	10
	Greeneville (R)	.284	40	141	26	40	9	3	2	21	8	26	8	2	.320	.433	1	2	0	11
2009		.324	45	179	45	58	20	2	3	18	26	16	21	4	.408	.508	1	2	0	8
	Tri-City (A)	.250	21	76	13	19	5	0	0	7	8	10	7	2	.337	.316	0	1	2	2
2010	Lexington (A)	.308	94	393	75	121	15	3	11	45	33	49	39	14	.364	.445	1	5	2	11
2011	Lancaster (A)	.276	31	116	18	32	5	2	4	22	9	17	3	4	.333	.457	0	1	1	2
2011	Lancaster (A) Corpus Christi (A	.408	52 35	213 144	38 21	87 52	13 9	7	5 5	34 25	19 7	26 14	19 5	5	.451 .388	.606 .569	3 1	3 1	0	5 3
	HOUSTON	.361 (A)	57	221	26	61	10	1	2	12	5	29	7	3	.297	.357	1	5	2	2
2012		.290	147	576	80	167	34	4	7	37	40	74	33	11	.340	.399	4	4	6	11
2012		.283	152	626	64	177	31	2	5	52	32	85	35	13	.316	.363	8	4	2	9
2014		.341	158	660	85	225	47	3	7	59	36	53	56	9	.377	.453	5	1	5	10
2015	HOUSTON	.313	154	638	86	200	40	4	15	66	33	67	38	13	.353	.459	6	3	9	5
2016	HOUSTON	.338	161	640	108	216	42	5	24	96	60	70	30	10	.396	.531	7	3	7	7
2017	HOUSTON	.346	153	590	112	204	39	4	24	81	58	84	32	6	.410	.547	4	1	9	10
2018	HOUSTON	.316	137	534	84	169	29	2	13	61	55	79	17	4	.386	.451	1	3	6	7
	Fresno (AAA)#	.333	1	3	0	1	0	0	0	0	0	1	0	0	.500	.333	0	0	1	0
2019	HOUSTON	.298	124	500	89	149	27	3	31	74	41	82	6	5	.353	.550	3	1	3	12
	Round Rock (AAA	190, 4)	5	21	3	4	0	1	0	0	2	7	0	0	.261	.286	0	0	0	0
2020		.219	48	192	32	42	9	0	5	18	17	39	2	3	.286	.344	0	0	1	4
2021	HOUSTON	.278	146	601	117	167	32	1	31	83	66	91	5	3	.350	.489	6	1	4	8
2022		.300	141	527	103	158	39	0	28	57	66	87	18	1	.387	.533	1	0	10	9
	Sugar Land (AAA		2	7	1	3	1_	0_	0	0	1	2	0	0	.500	.571	0	0	0	0
	OR LEAGUE TOTAL		390	1497	280	487	89 379	25 29	30 192	208 696	141 509	184 840	117 279	45 81	.385	.478	10 46	18 26	11 64	<u>52</u> 94
	OR LEAGUE TOTAL	.5 .307	15/8	6305	986	1935	3/9	29	192	696	509	840	2/9	81	.362	.468	46	26	64	94
# - Ne	hab assignment						WILD	CADE	DECC	חפר										
Year	Team	AVG	G	AB	R	н	2B	3B	HR	RBI	ВВ	so	SB	CS	OBP	SLG	SF	SH	НВ	Ε
	HOU/NYY	.250	1	4	0	1	0	0	0	1	0	1	1	0	.250	.250	0	0	0	0
	HOU/MIN	.000	2	7	0	0	0	0	0	1	2	0	0	0	.222	.000	0	0	0	1
	OTALS	.091	3	11	0	1	0	0	0	2	2	1	1	0	.231	.091	0	0	0	1
Voor	Team	AVG	G	АВ	R	DI'	VISION 2B	N SER 3B	IES RE Hr	CORD	BB	so	SB	cs	ОВР	SLG	SF	SH	НВ	Е
2015	HOU/KC	.136	5	22	2	3	0	0	0	1	1	2	0	1	.174	.136	0	0	0	0
2017		.533	4	15	5	8	0	0	3	4	4	2	0	Ö		1.133	0	0	0	0
2018	HOU/CLE	.286	3	14	4	4	1	0	1	2	0	2	0	0	.286	.571	0	0	0	0
2019	HOU/TB	.350	5	20	4	7	2	0	3	5	1	3	0	0	.381	.900	0	0	0	0
		.400	4	15	5	6	0	0	2	5	3	3	0	1	.526	.800	0	0	1	0
2021	HOU/CWS	.313	4	16	9	5	2	0	1	3	4	5	1	0	.476	.625	0	0	1	0
2022	HOU/SEA	.000	3	16	1	0	0	0	0	0	1	6	0	0	.059	.000	0	0	0	0
DS TO	OTALS	.280	28	118	30	32	5	0	10	20	14	23	1	2	.366	.576	0	0	2	0
						C110-	DIOL													
Van:	Toom	AVC	_	AP			IPION:						C.P.	cc	OPP	51.0	CF	CU	LID	
Year	Team	AVG	G	AB	R	Н	2B	3B	HR	RBI	BB	SO_	SB		OBP	SLG	SF	SH	HB	_ <u>E</u>
2017	HOU/NYY	.320	7	25	R 5	H	2B	3B	HR 2	RBI 4	BB 4	5	1	0	.414	.560	0	0	0	1
2017 2018	HOU/NYY HOU/BOS	.320 .250	7 5	25 20	R 5 4	8 5	2B 0 1	3 B 0 0	HR 2 0	RBI 4 2	BB 4 3	5 4	1	0	.414 .348	.560 .300	0	0	0	1
2017 2018 2019	HOU/NYY HOU/BOS HOU/NYY	.320 .250 .348	7 5 6	25 20 23	5 4 6	8 5 8	2B 0 1 1	0 0 0	#R 2 0 2	4 2 3	4 3 4	5 4 1	1 0 1	0 0	.414 .348 .444	.560 .300 .652	0 0	0	0 0 0	1 0 0
2017 2018 2019	HOU/NYY HOU/BOS HOU/NYY HOU/TB	.320 .250 .348 .462	7 5 6 7	25 20 23 26	5 4 6 6	8 5 8 12	0 1 1 2	3B 0 0 0	2 0 2 3	4 2 3 5	4 3 4 6	5 4 1 5	1 0 1 0	0 0 0 1	.414 .348 .444 .563	.560 .300 .652 .885	0 0 0	0 0 0	0 0 0	1 0 0 3
2017 2018 2019 2020 2021	HOU/NYY HOU/BOS HOU/NYY HOU/TB HOU/BOS	.320 .250 .348 .462 .125	7 5 6	25 20 23 26 24	5 4 6	8 5 8	2B 0 1 1	0 0 0	2 0 2 3 2	4 2 3	4 3 4	5 4 1	1 0 1 0	0 0	.414 .348 .444 .563 .214	.560 .300 .652 .885 .375	0 0 0 0	0	0 0 0 0	1 0 0 3 2
2017 2018 2019 2020 2021 2022	HOU/NYY HOU/BOS HOU/NYY HOU/TB	.320 .250 .348 .462 .125 .188	7 5 6 7 6	25 20 23 26	5 4 6 6	8 5 8 12 3	0 1 1 2	0 0 0 0 0	2 0 2 3	4 2 3 5 4	4 3 4 6 3	5 4 1 5 3	1 0 1 0	0 0 0 1	.414 .348 .444 .563	.560 .300 .652 .885	0 0 0	0 0 0 0	0 0 0	1 0 0 3
2017 2018 2019 2020 2021 2022	HOU/NYY HOU/BOS HOU/NYY HOU/TB HOU/BOS HOU/NYY	.320 .250 .348 .462 .125	7 5 6 7 6 4	25 20 23 26 24 16	5 4 6 6 6 2	H 8 5 8 12 3 3 3	2B 0 1 1 2 0 1	3B 0 0 0 0 0 0	HR 2 0 2 3 2 0 9	8BI 4 2 3 5 4 0	8B 4 3 4 6 3 2	5 4 1 5 3 5	1 0 1 0 0	0 0 0 1 0	.414 .348 .444 .563 .214 .278	.560 .300 .652 .885 .375 .250	0 0 0 0 1	0 0 0 0 0	0 0 0 0 0	1 0 0 3 2 1
2017 2018 2019 2020 2021 2022 LCS T	HOU/NYY HOU/BOS HOU/NYY HOU/TB HOU/BOS HOU/NYY	.320 .250 .348 .462 .125 .188	7 5 6 7 6 4 35	25 20 23 26 24 16 134	8 5 4 6 6 6 6 2 29	H 8 5 8 12 3 3 3	2B 0 1 1 2 0 1 5	3B 0 0 0 0 0 0 0	HR 2 0 2 3 2 0 9	RBI 4 2 3 5 4 0 18	8B 4 3 4 6 3 2 22	5 4 1 5 3 5 23	1 0 1 0 0 0	0 0 0 1 0 0	.414 .348 .444 .563 .214 .278	.560 .300 .652 .885 .375 .250	0 0 0 0 1 0	0 0 0 0 0 0	0 0 0 0 0 0	1 0 0 3 2 1 7
2017 2018 2019 2020 2021 2022 LCS T	HOU/NYY HOU/BOS HOU/NYY HOU/TB HOU/BOS HOU/NYY OTALS	.320 .250 .348 .462 .125 .188 .291	7 5 6 7 6 4 35	25 20 23 26 24 16 134	R 5 4 6 6 6 2 29	H 8 5 8 12 3 3 3 39	2B 0 1 1 2 0 1 5 VORLD 2B	3B 0 0 0 0 0 0 0 0 SERII 3B	HR 2 0 2 3 2 0 9 9 ES REC	RBI 4 2 3 5 4 0 18 CORD RBI	8B 4 3 4 6 3 2 22 BB	5 4 1 5 3 5 23	1 0 1 0 0 0 0	0 0 0 1 0 0	.414 .348 .444 .563 .214 .278 .389	.560 .300 .652 .885 .375 .250	0 0 0 0 1 0	0 0 0 0 0 0	0 0 0 0 0 0	1 0 0 3 2 1 7
2017 2018 2019 2020 2021 2022 LCS T	HOU/NYY HOU/BOS HOU/NYY HOU/TB HOU/BOS HOU/NYY OTALS Team HOU/LAD	.320 .250 .348 .462 .125 .188 .291 AVG	7 5 6 7 6 4 35	25 20 23 26 24 16 134 AB	R 5 4 6 6 6 2 29 R 4	8 5 8 12 3 3 3 39 W H	2B 0 1 1 2 0 1 5 VORLD 2B	3B 0 0 0 0 0 0 0 SERII 3B	HR 2 0 2 3 2 0 9 ES REC HR 2	RBI 4 2 3 5 4 0 18 CORD RBI 6	8B 4 3 4 6 3 2 22 BB	5 4 1 5 3 5 23 SO 7	1 0 1 0 0 0 2 SB	0 0 0 1 0 1 cs	.414 .348 .444 .563 .214 .278 .389 OBP	.560 .300 .652 .885 .375 .250 .530 SLG	0 0 0 0 1 0 1 SF	0 0 0 0 0 0 0 SH	0 0 0 0 0 0 0 0	1 0 0 3 2 1 7
2017 2018 2019 2020 2021 2022 LCS T Year 2017 2019	HOU/NYY HOU/BOS HOU/NYY HOU/TB HOU/BOS HOU/NYY O'TALS Team HOU/LAD HOU/WSH	.320 .250 .348 .462 .125 .188 .291 AVG .194 .303	7 5 6 7 6 4 35 G 7	25 20 23 26 24 16 134 AB 31 33	8 5 4 6 6 6 2 29 R 4 4	8 5 8 12 3 3 3 39 W H	2B 0 1 1 2 0 1 5 VORLD 2B 2 3	3B 0 0 0 0 0 0 0 SERII 3B 0 0	HR 2 0 2 3 2 0 9 ES REC HR 2 0	RBI 4 2 3 5 4 0 18 CORD RBI 6 1	8B 4 3 4 6 3 2 22 22 BB	5 4 1 5 3 5 23 SO 7 3	1 0 1 0 0 0 2 SB	0 0 0 1 0 0 1 cs	.414 .348 .444 .563 .214 .278 .389 OBP .219 .294	.560 .300 .652 .885 .375 .250 .530 .530	0 0 0 0 1 0 1 SF	0 0 0 0 0 0 0 SH	0 0 0 0 0 0 0 0	1 0 0 3 2 1 7
2017 2018 2019 2020 2021 2022 LCS T Year 2017 2019 2021	HOU/NYY HOU/NYS HOU/NYY HOU/TB HOU/BOS HOU/NYY OTALS Team HOU/LAD HOU/MSH HOU/ATL	.320 .250 .348 .462 .125 .188 .291 AVG .194 .303 .222	7 5 6 7 6 4 35 G 7 7	25 20 23 26 24 16 134 AB 31 33 27	8 5 4 6 6 6 6 2 29 R 4 4 4 6	H 8 5 8 12 3 3 3 39 W H 6 10 6	2B 0 1 1 2 0 1 5 VORLD 2B 2 3 1	3B 0 0 0 0 0 0 0 SERII 3B 0 0	9 ES REC HR 2 0 2 3 2 0 9	RBI 4 2 3 3 5 4 0 18 CORD RBI 6 1 2	8B 4 3 4 6 3 2 22 22 BB 1 0 1	5 4 1 5 3 5 23 SO 7 3 9	1 0 1 0 0 0 2 SB 1 1	0 0 0 1 0 0 1 cs	.414 .348 .444 .563 .214 .278 .389 OBP .219 .294 .250	.560 .300 .652 .885 .375 .250 .530 .530 .5452 .394 .481	0 0 0 0 1 0 1 SF 0	0 0 0 0 0 0 SH 0	0 0 0 0 0 0 0 0 0	1 0 0 3 2 1 7
2017 2018 2019 2020 2021 2022 LCS T Year 2017 2019 2021 2022	HOU/NYY HOU/BOS HOU/NYY HOU/TB HOU/BOS HOU/NYY O'TALS Team HOU/LAD HOU/WSH	.320 .250 .348 .462 .125 .188 .291 AVG .194 .303	7 5 6 7 6 4 35 G 7	25 20 23 26 24 16 134 AB 31 33	8 5 4 6 6 6 2 29 R 4 4	8 5 8 12 3 3 3 39 W H	2B 0 1 1 2 0 1 5 VORLD 2B 2 3	3B 0 0 0 0 0 0 0 SERII 3B 0 0	HR 2 0 2 3 2 0 9 ES REC HR 2 0	RBI 4 2 3 5 4 0 18 CORD RBI 6 1	8B 4 3 4 6 3 2 22 22 BB	5 4 1 5 3 5 23 SO 7 3	1 0 1 0 0 0 2 SB	0 0 0 1 0 0 1 cs 0 1 0	.414 .348 .444 .563 .214 .278 .389 OBP .219 .294	.560 .300 .652 .885 .375 .250 .530 .530	0 0 0 0 1 0 1 SF	0 0 0 0 0 0 0 SH	0 0 0 0 0 0 0 0	1 0 0 3 2 1 7

- On Injured List, July 29-Aug. 21, 2018 (right knee discomfort).
- On Injured List, May 11-June 19, 2019 (left hamstring strain).
- On Injured List, Sept. 4-15, 2020 (right knee sprain).
- On Injured List, April 14-26, 2021 (COVID-19).

○ HOUSTON * ASTROS

• On Injured List, April 20-May 2, 2022 (strained left hamstring).

ALTUVE GAME HIGHS

Hits:	
Home Runs:	
RBI:	6 July 24, 2016 vs. Los Angeles (AL)
Stolen Bases:	3 (3x) last, May 8, 2016 vs. Seattle
Longest Hitting Streak:	19 last, July 2-July 28, 2017
Career Grand Slams (6):	Aug. 17, 2014 at BOS (Joe Kelly)
	April 12, 2019 at SEA (Shawn Armstrong)
	July 14, 2019 at TEX (Kyle Bird)
	June 15, 2021 vs. TEX (Demarcus Evans)
	July 1, 2021 at CLE (J.C. Mejia)
	July 30, 2021 at SF (Jay Jackson)

	LEADO	FF HR	(1)		LEADO	FF HR	(2)		WALK	-OFF H	I R
No.	Date	Орр.	Pitcher	No.	Date	Орр.	Pitcher	No.	Date	Орр.	Pitcher
1	8/20/11	SF	Bumgarner	18	6/1/21	BOS	Richards	1	7/23/15	BOS	Breslow
2	5/22/12	CHC	T. Wood	19	6/6/21	@TOR	Matz	2	6/15/21	TEX	Evans
3	5/22/14	@SEA	Elias	20	6/16/21	TEX	Lyles	3	7/11/21	NYY	Green
4	7/27/14	MIA	Turner	21	7/20/21	CLE	McKenzie				
5	4/10/16	@MIL	Nelson	22	4/8/22	at LAA	Detmers				
6	4/17/16	DET	Sanchez	23	5/5/22	DET	Skubal				
7	4/27/16	@SEA	Iwakuma	24	5/13/22	at WSH	Gray				
8	5/1/16	@OAK	Hill	25	5/18/22	at BOS	Pivetta				
9	5/4/16	MIN	Hughes	26	5/22/22	TEX	Hearn				
10	5/5/16	SEA	Miley	27	6/6/22	SEA	Ray				
11	9/11/18	@DET	Zimmermann	28	6/26/22	at NYY	Cortes				
12	6/23/19	@NYY	Нарр	29	7/22/22	at SEA	Gonzales				
13	8/7/19	COL	Lambert	30	7/24/22	at SEA	Ray				
14	9/20/19	LAA	Barria	31	8/24/22	MIN	Bundy				
15	5/12/21	LAA	Heaney	32	9/19/22	at TB	Rasmussen				
16	5/19/21	@OAK	Montas	33	9/27/22	ARI	Davies				
17	5/26/21	LAD	Bauer								

ALTUVE CAREER FIELDING

YEAR	POSITION	PCT.	G	РО	Α	Е	TC	DP
2022	Second Base	.979	135	160	269	9	438	67
TOTALS	Second Base	.985	1531	2242	3784	93	6119	858
	Shortstop	.667	2	0	2	1	3	0

ALTUVE, JOSE

ASTROS FRONT OFFICE

75



YORDAN ALVAREZ

Born: 6/27/97 in Las Tunas, Cuba Opening Day Age: 25

Contract Status: Signed through 2028

Acquired: From Los Angeles (NL) in exchange for RHP Josh Fields on Aug. 1, 2016.

Resides: Land O' Lakes FL ML Service: 3.113

CAREER HIGHLIGHTS

- Towering left-handed hitter enters his fifth Major League season with Houston...in 368 career games in the Majors, spanning the 2019-22 seasons, has hit .296 (393x1328) with 90 doubles, 98 homers, 283 RBI and a .973 OPS (.384 OBP/.590 SLG).
- Is listed as an outfielder after starting a career high 56 games in left field in the 2022 regular season...in regular season action, has 104 career starts in left field and 250 as the Astros designated hitter.
- Had a huge 2022 season in which he finished third in the AL in MVP voting...was named the Astros MVP, was a 2022 All-Star Game selection and was named the AL Silver Slugger at DH.
- Followed up his 2022 regular season with a strong postseason...hit three go-ahead homers in the 6th inning or later in the postseason, all three coming with the Astros trailing...hit a walkoff homer in Game 1 of the ALDS and then a go-ahead homer in Game 2 of the ALDS, both against the vaunted Mariners bullpen...capped his postseason with a game-winning, go-ahead, three-run homer over the batters eye in center field in Game 6 of the World Series vs. PHI.
- Played his first full season as an Astro in 2021 and led the club in home runs (33) and RBI (104)...named a second-team All-MLB selection and was a Silver Slugger finalist at the DH position...named the 2021 ALCS MVP after hitting .522 (12x23) with a homer, six RBI and a 1.408 OPS during the series...his .522 avg. in the series was the sixth-highest in a single postseason series in MLB history (min. 25 PA).
- In his rookie season of 2019, was named the 2019 American League Jackie Robinson Rookie of the Year...became the third player in Astros history to win the award, joining first baseman Jeff Bagwell, who won the National League award in 1991, and shortstop Carlos Correa, who won the American League award in 2015...established a new Major League record for OPS by a rookie in a single season, with his 1.067 mark (min. 350 PA)...bested the previous record of 1.058 that was set by Shoeless Joe Jackson in 1911.
- Hit three homers with seven RBI on Aug. 10, 2019 at BAL, becoming the youngest player in MLB history (2 years, 44 days old) with three homers and seven RBI in a game, surpassing Pat Seerey (July 13, 1945 at 22 years, 118 days old).

NOTES

- After defecting from Cuba in 2016. Alvarez's journey took him first to the Dominican Republic, then to Haiti, where would eventually establish residency.
- While working to establish residency. Alvarez crossed paths with fellow Cuban Yuli Gurriel, who was also working to establish residency...Alvarez grew up idolizing Gurriel, who was a star in the Cuban league during Alvarez's childhood...the two would later become teammates and friends, sharing the same clubhouse with each other for Alvarez's first four professional seasons (2019-22).
- After establishing residency in Haiti, Alvarez signed his first professional contract with the Dodgers and their scouts Ismael Cruz and Mike Toscar.
- Spent less than two months in the Dodgers organization and did not play in a professional game with them before being acquired by Houston in exchange for reliever Josh Fields...Fields posted a 2.61 ERA in three seasons with Los Angeles while Alvarez blossomed into one of the top prospects in baseball before debuting in 2019...the Astros scouts credited with the identification of Alvarez as an amateur include Charlie Gonzalez and Oz Ocampo.
- Went six years, from the moment he defected from Cuba, until August of 2022, without seeing his father (Agustín Alvarez), mother (Mailyn Cadogan Reves) and little brother (Yonder), who's turning 16 in 2023... with the help of Astros Owner & Chairman Jim Crane. who worked with an immigration lawyer, the three secured visitor visas to eventually make it to the United States...the next step for the family is to apply for residency, with their goal being a permanent move to Florida, where Yordan makes his offseason home... despite being apart for six years. Yordan still talked to his parents daily by phone.
- Has had several eve-opening moments in his career. with perhaps the top regular season moment coming on Sept. 9, 2019, when he became the first Astro to hit a homer into the third deck at Minute Maid Park (off A's RHP Paul Blackburn)...that shot landed in section 337, row 1, seat 18, a seat location that no longer exists after the addition of the Michelob Ultra View Deck.
- Played his first four seasons (2019-22) under his rookie contract...signed a six-year contract extension with the Astros on June 6, 2022, which will keep Alvarez in an Astros uniform through 2028.

 Played in the SiriusXM All-Star Futures Game in 2017 and 2018...was a Midwest League Midseason All-Star in 2017.

2022 SEASON:

HOUSTON*ASTROS

 Had a huge 2022 season in which he finished third in the AL in MVP voting...was named the Astros MVP, was a 2022 ALL-STAR Game selection and was named the AL Silver Slugger at DH.

COLDE

- Finished the season batting .306 (144x470) with a career-high 37 home runs, 97 RBI and a 1.019 OPS (.406 OBP. / .613 SLG.)
- In the AL, ranked second in hard-hit percent (59.8), second in OBP (.406), second in SLG (.613), second in OPS, third in home runs, fourth in batting average, fourth in runs (95), tied for fourth in walks (78) and tied for fifth in RBI.
- Split his time between DH (77 starts) and left field (career-high 56 starts)...had seven outfield assists, which ranked tied for second in the AL among LFs.
- Made his second career OPENING DAY roster.
- Had two IL stints this season...missed three games due to health & safety protocols from April 15-18...also missed seven games due to right hand inflammation from July 10-21.
- Named AL Player of Week for the week of May 30-June 5...hit .565 (13x23) with a double, a triple, four homers, eight RBI and a 1.847 OPS in the week.
- Signed a six-year contract extension with the Astros on June 6 covering the 2023-28 seasons.
- Named AL Player of the Month in June, when he led the AL in batting average (.418), OBP. (.510), SLG. (.835) and OPS (1.346) for the month.
- Had a three-homer game on Sept. 16 vs. OAK...was his second career three-homer game (also, Aug. 10, 2019 at BAL)...became third player in Astros history to have multiple three-homer games, joining Glenn Davis (2x) and Jeff Bagwell (3x).

- Was named AL Player of the Week for Sept. 12-18
 after he hit .520 (13x25) with five home runs, 10 RBI,
 four doubles, 10 runs, and a 1.836 OPS (.556 OBP /
 1.280 SLG) in six games that week.
- In the POSTSEASON, he batted .192 (10x52) with three doubles, three home runs, 14 RBI and a .735 OPS (.311 OBP/.423 SLG).
- All three of his postseason homers were go-ahead homers in the 6th inning or later, with all coming while the Astros trailed...became the first player in MLB history to have three such homers in a career... also tied IF Troy Glaus ('02) for the most go-ahead postseason HR in the 6th inning or later in a single postseason (3)...is one of three players in Astros history with two or more three-run homers in a single postseason, along with IF Ken Caminiti ('99) and OF Kyle Tucker ('21).
- In Game 1 of the ALDS, hit a walk-off three-run home run to complete Astros four-run comeback... was the 1st walk-off HR in MLB postseason history by a team trailing by multiple runs...was the second walk-off HR in MLB history with a team down to its final out, other was OF Kirk Gibson in Game 1 of the 1988 WS.
- Capped his postseason with a game-wining goahead three run homer over the batters eye in center field in Game 6 of the World Series vs. PHI... the homer traveled 450 feet, which is the secondlongest WS HR of the Statcast era (since '15).
- Has six homers and 26 RBI in his postseason career...ranks second in MLB postseason RBI by a Cuban-born player, trailing only 1B Yuli Gurriel (39).

2021 SEASON:

- Played his first full season as an Astro and led the club in home runs (33) and RBI (104)...named a second-team All-MLB selection and was a Silver Slugger finalist at the DH position.
- Finished the season batting .277 (149x537) with a .877 OPS (.531 SLG / .346 OBP)...in the AL, ranked eighth in RBI (104), ninth in OPS (.877) and 10th in SLG (.531).
- Started a career-high 39 games in left field...batted .349 (51x146) with 15 HR with 36 RBI and a 1.161 OPS in 41 games as an outfielder.
- Made his first career OPENING DAY roster, going 1x3 with three RBI as the Astros DH.
- Reached 101 RBI on the season at 24 years and 87 days old...became the second youngest player in Astros history to reach 100 RBI in a season, behind only César Cedeño, who reached the mark at 23 years, 216 days in 1974.
- Reached the 30-homer mark on Sept. 13 at TEX at 24 years and 78 days old, becoming the youngest Astros player to reach 30 homers in a season.

- In the **POSTSEASON**, he batted .315 (17x54) with 13 runs, four doubles, two triples, two home runs, nine RBI and a 1.023 OPS.
- Was named the 2021 ALCS MVP...hit .522 (12x23) with a homer and six RBI and a 1.408 OPS during the ALCS...became the fourth Cuban-born postseason MVP in MLB history, joining OF Randy Arozarena in the 2020 ALCS, RHP Orlando Hernández in the 1999 ALCS and RHP Liván Hernández in the 1997 NLCS.
- His .522 avg. in the series is the sixth-highest in a single postseason series in MLB history (min. 25 PA).
- Went 4x4 in Game 6 of the ALCS, becoming the fifth Astros player with a four-hit game in a potential series-clinching game in postseason history, also Yuli Gurriel in Game 3 of the 2017 ALDS, Carlos Correa in Game 4 of the 2015 ALDS, Carlos Beltrán in Game 5 of the 2004 NLDS and Terry Puhl in Game 5 of the 1980 NLCS.
- Also had two triples in the postseason, becoming the only player in Astros franchise history to record multiple triples in a single postseason.

OACHING STAFF

FRONTOFF











PARK

2020 SEASON

HOUSTON * ASTROS

- Played in just two Major League games, going 2x8 with a homer and four RBI.
- Had his season delayed due to a positive COVID-19 test...began the year on the Injured List.
- Activated on Aug. 14 vs. SEA and homered in his first PA, a three-run shot into the Crawford Boxes... went back-to-back with Yuli Gurriel.
- Was placed on the Injured List on Aug. 18 with right knee discomfort.
- Underwent arthroscopic surgery on both of his knees on Aug. 26...a slight tear of the patellar tendon was repaired in his right knee, while his left knee received a routine cleanup...missed the remainder of the season.

2019 SEASON:

- 21-year-old was named the 2019 AL Jackie Robinson Rookie of the Year, the Sporting News AL Rookie of the Year and was the MLBPA Players Choice Award recipient for the AL Most Outstanding Rookie...also named to the Second-Team All-MLB squad.
- Established an MLB record for OPS by a rookie in a single season (1.067 mark) (min. 350PA)...surpassed Shoeless Joe Jackson's record of 1.058 set in 1911.
- Set a club rookie record for HR in a single season (27), topping Carlos Correa's record of 22 set during his 2015 rookie season...also set club rookie records for OPS (1.067), OBP (.412) and SLG (.655) (min. 350PA).
- Ranked among the top-10 AL hitters in multiple categories from the date of his MLB debut (June 9) through the end of the regular season: RBI (2nd, 78), OBP (3rd, .412), SLG (3rd, .655), OPS (4th, 1.067), extra-base hits (5th, 53), homers (T-6th, 27), doubles (T-7th, 26), batting average (9th, .313).
- Led all AL rookies in extra-base hits (53), OPS (1.067), OBP (.412) and SLG (.655) (min. 350PA).
- Was named the AL Rookie of the Month in June, July and August...became the first player in franchise history to win three consecutive Rookie of the Month awards, and the first MLB player to do so since Aaron Judge from April-June of 2017.
- Set a Major League record for RBI in a player's first 45 career games with 51, surpassing Ted Williams' record of 47 set in 1939...also set a record for RBI within a player's first 30 games (35 RBI), surpassing Albert Pujols (34 in 2001).
- Set Astros records for most homers within a player's first 12 games (7 HR), 11 games (6), 10 games (5), five games (4), four games (3) and two games (2).
- His 1.067 OPS was the sixth-best by a player 22 years old or younger in MLB's modern era (since 1900).
- Batted .344 (32x93) with 13 doubles, six homers, 50 RBI and a 1.105 OPS (.427 OBP/.677 SLG) with runners in scoring position.
- Led all left-handed hitters in OPS vs. left-handed pitchers (1.038)...the only left-handed hitting rookie in MLB history to post a higher mark was David Justice in 1990 (1.099).
- Selected to the Major League roster on June 9... made his MLB debut vs. BAL that day, starting at DH.
- Homered in his first Major League game off RHP Dylan Bundy, becoming the seventh player in franchise history to homer in his MLB debut (last, Derek Fisher on June 14, 2017 vs. TEX)...hit a 1-0 changeup to center field in what was his second plate appearance.

- At 21 years, 347 days old, became the youngest player in club history to make a start at DH.
- Homered in his second-career game on June 11 vs. MIL, becoming the first player in Astros history to homer in each of his first two MLB games...became the 23rd player in MLB history to do this, most recently accomplished by Francisco Arcia for the Angels in July 2018.
- Became the first player in Astros history to score a run in each of his first five Major League games.
- His four homers tied the second-most home runs in MLB history over a player's first five games with Yasiel Puig (2013) and Mike Jacobs (2005), behind only Trevor Story's six homers in 2016.
- His eight runs scored over his first five MLB games tied the second-most in MLB history with Jay Bruce (2008), behind only Jim Gilliam's nine runs in his first five games in 1953.
- Became the first player in MLB history to post six homers and 14 RBI over his first 11 Major League games (since RBI first became an official stat in 1920)...was also the first to reach seven homers and 16 RBI over his first 12 games.
- Tied a Major League record for homers over a player's first 12 games (7) with Trey Mancini (2016-17), Trevor Story (2016) and Dino Restelli (1941).
- Named the AL Rookie of the Month for June after leading AL rookies in RBI (21), OPS (1.139), OBP (.406) and SLG (.733) in 16 games in June.
- Notched his first-career multi-HR game on July 12 at TEX...became the youngest Astro with a multi-HR game since Carlos Correa on April 6, 2016 at NYY.
- Set a MLB record for RBI over a player's first 30 games (35 RBI), topping Albert Pujols' record of 34 in 2001.
- Hit a 474-foot homer on July 20 vs. TEX, the longest homer by an Astro in the Statcast era (since 2015).
- Named the AL Rookie of the Month for July, his second-consecutive Rookie of the Month award... during the month, hit .333 with seven doubles, five homers, 15 RBI and a 1.045 OPS, leading all AL rookies in batting average, OBP, OPS, SLG and XBH.
- Became the first player in MLB history to record an extra-base hit in 24 of his first 42 games.
- Set a Major League record for RBI in a player's first 45 career games with 51, surpassing Ted Williams' record of 47 set in 1939.
- Hit three homers with seven RBI on Aug. 10 at BAL, marking the 14th three-homer game in club history (13th in the regular season) and the first since Carlos Lee's three-homer game on April 13, 2007 at PHI.

- Became the youngest player in MLB history (2 years, 44 days old) with three homers and seven RBI in a game, surpassing Pat Seerey (July 13, 1945 at 22 years, 118 days old).
- Became the seventh-youngest player in MLB history with a three-homer game.
- Brew a career high four walks on Aug. 20 vs. DET...at 22 years, 54 days old became the youngest player to walk four times in a game since Barry Bonds (22 years, 37 days) on Aug. 30, 1986 at HOU (STATS Inc.).
- Posted his fourth-career multi-homer game on Aug. 27 vs. TB...joined Cody Bellinger (6g) as the only players in MLB history to record at least four multihomer games over their first 60 games in the Majors.
- Was named the AL Rookie of the Month for August, his third-straight monthly award...hit .309 (30x97) in 27 games in August while leading AL rookies in HR (9), RBI (26), SLG (.670), OBP (.425) and OPS (1.095).
- Became the first rookie to win three consecutive Rookie of the Month Awards since Aaron Judge in 2017 (April, May, June).
- His nine homers marked the second-most by an Astros rookie in a single month behind George Springer's 10 homers in May 2014.
- On Sept. 8 vs. SEA, became the first player in Astros history with at least three doubles and six RBI in a single game...became the youngest player in MLB history with three doubles and six RBI in a single game (22 years, 73 days)...broke the record held by Jimmy O'Connell of the New York Giants on (22 years, 110 days on June 1, 1923).
- Hit two solo homers over the first 2.0 innings on Sept. 9 vs. OAK, setting a new single-season club record for home runs by a rookie (24), surpassing Carlos Correa's 2015 record of 22.
- POSTSEASON: Batted .241 (14x58) with one homer and three RBI in 18 postseason games.

- ALDS VS. TB: Smacked three doubles over the first four games of the ALDS against the Rays, marking the most doubles by an Astros player within his first four career postseason games all-time.
- Became the third-youngest player in Astros history to start a postseason game (22 years 99 days) behind only Carlos Correa (21 in 2015) and Richard Hidalgo (22 years, 94 days in 1997).
- Became the third-youngest player in MLB history to start a postseason game at DH, behind only Claudell Washington (21 in 1975) for Oakland and Jamie Quirk (21 in 1976) for Kansas City.
- WORLD SERIES VS. WSH: Went 3x3 with a two-run homer in Game 5 of the World Series, becoming the youngest Cuban-born player to homer in the World Series, surpassing Jose Canseco.
- Became the fourth-youngest AL player to homer in a World Series game behind Mickey Mantle, Jimmie Foxx and Tony Kubek.
- Became the youngest player in Astros history record a hit in a World Series game.
- Became the 40th rookie in MLB history to homer in the World Series.
- Began the season at Triple A Round Rock and hit .343 (73x213) with 50 runs scored, 16 doubles, 23 home runs, 71 RBI and a 1.184 OPS (.443 OBP/.742 SLG) in 56 games.
- Was leading the minors in homers (23), RBI (71), extra-base hits (39) and total bases (158) prior to making his Major League debut.
- Received Triple A Pacific Coast League Player of the Month honors and Astros Minor League Player of the Month recognition for April...led the PCL in homers and slugging percentage in April.

MINOR LEAGUES:

- Was an MiLB.com Organization All-Star and was selected to the SiriusXM All-Star Futures Game for the second-straight season in 2018.
- · Went 1x3 with a walk in the 2018 Futures Game.
- Was a 2017 Class A Midwest League All-Star.
- Was selected to the 2017 SiriusXM All-Star Futures Game in 2017.
- Debuted in pro baseball in 2016 for the Dominican Summer League Astros, batting .341 with a .974 OPS in 16 games.

PERSONAL:

 Yordan and his wife Monica reside in Land O' Lakes, FL, with their daughter, Mia, and their son, Jordan.

					YC)RD/	AN F	RUBI	EN /	ALV/	ARE:	Z								
Year	Team	AVG	G	AB	R	Н	2B	3B	HR	RBI	ВВ	so	SB	cs	ОВР	SLG	SF	SH	НВ	Е
2016	DSL Astros Orange (R	.341	16	44	7	15	2	1	1	4	12	7	2	1	.474	.500	1	0	0	0
2017	Quad Cities (A)	.360	32	111	26	40	6	0	9	33	23	36	2	0	.468	.658	3	0	2	1
	Buies Creek (A)	.277	58	224	19	62	- 11	3	3	36	19	41	6	1	.329	.393	7	0	2	0
2018	Corpus Christi (AA)	.325	43	169	39	55	13	0	12	46	19	45	5	2	.389	.615	2	0	0	2
	Fresno (AAA)	.259	45	166	24	43	8	0	8	28	23	47	1	0	.349	.452	0	0	0	0
2019	Round Rock (AAA)	.343	56	213	50	73	16	0	23	71	38	50	2	1	.443	.742	1	0	1	2
	HOUSTON	.313	87	313	58	98	26	0	27	78	52	94	0	0	.412	.655	2	0	2	1
2020	HOUSTON	.250	2	8	2	2	0	0	1	4	0	1	0	0	.333	.625	0	0	1	0
2021	HOUSTON	.277	144	537	92	149	35	1	33	104	50	145	1	0	.346	.531	3	0	8	1
2022	HOUSTON	.306	135	470	95	144	29	2	37	97	78	106	1	_1	.406	.613	7	0	6	2
MINO	OR LEAGUE TOTALS	3.311	250	927	165	288	56	4	56	218	134	226	18	5	.395	.561	14	0	5	5_
MAJ	OR LEAGUE TOTALS	5.296	368	1328	247	393	90	3	98	283	180	346	2	1	.384	.590	12	0	17	4

				A	LVA	REZ	IN	THE	PO	STS	EAS	ON								
H:	CEMENT	LHE DIM		LAST	ROS 1	DI	VISIO	N SER	IES RE	ECORE	, 🕚	JII W	y 15 T	HEF	EAD	000	THE			
Year	Team	AVG	G	AB	R	Н	2B	3B	HR	RBI	BB	SO	SB	CS	OBP	SLG	SF	SH	НВ	E
2019	HOU/TB	.316	5	19	2	6	3	0	0	1	1	7	0	0	.350	.474	0	0	0	0
2021	HOU/CWS	.273	4	11	4	3	1	0	1	3	6	6	0	0	.529	.636	0	0	0	0
2022	HOU/SEA	.267	3	15	3	4	1_	0	2	7	1_	2	0	0	.353	.733	0	0	1_	0
WCT	OTALS	.289	12	45	9	13	5	0	3	11	8	15	0	0	.407	.600	0	0	1	0
						CHAN	IPION	SHIP	SERIE	S REC	ORD									
Year	Team	AVG	G	AB	R	Н	2B	3B	HR	RBI	BB	SO	SB	CS	OBP	SLG	SF	SH	НВ	E
2019	HOU/NYY	.045	6	22	1	1	0	0	0	0	2	12	0	0	.125	.045	0	0	0	0
2021	HOU/BOS	.522	6	23	7	12	3	1	1	6	2	5	0	0	.538	.870	1	0	0	0
2022	HOU/NYY	.214	4	14	2	3	1_	0	0	1_	3	6	0	0	.389	.286	0	0	1_	0
LCST	OTALS	.271	16	59	10	16	4	1	1	7	7	23	0	0	.353	.424	1	0	1	0
						W	ORLE) SERI	ES RE	CORD										
Year	Team	AVG	G	AB	R	Н	2B	3B	HR	RBI	BB	SO	SB	CS	OBP	SLG	SF	SH	НВ	E
2019	HOU/WSH	.412	7	17	2	7	0	0	1	2	4	2	0	0	.524	.588	0	0	0	0
2021	HOU/ATL	.100	6	20	2	2	0	1	0	0	5	6	0	0	.308	.200	0	0	1	0
2022	HOU/PHI	.130	6	23	4	3	1	0	1	6	2	8	0	0	.231	.304	0	0	1	0
WS TO	OTALS	.200	19	60	8	12	1	1	2	8	11	16	0	0	.342	.350	0	0	2	0

ALVAREZ CAREER TRANSACTIONS

- Signed by the Dodgers as a non-drafted free agent on June 15, 2016.
- Acquired by the Astros from the Dodgers in exchange for RHP Josh Fields on Aug. 1, 2016.
- On Injured List, July 12-Aug. 14, 2020 (COVID-19).

○ HOUSTON * ASTROS


- On Injured List, Aug. 16-Nov. 2, 2020 (right knee discomfort).
- On Injured List, April 14-20, 2021 (health & safety protocols).
- On Injured List, April 28-30, 2021 (health & safety protocols).
- On Injured List, April 15-18, 2022 (health & safety protocols).
 On Injured List, July 10-21, 2022 (right hand inflammation).

ALVAREZ GAME HIGHS

Hits:	
	3 (2x) last, Sept. 16, 2022 vs. Oakland
RBI:	7 Aug. 10, 2019 at Baltimore
Stolen Bases:	1 (2x) last, July 25, 2022 at Oakland
Longest Hitting Streak:	10 Sept. 9-21, 2022
Career Grand Slams (2):	Aug. 10, 2019 at Baltimore (Tayler Scott)
	lune 24, 2021 at Detroit (Bryan Garcia)

LEADOFF HR	WALK-OFF HR	
No. Date Opp. Pitcher	No. Date Opp. Pitcher 1 9/14/19 at KC Speier	No. Date Opp. Pitcher 1 7/4/22 KC Barlow

ALVAREZ CAREER FIELDING								
YEAR	POSITION	PCT.	G	PO	A	E	TC	DP
2022	Outfield	.977	56	79	7	2	88	11
TOTALS	Outfield	.974	107	137	11	4	152	1



RYLAN BANNON

R/R

5'8

180

SCOUTING + PLAYER DEVELOPMENT

Born: 4/22/96 in Joliet, IL

Opening Day Age: 26

Contract Status: Signed through 2023

Acquired: Claimed off waivers from Chicago (NL) on Dec. 2, 2022.

Resides: Joliet, IL ML Service: 0.028

CAREER HIGHLIGHTS

- Right-handed hitting infielder is entering his first season in the Astros minor league system...made his MLB debut in 2022, appearing in five games with the Orioles (4g) and Braves (1g).
- Has a highly decorated minor league career, in which he's hit .253 (432x1706) with 92 doubles, 11 triples, 72 homers, 276 RBI, 36 stolen bases and an .805 OPS...has played exclusively third base and second base in his minor league career.
- Made his MLB debut on May 12, 2022, at STL, singling in his first Major League at-bat (off LHP Steven Matz).
- Was named an ALL-STAR in each of his first three minor league seasons...was a 2017 MiLB. com Organizational All-Star, while playing in the Dodgers system...followed that up by being named the California League's Most Valuable Player and Rookie of the Year in 2018...was also named a California League Mid-Season and Postseason All-Star despite being traded midseason to the Orioles...in 2019, was named an Eastern League Mid-Season All-Star and an MiLB.com Organization All-Star.

2022 SEASON:

- Began his season at Triple A Norfolk, where he hit .229 (63x275) with 14 doubles, 11 homers and 58 RBI in 78 games.
- Recalled to the Majors for his first Major League action on May 12 and made his MLB debut that day at STL...singled in his first Major League at-bat (off LHP Steven Matz)...would appear in a total of four games with the Orioles across two Major League
- Acquired off waivers by the Dodgers on Aug. 8 and DFA'd four days later...acquired by the Braves off waivers on Aug. 16 and stayed in Atlanta's system for the remainder of the regular season.

NOTES

- Was born and raised and still currently resides in Joliet, IL, which is a southwestern suburb of Chicago... attended Joliet Catholic HS, where he earned three varsity letters as a second baseman...compiled a career batting average of .384...as a junior, helped Joliet Catholic to a state championship in 2013, leading the championship game off with a double.
- Went undrafted out of high school and went on to attend Xavier University (OH)...named the 2017 BIG EAST Player of the Year as a junior and was an All-BIG EAST First Team (unanimous) selection that season... hit .339 (75x221) with 14 doubles. 15 homers. 50 RBI and 17 steals in his junior year...as a sophomore in 2016, he was also an All-BIG EAST First Team selection
- Drafted by the Dodgers in the eighth round of the 2017 draft...signed by Dodgers scout Marty Lamb.
- Spent just over a year in the Dodgers system before being traded to Baltimore as part of their return for SS Manny Machado...since then, Bannon has been claimed off waivers four times, all in 2022,
- Claimed off waivers by the Astros on Dec. 2, 2022... officially came to Houston on a waiver claim from the Cubs. who only rostered Bannon for two weeks before designating him for assignment.
- Accrued 28 days of service in 2022, while playing for the Orioles and Braves...is currently signed by Houston to a one-year deal for the 2023 season.
- Played in one Major League game for the Braves (0x1), spending most of his time at Triple A Gwinnett...hit .328 (22x67) with the Braves top affiliate.
- DFA'd by the Braves on Nov. 12 and claimed by the Cubs on Nov. 18...claimed again off waivers by the Astros on Dec. 2.

MINOR LEAGUE CAREER:

- Spent the majority of the 2021 season with Triple A Norfolk, appearing in 84 games and hitting 15 home runs...named the Triple A East Player of the Week for the week of Aug. 9-15...homered in threestraight games, including two multi-homer games, from Aug. 11-13, and homered 10 times in 10 games from Aug. 11-24...drove in a career-high six runs on Aug. 19 at Charlotte.
- Participated in the Orioles Alternate Training Site at Double-A Bowie in 2020, as well as the Fall Instructional League camp at the Ed Smith Stadium complex in Sarasota, Fla...prior to the COVID shutdown, participated in his first Major League Spring Training camp...hit .333 (4x12) with a home run, six runs scored, and three RBI in 11 Spring Training games.

- Named a 2019 Eastern League Mid-Season All-Star and a MiLB.com Organization All-Star...split the season between Double A Bowie and Triple A Norfolk, hitting a combined .266 (125x470) with 11 home runs, 63 runs scored, and 59 RBI...his 99 hits with Double-A Bowie at the time of his promotion were tied for the team lead with INF Mason McCoy...led the International League in doubles (10) after joining Norfolk...hit safely in 16 of his 20 games after joining the Tides, batting .317 (26x82) in this stretch...following the season, played for the Surprise Saguaros of the Arizona Fall League.
- Named the 2018 California League Most Valuable Player and Rookie of the Year...named a California League Mid-Season and Postseason All-Star...twice named California League Player of the Week: on June 3 (.458, 11x24, 4 HR, 6 R, and 8 RBI) and on June 24 (.643, 9x14, 2 HR, 4 R, 9 RBI)...led the California League in OBP (.402) and slugging (.559)...acquired by the Orioles, along with OF Yusniel Diaz, RHP Dean Kremer, RHP Zach Pop, and INF Breyvic Valera from the Los Angeles Dodgers in exchange for INF Manny Machado on July 18...assigned to Double A Bowie and played in 32 games for the Baysox.
- Named a 2017 MiLB.com Organization All-Star...
 named a Baseball America Rookie League All-Star...spent the entire season with Rookie League Ogden, hitting .336 (50x149) with eight doubles, 10 home runs, 39 runs scored, and 30 RBI...finished second on Ogden in home runs and third in runs scored...connected on his first professional home run on June 28 vs. Orem.

	RYLAN THOMAS BANNON																			
Year	Team	AVG	G	AB	R	Н	2B	3B	HR	RBI	ВВ	SO	SB	CS	OBP	SLG	SF	SH	НВ	Е
2017	Ogden (R)	.336	40	149	39	50	8	0	10	30	19	29	5	0	.425	.591	1	1	5	6
2018	Rancho Cucamon	iga (A).2	9689	338	58	100	17	6	20	61	59	103	4	4	.402	.559	3	0	3	17
	Bowie (AA)	.204	32	98	16	20	6	0	2	11	22	24	0	0	.344	.327	2	0	0	6
2019	Bowie (AA)	.255	110	388	45	99	22	4	8	42	47	72	8	4	.345	.394	1	1	7	15
	Norfolk (AAA)	.317	20	82	18	26	10	0	3	17	3	14	0	1	.344	.549	3	0	2	5
2020				-	Did no	ot play;	Cance	llation	of mir	nor lea	gue se	ason								
2021	Norfolk (AAA)	.176	84	289	43	51	11	0	15	36	47	71	9	1	.297	.370	1	0	3	9
	Aberdeen (A)	.050	6	20	3	1	0	0	1	2	3	10	0	0	.174	.200	0	0	0	0
2022	Norfolk (AAA)	.229	78	275	45	63	14	1	11	58	45	87	6	1	.347	.407	1	0	5	17
	BALTIMORE	.143	4	14	0	2	0	0	0	0	0	5	0	0	.200	.143	0	0	1	0
	Gwinnett (AAA)	.328	21	67	12	22	4	0	2	19	14	13	4	0	.447	.478	2	0	2	6
	ATLANTA	.000	1	0	0	0	0	0	0	0	0	0	0	0	.000	.000	0	0	0	0
MINC	R LEAGUE TOTAL	5 .253	480	1706	279	432	92	11	72	276	259	423	36	11	.358	.447	14	2	27	81
MAJO	OR LEAGUE TOTAL	S .143	5	14	0	2	0	0	0	0	0	5	0	0	.200	.143	0	0	1	0

BANNON CAREER TRANSACTIONS

- Selected by Los Angeles (NL) in the eighth round of the June 2017 draft.
- Acquired by Baltimore from Los Angeles (NL) along with OF Yusniel Diaz, RHP Dean Kremer, RHP Zach Pop, and IF Breyvic Valera in exchange for IF Manny Machado on July 18, 2018
- Claimed off waivers by Los Angeles (NL) on Aug. 8, 2022.
- Claimed off waivers by Atlanta on Aug. 16, 2022.
- Claimed off waivers by Chicago (NL) on Nov. 18, 2022.
- Claimed off waivers by Houston on Dec. 2, 2022.

$\mathbf{R}\mathbf{M}$	NUN	GAM	ᄄᄖ	IGH6
DAIN	MOIN	UHIV		UTIO

Hits:	. 1 (2x) last, May 13, 2022 at Detroit
Home Runs:	none
RBI:	none
Stolen Bases:	none
Longest Hitting Streak:	2 May 12-13, 2022
Career Grand Slams:	none

BANNON CAREER FIELDING													
YEAR	POSITION	PCT.	G	PO	Α	E	TC	DP					
2022	Second base		1	0	0	0	0	0					
	Third base	1.000	3	3	11	0	14	1					

LUKE BERRYHILL

78 C

R/R 6'1 227

Born: 5/28/1998 in Atlanta, GA

Opening Day Age: 24

Contract Status: Signed through 2023

Acquired: From Cincinnati in exchange for LHP Cionel Perez on Jan. 23, 2021.

Resides: Canton, GA
ML Service: 0.000

CAREER HIGHLIGHTS

- Catcher enters his fifth year of professional baseball and his third in the Astros organization...he has recorded a .270 batting average (170x629) with 40 doubles, 28 home runs, and a .858 OPS (.467 SLG/.391 OBP) in 180 career minor league games.
- Was named the Astros Minor League Player of the Year for the 2021 season...during that season, he batted .295 (72x244) with 47 runs, 20 doubles, 15 home runs, 54 RBI and a .974 OPS (.561 SLG/.413 OBP) in 73 games.

MINOR LEAGUE CAREER:

- In 2022, he appeared in 99 games between the FCL Astros and Double A Corpus Christi...he recorded a .256 batting average (92x360) with 69 runs, 19 doubles, 12 home runs, 60 RBI and a .788 OPS.
- In 2021, he was named the Astros Minor League Player of the Year...he split time between Low A Fayetteville (35g), High A Asheville (29g), and Double A Corpus Christi (9g), he batted .295 (72x244) with 47 runs, 20 doubles, 15 home runs, 54 RBI and a .974 OPS (.561 SLG./.413 OBP.) in 73 games.
- Did not appear in a game in 2020 due to the pandemic-shortened season.

NOTES

- Like a true native of Georgia, Luke plays the guitar and sings country music...he's used this talent to perform the National Anthem on numerous occasions prior to his minor league games.
- Went north in college, attending the University of South Carolina...as a junior, he started in all 56 of his games, hitting ..271 with a team-high 15 doubles, 12 home runs and 49 RBI.
- Selected by the Reds in the 13th round of the 2019 draft..signed by Reds scout Charles Aliano.
- Received his first-career invitation to Major League Spring Training camp in 2023...is signed to a minor league contract for the 2023 season.
- After being selected in 2019 First Year Player MLB Draft by the Cincinnati Reds, he appeared in 8 games with Rookie Level Greenville...he posted a .240 (6x25) with five runs, one double, one home run and a .744 OPS.

LUCAS DEAN BERRYHILL

Year	Team	AVG	G	AB	R	н	2B	3B	HR	RBI	ВВ	so	SB	cs	ОВР	SLG	SF	SH	НВ	Е
2019	Greenville (A)	.240	8	25	5	6	1	0	1	5	5	4	0	0	.344	.400	2	0	0	1
2020				-	-Did no	ot play;	Cance	llation	of mir	nor lea	gue se	ason								
2021	Fayetteville (A)	.305	35	118	24	36	9	0	10	32	20	37	4	0	.429	.636	2	0	7	2
	Asheville (A)	.277	29	94	21	26	10	0	5	19	10	38	1	1	.373	.543	1	0	5	6
	Corpus Christi (AA)	.313	9	32	2	10	1	0	0	3	7	15	0	1	.463	.344	0	0	2	0
2022	FCL Astros Blue (R)	.000	1	3	0	0	0	0	0	0	0	0	0	0	.000	.000	0	0	0	0
	FCL Astros Orange (R	.400	2	5	2	2	1	0	0	0	2	0	0	0	.571	.600	0	0	0	0
-	Corpus Christi (AA)	.256	99	360	69	92	19	0	12	60	65	122	5	2	.380	.408	6	0	11	15
MINC	OR LEAGUE TOTALS	.270	180	629	121	170	40	0	28	119	107	216	10	4	.391	.467	11	0	25	24

BERRYHILL CAREER TRANSACTIONS

- Selected by Cincinnati in the 13th round of the 2019 First Year Player MLB Draft.
- Acquired by Houston from Cincinnati in exchange for LHP Cionel Perez on Jan. 23, 2021.

AENT

BERRYHILL, LUKE

FRONT OFFIC

SCOUTING + PLAYER DEVELOPMENT

2022 SEASON IN REVIEW

2023 OPPONENTS

DRECORDS

PRING

DRMATION

PARK



BRANDON BIELAK

64 RHP

1 6'4 2'

Born: 4/2/96 in Edison, NJ Opening Day Age: 26

Contract Status: Signed through 2023

Acquired: Selected in the 11th round of the June 2017 draft.

Resides: Whitehouse Station, NJ

ML Service: 2.032

CAREER HIGHLIGHTS

- Right-handed starter/reliever has pitched parts of three seasons (2020-22) with the Astros combining to go 6-7 with one save and a 5.15 ERA (54ER/94.1IP) in 45 games (eight starts).
- Has been dominant in parts of five minor league seasons with Houston (2017-22), posting a 25-19 record with a 2.95 ERA (124ER/378.1IP) and 400 strikeouts in 87 games (58 starts)...Bielak's career 2.95 ERA is the lowest posted by any Astros minor leaguer dating back to the start of the 2007 season (min. 300 IP).
- Has pitched parts of the last two seasons (2021-22) with the Astros, mostly pitching in relief...has been solid when given the chance, posting a 4.33 ERA (30ER/62.1IP) in 33 games (two starts).
- Made his MLB debut in the COVID-shortened 2020 season, earning a full year of service time, after being called up prior to the Astros fourth game of the season...posted a 3-3 record with a 6.75 ERA (24ER/32IP) in 12 games (six starts)...made his MLB debut on July 27, 2020 vs. SEA (1ER/3.1IP) as a reliever and earned the win...also picked up the win in his second career outing to become the fifth pitcher in Astros history to get the win in both of his first two career appearances, joining Framber Valdez (2018), Bill Dawley (1983), Mark Lemongello (1976) and J.R. Richard (1971).
- Was a 2018 Class A Carolina League Midseason ALL-STAR while pitching for Buies Creek.

2022 SEASON:

- Third-year reliever pitched in five games for Astros, posting a 3.65 ERA (5ER/12.1IP)...struck out 12 in 12.1 innings...had four different stints in the Majors.
- Spent the majority of his season at Triple A, where he posted a 3.15 ERA in 23 games and 14 starts... his 3.15 ERA ranked third in the Pacific Coast League (min. 80 IP)...with the Space Cowboys, was dominant as a starter, posting a 1.91 ERA, despite a 2-3 record, and struck out 59 batters in 56.2IP.

NOTES

- · Last name is pronounced as "bee-lack".
- Brandon has one older brother, Chris, who Brandon modeled his pitching mechanics after as a child...Chris, who's four years older than Brandon, played college baseball (2011-13) at Maris College in New York.
- Brandon graduated from St. Joseph HS in Metuchen, N.J. in 2014...led his team to a county championship as a senior, striking out 87 batters with an 0.82 ERA and an 8-1 record...also hit .420 as a senior to earn Middlesex County Player of the Year honors.
- Went undrafted out of high school due to a strong commitment to the University of Notre Dame, which offered him a full scholarship...went on to pitch three years at Notre Dame, earning ACC All-Freshman honors in 2015 after leading the Fighting Irish in starts (14) and innings (88.2)...followed that up with a strong sophomore year, in which he posted a 2.10 ERA in 55.2 innings pitched...would pitch three full seasons (2015-17) with the Fighting Irish, spending two of those years as a teammate of IF Cavra Biggio (2015-16), the son of Hall of Famer and Astros Special Assistant Craig Biggio...was also teammates with RHP Peter Solomon, who the Astros also picked in the 2017 draft...in Bielak's three seasons with the Irish, he pitched in 47 games, going 11-11 with a 3.85 ERA.
- In the summer between his sophomore and junior years, pitched for the Orleans Firebirds in the Cape Cod League in 2016, posting a 1.54 ERA and 29 strikeouts in 23.1 innings pitched.
- After his junior year, was selected by the Astros in the 11th round of the 2017 MLB Draft...signed by Astros scout Nick Venuto.
- Is signed to a one-year deal for the 2023 season...has one option year remaining on his rookie contract.
- With the Astros, four of his five outings were 2.0 innings or more...went 3.0 innings or more three times, showcasing starter ability...also earned a hold on July 21 vs. NYY (3.1IP).

2021 SEASON:

- Made 28 appearances for the Astros (two starts).
- Made the Astros OPENING DAY roster, the first of his career, and totaled four Major League stints on the season (Opening Day-May 29, June 9-July 31, Aug. 30-Sept. 17, Sept. 20-Oct. 2).
- His first 26 Major League appearances all came as a reliever...used as a starter in his last two games, both coming in September...pitched mostly as the club's long reliever, as he made 13 multi-inning relief appearances.

- Went six straight scoreless appearances from July 23-Sept. 17, tossing 12.2 innings in that span.
- Posted reverse splits on the season, as he held lefties to a .618 OPS and two extra-base hits in 95 PAs...allowed an .794 OPS vs. righties.
- Did not make an appearance on an Astros POSTSEASON roster, but did travel with the team the entire run as a member of the Taxi Squad.
- During his time at Triple A, went 2-0 with a 2.08 ERA (4ER/17.1IP) in six games (three starts).

2020 SEASON:

- Made his MLB debut, pitching out of the bullpen and starting rotation...was selected to the MLB roster on July 27, the fourth day of the season.
- Made his MLB debut on July 27 vs. SEA and earned the win after tossing 3.1 innings of one-run relief... struck out four with no walks and four hits allowed.
- Became the 17th pitcher in Astros history to record the win in his MLB debut, and the first since Corbin Martin did son on May 12, 2019 vs. TEX.
- Earned the win in his second-career outing, a relief appearance on July 31 at LAA (0ER/2IP)
- Became the fifth pitcher in Astros history to get the win in each of his first two MLB appearances, joining Framber Valdez (2018), Bill Dawley (1983), Mark Lemongello (1976) and J.R. Richard (1971).

- Made his first start on Aug. 6 at ARI (0ER/5IP) in Houston's 5-4 loss.
- Improved to 3-0 after holding the Rockies to one run on one hit over 6.0 innings on Aug. 17 vs. COL.
- Became the first Astros pitcher to begin his career with a three-game winning streak since Josh James went 7-0 to start his career from 2018-19.
- Over his first five career outings, went 3-0 with a 1.69 ERA (4ER/21.1IP), 11 walks, 15 strikeouts and 13 hits allowed (.178 opponent batting average).
- Spent the entire 2020 POSTSEASON traveling with the Astros on the taxi squad.

MINOR LEAGUE CAREER:

- Made it to Triple A in 2019...combined to strike out 119 batters in 121.2 innings pitched between Triple A (15g) and Double A (8g).
- Was a Class A Advanced Carolina League Midseason All-Star in 2018 while with Buies Creek.
- Gave up just three earned runs in 33.2 innings pitched (0.80 ERA) in his first professional season in 2017.

PERSONAL:

 Brandon and his wife, Alexa, make their offseason home in Sayreville, NJ...the couple was married this offseason, shortly after the Astros World Series run.

	BRANDON MICHAEL BIELAK																			
															AVG					
2017	GCL Astros (R)	1	0	0.00	2	0	0	0	0	4.1	3	0	0	0	0	1	5	0	0	.188
	Tri-City (A)	1	1	0.92	8	4	0	0	1	29.1	18	4	3	0	0	4	37	3	0	.171
2018	Buies Creek (A)	5	3	2.10	14	7	0	0	2	55.2	44	15	13	2	3	17	74	7	0	.217
	Corpus Christi (AA)	2	5	2.35	11	10	0	0	0	61.1	52	18	16	4	1	22	57	5	1	.235
2019	Corpus Christi (AA)	3	0	3.75	8	6	0	0	0	36.0	29	15	15	3	1	14	33	3	0	.220
	Round Rock (AAA)	8	4	4.41	15	14	0	0	0	85.2	69	42	42	10	1	36	86	5	1	.220
2020	HOUSTON	3	3	6.75	12	6	0	0	0	32.0	39	26	24	9	2	17	26	0	0	.305
2021	HOUSTON	3	4	4.50	28	2	0	0	1	50.0	48	29	25	5	3	21	46	4	0	.254
	Sugar Land (AAA)	2	0	2.08	6	3	0	0	0	17.1	16	7	4	0	1	4	22	1	0	.235
2022	Sugar Land (AAA)	3	6	3.15	23	14	0	0	0	88.2	82	39	31	5	3	43	86	2	3	.243
	HOUSTON	0	0	3.65	- 5	0	0	0	0	12.1	11	5	5	2	3	4	12	1	0	.234
MINC	R LEAGUE TOTALS	25	19	2.95	87	58	0	0	3	378.1	313	140	124	24	10	141	400	26	5	.224
MAJO	OR LEAGUE TOTALS	6	7	5.15	45	8	0	0	1	94.1	98	60	54	16	8	42	84	5	0	.269

BIELAK CAREER TRANSACTIONS

Selected by the Astros in the 11th round of the June 2017 draft.

BIELAK CAREER HIGHS

Longest Winning Streak:	3 July 27-Aug. 17, 2020
Longest Losing Streak:	3 Aug. 22-Sept. 26, 2020
Strikeouts:	6 Sept. 17, 2021 vs. Arizona
Walks:	
Innings (starter):	6.0 Aug. 17, 2020 vs. Colorado
Innings (relief):	4.2 April 4, 2021 at Oakland
Low-Hit Game (CG):	none



RONEL BLANCO

56 RHP

/R 6'4 24

Born: 8/31/93 in Santiago, DR Opening Day Age: 29

Contract Status: Signed through 2023

Acquired: Signed as a non-drafted free agent on April 27, 2016.

Resides: Santiago, DR ML Service: 0.025

CAREER HIGHLIGHTS

- Physically imposing relief pitcher has been in the Astros organization since 2016, eventually making his Major League debut in 2022.
- Made seven appearances for the Astros last season, tossing 6.1 innings, while striking out seven...made the club's Opening Day roster.
- Has posted a career 34-19 record with 38 saves, a 3.50 ERA (130ER/334IP) and 381 strikeouts in 187 games (21 starts) in his minor league career.
- Has pitched the last five offseasons (2018-22) for the Estrellas in the Dominican Winter League, making a total of 39 relief appearances...has been absolutely dominant the last two offseasons, combining to make 36 relief appearances (38.2IP) without allowing an earned run...went 4-0 with six saves and a 0.00 ERA (0ER/20.2IP) last offseason.
- Named a 2021 Triple A Pacific Coast League Postseason All-Star after pitching the entire year at Sugar Land as the club's closer, recording 22 saves.

2022 SEASON:

- Began his season as a non-roster invite at Major League Spring Training and impressed, making five scoreless appearances, while allowing just one hit with seven strikeouts.
- After Spring Training, made the Astros OPENING DAY roster...pitched in seven relief appearances with Houston, tossing 6.1 innings, while striking out seven...made his Major League debut on April 8 at LAA (1ER/1.2IP), closing out the Astros 13-6 win.
- Spent a month in Houston before being optioned to Triple A on May 1...finished his season at Sugar Land, where he made 44 apps., posting a 3.63 ERA (18ER/44.2IP) with 58 strikeouts in 44.2 innings.
- Like his 2021 offseason, returned to the Estrellas for Winter Ball in 2022, and did not allow an earned run in his Winter Ball season...went 4-0 with six saves and a 0.00 ERA (0ER/20.2IP) for the Estrellas.

NOTES

- Grew up in Santiago, DR, which is the second-largest city in the Dominican Republic...played amateur baseball as a light-hitting corner infielder and outfielder with a strong arm...did not hit enough to get a look by scouts so switched to pitching at the age of 18...worked on his pitching in the morning, and in the afternoon he worked at a car wash, to help support himself and his mother, Maria.
- Continued pitching in showcases and on the tryout circuit in the Dominican, where he was eventually seen at a workout by Astros scout Francis Mojica...Mojica attended the workout to get a look at the highly-touted prospect and eventual 2022 AL Rookie of the Year Julio Rodríguez, who shared the same trainer as Blanco... after seeing him throw, Mojica invited Blanco to the Astros academy and subsequently signed him at the age of 22 on April 27, 2016...Mojica, Oz Ocampo and Roman Ocumarez are all credited with the signing of Blanco.
- Blanco joined a growing list of Astros pitchers who were signed at advanced ages out of Latin American countries...the Astros have also signed Framber Valdez (21 years old), Luis Garcia (20), Enoli Paredes (19) and Cristian Javier (18) at ages that most teams would deem too old to sign.
- After signing, slowly worked his way up the Astros minor league system, eventually receiving non-roster invites to Spring Training in both 2021 and 2022...after a strong Spring Training, made the Astros Opening Day roster in 2022.
 - Picked up 25 days of Major League service in 2022 before using his first of three option years last season...is currently signed to a one-year contract for the 2023 season.

MINOR LEAGUE CAREER:

 Was an NRI at Astros Spring Training for the first time in his career in 2021 and ultimately made two scoreless appearances for the Astros (2.1IP)... reassigned to minor league camp on March 17... spent his entire regular season at Triple A Sugar Land, appearing in 42 games, while posting a 5-3 record, 22 saves and a 3.40 ERA (17ER/4SIP)... struck out 57 in his 45.0 innings pitched...named a Triple A PCL Postseason All-Star...following the regular season, had a stellar stint with the Estrellas in the Dominican Winter League...made 17 scoreless appearances for the Estrellas, pitching 18.0 innings...tacked on another two scoreless appearances in the Dominican League postseason.

- Trained at the Astros Alternate Training Site in 2020 during the pandemic-shortened season.
- Appeared at three levels in the Astros system in 2019, going 5-2 with a 4.96 ERA (27ER/49IP) and 57 strikeouts in 32 games between Triple A Round Rock (19g), Double A Corpus Christi (9g) and Class A Short Season Tri-City (4g).
- Had a 5-1 record and a 1.73 ERA in 19 games at Class A Advanced Buies Creek in 2018, before going 2-0 with a 7.08 ERA in his first stint at Double A.
- Spent the majority of 2017 at Class A Quad Cities, where he went 6-4 with a 3.30 ERA (31ER/84.2IP).
- Made his professional debut in the Dominican Summer League in 2016, going 7-1 with a 2.13 ERA (12ER/50.2IP).


	RONEL DE JESUS BLANCO																			
Year	Team	w	L	ERA	G	GS	CGS	но	sv	IP	н	R	ER	HR	НВ	ВВ	so	WP	вк	AVG
2016	DSL Astros Blue (R)	7	1	2.40	12	7	0	0	0	45.0	32	14	12	1	1	15	52	3	0	.194
	DSL Astros Orange (R)	0	0	0.00	2	1	0	0	0	5.2	3	0	0	0	1	3	7	1	0	.167
2017	Buies Creek (A)	0	1	5.40	1	0	0	0	0	3.1	2	2	2	1	0	1	3	0	0	.182
	Quad Cities (A)	6	4	3.30	22	11	0	0	0	84.2	80	44	31	6	4	46	76	2	0	.244
2018	Buies Creek (A)	5	1	1.73	19	0	0	0	4	36.1	18	10	7	1	0	18	41	3	0	.146
	Corpus Christi (AA)	2	0	7.08	13	0	0	0	1	20.1	23	17	16	3	1	11	30	3	0	.277
2019	Corpus Christi (AA)	3	0	4.15	9	0	0	0	2	17.1	17	8	8	0	0	8	26	0	0	.254
	Round Rock (AAA)	2	1	5.74	19	0	0	0	4	26.2	29	20	17	7	3	16	27	0	0	.282
	Tri-City (A)	0	1	3.60	4	2	0	0	0	5.0	4	2	2	0	0	1	4	0	0	.235
2020				-	-Did n	ot pla	y; Car	ncella	tion o	f minor	league	seaso	n							
2021	Sugar Land (AAA)	5	3	3.40	42	0	0	0	22	45.0	29	19	17	7	0	16	57	2	1	.178
2022	HOUSTON	0	0	7.11	7	0	0	0	0	6.1	8	5	5	1	1	4	7	0	0	.296
	Sugar Land (AAA)	4	7	3.63	44	0	0	0	5	44.2	35	23	18	8	0	19	58	6	0	.212
MINO	OR LEAGUE TOTALS	34	19	3.50	187	21	0	0	38	334.0	272	159	130	34	10	154	381	20	1_	.219
MAJO	R LEAGUE TOTALS	0	0	7.11	7	0	0	0	0	6.1	8	5	5	1	1	4	7	0	0	.296

BLANCO CAREER TRANSACTIONS

• Signed by Houston as a non-drafted free agent on April 27, 2016.

		HIGHS

Longest Winning Streak:	none
Longest Losing Streak:	
Strikeouts:	
Walks:	2 April 13, 2022 at Arizona
Innings (starter):	none
Innings (relief):	
Low-Hit Game (CG):	



MICHAEL BRANTLEY

Born: 5/15/87 in Bellevue, WA Opening Day Age: 35 Contract Status: Signed through 2023 Acquired: Signed as a free agent on Dec. 19, 2018.

Resides: Port St. Lucie, FL. ML Service: 12.131

CAREER HIGHLIGHTS

- The five-time ALL-STAR (2014, 2017-19, 2021) and 2014 Silver Slugger Award winner has hit .298 (1641x5512) with 751 runs, 346 doubles, 25 triples, 127 home runs, 713 RBI, 125 stolen bases and a .794 OPS (.356 OBP/.439 SLG) in 1,430 career games in the Major Leagues spanning 10 seasons with Cleveland (2009-18) and four in Houston (2019-22).
- Has had a nine-year run as one of the top hitters in the Major Leagues...during that span, which covers the 2014-22 seasons, ranks second in the Major Leagues in batting average (.309) behind only Jose Altuve (.313)...has posted an .840 OPS (.370 OBP/.470 SLG) in 916 games during this run.
- Has been one of the game's elite contact hitters throughout his Major League career...is averaging one strikeout every 9.29 plate appearances, the best mark among active Major League players, immediately ahead of 2B Jose Altuve (8.27).
- Has finished among the top-five AL hitters in batting average in five different seasons: 2021 (2nd, .311), 2019 (4th, .311), 2018 (5th, .309), 2015 (4th, .307) and 2014 (3rd, .327)...hit .300-or-better in four straight seasons from 2018-21...was the only AL players to bat .300+ in all four of those years.
- Has played in 54 career POSTSEASON games, batting .296 (64x216) with six doubles, four homers and 25 RBI...led the club in hitting in the 2021 postseason with a .319 (22x69) average, while hitting four doubles...he hit .333 (8x24) in the 2021 World Series and is a career .327 (17x52) hitter in 13 career World Series games...Brantley also owns the longest postseason hitting streak in club history, a 16-gamer that spanned from Game 1 of the 2020 ALDS thru Game 1 of the 2021 ALCS.
- Made his fifth All-Star team in 2021, finishing his season hitting .311, which ranked second in the AL, trailing only teammate 1B Yuli Gurriel (.319).
- In his first season with the Astros in 2019, made his first career All-Star Game start...went 1x1 and became the first Astro to hit a double in the ASG.
- Led the Majors with 45 doubles in 2015, his secondconsecutive season with 45 doubles...became the third Cleveland player in the expansion era to lead his league in doubles...joined Tris Speaker (1920-23), Lou Boudreau (1940-41) and George Burns (1926-27) as the only players in Cleveland franchise history to post 45+ doubles in consecutive seasons.

NOTES

- Michael is the son of former Major League outfielder Mickey Brantley, who played for the Seattle Mariners from 1986-89 and was on the Toronto Blue Jays coaching staff from 2005-07.
- While his father was playing for the Mariners, Michael was born in Washington, but he grew up on the opposite end of the country in Florida, where he went to high school and still lives today...like a true Floridian, Michael is still an avid fisherman.
- Brantley graduated from Fort Pierce Central High School (FL) in 2005, where he played baseball and golf...he was selected out of high school by the Brewers in the seventh round of the 2005 MLB Draft... signed by Brewers scout Larry Pardo.
- After four seasons in the Brewers minor league system, was acquired by Cleveland as the player to be named later in the trade that sent CC Sabathia to Milwaukee in 2008...the blockbuster deal happened on July 7, 2008, but he was not named as the PTBNL until Oct. 3, 2008.
- Nicknamed Dr. Smooth during his time in Cleveland for his sweet swing and steady performance...upon joining the Astros in 2019, earned the moniker Uncle Mike, dubbed by former teammate George Springer.
- Despite not playing in the 2022 World Series due to injury, is credited by most of his teammates as a major reason for the Astros winning last year's Fall Classic... following the Astros 7-0 Game 3 loss to the Phillies in the World Series, which put the Astros down two games to one, the stoic Brantley delivered a postgame speech for the ages in the clubhouse...Brantlev says he sensed his teammates were down and needed to be reminded how special that group was...his paraphrased message was a reminder that if they played their brand of baseball, they'd be World Series champs...the 2022 Astros never lost again in the series, responding with a 5-0 win in Game 4...following Game 4, 3B Alex Bregman named Brantley that game's offensive MVP.
- Is playing in his fifth year with Houston and is playing on his third contract...originally signed as a free agent to a two-year deal on Dec. 19, 2018...entered free agency after the 2020 season and was re-signed to another two-year deal on Jan. 25, 2021...became a free agent again after the 2022 season and was signed for the third time, this time to a one-year deal on Dec. 21, 2022.

GOLDE

 Had a 247-game errorless streak from 2012-14, the longest streak in Indians history by an outfielder.

2022 SEASON:

HOUSTON * ASTROS

- Hit .288 (70x243) in 64 games with 14 doubles, five home runs and 26 RBI before being placed on the Injured List on June 27 with a right shoulder injury... eventually underwent an arthroscopic labral repair on his right shoulder and was lost for the season.
- Made his 11th-career OPENING DAY roster and went 2x5 with a double and two RBI in a start in LF on Opening Day, April 7 at LAA...has now recorded a hit in all but one of his 11 career Opening Day appearances, batting .386 (17x44) with 10 RBI.
- Hit his third career grand slam on June 17 vs. CWS (RHP Matt Foster).

- At the time of his injury, was ranking second on the club in hits, OBP and batting average.
- Has 31 walks, compared to 30 strikeouts this season... ranked tied for fifth in the AL in walks per strikeout ratio (1.03).
 - Evenly split his time between DH (35 starts) and left field (29 starts) this season...primarily split that role with Yordan Alvarez.
- Was not active on any of the Astros POSTSEASON rosters, but did travel with the team throughout the playoffs.

2021 SEASON:

- Finished the season with a .311 average (146x469) with a team-high three triples, eight home runs, 29 doubles, 47 RBI and a .799 OPS (.437 SLG/.362 OBP).
- By hitting .311 this season, upped his batting average since the 2018 season to .309 (552x1784), tops in the Majors.
- Marked his fourth straight season to hit .300+ (2018-21), the only player to do so in MLB...this year marked Brantley's fifth season to finish in the top five in the AL batting race, also 2014 (3rd, .327), 2015 (4th. .307). 2018 (5th. .309) and 2019 (4th. .311).
- In AL, ranked 2nd in batting average, second in PA/ SO (9.58) and 11th in OBP (.362)...in the AL batting race, finished second only to 1B Yuli Gurriel (.319).
- Recorded 17 three-hit games of the season, which ranked tied for second in the AL.
- Recorded three games with three doubles this season, becoming one of just five players in the modern era with three or more three-double games in a single season...the MLB record is FOUR set by Billy Butler in 2009.

- Made his 10th career **OPENING DAY** roster and started in left field for his eighth career Opening Day start...went 3x4 on Opening Day (April 1 at OAK) with a homer...marked his third straight Opening Day with a homer, all three of his seasons with the Astros... joined George Springer (2017-19) and Jeff Bagwell (1994-96) as the only players in club history to do so.
- Was selected as an ALL-STAR for the fifth time in his career (2014, 2017-19, 2021).
- Hit safely in the first five games of the POSTSEASON, to extend his postseason hitting streak to a franchise-record 16 games, from Game 1 of the 2020 ALDS to Game 1 of the 2021 ALCS...it also tied as the fourth-longest postseason hitting streak in MLB history, behind 17-game hitting streaks from Hank Bauer (1956-58), Derek Jeter (1998-99) and Manny Ramírez (2003-04)...overall in the postseason, hit .319 (22x64) with four doubles, nine RBI and a .724 OPS.

2020 SEASON:

- Batted .300 (51x170) with 15 doubles, five home runs, 22 RBI and an .840 OPS (.3640BP /.476SLG) in 46 games with Houston, his second season with the club.
- Ranked ninth in the AL in batting average.
- Finished eighth in the AL in batting with runners in scoring position (.359, 14x39).
- OPENING DAY: Made his ninth-career Opening Day roster and seventh start...smacked a three-run home run on Opening Day, marking his secondconsecutive Opening Day game with Houston where he homered.
- Tied the Astros record by recording an RBI in each of the first four games of the season...was a mark last reached by Richard Hidalgo in 2004.
- Became the first Astros player to record four multihit games over the first six games of a season since Willy Taveras in 2005.
- Reached 10 years of Major League service time on Aug. 6.

- Went 2x4 with a walk, a homer and four RBI on Sept. 1 vs. TEX...hit an RBI-single in the 10th inning, and a go-ahead, three-run HR off the right-field foul pole in the 7th inning with Houston trailing 3-1.
- Hit a go-ahead two-run HR in the 1st inning on Sept.
 2 that proved to be the difference in the game...was his second straight game with a go-ahead HR.
 - **POSTSEASON:** Batted .346 (18x52) with two doubles, three home runs, 11 RBI and a .981 OPS (.424 OBP / .558 SLG) in 13 postseason games.
- Reached base safely in all 13 of his postseason games, while hitting safely in 12 of those contests.
 - Finished the postseason with an 11-game hitting streak, the third-longest streak in franchise history behind a 14-game streak by George Springer and a 13-game streak by Jose Altuve.
- ALDS VS. OAK: Went 3x5 with two home runs, three RBI and three runs scored in the seriesclinching Game 4...was his first-career multi-homer game in the postseason.

ASTROS FRONT OFFICE















2019 SEASON:

HOUSTON * ASTROS

- Put together his fourth-career and third-consecutive All-Star season in what was his first year in Houston.
- Ranked fourth in the AL in batting average with a club-best .311 mark.
- Among AL players, ranked third in strikeout rate (10.4%), fourth in multi-hit games (56), tied for fifth in doubles (40) and eighth in hits (179).
- Posted his third-career 40-double season, and first since 2015 (45 doubles).
- Set a single-season career-high in home runs (22).
- Ranked second in the AL in batting average vs. righthanded pitchers (.323, 133x412)...posted a .928 OPS (.380 OBP/.549 SLG) against righties.
- Was one of the best two-strike hitters in baseball... hit .264 (64x242) in two-strike counts, the sixthbest mark in the Majors...ranked second in the AL in batting average in 0-2 counts (.319, 15x47).
- Ranked seventh in the AL in batting average with runners in scoring position (.343, 46x134).
- Went the entire season without making a stint on the Injured List.
- OPENING DAY: Made his eighth-career Opening Day roster and first since 2017...started on Opening Day at TB in left field and went 2x4 with a solo homer...was his first-career Opening Day home run.
- Posted 16 multi-hit games through the Astros first 34 games of the season (thru May 5)...the only player in club history to record more multi-hit games through the first 34 games of a season was Jeff Bagwell in 1993 (17g).
- Went 4x4 with two doubles and a HR on July 5 vs. LAA...tied his single-game career-high for hits...also tied his single-game career-high for extra-base hits.
- Went 4x6 with three runs scored on July 6 vs. LAA... marked the first time in his career that he posted four hits in consecutive games.
- Went 8x10 with two doubles, one homer, one RBI and six runs during the Astros three-game series against the Angels leading into the All-Star Break (July 5-7)...tied a club record for most consecutive four-hit games (last, Jose Altuve, May 26-27, 2018)... became the third player in club history with at least three runs and four hits in back-to-back games, joining Jeff Bagwell (July 14-15, 1995) and Cesar Cedeno (Sept. 12-13, 1977).

- ALL-STAR GAME: Started the 2019 All-Star Game in left field, his first-career All-Star Game start...went 1x1 with an RBI-double in the 2019 All-Star Game... drove in Alex Bregman for the first run of the game... was his first game at Progressive Field in Cleveland since signing with Houston...became the first Astros player ever to hit a double in the All-Star Game.
- Set a Minute Maid Park record for consecutive threehit games, when he did so in four straight games from July 5-21...fell one game shy of the AL record streak for consecutive three-hit games at home.
- Hit his 100th career home run in the Major Leagues on July 17 at LAA.
- Recorded multiple extra-base hits in three consecutive games from Aug. 14-16, the longest streak of his career..
- Had multiple hits in five consecutive games from Aug. 14-18, tying the longest streak of his career (also April 11-20, 2018).
- Posted the AL's longest hitting streak of the season, a 19-game run from Aug. 3-27.
- Hit a walkoff two-run home run in the 13th inning on Sept. 5 vs. SEA...was his third-career walkoff homer, and first since Aug. 3, 2014 vs. TEX...was his eighth-career walkoff plate appearance.
- Started 18 games for the Astros in the POSTSEASON...recorded 20 hits in the postseason, which was tied for second among all players with Anthony Rendon...his seven multi-hit games ranked second among all players.
- ALDS VS. TB: Homered in the bottom of the 8th in Game 5 for his first career postseason home run.
- ALCS VS. NYY: Started a tremendous double play on a diving catch in the 7th inning in Game 6 on an Aaron Hicks flare...doubled off Aaron Judge at first base to end the inning.
- WORLD SERIES VS. WSH: Hit safely in 10 of 11 games from Game 5 of the ALDS vs. TB to Game 4 of the World Series at WSH, including three straight multi-hit games from Games 2-4 of the World Series... joined Jose Altuve (2019) and George Springer (2017) as the only Astros players ever to record three straight multi-hit games within a World Series.

2018 SEASON:

- Was an AL All-Star for the second straight season in a year where he finished fifth in the AL and eighth in the Majors in batting average (.309)...became the first Cleveland OF to be selected to consecutive All-Star games since Grady Sizemore (2006-07).
- Ranked second in the Majors in strikeout rate (9.5%) behind only Andrelton Simmons (7.3%).
- Ranked seventh in the AL in hits (176) and ninth in multi-hit games (51).
- Against right-handed pitchers, batted .321 (fourthbest mark in the AL) with 31 doubles, 14 home runs and an .889 OPS (.380 OBP/.509 SLG).

- Made 134 starts in left field and seven at DH.
- Led Cleveland with six outfield assists.
- Began the season on the IL as he was rehabbing his surgically repaired right ankle...was activated from the IL and made his season debut on April 6...spent the entire rest of the season on the active roster.
- Connected for his first grand slam on May 1 vs. TEX off Keone Kela in what was his 3,930th career plate appearance...hit his second-career grand slam just nine games later on May 11 vs. KC off Jason Hammel.
- Posted a club season-high 19-game hitting streak from May 19-30.

2017 SEASON:

HOUSTON * ASTROS

 Was named to the All-Star team for the second time in his career.

Recorded his 500th career RBI on July 5 at KC. played his 1,000th career game on July 28 at DET.

- Had a strong first-half before a persistent right ankle injury forced him to the Disabled List twice and kept him out for the vast majority of the second-half of the year.
- Hit .304 (76x250) in the first half with 31 runs, 17 doubles, five homers and 37 RBI in 66 games.
- Stole 11 bases in 12 attempts (91.7%), the seventhhighest stolen base rate in a single season in Indians history (min. 10 attempts).
- OPENING DAY: Made his seventh Opening Day roster.
- Originally hurt his ankle on May 7 at KC, serving a DL stint from June 16-25 with a sprained right ankle... was placed on the DL again on Aug. 9...received a second opinion on Sept. 19 in Vail, Colo. (Dr. Thomas Clanton), where he received a cortisone injection and was diagnosed with a deltoid ligament sprain along with right ankle synovitis.
- Was activated from the DL with two days left in the regular season (Sept. 30), collecting a 10-pitch, pinch-hit single that night vs. Minnesota...also collected at bats (0x2) at DH on Oct. 1 vs. MIN.
- Did not strikeout in 21 consecutive plate appearances to end his season.

2016 SEASON:

- Was limited to just 11 games...did not appear in a game after May 10.
- Appeared in two Spring Training games while rehabbing his right shoulder surgery...was placed on the DL to start the season and activated on April 25.
- Placed back on the DL on May 14 with right shoulder inflammation...underwent a diagnostic ultrasound and hydrodissection of the tendon on July 22.
- Was shut down for the season on Aug. 3 after feeling more soreness and underwent surgery on Aug. 15 to address chronic biceps tendinitis in his shoulder... the biceps tenodesis procedure re-attached the tendon from his shoulder to his humerus...the 45-minute procedure was performed by Dr. Keith Meister and Dr. Mark Schickendantz.
- Was removed from the DL on Nov. 7.

2015 SEASON:

- Became the third Indians batter since 1961 to pace the American League in doubles, netting a careerbest tying 45.
 - His Major League-leading 45 doubles were the most by an Indians batter since Grady Sizemore led the AL with 53 in 2006.
- Finished fourth in the AL batting race with a .310 batting average.
- Posted the American League's lowest strikeout rate (8.6%).
- Drew a career-high 60 walks against just 51 strikeouts.
- Joined Tris Speaker, Joe Sewell, Nap Lajoie, Odell Hale, Lou Boudreau and Earl Averill as the only Indians players to collect 45+ doubles and 60+ walks while striking out fewer than 55 times in a year.
- **OPENING DAY:** Made his sixth Opening Day roster.
- Hit .335 (75x221) with 10 homers and 38 RBI in 58 second-half games...finished sixth among AL hitters in second-half batting average, on-base percentage (.400) and OPS (.963), and was fourth in doubles.
- Was limited to just two games over the final 12 games of the season after straining his right shoulder diving for a ball on Sept. 22 at MIN...had surgery on the shoulder on Nov. 15.

2014 SEASON:

- Enjoyed a breakout season as he earned his first American League All-Star selection and Silver Slugger Award while finishing third in the AL MVP voting.
- Was a finalist for a Rawlings Gold Glove Award.
- Led the club in runs scored, hits, doubles, RBI, steals and batting average and set career-highs in each of those categories...also set a career-best in home runs (20).
- Became the first Indians player to amass at least 200 hits, 45 doubles, 20 homers and 20 stolen bases in the 114-year history of the franchise, and the ninth player all-time in the history of baseball to accomplish the feat.
- Became the ninth player (16th total time) in club history to hit 20 homers with 20 steals in a singleseason, and the first since Shin-Soo Choo in 2010.

- Became the first Indians hitter since Kenny Lofton in 1996 to amass 200 hits in a season, collecting his 200th hit on Sept. 27 vs. TB (had 29 hits over his last 17 games).
 - His .327 batting average was the highest by an Indians player since Roberto Alomar (.336) in 2001.
 - Was the third-hardest batter in the AL to strikeout, fanning in just one out of every 12.1 plate appearances.
 - Made an error on April 2, snapping his franchiserecord 247-game errorless streak.
 - Equaled a single-game club record with five runs scored on June 9 at TEX, the first Indians player since Joe Carter in Sept 1986 to turn the trick.
- Won AL Player of the Week honors for the week of June 9-15.

ASTROS FRONT OFFICE











MEDIA



2013 SEASON

- Went the entire season without making an error, breaking Rocky Colavito's club-record 212-game errorless streak that stretched over two tenures with the club from 1959-66.
- Finished tied for fourth in the AL with 11 outfield assists, the most by an Indians left fielder since Albert Belle (11) in 1996.
- Led the team with a .284 batting average and was third on the team with 73 RBI (career-high).
- · Ranked third in the AL in batting w/RISP (.375).
- On June 19 vs. KC, had his first career multi-HR game.
- Set new single-game career-highs in total bases (10), extra base hits (3) and RBI (5) on July 7 vs. DET.
- Collected four straight three-hit games from Sept. 22-26, the first Indians batter to do so since Kenny Lofton in June of 1995...also became the first Indians hitter since 1959 (Minnie Minoso) to have four straight games with at least three hits and one RBI.

2012 SEASON:

- Batted .288 with 37 doubles and 60 RBI in 149 games.
- Was the toughest batter to strikeout in the AL (9.2% strikeout rate)...struck out just 56 times in 609 plate appearances.
- Made all of his appearances in the Majors in center field after a Spring Training injury to Grady Sizemore...started 140 games in center field.
- Posted a career-high 22-game hitting streak from from May 20-June 15, the longest by an Indians hitter in 2012...was the second-longest streak in the Majors in 2012 and the longest by an Indians hitter since May of 2007 (Casey Blake, 26 games).
- Started one of the final 9 games of the year due to a strained right groin....underwent surgery to repair a sports hernia on Oct. 11.

2011 SEASON:

- Played in 114 games in the Majors before right wrist and hand problems ended his season on Aug. 22.
- OPENING DAY: Made his second Opening Day roster.
- Placed on the 60-day DL on Aug. 23 and underwent right hand surgery at the Cleveland Clinic (Dr. Thomas Graham) on Aug. 31 to remove a fractured hamate bone in his right hand.

2010 SEASON:

- Was the club's Opening Day left fielder and made three stints in the Majors with Cleveland, playing in 72 games.
- Finished seventh among AL rookies in runs (38), eighth in hits (73), tied for third in triples (3) and tied for second in steals (10).
- OPENING DAY: Made his first-career Opening Day roster
- Hit his first Major League home run on July 8 at TB off Wade Davis to lead off the game.
- Posted a career-best 19 game hitting streak from Aug. 30-Sept. 19...tied for the fourth-longest streak in the AL during the season...was the longest hitting streak by an Indians rookie since Larry Doby (21 games) in 1948 and the longest overall since Casey Blake in 2007 (26 games).

2009 SEASON:

- Debuted in the Majors with Cleveland and played in 28 games as a September call-up.
- Hit .267 (122x457) with 80 runs, 21 doubles, two triples, six homers and 37 RBI in 116 games for the Triple A Columbus Clippers, stealing 46 bases in 51 attempts (90.2%).
- Finished tied for first in the International League in stolen bases (46) and third in the league in runs (80).
- Selected to the Major League roster on Sept. 1 and made his MLB debut that night in Detroit, collecting his first hit off Edwin Jackson in the 5th inning.
- Hit safely in each of his first eight games with the Indians, becoming the second Indians player in a 50year span to hit safely in his first eight games (also Josh Bard, 2002, first 9 games).
- Went 4x5 with an RBI on Sept. 12 vs. KC, becoming the first Indian since Andy Allanson in April 1986 to have a four-hit game within his first 10 games played...according to Elias, only one Indians player had a four-hit game at a younger age than Brantley (22 years, 120 days old): Carlos Baerga on Sept. 20, 1990 vs. NYY at the age of 21 years, 320 days old.

MINOR LEAGUE CAREER:

- Was tied for sixth in the Southern League in runs (80) and steals (28) and seventh in batting average (.319) in 2008 despite an ankle injury that limited him to four games in July.
- In 2008, ranked second in the entire minor leagues in strikeout per plate appearance (17.7 (27SO/479PA).
- Named to the 2008 Southern League Midseason and Postseason All-Star Teams and was tabbed by Baseball America as the Best Baserunner with the Best Strike Zone Judgment in the Southern League.
- After the 2008 season, was named by Baseball America as the ninth-best prospect in the Indians organization according to Baseball America.

- Combined to steal 35 bases and drove in a careerhigh 53 runs in 115 games in 2007 between Class A West Virginia and Double A Huntsville.
- Ranked fourth in the Class A South Atlantic League in OBP (.402) in 2006.

Began the 2005 season with the Rookie Level AZL Brewers before an Aug. 28 promotion to Rookie Level Helena.

PERSONAL:

Michael and his wife, Melissa, reside in Port St. Lucie, Fla., with their children Giovanni, Maxwell, Michael III and Mariah.

MICHAEL CHARLES BRANTLEY JR. Year Team AVG G AB R H 2B 3B HR RBI BB SO SB CS OBP SLG SF SH HB E																				
Year	Team	AVG	G	AB	R	Н	2B	3B	HR	RBI	ВВ	so	SB	cs	ОВР	SLG	SF	SH	НВ	Е
2005	AZL Brewers (R)	.347	44	173	34	60	3	1	0	19	22	13	14	5	.426	.376	0	4	2	3
	Helena (R)	.324	10	34	8	11	2	0	0	3	6	4	2	0	.425	.382	0	0	0	1
2006	West Virginia (A)	.300	108	360	47	108	10	2	0	42	61	51	24	7	.402	.339	5	5	4	2
2007	West Virginia (A)	.335	56	218	41	73	15	1	2	32	31	22	18	6	.413	.440	4	1	1	2
	Huntsville (AA)	.251	59	187	28	47	6	1	0	21	29	25	17	3	.353	.294	1	5	1	1
2008	Huntsville (AA)	.319	106	420	80	134	17	2	4	40	50	27	28	8	.395	.398	2	3	4	2
	Columbus (AAA)	.267	116	457	80	122	21	2	6	37	59	48	46	5	.350	.361	3	8	1	2
2007	CLEVELAND	.313	28	112	10	35	4	Õ	Õ	11	8	19	4	4	.358	.348	o	1	ò	1
2010	CLEVELAND	.246	72	297	38	73	9	3	3	22	22	38	10	2	.296	.327	2	4	ő	2
2010	Columbus (AAA)	.319	67	273	54	87	13	2	4	29	34	28	13	5	.395	.425	2	5	2	0
2011	CLEVELAND	.266	114	451	63	120	24	4	7	46	34	76	13	5	.318	.384	5	3	3	3
	CLEVELAND	.288	149	552	63	159	37	4	6	60	53	56	12	9	.348	.402	4	0	0	1
									_					_			-	_	_	
2013	CLEVELAND	.284	151	556	66	158	26	3	10	73	40	67	17	4	.332	.396	8	3	4	0
2014	CLEVELAND	.327	156	611	94	200	45	2	20	97	52	56	23	1	.385	.506	5	0	8	1
2015	CLEVELAND	.310	137	529	68	164	45	0	15	84	60	51	15	1	.379	.480	5	0	2	2
2016	Columbus (AAA)#	.111	3	9	2	1	1	0	0	1	1	1	0	0	.182	.222	1	0	0	0
	Akron (AA)#	.211	6	19	1	4	1	0	0	1	2	1	0	0	.286	.263	0	0	0	0
	CLEVELAND	.231	11	39	5	9	2	0	0	7	3	6	1	0	.279	.282	1	0	0	0
	Mahoning Valley (A)		1	2	0	1	0	0	0	0	1	0	0	0	.667	.500	0	0	0	0
	Lake County (A)#	.667	1	3	0	2	1	0	0	0	0	0	0	0		1.000	0	0	0	0
	CLEVELAND	.299	90	338	47	101	20	1	9	52	31	50	11	1	.357	.444	4	0	2	1
2018	CLEVELAND	.309	143	570	89	176	36	2	17	76	48	60	12	3	.364	.468	6	1	5	1
2019	HOUSTON	.311	148	575	88	179	40	2	22	90	51	66	3	2	.372	.503	4	0	7	3
2020	HOUSTON	.300	46	170	24	51	15	0	5	22	17	28	2	0	.364	.476	0	0	0	0
2021	HOUSTON	.311	121	469	68	146	29	3	8	47	33	53	1	0	.362	.437	1	0	5	1
																	_			•
2022	HOUSTON	.288	64	243	28	70	14	1_	5	26	31	30	1	1_	.370	.416	1	1	1	0
2022 MINC	R LEAGUE TOTAL		577	2155	28 375	70 650	14 90	1 11	5 16	26 225	31 296	30 220	1 162	1 39	.370	.416 .376	18	31	1 15	13
MINC	OR LEAGUE TOTAL OR LEAGUE TOTAL	5.302	577		375			_						_			_	_	_	_
MINC	R LEAGUE TOTAL	5.302	577	2155	375	650 1641	90 346	11 25	16 127	225 713	296	220	162	39	.387	.376	18	31	15	13
MINC MAJO #Reha	OR LEAGUE TOTAL OR LEAGUE TOTALS ab Assignment	5.302 5.298	577 1430	2155 5512	375 751	650 1641	90 346 WILD	11 25 CARD	16 127 RECC	225 713 RD	296 483	220 656	162 125	39	.387 .356	.376 .439	18 46	31 13	15 37	13 16
MINO MAJO #Reha Year	OR LEAGUE TOTAL OR LEAGUE TOTALS ab Assignment Team/Opp.	S.302 S.298 AVG	577 1430 G	2155 5512 AB	375 751	650 1641 H	90 346 WILD 2B	11 25 CARD 3B	16 127 RECO	225 713 ORD RBI	296 483 BB	220 656 SO	162 125 SB	39 33 CS	.387 .356 OBP	.376 .439 SLG	18 46 SF	31 13 SH	15 37 HB	13 16 E
MINC MAJO #Reha Year 2013	PR LEAGUE TOTAL PR LEAGUE TOTALS ab Assignment Team/Opp. CLE/TB	S.302 S.298 AVG .250	577 1430 G	2155 5512 AB	375 751 R 0	650 1641 H	90 346 WILD	11 25 CARD 3B 0	16 127 RECC HR 0	225 713 RD	296 483 BB 0	220 656 SO 0	162 125 SB 0	39 33 CS 0	.387 .356 OBP .250	.376 .439 SLG .250	18 46 SF 0	31 13 SH 0	15 37 HB	13 16 <u>E</u> 0
MINC MAJO #Reha Year 2013 2020	OR LEAGUE TOTAL OR LEAGUE TOTALS ab Assignment Team/Opp.	S.302 S.298 AVG	577 1430 G	2155 5512 AB	375 751	650 1641 H	90 346 WILD 2B 0	11 25 CARD 3B	16 127 RECO	225 713 ORD RBI 0	296 483 BB	220 656 SO	162 125 SB	39 33 CS	.387 .356 OBP	.376 .439 SLG	18 46 SF	31 13 SH	15 37 HB	13 16 E
MINC MAJO #Reha Year 2013 2020	PR LEAGUE TOTAL OR LEAGUE TOTALS ab Assignment Team/Opp. CLE/TB HOU/MIN	S.302 S.298 AVG .250 .286	577 1430 G 1 2	2155 5512 AB 4 7	375 751 R 0 2	650 1641 H 1 2 3	90 346 WILD 2B 0 1	11 25 CARD 3B 0 0	16 127 RECC HR 0 0	225 713 PRD RBI 0 2	296 483 BB 0 2	50 0 2	162 125 SB 0 0	39 33 CS 0 0	.387 .356 OBP .250 .444	.376 .439 SLG .250 .429	18 46 SF 0 0	31 13 SH 0 0	15 37 HB 0 0	13 16 E 0 0
MINC MAJO #Reha 2013 2020 WC To	PR LEAGUE TOTAL OR LEAGUE TOTALS alb Assignment Team/Opp. CLE/TB HOU/MIN OTALS	AVG .250 .286 .273	577 1430 G 1 2 3	2155 5512 AB 4 7	375 751 R 0 2	650 1641 H 1 2 3	90 346 WILD 2B 0 1 1	11 25 CARD 3B 0 0 0	16 127 RECC HR 0 0	225 713 ORD RBI 0 2 2	296 483 BB 0 2 2	220 656 50 0 2	162 125 SB 0 0	39 33 CS 0 0	.387 .356 OBP .250 .444 .385	.376 .439 SLG .250 .429 .364	18 46 SF 0 0	31 13 SH 0 0	15 37 HB 0 0	13 16 E 0 0
MINC MAJO #Reha 2013 2020 WC To	PR LEAGUE TOTAL OR LEAGUE TOTALS DE LEAGUE TOTALS DE ASSIGNMENT Team/Opp. CLE/TB HOU/MIN DTALS Team/Opp.	AVG .250 .286 .273	577 1430 G 1 2 3	2155 5512 AB 4 7 11	375 751 R 0 2 2	650 1641 H 1 2 3 DI'	90 346 WILD 2B 0 1 1 VISION 2B	11 25 CARD 3B 0 0 0	16 127 RECC HR 0 0 0	225 713 ORD RBI 0 2 2 CORD RBI	296 483 BB 0 2 2	220 656 SO 0 2 2	162 125 SB 0 0	39 33 CS 0 0	.387 .356 OBP .250 .444 .385	.376 .439 SLG .250 .429 .364	18 46 SF 0 0	31 13 SH 0 0	15 37 HB 0 0	13 16 0 0
MINC MAJO #Reha 2013 2020 WC To Year 2017	PR LEAGUE TOTAL PR LEAGUE TOTALS Bh Assignment Team/Opp. CLE/TB HOU/MIN DTALS Team/Opp. CLE/NYY	AVG .250 .286 .273 AVG .091	577 1430 G 1 2 3	2155 5512 AB 4 7 11	375 751 R 0 2 2	650 1641 H 1 2 3 DI' H 1	90 346 WILD 2B 0 1 1 1 VISION 2B 0	11 25 CARD 3B 0 0 0 0 N SER 3B 0	16 127 RECC HR 0 0 0	225 713 ORD RBI 0 2 2 CORD RBI 0	296 483 BB 0 2 2 2 BB	220 656 SO 0 2 2 2 SO 4	162 125 SB 0 0 0	39 33 CS 0 0	.387 .356 OBP .250 .444 .385 OBP	.376 .439 SLG .250 .429 .364 SLG	18 46 SF 0 0 0	31 13 SH 0 0 0	15 37 HB 0 0 0	13 16 0 0 0
MINC MAJC #Reha 2013 2020 WC TO Year 2017 2018	R LEAGUE TOTAL R LEAGUE TOTALS bb Assignment Team/Opp. CLE/TB HOU/MIN DTALS Team/Opp. CLE/NY CLE/NY	3.302 5.298 AVG .250 .286 .273 AVG .091 .200	577 1430 G 1 2 3 G G 3 3	2155 5512 AB 4 7 11 AB 11 10	375 751 R 0 2 2 R 0 0	650 1641 H 1 2 3 DI' H	90 346 WILD 2B 0 1 1 VISION 2B 0 0	11 25 CARD 3B 0 0 0 0 N SER 3B 0 0	16 127 RECC HR 0 0 0	225 713 ORD RBI 0 2 2 CORD RBI 0 1	296 483 BB 0 2 2 2 BB 1 1	220 656 SO 0 2 2 2 SO 4 1	162 125 SB 0 0 0 SB 0	39 33 CS 0 0 0	.387 .356 OBP .250 .444 .385 OBP .167 .250	.376 .439 .250 .429 .364 .091 .200	18 46 SF 0 0 0 SF 0	31 13 SH 0 0 0 SH 0	15 37 HB 0 0 0	13 16 0 0 0
MINC MAJC #Reha 2013 2020 WC To Year 2017 2018 2019	R LEAGUE TOTAL R LEAGUE TOTALS B Assignment Team/Opp. CLE/TB HOU/MIN OTALS Team/Opp. CLE/NYY CLE/NYY CLE/HOU HOU/TB	AVG .250 .286 .273 AVG .091 .200 .211	577 1430 G 1 2 3 G G	2155 5512 AB 4 7 11 AB 11 10 19	375 751 R 0 2 2 2 R 0 0 3	650 1641 H 1 2 3 DI' H 1 2 4	90 346 WILD 2B 0 1 1 VISION 2B 0 0	11 25 CARD 3B 0 0 0 0 N SERI 3B 0 0	16 127 RECC HR 0 0 0 0 (ES RE HR 0 0	225 713 ORD RBI 0 2 2 CORD RBI 0 1	296 483 0 2 2 2 BB 1 1 1	220 656 50 0 2 2 2 SO 4 1 5	162 125 SB 0 0 0 SB 0 0	39 33 CS 0 0 0	.387 .356 OBP .250 .444 .385 OBP .167 .250 .250	.376 .439 .250 .429 .364 .091 .200 .368	18 46 SF 0 0 0 SF 0	31 13 SH 0 0 0 SH 0 0	15 37 HB 0 0 0 0	13 16 0 0 0
MINC MAJC #Reha 2013 2020 WC TO Year 2017 2018 2019 2020	R LEAGUE TOTALS R LEAGUE TOTALS BLEAGUE TOTALS LEAGUE TOTALS LEAGUE LOU/OAK	AVG .250 .286 .273 AVG .091 .200 .211 .368	577 1430 G 1 2 3 G G 3 3 5 4	2155 5512 AB 4 7 11 AB 11 10 19 19	375 751 R 0 2 2 2 R 0 0 3 6	650 1641 H 1 2 3 DI' H 1 2 4 7	90 346 WILD 2B 0 1 1 VISION 2B 0 0 0	11 25 CARD 3B 0 0 0 0 N SERI 3B 0 0 0	16 127 RECC HR 0 0 0 1ES RE HR 0 0 1 2	225 713 PRD RBI 0 2 2 CORD RBI 0 1 1 5	296 483 0 2 2 2 BB 1 1 1 0	220 656 SO 0 2 2 SO 4 1 5 2	162 125 SB 0 0 0 SB 0	39 33 0 0 0 0 0 0	.356 OBP .250 .444 .385 OBP .167 .250 .250 .368	.439 SLG .250 .429 .364 SLG .091 .200 .368 .737	18 46 0 0 0 SF 0 1 0 0	31 13 SH 0 0 0 SH 0	15 37 HB 0 0 0 HB 0 0	133 166 0 0 0 0 0 0 0 0 0 0 0 0 0 0 0 0 0 0
MINC MAJC #Reha 2013 2020 WC To Year 2017 2018 2019 2020 2021	R LEAGUE TOTAL R LEAGUE TOTALS B Assignment Team/Opp. CLE/TB HOU/MIN DTALS Team/Opp. CLE/NOY CLE/HOU HOU/TB HOU/OAK HOU/CWS	AVG .250 .286 .273 AVG .091 .200 .211 .368 .368	577 1430 G 1 2 3 G G 3 3 5 4 4	2155 5512 AB 4 7 11 AB 11 10 19 19	375 751 R 0 2 2 2 R 0 0 3 6 0	650 1641 H 1 2 3 DI' H 1 2 4 7 7	90 346 WILD 2B 0 1 1 1 VISION 2B 0 0 0 1 1	11 25 CARD 3B 0 0 0 N SERI 3B 0 0 0	16 127 RECC HR 0 0 0 IES RE HR 0 0 1 2 0	225 713 PRD RBI 0 2 2 CORD RBI 0 1 1 5 4	296 483 0 2 2 2 BB 1 1 1 0 0	220 656 0 2 2 50 4 1 5 2 5	162 125 SB 0 0 0 SB 0 0 0	39 33 0 0 0 0 CS 0 0 0	.387 .356 .250 .444 .385 .385 .368 .368 .368	.439 SLG .250 .429 .364 SLG .091 .200 .368 .737 .421	18 46 0 0 0 SF 0 0 0 0	31 13 SH 0 0 0 SH 0 0 0	15 37 HB 0 0 0 HB 0 0	13 16 0 0 0 0 0 0 0 0 0 0 0 0 0 0 0 0 0 0
MINC MAJC #Reha 2013 2020 WC To Year 2017 2018 2019	R LEAGUE TOTAL R LEAGUE TOTALS B Assignment Team/Opp. CLE/TB HOU/MIN DTALS Team/Opp. CLE/NOY CLE/HOU HOU/TB HOU/OAK HOU/CWS	AVG .250 .286 .273 AVG .091 .200 .211 .368	577 1430 G 1 2 3 G G 3 3 5 4	2155 5512 AB 4 7 11 AB 11 10 19 19	375 751 R 0 2 2 2 R 0 0 3 6	650 1641 H 1 2 3 DI' H 1 2 4 7	90 346 WILD 2B 0 1 1 VISION 2B 0 0 0	11 25 CARD 3B 0 0 0 0 N SERI 3B 0 0 0	16 127 RECC HR 0 0 0 1ES RE HR 0 0 1 2	225 713 PRD RBI 0 2 2 CORD RBI 0 1 1 5	296 483 0 2 2 2 BB 1 1 1 0	220 656 SO 0 2 2 SO 4 1 5 2	162 125 SB 0 0 0 SB 0 0	39 33 0 0 0 0 0 0	.356 OBP .250 .444 .385 OBP .167 .250 .250 .368	.439 SLG .250 .429 .364 SLG .091 .200 .368 .737	18 46 0 0 0 SF 0 1 0 0	31 13 SH 0 0 0 SH 0 0	15 37 HB 0 0 0 HB 0 0	13 16 0 0 0
MINC MAJC #Reha 2013 2020 WC TO Year 2017 2018 2019 2020 2021	R LEAGUE TOTAL R LEAGUE TOTALS B Assignment Team/Opp. CLE/TB HOU/MIN DTALS Team/Opp. CLE/NOY CLE/HOU HOU/TB HOU/OAK HOU/CWS	AVG .250 .286 .273 AVG .091 .200 .211 .368 .368	577 1430 G 1 2 3 G G 3 3 5 4 4	2155 5512 AB 4 7 11 AB 11 10 19 19	375 751 R 0 2 2 2 R 0 0 3 6 0	650 1641 H 1 2 3 DI' H 1 2 4 7 7 7 21	90 346 WILD 2B 0 1 1 VISION 2B 0 0 0 1 1	11 25 CARD 3B 0 0 0 0 N SERI 3B 0 0 0 0	16 127 RECC HR 0 0 0 0 IES RE HR 0 0 1 2 0	225 713 ORD RBI 0 2 2 2 CCORD RBI 0 1 1 5 4	296 483 0 2 2 2 BB 1 1 1 0 0 3	220 656 0 2 2 2 50 4 1 5 2 5	162 125 SB 0 0 0 SB 0 0 0	39 33 0 0 0 0 CS 0 0 0	.387 .356 .250 .444 .385 .385 .368 .368 .368	.439 SLG .250 .429 .364 SLG .091 .200 .368 .737 .421	18 46 0 0 0 SF 0 0 0 0	31 13 SH 0 0 0 SH 0 0 0	15 37 HB 0 0 0 HB 0 0	13 16 0 0 0 0 0 0 0 0 0 0 0 0 0 0 0 0 0 0
MINC MAJC #Reha 2013 2020 WC TO Year 2017 2018 2019 2020 2021 DS TO	R LEAGUE TOTAL R LEAGUE TOTALS B Assignment Team/Opp. CLE/TB HOU/MIN DTALS Team/Opp. CLE/NOY CLE/HOU HOU/TB HOU/OAK HOU/CWS	AVG .250 .286 .273 AVG .091 .200 .211 .368 .368	577 1430 G 1 2 3 G G 3 3 5 4 4	2155 5512 AB 4 7 11 AB 11 10 19 19	375 751 R 0 2 2 2 R 0 0 3 6 0	650 1641 H 1 2 3 DI' H 1 2 4 7 7	90 346 WILD 2B 0 1 1 VISION 2B 0 0 0 1 1	11 25 CARD 3B 0 0 0 0 N SERI 3B 0 0 0 0	16 127 RECC HR 0 0 0 0 IES RE HR 0 0 1 2 0	225 713 ORD RBI 0 2 2 2 CCORD RBI 0 1 1 5 4	296 483 0 2 2 2 BB 1 1 1 0 0 3	220 656 0 2 2 2 50 4 1 5 2 5	162 125 SB 0 0 0 SB 0 0 0	39 33 0 0 0 0 CS 0 0 0	.387 .356 .250 .444 .385 .250 .250 .250 .368 .368 .293	.439 SLG .250 .429 .364 SLG .091 .200 .368 .737 .421	18 46 0 0 0 SF 0 0 0 0	31 13 SH 0 0 0 SH 0 0 0	15 37 HB 0 0 0 HB 0 0	13 16 0 0 0 0 0 0 0 0 0 0 0 0 0 0 0 0 0 0
MINC MAJO #Reha 2013 2020 WC To Year 2017 2017 2018 2019 2021 DS TO Year	R LEAGUE TOTAL R LEAGUE TOTALS B ASSIGNMENT Team/Opp. CLE/TB HOU/MIN DTALS Team/Opp. CLE/NYY CLE/HOU HOU/TB HOU/OAK HOU/CWS	AVG .250 .286 .273 AVG .091 .200 .211 .368 .368 .269	577 1430 G 1 2 3 G 3 3 5 4 4 19	2155 5512 AB 4 7 11 AB 11 10 19 19 19	375 751 R 0 2 2 R 0 0 3 6 0 9	650 1641 H 1 2 3 DI' H 1 2 4 7 7 21	90 346 WILD 2B 0 1 1 VISION 2B 0 0 0 1 1 1 2	11 25 CARD 3B 0 0 0 N SERI 3B 0 0 0 0 0	16 127 RECC HR 0 0 0 IES RE HR 0 0 1 2 0 3	225 713 PRD RBI 0 2 2 CORD RBI 1 1 5 4 11	296 483 0 2 2 2 BB 1 1 1 0 0 3	220 656 0 2 2 SO 4 1 5 2 5 17	162 125 SB 0 0 SB 0 0 0 1	39 33 CS 0 0 0 0 0 0	.387 .356 .250 .444 .385 .250 .250 .250 .368 .368 .293	.376 .439 .250 .429 .364 .091 .200 .368 .737 .421 .410	18 46 SF 0 0 0 SF 0 0 1 0 0 0	31 13 SH 0 0 0 SH 0 0 1	15 37 HB 0 0 0 0 0 HB 0 0 0 0 0	13 16 0 0 0 0 0 0 0 0 0 0
MINC MAJO #Reha 2013 2020 WC To Year 2017 2018 2019 2021 DS TO Year 2019	R LEAGUE TOTAL R LEAGUE TOTALS bb Assignment Team/Opp. CLE/TB HOU/MIN OTALS Team/Opp. CLE/NYY CLE/HOU HOU/TB HOU/OAK HOU/CWS DTALS Team/Opp. HOU/NYY	AVG .298 .298 .250 .286 .273 AVG .091 .200 .211 .368 .368 .269	577 1430 1 2 3 3 5 4 4 19	2155 5512 AB 4 7 11 10 19 19 19 78 AB 23	375 751 R 0 2 2 2 2 R 0 0 3 3 6 0 9 LEAAR	650 1641 H 1 2 3 DIV H 1 2 4 7 7 7 21 GUE CI H	90 346 WILD 2B 0 1 1 VISION 2B 0 0 0 1 1 2 HAMP 2B	11 25 3B 0 0 0 N SER 3B 0 0 0 0 0 0 0 0 0 0 0 0 0 0 0 0 0 0	16 127 RECCC HR 0 0 0 1 1 2 0 3 3	225 713 ORD RBI 0 2 2 CORD RBI 1 1 5 4 11	296 483 0 2 2 2 BB 1 1 1 0 0 0 3	\$\frac{\sqrt{90}}{2}\$	162 125 SB 0 0 0 SB 0 0 1 1	39 33 CS 0 0 0 0 0 0 0 0	.387 .356 .250 .444 .385 .250 .250 .250 .368 .368 .293 .08P .407	.376 .439 .250 .250 .364 .991 .200 .368 .737 .421 .410 .304	18 46 SF 0 0 0 0 SF 0 1 0 0 0 1 1 SF	31 13 SH 0 0 0 SH 0 0 1 1	15 37 HB 0 0 0 0 0 0 0 0 0 0 0 0	13 16 0 0 0 0 0 0 0 0 0 0 0 0 0 0 0 0 0 0
MINC MAJO #Reha 2013 2020 WC TO 2018 2019 2020 DS TO Year 2019 2020 2021 DS TO Year 2019 2020 2020 2020 2020 2020 2020 2020	R LEAGUE TOTAL OR LEAGUE TOTALS to Assignment be assignmen	AVG .290 .291 .368 .269 .304 .346	577 1430 G 1 2 3 3 3 3 5 4 4 9 19	2155 5512 AB 4 7 11 10 19 19 19 78 AB 23 26	375 751 R 0 2 2 2 2 R 0 0 3 3 6 0 9 9 LEAAR 1 2	650 1641 H 1 2 3 3 DI' H 1 2 4 7 7 7 21	90 346 WILD 2B 0 1 1 1 VISION 2B 0 0 0 1 1 2 4 4 4 5 6 7 8 9 9 9 9 9 9 9 9 9 9 9 9 9	11 25 3B 0 0 0 N SERR 3B 0 0 0 0 0 0 0 0 0 0 0 0 0 0 0 0 0 0	16 127 RECCO HR 0 0 0 0 SES REE HR 0 0 0 3 3 HIP SE HR 0 1	225 713 0RD RBI 0 2 2 2 CCORE RBI 1 1 5 4 11 ERIES RBI 1 4	8B 0 2 2 2 8B 1 1 1 0 0 3 3 RECOO BB	\$\frac{\sqrt{90}}{2}\$	162 125 SB 0 0 0 0 SB 0 0 0 1 1 1	39 33 CS 0 0 0 0 0 0 0 0 0 0	.387 .356 .250 .444 .385 .250 .250 .250 .368 .368 .293 .407 .452	.376 .439 .5LG .250 .429 .364 .91 .200 .368 .737 .421 .410 .304 .462	\$\frac{18}{46}\$ \$\frac{5F}{0}\$ \$0\$ \$0\$ \$1\$ \$0\$ \$0\$ \$1\$ \$\$SF\$ \$0\$ \$0\$ \$0\$ \$0\$ \$0\$ \$0\$ \$0\$ \$0\$ \$0\$ \$	31 13 SH 0 0 0 0 0 1 1 1 SH 0 0 0	15 37 HB 0 0 0 0 0 0 0 0 0 0 0 0 0 0 0 0 0 0	13 16 0 0 0 0 0 0 0 0 0 0 0 0 0 0 0 0 0 0
MINC MAJO #Reha Year 2013 2020 WC To Year 2017 2019 2020 2021 DS TO Year 2019 2020 2021 2020 2021 2020 2021	R LEAGUE TOTAL OR LEAGUE TOTALS to Assignment be assignmen	AVG .250 .286 .273 AVG .091 .200 .211 .368 .368 .269 AVG .304	577 1430 1 2 3 3 5 4 4 19	2155 5512 AB 4 7 11 10 19 19 19 78 AB 23	375 751 R 0 2 2 2 2 R 0 0 3 3 6 0 9 LEAAR	650 1641 1 1 2 3 3 DIII H 1 2 4 4 7 7 7 2 21 GUE CI H 7	90 346 WILD 2B 0 1 1 1 VISION 2B 0 0 0 1 1 2 HAMP 2B 0	11 25 3B 0 0 0 N SERR 3B 0 0 0 0 0 0 0 0 0 0 0 0 0 0 0 0 0 0	16 127 RECCO HR 0 0 0 0 1 1 2 0 0 3 3 HHP SE HR	225 713 0RD RBI 0 2 2 CORE RBI 1 5 4 11 ERIES RBI 1	8B 0 2 2 2 8B 1 1 1 0 0 3 3 RECOO BB	\$\frac{\sqrt{90}}{2}\$	162 125 SB 0 0 0 0 SB 0 0 0 1 1 1 5 SB 0	39 33 CS 0 0 0 0 0 0 0 0 0 0 0 0 0 0 0 0 0 0	.387 .356 .250 .444 .385 .250 .250 .250 .368 .368 .293 .08P .407	.376 .439 .250 .250 .364 .991 .200 .368 .737 .421 .410 .304	\$\frac{18}{46}\$ \$\frac{46}{0}\$ \$\frac{0}{0}\$ \$\frac{0}{1}\$ \$\frac{0}{0}\$ \$\frac{0}{1}\$ \$\frac{0}{1}\$ \$\frac{0}{0}\$ \$\frac{0}{1}\$ \$\frac{0}{0}\$ \$\frac{0}{1}\$ \$\frac{0}{0}\$	31 13 SH 0 0 0 0 0 1 1 1 SH 0	15 37 HB 0 0 0 0 0 0 0 0 0 0 0 0	13 16 0 0 0 0 0 0 0 0 0 0 0 0 0 0 0 0 0 0
MINC MAJO #Reha 2013 2020 WC To Year 2017 2019 2020 2021 DS TO Year 2019 2020 2021 2020 2021 2020 2021	Team/Opp. CLE/NY CLE/NY CLE/NOUNC/CLE/NOUNC/CLE/NY CLE/NY CLE/NY CLE/HOU HOU/TB HOU/OAK HOU/CWS DTALS Team/Opp.	AVG .250 .298 AVG .250 .286 .273 AVG .991 .200 .211 .368 .368 .269 AVG .304 .304 .346 .269	577 1430 G 1 2 3 3 5 4 4 19 G G 6 6 7 6	2155 5512 AB 4 7 11 AB 11 10 19 19 19 23 26 26	375 751 R 0 2 2 2 R 0 0 0 3 3 6 0 9 LEAR R 1 2 2	6550 1641 1 2 3 3 DIII 1 2 2 4 7 7 21 1 7 9 9 7 23	90 346 WILD 2B 0 1 1 1 VISION 2B 0 0 0 1 1 2 2 HAMP 2B 0 0 0 1	11 25 CARD 3B 0 0 0 0 N SER 3B 0 0 0 0 0 0 0 0 0 0 0 0 0 0 0 0 0 0	16 127 RECCC HR 0 0 0 0 1 1 2 0 3 3 HIP SE HR 0 1 1	225 713 ORD RBI 0 2 2 2 CORD RBI 1 5 4 11 5 8 8 8 11 4 4 4 9	BB 1 1 1 0 0 3 3 RECOB BB 4 4 0 0	\$\frac{\$50}{2}\$ \$\frac{\$50}{2}\$ \$\frac{\$50}{2}\$ \$\frac{\$50}{5}\$ \$\frac{\$17}{7}\$ \$\frac{\$50}{4}\$ \$\frac{\$5}{5}\$	162 125 SB 0 0 0 0 SB 0 0 0 1 1 1	39 33 CS 0 0 0 0 0 0 0 0 0 0	.387 .356 .250 .444 .385 .250 .250 .368 .368 .293 .08P .407 .452 .269	.376 .439 .5LG .250 .429 .364 .991 .200 .368 .737 .421 .410 .304 .462 .308	\$\frac{18}{46}\$ \$\frac{46}{0}\$ \$\frac{0}{0}\$ \$\frac{0}{1}\$ \$\frac{0}{0}\$ \$\frac{0}{1}\$ \$\frac{0}{0}\$	31 13 SH 0 0 0 0 0 1 1 1 SH 0 0 0 0 0	15 37 HB 0 0 0 0 0 0 0 0 0 0 0 0 0 0 0 0	13 16 0 0 0 0 0 0 0 0 0 0 0 0 0 0 0 0 0 0
MINC MAJC #Reha 2013 2020 WC To 2017 2018 2020 2021 DS TO 2020 2021 LCS T	Team/Opp. CLE/TB HOU/MIN TEam/Opp. CLE/TB HOU/MIN OTALS Team/Opp. CLE/NY CLE/NY CLE/HOU HOU/TB HOU/OAK HOU/CWS DTALS Team/Opp. HOU/NYY HOU/TB HOU/TB HOU/OAK HOU/CWS TEAM/Opp. HOU/NYY HOU/TB HOU/B HOU/B HOU/B HOU/B HOU/BOS OTALS	AVG .250 .286 .273 AVG .250 .286 .273 AVG .200 .211 .368 .368 .269 AVG .346 .346 .350 .304 .346 .350 .307	577 1430 G 1 2 3 3 5 4 4 19 G 6 7 6	2155 55512 AB 4 7 7 111 100 19 19 78 AB 23 26 26 75	375 751 R 0 2 2 2 R 0 0 0 3 3 6 0 9 LEAM R 1 2 3 6	6550 1641 1 1 2 3 3 DII' H 1 2 2 4 4 7 7 2 2 1 GUE CCI H 7 9 9 7 2 3 W	90 346 WILD 2B 0 1 1 1 VISION 2B 0 0 0 1 1 2 2 HAMP 2B 0 0 0 1	11 25 CARD 3B 0 0 0 0 N SER 3B 0 0 0 0 0 0 0 0 0 0 0 0 0 0 0 0 0 0	16 127 PRECCC HR 0 0 0 0 0 3 3 HIP SE HR 0 0 1 2 0 0 1 1 2 0 1 1 1 1 1 1 1 1 1 1	225 713 PRD RBI 0 2 2 2 CCORE RBI 1 1 5 4 11 1 5 8 8 8 8 8 1 4 4 4 9 9	296 483 0 2 2 2 8B 1 1 0 0 3 3 8RECOI BB 4 4 4 0 0 8	220 656 0 2 2 2 SO 4 1 5 2 5 17 RD SO 4 5 5 17	162 125 SB 0 0 0 0 SB 0 0 0 1 1 1 SB 0 1 0	39 33 33 CCS 0 0 0 0 0 0 0 0 0 0 0	.387 .356 .250 .444 .385 .250 .250 .250 .250 .368 .293 .407 .452 .269 .381	.376 .439 .250 .429 .364 .991 .200 .368 .368 .421 .410 .304 .462 .308 .360	18 46 SF 0 0 0 0 1 1 SF 0 0 0 0 0 0 0 0 0 0 0 0 0 0 0 0 0 0	31 13 SH 0 0 0 0 0 0 1 1 SH 0 0 0 0 0 0 0 0 0 0 0 0 0 0 0 0 0 0	15 37 HB 0 0 0 0 0 0 0 0 0 0 0 0 0 0 0 0 0 0 0	13 16 0 0 0 0 0 0 0 0 0 0 0 0 0 0 0 0 0 0
MINC MAJC #Reha #Reha 2013 2020 WC TC 2017 2018 2019 2020 2021 DS TC Year 2019 2020 2021 LCS T	R LEAGUE TOTALS R LEAGUE TOTALS B LEAGUE TOTALS CLE/TB HOU/MIN OTALS Team/Opp. CLE/NYY CLE/HOU HOU/TB HOU/OAK HOU/CWS OTALS Team/Opp. HOU/NYY HOU/TB HOU/TB HOU/TB HOU/TB HOU/TB HOU/TB TEAM/OPP. TEAM/OPP.	AVG AVG .250 .286 .273 AVG .200 .211 .368 .368 .269 AVG AVG	577 1430 G 1 2 3 3 5 4 4 19 G G 7 6 7 6	2155 55512 AB 4 7 7 111 0 19 19 19 78 AB 23 26 75	375 751 R 0 2 2 2 R 0 0 0 3 3 6 0 9 9 LEAR 1 2 3 3 6	1641 H	90 346 WILD 2B 0 1 1 VISION 0 0 0 1 1 2 HAMP 2B 0 0 0 1 1 1	111 25 CARDD 3B 0 0 0 0 N SERI 3B 0 0 0 0 0 0 0 0 0 0 0 0 0 0 0 0 0 0	16 127 PRECCC HR 0 0 0 0 1 1 2 0 3 3 HIP SEE HR 0 1 1 1 1 1	225 713 DRD RBI 0 2 2 2 2 CCORE RBI 1 1 5 4 11 1 ERIES RBI 4 4 9	296 483 0 2 2 2 8 8 1 1 1 0 0 3 3 8 8 4 4 0 8 8 8 8 8 8 8 8 8 8 8 8 8 8 8	220 656 0 0 2 2 2 50 4 1 5 2 5 17 RD 5 5 14	162 125 0 0 0 5B 0 0 0 0 0 1 1 1 5B 8 0 0 1 1 1 5 5 5 8 8 8 8 9 8 9 8 9 1 1 1 1 1 1 1 1 1 1 1	39 33 33 CS 0 0 0 0 0 0 0 0 0 0 0 0 0 0 0 0 0 0	.387 .356 .250 .444 .385 .250 .250 .250 .368 .368 .293 .407 .407 .407 .269 .381	.376 .439 .250 .429 .364 .91 .200 .368 .737 .410 .410 .5LG .304 .462 .308 .360 .360 .360 .360 .360 .360 .360 .360	18 46 SF 0 0 0 0 1 1 SF 0 0 0 SF SF SF SF 0 0 0 0 0 0 0 0 0	31 13 SH 0 0 0 SH 0 0 0 0 0 0 0 0 0 0 0 0 0 0	HB 0 0 0 0 0 0 0 0 0 1 1 0 0 1 1 HB	13 16 0 0 0 0 0 0 0 0 0 0 0 0 0 0 0 0 0 0
MINC MAJO: #Reha M	Team/Opp. Team/Opp. CLE/NY CLE/HOU HOU/MIN Team/Opp. CLE/NYY CLE/HOU HOU/TB HOU/CWS Team/Opp. Team/Opp. Team/Opp. CLE/NYY CLE/HOU HOU/TB HOU/CWS Team/Opp. HOU/NYY HOU/TB HOU/BOS Team/Opp. HOU/BOS Team/Opp. HOU/WSH	AVG .250 .286 .273 AVG .298 .298 .293 .293 .200 .211 .200 .211 .304 .304 .304 .304 .304 .304 .307 .3	577 1430 G 1 2 2 3 6 G 3 3 5 4 4 4 19 G 6 7 7 6 7	2155 55512 AB 4 7 11 11 10 19 19 19 19 78 AB 23 26 26 75	375 751 R 0 2 2 2 R 0 0 0 3 3 6 0 9 LEAM R 1 2 3 6	650 1641 H 1 2 2 3 DIV H 1 2 4 4 7 7 7 21 SUE CI H 7 9 7 7 23	90 346 WILD 2B 0 1 1 1 VISION 0 0 0 1 1 2 HAMP 2B 0 0 0 1 1	11 25 3B 0 0 0 0 N SERI 3B 0 0 0 0 0 0 0 0 0 0 0 0 0 0 0 0 0 0	16 127 RECC HR 0 0 0 0 1 1 2 0 3 3 HIP SE HR 0 1 1 2 0 1 1 1 1 1 1 1 1 1 1 1 1 1 1 1	225 713 PRD RBI 0 2 2 2 CCORE RBI 1 1 5 4 11 1 5 8 8 8 8 8 1 4 4 4 9 9	296 483 0 2 2 2 1 1 1 0 0 0 3 3 8 8 8 8 8 4	\$\frac{\$\sigma 0}{2}\$ \$\frac{\$\sigma 0}{2}\$ \$\frac{2}{2}\$ \$\frac{\$\sigma 0}{4}\$ \$\frac{1}{5}\$ \$\frac{5}{5}\$ \$\frac{17}{17}\$ \$\frac{\$\sigma 0}{5}\$ \$\frac{4}{5}\$ \$\frac{5}{5}\$ \$\frac{14}{4}\$ \$\frac{50}{3}\$	162 125 SB 0 0 0 0 0 0 0 1 1 1 SB 0 0 0 0 1 1 1	39 33 33 CS 0 0 0 0 0 0 0 0 0 0 0 0 0 0 0 0 0 0	.387 .356 .250 .444 .385 .250 .250 .368 .368 .293 .407 .452 .269 .381 .938 .938 .938 .938 .938 .938 .938 .938	.376 .439 .250 .429 .364 .911 .200 .308 .737 .421 .410 .304 .308 .308 .360 .308 .308	18 46 46 0 0 0 0 0 1 1 SF 0 0 0 0 SF 0 0	31 13 SH 0 0 0 0 0 0 1 1 1 SH 0 0 0 0 0 0 0 0 0 0 0 0 0 0 0 0 0 0	15 37 HB 0 0 0 0 0 0 0 0 0 0 0 1 1 0 1 1	13 16 0 0 0 0 0 0 0 0 0 0 0 0 0 0 0 0 0 0
MINC MAJC #Reha 1	R LEAGUE TOTALS R LEAGUE TOTALS B LEAGUE TOTALS CLE/TB HOU/MIN OTALS Team/Opp. CLE/NYY CLE/HOU HOU/TB HOU/OAK HOU/CWS OTALS Team/Opp. HOU/NYY HOU/TB HOU/TB HOU/TB HOU/TB HOU/TB HOU/TB TEAM/OPP. TEAM/OPP.	AVG AVG .250 .286 .273 AVG .200 .211 .368 .368 .269 AVG AVG	577 1430 G 1 2 3 3 5 4 4 19 G G 7 6 7 6	2155 55512 AB 4 7 7 111 0 19 19 19 78 AB 23 26 75	375 751 R 0 2 2 2 R 0 0 0 3 3 6 0 9 9 LEAR 1 2 3 3 6	1641 H	90 346 WILD 2B 0 1 1 VISION 0 0 0 1 1 2 HAMP 2B 0 0 0 1 1 1	111 25 CARDD 3B 0 0 0 0 N SERI 3B 0 0 0 0 0 0 0 0 0 0 0 0 0 0 0 0 0 0	16 127 PRECCC HR 0 0 0 0 1 1 2 0 3 3 HIP SEE HR 0 1 1 1 1 1	225 713 DRD RBI 0 2 2 2 2 CCORE RBI 1 1 5 4 11 1 ERIES RBI 4 4 9	296 483 0 2 2 2 8 8 1 1 1 0 0 3 3 8 8 4 4 0 8 8 8 8 8 8 8 8 8 8 8 8 8 8 8	220 656 0 0 2 2 2 50 4 1 5 2 5 17 RD 5 5 14 5 5	162 125 0 0 0 5B 0 0 0 0 0 1 1 1 5B 8 0 0 1 1 1 5 5 5 8 8 8 8 9 8 9 8 9 1 1 1 1 1 1 1 1 1 1 1	39 33 33 CS 0 0 0 0 0 0 0 0 0 0 0 0 0 0 0 0 0 0	.387 .356 .250 .444 .385 .250 .250 .250 .368 .368 .293 .407 .407 .407 .269 .381	.376 .439 .250 .429 .364 .91 .200 .368 .737 .410 .410 .5LG .304 .462 .308 .360 .360 .360 .360 .360 .360 .360 .360	18 46 SF 0 0 0 0 1 1 SF 0 0 0 SF SF SF SF 0 0 0 0 0 0 0 0 0	31 13 SH 0 0 0 SH 0 0 0 0 0 0 0 0 0 0 0 0 0 0	HB 0 0 0 0 0 0 0 0 0 1 1 0 0 1 1 HB	13 16 0 0 0 0 0 0 0 0 0 0 0 0 0 0 0 0 0 0

BRANTLEY CAREER TRANSACTIONS

- Selected by Milwaukee in the seventh round of the June 2005 draft.
- Acquired by Cleveland from Milwaukee as a PTBNL along with IF Matt LaPorta, LHP Zach Jackson and RHP Rob Bryson in exchange for LHP CC Sabathia on July 7, 2008; named on Oct. 3, 2008.
- On Injured List, Aug. 26-Nov. 2, 2011 (right wrist inflammation).
- On Injured List, April 3-25, 2016 (right shoulder surgery).
- On Injured List, May 14-Nov. 7, 2016 (right shoulder inflammation).
- On Injured List, June 19-26, 2017 (right ankle sprain).

® HOUSTON ★ASTROS

- On Injured List, Aug. 9-Sept. 30, 2017 (sprained right ankle).
- On Injured List, March 29-April 6, 2018 (right ankle surgery).
- Signed by Houston as a free agent on Dec. 19, 2018.
- On Injured List, Aug. 15-22, 2020 (right quad discomfort).
- Re-signed by Houston as a free agent on Jan. 25, 2021.
- On Injured List, May 28-June 8, 2021 (right hamstring tightness).
- On Injured List, Sept. 15-29, 2021 (right knee soreness).
- On Injured List, June 28-Nov. 6, 2022 (right shoulder surgery).

BRANTLEY GAME HIGHS

Hits:	4 (18x) last, June 13, 2021 at Minnesota
Home Runs:	2 (7x) last, Aug. 15, 2019 at Oakland
RBI:	5 July 7, 2013 vs. Detroit
Stolen Bases:	
Longest Hitting Streak:	22 May 20-June 15, 2012
Career Grand Slams (3):	May 1, 2018 vs. TEX (Keone Kela)
	May 11, 2018 vs. KC (Jason Hammel)
	June 17, 2022 vs. CWS (Matt Foster)

	LEAC	OFF H	R		PINC	H-HIT I	HR		WALK	OFF I	HR
No.	Date	Opp.	Pitcher	No.	Date	Opp.	Pitcher	No.	Date	Opp.	Pitcher
1	7/8/10	@TB	Davis	none	:			1	5/19/14	DET	Alburquerque
								2	8/3/14	TEX	Klein
								3	9/5/19	SEA	Wisler

		BR	ANTLEY	CAREER F	IELDING										
YEAR	POSITION PCT. G PO A E TC														
2022	Outfield	1.000	29	59	1	0	60	0							
TOTALS	Outfield	.993	1263	2299	64	16	2379	14							



ALEX BREGMAN

R/R

Born: 3/30/94 in Albuquerque, NM

Opening Day Age: 29

Contract Status: Signed through 2024

Acquired: Selected in the first round (second overall) of the June 2015 draft.

Resides: Houston TX ML Service: 6.070

CAREER HIGHLIGHTS

- The two-time ALL-STAR (2018-19), 2018 All-Star Game MVP and 2019 Silver Slugger Award winner has hit .277 (818x2945) with 207 doubles, 12 triples, 140 homers, 490 RBI, 36 steals and an .872 OPS (.375 OBP/.497 SLG) in 805 games over parts of seven Major League seasons, all with the Astros.
- Is currently signed to one of the largest contracts in Astros history, a five-year deal that will keep Bregman in an Astros uniform through 2024... officially signed the deal on March 22, 2019.
- Has proven himself as a winner...in his six full seasons with the Astros (2017-22), has led the club to the ALCS in every season, making four World Series appearances and winning two Championships.
- Has a flair for the dramatic, as evidenced by his 15 career postseason homers, 13 of which were hit off former All-Stars or pitchers to eventually be selected to an All-Star Team...his 15 career postseason homers and 47 career postseason RBI are the most in Major League history by a third baseman...additionally, his six World Series homers and 19 RBI are also the most by a third baseman all-time in MLB history.
- Is known for his plate discipline, compiling 440 career walks compared to just 473 career strikeouts... walked 87 times and struck out 77 times in 2022. ranking him third in walk to strikeout ratio (1.13) in the AL...has finished in the top three in that category in the AL on three occasions (2018, 2019, 2022).
- After a pair of injury plagued seasons (202-21), returned to health in 2022 to play in 155 games, posting an .820 OPS...led the club in games played and in plate appearances (656), while hitting 38 doubles, 23 homers and driving in 93 RBI.
- Had his best season in 2019, when he finished second in the AL MVP race after becoming the fifth player in MLB history to reach the following totals in a single season: 41 HR, 119 walks, and 37 doubles with 83 strikeouts-or-fewer...joined Barry Bonds (1993), Ted Williams (1949), Lou Gehrig (1936) and Babe Ruth (1924, 1921) as the only players ever to reach those totals in a single season.
- Became the first player in Astros history to receive the All-Star Game Ted Williams MVP Award when he hit a go-ahead homer in the 10th inning of the 2018 All-Star Game to lead the AL to a an 8-6 win...also participated in the 2018 Home Run Derby, the first of his Major League career.

NOTES

- Graduated from Albuquerque Academy HS in New Mexico in 2012...as a junior in 2011, was named firstteam All-State and set a New Mexico record with 19 homers, while also hitting .678 on the season...was projected to be a first round pick heading into his senior year, but broke a bone in his right hand in his fifth game of his senior year, ending his season...after that season, was taken by Boston in the 29th round of the 2012 MLB Draft but did not sign and opted to attend LSII
- In three seasons at LSU, hit .337 with 56 doubles, 10 triples, 21 homers, 148 RBI, 153 runs and 66 steals... during his junior year in 2015, was a First-Team All-American, Gold Glove Award winner and a Golden Spikes Award finalist...while at LSU, played in the 2015 College Classic at Minute Maid Park and was named to the All-Tournament Team.
- Was selected by the Astros with the second overall pick in the 2015 MLB Draft...that draft pick was awarded to the Astros as compensation for not signing the first overall pick in the 2014 draft (LHP Brady Aiken)...signed by Astros scout Justin Cryer.
- Has become a staple in all facets in the Houston community in his six-plus seasons in the Majors... entered the local food and beverage market in 2021 after partnering with Sadie's Restaurant (NM) to create Breggy Bomb Salsa, which hit Houston area stores that season...the salsa has two flavors: Hot and Not as Hot...he followed that up with the creation of Breggy Bomb BBQ sauce and rub, which went on sale in 2022...the BBQ sauce is available at concession stands in the ballpark.
- IN THE COMMUNITY: Bregman's well-known work ethic extends to his charity work, doing all his service through the Bregman Cares Charity...over the last few years. Alex and his wife Reagan, have helped to raise close to \$2 million dollars to assist those in need in the Greater Houston area and beyond...he's made water donations during winter storms, food donations during the COVID epidemic, and has donated iPads to elementary schools that have Autism classrooms, and much more...Bregman's outreach efforts also include supporting youth baseball and softball and homeless relief efforts...for this work, was named the Astros Roberto Clemente Award nominee three straight years (2019-21).

BREGMAN, ALEX

RONTOFFICE ASTROS





INUTE MAID

• Was named the 2016 USA TODAY Minor League Player of the Year, becoming the first player in Astros history to receive the award (created in 1988)...was also named the 2016 Astros Minor League Player of the Year, 2016 ESPN.com Prospect of the Year, 2016 MLB Pipeline Hitter of the Year and a 2016 Baseball America Minor League All-Star...was a 2016 Texas League Midseason All-Star and started at third in the 2016 SiriusXM All-Star Futures Game, falling a home run shy of the cycle in a 3x5 performance.

GOLDE

Entered the 2016 season ranked as the Astros top prospect, the No. 9 shortstop prospect in baseball and the No. 21 prospect in the game, per MLB. com...was also named the Astros No. 3 prospect and the organization's best defensive infielder by *Baseball America* prior to 2016...was tabbed by ESPN.com as the No. 1 overall prospect in the game in their 2016 midseason top-50 prospects report.

2022 SEASON:

HOUSTON * ASTROS

- Finished the season batting .259 (142x548) with 23 home runs, 93 RBI, 38 doubles, 87 walks and an .820 OPS (.366 OBP. / .454 SLG).
- In the AL, ranked second in walks (87), fifth in runs (93), tied for eighth in RBI (93) and tied for 10th in doubles (39)...his 1.13 BB/K ratio ranked third in AL (87 walks, 77 strikeouts).
- He and his wife Reagan had their first child, a son named Knox, on Aug. 1...returned to the lineup on Aug. 2 and after that date hit .290 (56x193) with 13 doubles, 10 HR, 38 RBI, a .394 OBP, a .513 SLG and a .907 OPS in 56 games.
- · Made his fifth-career OPENING DAY roster.
- Named the AL Player of the Week for April 7-10... was his second career weekly award (July 2018).
- Recorded two 19-game on-base streaks (May 22-June 13, Aug. 28-Sept. 19).
- Was named the AL Player of the Month for August... for the month, he led the AL in OPS (1.133), SLG (.681) and runs (27), and was tied for third in RBI (22).

- In the postseason, he batted .294 (15x51) with seven runs, five doubles, three home runs, 11 RBI, six walks and a .948 OPS (.379 OBP/.569 SLG).
- Had a great POSTSEASON, combining to hit .294 (15x51) with five doubles, three homers, 11 RBI and a .948 OPS...was great in all three rounds, posting a .975 OPS in the ALDS, a .975 OPS in the ALCS and a .908 OPS in the World Series...homered once in each series, driving in three-plus RBI in each round.
- Became the MLB's all-time leader in postseason home runs (15) and RBI (47) by a third baseman, passing Chipper Jones (39) and Justin Turner (42) on the all-time RBI list this postseason.
- Has 19 career WS RBI, the most by a third baseman in MLB history...surpassed Home Run Baker (18 RBI from 1910-21) in the 2022 World Series...also has six career World Series home runs, which is also the most by a third baseman in MLB history.

2021 SEASON:

- Played in 91 games, batting .270 (94x348) with a .777 OPS (.422 SLG/ .355 OBP).
- Made his fifth career OPENING DAY roster and start at third base...went 2x4 with a double, homer and two RBI on Opening Day (April 1 at OAK).
- Started the season with four straight multi-hit games...tied the club record for most consecutive multi-hit games to begin a season, reached by Willy Taveras (2005), Richard Hidalgo (2004), Craig Biggio (1997) and Enos Cabell (1976).
- Recorded a 20-game on-base streak (May 10-June 2), which was a team-high.
- Went on the IL on June 17 with a strained left quad, which sidelined him into late August...returned on Aug. 25 after missing 58 team games.

- In the POSTSEASON, hit .217 (13x60) with nine runs, two doubles, one home run and seven RBI... upped his career postseason RBI total to 36.
- Played in 16 postseason games this year, upping his career total to 73, which ties for the third most in franchise history with Yuli Gurriel behind only Jose Altuve and Carlos Correa.
- After making 16 starts together this postseason, Bregman, 2B Jose Altuve, SS Carlos Correa and 1B Yuli Gurriel reached a Major League record for the most postseason games together than any four teammates in MLB history (73 games)...in Game 2 of the World Series, the Astros group surpassed the quintet of Derek Jeter, Bernie Williams, Tino Martinez and Paul O'Neill, which started 68 postseason games for the Yankees (1996-2001).
- Had surgery on his right wrist on Nov. 8, 2021.

2020 SEASON:

- Posted an .801 OPS (.350 OBP/.451) during 42 regular season games in the 60-game season.
- OPENING DAY: Made his fourth-career, and fourthconsecutive, Opening Day start at third base.
- Tied the longest season-opening on-base streak in club history (25 games), a mark previously reached by Jordan Schafer (2012) and Denis Menke (1969).
- Dealt with one stint on the Injured List due to right hamstring discomfort (Aug. 20-Sept. 8)...was heating up prior to his IL stint, as he was on a ninegame hitting streak (.393 batting average, 1.157 OPS) prior to his IL placement.
- Recorded the 100th home run of his career on July 27 vs. SEA in what was his 521st career game.

Hit .220 (11x50) with one homer and two RBI in 13
 POSTSEASON games...drove in the Astros first run of the ALDS for the third time in a four-season span, as he put Houston on the board in Game 1 with a solo homer off Chris Bassitt.

2019 SEASON:

HOUSTON*ASTROS

- Finished second in the AL MVP race in what was his second consecutive All-Star season...named the Astros Team MVP by the Houston Chapter of the BBWAA, a Second-Team All-MLB selection, and won his first career Silver Slugger Award.
- Joined Barry Bonds (1993), Ted Williams (1949), Lou Gehrig (1936) and Babe Ruth (1924, 1921) as the only players in MLB history to reach the following totals in a single season: 41 homers, 119 walks, and 37 doubles with 83 strikeouts-or-fewer.
- Became the sixth third baseman in MLB's modern era (since 1900) to post a 1.000 OPS season at 25 years or younger, joining Adrian Beltre (2004), Troy Glaus (2000), Jim Thome (1996), Dick Allen (1966) and Eddie Matthews (1953-55).
- Led the AL in WAR (8.4, Baseball-Reference), the second-highest total by a position player in Astros history (Craig Biggio, 9.4 WAR in 1997).
- Recorded the seventh 40-homer season in Astros history, joining Jeff Bagwell (47 in 2000; 43 in 1997; 42 in 1999), Lance Berkman (45 in 2006; 42 in 2002) and Richard Hidalgo (44 in 2000).
- Led the AL in BB (119) and ranked second in OBP (.423), third in OPS (1.015), third in SLG (.592), tied for third in HR (41), fourth in R (122) and fifth in RBI (112).
- Posted the lowest swing rate on pitches outside the strike zone in the Majors (18.8%)...posted the second-lowest overall swing rate in the Majors, regardless of pitch location (35.1%).
- Played 99 games at third base (91 starts) and made a career-high 65 appearances at shortstop with a career-high 59 starts at the position...ranked third among AL third basemen in defensive runs saved (7)...ranked third among AL shortstops in fielding percentage (.986, min. 50 games).
- · Made his third-career **OPENING DAY** roster.
- Celebrated his 25th birthday on March 30 at TB with a solo HR in the 1st inning.
- Tied the franchise record for most consecutive games with a walk (11 games, April 20-30), tying Joe Morgan (1970) and Jimmy Wynn (1969)...drew 13 walks during his streak.

- Led the AL with 12 homers in May, setting a club record for homers in a single month of May.
- Posted three multi-HR games in May and also had a stretch where he homered in three straight games.
 - Tallied four RBI in consecutive games from May 4-5, tying the club record for most consecutive games with at least four RBI.
 - Was voted a starter for the ALL-STAR GAME for the first time in his career...went 1x2 with a run scored in the 2019 All-Star Game at Progressive Field in a start at third base...scored the first run of the game.
 - Ranked second in the Majors in OPS following the All-Star Break (1.134), a new club record for OPS following the All-Star Break...led the Majors in OBP after the All-Star Break (.463).
 - Was named the AL Player of the Month for August, his second-career Player of the Month award...led AL hitters in batting average (.404), RBI (31) and OBP (.487), while ranking tied for first in doubles (14) and third in OPS (1.235)...set a club record for doubles in August (14)...in Sept., led the AL in OPS (1.239), OBP (.486), SLG (.753).
- Hit .234 (15x64) with four HR, 12 RBI and an .832 OPS (.364 OBP/.469 SLG) in 18 POSTSEASON games.
 - WORLD SERIES VS. WSH: Homered three times in the World Series, giving him five World Series homers in his career...posted eight RBI in the Fall Classic, tying Troy Glaus (2002) for the most RBI in a single WS by a third baseman in MLB history.
- Had an epic Game 4 at WSH, going 3x5 with a grand slam and five total RBI...was the 20th grand slam in WS history, and the second in Astros postseason history (Berkman, Game 4 2005 NLDS).
- Set a single-game World Series record for RBI by a third baseman, and marked the 25th five-RBI game in World Series history (first by an AL player since Hideki Matsui had 6 RBI in Game 6 of the 2009 WS).
- Became the 11th player in MLB history to record at least three hits, a homer and five RBI in a WS game, and the first since Albert Pujols (Game 3 2011 WS).

2018 SEASON:

- Was named the Astros Most Valuable Player by the Houston Chapter of the BBWAA and was named an All-Star for the first time in his career.
- Was the MVP of the 2018 All-Star Game, received an AL Player of the Month Award (June) and an AL Player of the Week award (June 25-July 1)...was also the Astros finalist for the 2018 Hank Aaron Award.
- Became the first player in MLB history to record 30 homers and 50 doubles in a season while playing the majority of his games at third base.
- Became the fourth player in MLB history with a 50-double, 30-homer season prior to turning 25 years old, joining Albert Pujols (2003-04), Alex Rodriguez (1996) and Lou Gehrig (1927).
- Joined Lou Gehrig (1927) as the only players in MLB history to record a season with at least 50 doubles, 30 homers, 90 walks and 10 stolen bases.
- Led the Majors with 51 doubles, tying the thirdmost in club history for a single season with Craig Biggio (1998), behind Biggio's 1999 season (56) and Lance Berkman's 2001 season (55).

OACHING STAFF



INREVIE

2023 OPPONENTS

RECORDS

AINING

MEDIA

NUTE MAID PARK · Recorded 83 XBH, the second-most in the AL.

GOLDE

HOUSTON * ASTROS

- Ranked third in the AL in WAR (8.3) behind Mike Trout (10.6) and Mookie Betts (9.5), per STATS Inc.
- Ranked among the top-five AL players in walks (3rd), on-base percentage (4th), runs (5th), OPS (5th) and RBI (T-5th).
- Joined Lance Berkman (2001) as the only players in Astros history with a 50-double, 30-HR season.
- Led the American League with three walkoff hits and was responsible for four of the Astros walkoff wins (three hits and reached on an E3).
- Ended the season on a 56-game road on-base streak, setting a new club record (previously 51 games set by Jeff Bagwell from 1998-99).
- Reached base safely in 145 games, tying the thirdmost games reaching base in a single year in club history, last reached by Lance Berkman in 2004.
- Made his second-career OPENING DAY roster and made his second-consecutive Opening Day start.
- Combined to hit three straight home runs with George Springer and Jose Altuve on June 20 vs. TB.
- Went 4x5 with three doubles and a two-run homer on June 26 vs. TOR...became the fourth player in Astros history to have a game with four extra-base hits, joining Jose Altuve (May 17, 2017 at MIA), Jeff Bagwell (June 14, 1996 at SF) and Kevin Bass (June 27, 1987 at SF)...joined Larry Gardner (1922) as the only third basemen in AL history with three doubles and a home run in a single game.
- Recorded seven consecutive extra-base hits over a two-game span from June 26-27, tying the most extra-base hits over a two-game span in MLB history...became the first player in club history to record five doubles over a two-game span...at 24 years old, became the youngest player in MLB history to do so, surpassing Hall of Famer Red Schoendienst (25 in 1948, per STATS Inc.).
- Won his first-career AL Player of the Month award in June...along with Evan Gattis, set a new franchise record for RBI in a single month of June with 30... per ESPN Stats & Info, became the third player in franchise history to post 10+ homers and 30+ RBI in a single month, joining Jeff Bagwell (May 1996, Aug. 2000) and Richard Hidalgo (Sept. 2000)...named the AL Player of the Week (June 25-July 1) on the same day he was named AL Player of the Month.

- Was named to his first-career ALL-STAR Team via the player vote...named the 2018 ASG MVP after hitting a go-ahead homer in the 10th inning in what ended up being an 8-6 win for the AL... became the first player in club history to be named the MVP of an All-Star Game...hit back-to-back homers with George Springer in the All-Star Game, becoming the first pair of teammates to do so since Steve Garvey and Jimmy Wynn of the Dodgers in the 1975 All-Star Game (ESPN Stats & Info).
- Became the fifth player in club history to participate in a Home Run Derby, joining Lance Berkman (2002, 2004, 2006, 2008), Jeff Bagwell (1994, 1996-97, 1999), Moises Alou (1998) and Glenn Davis (1989).
- Reached 100 career doubles on Sept. 7 at BOS in his 342nd career game in the Majors...reached 100 doubles, 50 HR and 200 RBI in the fourth-fewest amount of games by any player since 1920...the only players to do it faster: Ted Williams (341g), Chuck Klein (317g) and Hank Greenberg (315g).
- POSTSEASON: In eight games, batted .292 (7x24) with two doubles, two HR, five RBI, 11 walks, three hit-by-pitches and a 1.178 OPS (.553 OBP/.625 SLG).
- Reached base 20 times over the first six games of the postseason, tying a MLB record for times reaching base in any six-game span in the postseason (also Lou Gehrig, 1928-32; David Ortiz, 2007).
- ALDS VS. CLE: Hit a solo HR off Corey Kluber to put Houston up 1-0 in Game 1 of the ALDS, marking the second-straight year that he scored and drove in the club's first run of the postseason (homered in Game 1 of the 2017 ALDS vs. BOS).
- Homered off Trevor Bauer in Game 2 of the ALDS, becoming the third player in club history to HR in each of the first two games of a single postseason... also Colby Rasmus (2015) and Ken Caminiti (1999).
- ALCS VS. BOS: Walked three times in Game 1, tying the franchise record for walks in a postseason game, last accomplished by George Springer in Game 5 of the 2017 World Series
- Recorded seven assists in Game 1, the most by a third baseman in a game in ALCS history.
- Drew three walks in Game 2, joining Jimmy Sheckard (1910) as the only players in MLB history to record at least three walks in consecutive postseason games.

2017 SEASON:

- Led the Astros with 155 games played...became the third player in AL history to reach 39 doubles, five triples, 19 homers, 17 steals and 55 walks in a season at age 23 or younger.
- Led AL third basemen in fielding percentage (.970), making 10 errors in 337 total chances.
- Made his first-career OPENING DAY roster and start...at 23 years, four days old, became the youngest third baseman in club history to start on Opening Day (April 3 vs. SEA).
- Tied a club record by recording an extra-base hit in 10 consecutive games from July 30-Aug. 9 (also Richard Hidalgo in 2000).

- Homered in each of his first two career games at Fenway Park from Sept. 28-29 at BOS.
- Hit .208 (15x72) with three doubles, four homers and 10 RBI in 18 starts at third base in the POSTSEASON.
 - Homered off LHP Chris Sale in Game 1 of the ALDS in what was his first career postseason plate appearance...became the fourth Astros player to homer in his first career postseason plate appearance, joining Raúl Chávez (Game 2 of the 2007 NLDS), Jason Lane (Game 1 of the 2004 NLDS) and Glenn Davis (Game 1 of the 1986 NLCS)...per ESPN Stats & Info, became the second-youngest player in Astros history to hit a postseason homer (Carlos Correa, 21, 2015).

- Became the youngest third baseman in club history to start a postseason game.
- Hit a game-tying, solo homer off Chris Sale in the 8th inning of Game 4.
- Became the fourth-youngest AL player to homer in a series clinching game in postseason history... the only players to do it at a younger age: Mickey Mantle (1952 World Series), Charlie Keller (1939 World Series) and Joe DiMaggio (1937 World Series).
- WORLD SERIES VS. LAD: Became the second player in MLB history to record an RBI in each of his first five career games in the World Series, joining Amos Otis (1980).
- Became the eighth player to hit multiple HR in a single World Series at age 23 or younger, joining Hank Aaron (1957), Charlie Keller (1939), Goose Goslin (1924), Lenny Dykstra (1986), Reggie Smith (1967), Mickey Mantle (1952-53), Jimmie Foxx (1929).
- Homered off LHP Clayton Kershaw in Game 1 of the World Series, becoming the youngest player to homer for an AL team in the World Series since Manny Ramirez in 1995.
- Hit a walkoff RBI-single off Kenley Jansen in Game 5
 of the World Series...was the 57th walkoff win in WS
 history, the first for the Astros, and the first since Eric
 Hosmer's sac-fly in Game 1 of the 2015 World Series.

2016 SEASON:

- · Made his MLB debut with the Astros in July.
- Named the Astros Minor League Player of the Year, ESPN.com Prospect of the Year, USA TODAY Minor League Player of the Year, MLB Pipeline Hitter of the Year and a Baseball America Minor League All-Star.
- Began his career in the Majors just 1x32 (.031) over his first eight games...after that stretch, batted .308 (52x169) with eight homers, 32 RBI, and a .917 OPS (.355 OBP/.562 SLG) over his last 41 games of 2016.
- Made 48 starts with Houston: 40 at third base, four at shortstop, three at designated hitter and one at 2B.
- Among AL rookies with at least 200 at-bats, ranked fifth in OPS (.791), fourth in slugging (.478), ninth in RBI (34) and tied for 11th in homers (8).
- Was selected to the Major League roster on July 25 and made his Major League debut that night vs. the Yankees at Minute Maid Park.
- Recorded his first Major League hit on July 31 at DET.
- On Aug. 5 vs. TEX, went 3x5, becoming the youngest third baseman in club history (22 years, 129 days old) to record a three-hit game.

MINOR LEAGUE CAREER:

- Spent parts of just two seasons in the minor leagues...began his pro career in 2015 after signing with the Astros on June 25.
- In 2016, played in just 80 minor league games at Double A Corpus Christi (62g) and Triple A Fresno (18g) prior to his promotion to the Majors in July.
- Was a 2016 Texas League Midseason All-Star...led all Double A players in OPS (.975) prior to his promotion to Triple A on June 30.
 - Participated in the 2016 SiriusXM All-Star Futures Game, falling a home run shy of the cycle, going 3x5 with a double and a triple in a start at third base.

PERSONAL:

 Resides in Houston, Texas, with his wife, Reagan, and son, Knox.

	ALEXANDER DAVID BREGMAN																			
Year																Е				
2015	Quad Cities (A)	.259	29	112	18	29	5	0	1	13	17	13	5	2	.368	.330	1	0	3	8
	Lancaster (A)	.319	37	160	19	51	8	4	3	21	12	17	8	4	.364	.475	3	2	1	8
2016	Corpus Christi (AA)	.297	62	236	54	70	16	2	14	46	42	26	5	3	.415	.559	0	1	6	11
	Fresno (AAA)	.333	18	78	17	26	6	0	6	15	5	12	2	1	.373	.641	0	0	0	2
	HOUSTON	.264	49	217	31	53	13	3	8	34	15	52	2	0	.313	.478	- 1	0	0	10
2017	HOUSTON	.284	155	556	88	158	39	5	19	71	55	97	17	5	.352	.475	7	1	7	14
2018	HOUSTON	.286	157	594	105	170	51	1	31	103	96	85	10	4	.394	.532	3	0	12	16
2019	HOUSTON	.296	156	554	122	164	37	2	41	112	119	83	5	1	.423	.592	8	0	9	11
2020	HOUSTON	.242	42	153	19	37	12	1	6	22	24	26	0	0	.350	.451	- 1	0	2	2
2021	HOUSTON	.270	91	348	54	94	17	0	12	55	44	53	1	0	.355	.422	4	0	4	8
	Sugar Land (AAA)#	.250	11	36	6	9	3	0	1	5	7	2	0	0	.386	.417	0	0	1	1
2022	HOUSTON	.259	155	548	93	142	38	0	23	93	87	77	1	2	.366	.454	10	0	11	_ 7
MINO	OR LEAGUE TOTALS	.297	157	622	114	185	38	6	25	100	83	70	20	10	.388	.498	4	3	11	30
	OR LEAGUE TOTALS	.277	805	2954	512	818	207	12	140	490	440	473	36	12	.375	.497	34	1	45	68

PARK

		 г .		n.	ТΠ	•	ni
BREGMAN II	M I	 - 1	и I	~	I 🔨	1	ши
	N .	ь.	ΓU	u	IΟ	w	UN

Щ:н	CEMENT	THE		LAST	ROS.	WIL	D CAF	RD SEI	RIES R	ECOR	D		y 15 T	HEF	END	V V -	THE		TVX	
Year	Team/Opp.	AVG	G	AB	R	Н	2B	3B	HR	RBI	BB	SO	SB	CS	OBP	SLG	SF	SH	НВ	E
2020	HOU/MIN	.143	2	7	0	1	0	0	0	0	2	0	0	0	.333	.143	0	0	0	0
						DI	VISIO	N SER	IES RE	CORD	,									
Year	Team/Opp.	AVG	G	AB	R	Н	2B	3B	HR	RBI	BB	so	SB	CS	OBP	SLG	SF	SH	HB	E
2017	HOU/BOS	.208	4	18	3	4	1	0	2	2	0	3	0	0	.222	.611	0	0	0	0
2018	HOU/CLE	.556	3	9	5	5	1	0	2	4	4	1	0	0	.714	1.333	0	0	1	0
2019	HOU/TB	.353	5	17	6	6	2	0	1	3	3	6	1	0	.450	.647	0	0	0	1
2020	HOU/OAK	.400	4	15	5	6	1	0	1	2	2	1	0	0	.500	.667	0	0	1	1
2021	HOU/CWS	.375	4	16	4	6	1	0	0	4	2	6	0	0	.444	.438	0	0	0	1
2022	HOU/SEA	.333	3	15	1	5	1	0	1	3	1	2	0	0	.375	.600	0	0	0	0
DST	OTALS	.356	23	90	24	32	7	0	7	18	12	19	1	0	.442	.667	0	0	2	3
						СНАМ	PION:	SHIP S	SERIES	RECO	ORD									
Year	Team/Opp.	AVG	G	AB	R	Н	2B	3B	HR	RBI	BB	SO	SB	CS	OBP	SLG	SF	SH	НВ	Е
2017	HOU/NYY	.167	7	27	2	4	1	0	0	3	3	3	0	0	.259	.208	0	0	0	1
2018	HOU/BOS	.133	5	15	3	2	1	0	0	1	7	3	0	1	.458	.200	0	0	2	1
2019	HOU/NYY	.167	6	18	4	3	1	0	0	1	7	2	0	0	.423	.222	0	0	1	1
2020	HOU/TB	.143	7	28	0	4	0	0	0	0	1	5	0	0	.200	.143	0	0	1	0
2021	HOU/BOS	.217	6	23	4	5	0	0	1	1	3	2	0	0	.308	.348	0	0	0	1
2022	HOU/NYY	.333	4	15	2	5	1	0	1	4	1	0	0	0	.375	.600	0	0	0	0
LCS T	OTALS	.187	35	123	15	23	4	0	2	10	22	15	0	1	.329	.268	0	0	4	4
						w	ORLD	SERII	ES REC	CORD										
Year	Team/Opp.	AVG	G	AB	R	н	2B	3B	HR	RBI	ВВ	SO	SB	CS	OBP	SLG	SF	SH	НВ	Е
2017	HOU/LAD	.233	7	30	6	7	1	0	2	5	2	4	1	0	.273	.467	1	0	0	1
2019	HOU/WSH	.207	7	29	3	6	0	0	3	8	2	5	0	0	.258	.517	0	0	0	1
2021	HOU/ATL	.095	6	21	1	2	1	0	0	2	2	7	0	0	.200	.143	1	0	1	0
2022	HOU/PHI	.238	6	21	4	5	3	0	1	4	4	4	1	0	.385	.524	0	0	1	0
	OTALS	.198	26	101	14	20	5	0	6	19	10	20	2	0	.278	.426	2	0	2	2

BREGMAN CAREER TRANSACTIONS

- Selected by Houston in the first round (second overall) of the June 2015 draft.
- On Injured List, Aug. 20-Sept. 8, 2020 (right hamstring discomfort).
- On Injured List, April 14-20, 2021 (health & safety protocols).
- On Injured List, June 17-Aug. 25, 2021 (left quad strain).

BREGMAN GAME HIGHS

Hits:	4 (6x) last, Aug. 18, 2022 at Chicago (AL)
Home Runs:	
RBI:	6 Aug. 18, 2022 at Chicago (AL)
Stolen Bases:	2 last, Aug. 3, 2017 vs. Tampa Bay
Longest Hitting Streak:	14 July 29-Aug. 12, 2017
Career Grand Slams (3):	May 14, 2017 (2) at New York-AL (Masahiro Tanaka)
	April 16, 2019 at Oakland (Liam Hendriks)
	May 5, 2019 at Los Angeles-AL (Cam Bedrosian)
	Sent 11 2022 vs. Los Angeles-Al (Mike Mayers)

LEA	DOFF H	R		PINC	H-HIT	HR		WALK	OFF	HR
No. Date	Opp.	Pitcher	No.	Date	Opp.	Pitcher	No.	Date	Opp.	Pitcher
none	1000	198	1	9/8/21	SEA	Sewald	1	6/27/18	TOR	Tepera

	BR	EGMAN (CAREER I	FIELDING			
POSITION	PCT.	G	РО	Α	E	TC	DP
Third Base	.983	154	144	268	7	414	39
Second Base	1.000	9	3	12	0	15	3
Third Base	.968	693	490	1226	56	1769	130
Shortstop	.973	129	122	269	11	402	49
Outfield	.000	2	0	0	1	1	0
	Third Base Second Base Third Base Shortstop	POSITION PCT. Third Base .983 Second Base 1.000 Third Base .968 Shortstop .973	POSITION PCT. G Third Base .983 154 Second Base 1.000 9 Third Base .968 693 Shortstop .973 129	POSITION PCT. G PO Third Base .983 154 144 Second Base 1.000 9 3 Third Base .968 693 490 Shortstop .973 129 122	Third Base .983 154 144 268 Second Base 1.000 9 3 12 Third Base .968 693 490 1226 Shortstop .973 129 122 269	POSITION PCT. G PO A E Third Base .983 154 144 268 7 Second Base 1.000 9 3 12 0 Third Base .968 693 490 1226 56 Shortstop .973 129 122 269 11	POSITION PCT. G PO A E TC Third Base .983 154 144 268 7 414 Second Base 1.000 9 3 12 0 15 Third Base .968 693 490 1226 56 1769 Shortstop .973 129 122 269 11 402



HUNTER BROWN

58 RHP

D 6'2 2

Born: 8/29/98 in Detroit, MI

Opening Day Age: 24

Contract Status: Signed through 2023

 $\label{eq:Acquired: Selected in the fifth round of the June 2019 draft.}$

Resides: Detroit, MI ML Service: 0.035

CAREER HIGHLIGHTS

- Hard-throwing right-hander enters his fifth year in the Astros system...enters his rookie season as the Astros top prospect.
- In his stellar minor league career, has gone 17-11 with a 3.40 ERA (87ER/230IP) and 298 strikeouts in 59 career minor league games, including 39 starts.
- Made his Major League debut in 2022, making seven appearances with a 0.89 ERA (2ER/20.1IP)... made his debut on Sept. 5, 2022 vs. TEX (0ER/6IP), earning the victory...also pitched three times in the postseason, working 3.2 scoreless...had his postseason moment in Game 3 of the ALDS at SEA, in the Astros 18-inning, series-clinching win, tossing 2.0 scoreless innings (12th-13th innings).
- Also had a stellar 2022 season at Triple A Sugar Land, earning the Astros Minor League Pitcher of the Year honors...pitched in 23 games (14 starts) with Triple A Sugar Land, posting a 2.55 ERA...at the time of his selection to the MLB roster in September, led the Pacific Coast League in ERA (2.55), strikeouts (134) and opponent average (.186), while ranking second in wins (9) and in WHIP (1.08).
- Began the 2022 season as the Astros top pitching prospect per MLB.com and Baseball America...BA ranked him as the Astros No. 3 prospect behind C Korey Lee and SS Jeremy Peña.

2022 SEASON:

- Astros No. 1 prospect was called up from Triple A on Sept. 1...went 2-0 with a 0.89 ERA (2ER/20.1IP).
- Made two starts before being moved to the bullpen when RHP Justin Verlander returned from injury on Sept. 16...in the bullpen, pitched in five games, posting a 0.00 ERA (0ER/8IP) with 11 strikeouts.
- Was lights out at Minute Maid Park, posting a 0.00 ERA while striking out 12 in 10.1 innings at home... allowed just a .143 batting average off him at home.
- In five games as a reliever, did not allow a single run, which included 3.0- and 2.1-inning outings on Sept. 19 at TB and Oct. 4 vs. PHI, respectively.
- Allowed a .100 opponent batting average with RISP, and got out of all four bases-loaded jams he faced.
- Had an incredible start to his MLB career, winning both of his first two career starts on Sept. 5 vs. TEX (0ER/6IP) and Sept. 13 at DET (2ER/6IP)...on Sept 5 vs. TEX, became the third Astros starter in club history to toss 6.0 scoreless frames in their debut.

NOTES

- Born and raised in Detroit, Brown went to grade school, high school and college in his hometown...he grew up a Tigers fan and a fan of Tigers ace Justin Verlander, who he modeled his pitching delivery after...Brown actually met Verlander as a fifth-grader at St. Isaac Jogues Catholic School in Saint Clair Shores, MI, a suburb of Detroit...Verlander and fellow Tiger Carlos Guillén visited the school as part of a radio promotion, won by one of Brown's classmates...the two became teammates in 2022, sharing a clubhouse together in Spring Training, the regular season and the postseason. Graduated in 2016 from Lakeview HS, which is also in Saint Clair Shores, MI...hit .438 while posting a 1.54
- ERA as a senior...was his team's offensive MVP as a junior...also lettered in wrestling as a freshman...went undrafted out of high school.

 After high school, attended Division II Wayne State
- University, which is also in Detroit...had a breakout junior year in which he went 9-0 with a 2.21 ERA, three shutouts, and 114 strikeouts in 85.1 innings... was a D2CCA All-American First Team selection, the ABCA/Rawlings Midwest Region Pitcher of the Year and an ABCA/Rawlings Second Team All-American.
 - After his junior year, was selected by the Astros in the fifth round of the June 2019 draft...signed by Astros scout Scott Oberhelman.
- After being drafted, shot up the Astros prospect lists, ranking as the top prospect in the Astros system entering the 2023 season...at the onset of last season, ranked third in the system behind SS Jeremy Peña and C Korey Lee.
 - Works primarily with his 96.6 mph fastball and a curveball, but also mixes in a very hard slider that averaged 93.2 mph in 2022...that registered as the hardest slider in the Majors last season, just above Jacob deGrom's (92.6) and Emmanuel Clase's (91.9) on the Major League leaderboard.
- Added to the Astros 40-man roster in September of 2022 and appeared on all three of the Astros postseason rosters...enters the 2023 season still qualifying as a rookie.
- Per Elias, Brown and the D-backs RHP Ryne Nelson both made their MLB debut on Sept. 6, with Brown tossing 6.0 scoreless and Nelson working 7.0 scoreless.

ASTROS RONT OFFICE











PARK

- This marked the third time in MLB history that two players making their MLB debuts threw 6.0-plus innings without allowing a run on the same day (also, Eric Milton (MIN) and Masato Yoshii (NYM) on April 5, 1998 and Ricky Bones (SD) and Armando Reynoso (ATL) on Aug. 11, 1991.
- Following the season, named the Astros Minor League Pitcher of the Year...pitched in 23 games (14 starts) with Triple A Sugar Land, posting a 2.55 ERA.
- At the time of his selection to the MLB roster, led the Pacific Coast League in ERA (2.55), strikeouts (134) and opponent average (186), while ranking second in wins (9) and in WHIP (1.08)...earned a couple awards, being named the Astros Minor League Pitcher of the Month for May...also named the Pacific Coast League Pitcher of the Week for the week of May 23-29.
- As a reliever at Triple A, was dominant with a 1.34 ERA in 40.1 innings...had 54 strikeouts in 40.1 innings of relief, while holding batters to a .152 average.
- Was on all three of the Astros POSTSEASON rosters... ended up pitching in three playoff games, allowing no runs over 3.2 innings...allowed two hits and struck out one...pitched 2.0 innings in relief in G3 of ALDS at SEA, giving up one hit and one walk while striking out a batter...the Astros went 3-0 when he pitched.

MINOR LEAGUE CAREER:

- Played his first full season as a professional in 2021...began the year as an NRI with the Astros, making two relief appearances (2ER/2IP) before being reassigned to minor league camp on March 16...started the regular season at Double A Corpus Christi before being promoted to Triple A Sugar Land on July 31...combined to go 6-5 with a 4.04 ERA (45ER/100.1IP) with 131 strikeouts between the two levels.
- Did not appear in a game in 2020 due to the cancellation of the minor league season.
- Spent the entire 2019 season at Class A Short Season Tri-City after getting selected in the fifth round of the 2019 MLB Draft...went 2-2 with a 4.56 ERA (12ER/23.2IP), 18 walks and 33 strikeouts in 12 games (6 starts).

					HIIN	ITCI	ם אור	111	1 BRC	NA/AI									
					ווטור	IIEI	R IN	JAI	1 DKL	N AN IA									
Year Team	w	L	ERA	G	GS	CGS	НО	sv	IP	н	R	ER	HR	НВ	вв	so	WP	вк	AVG
2019 Tri-City (A)	2	2	4.56	12	6	0	0	0	23.2	13	12	12	0	0	18	33	5	0	.157
2020				Did n	ot pla	y; Ca	ncellat	ion o	of minor	league	seaso	n							
2021 Corpus Christi (AA)	1	4	4.20	13	11	0	0	1	49.1	45	23	23	6	2	29	76	2	1	.245
Sugar Land (AAA)	5	1	3.88	11	8	0	0	0	51.0	47	24	22	6	1	21	55	1	1	.246
2022 Sugar Land (AAA)	9	4	2.55	23	14	0	0	1	106.0	70	35	30	5	2	45	134	3	1	.186
HOUSTON	2	0	0.89	7	2	0	0	0	20.1	15	2	2	0	0	7	22	0	0	.205
						_		_										_	
MINOR LEAGUE TOTALS	17	11	3.40	59	39	0	0	2	230.0	175	94	87	17	5	113	298	11	3	.210
MINOR LEAGUE TOTALS MAJOR LEAGUE TOTALS	<u>17</u>	11 0	3.40 0.89	<u>59</u> 7	<u>39</u> 2	0	0	0	230.0	175 15	94 2	<u>87</u>	17 0	0	113 7	298	<u>11</u>	0	.205
															7				
					2	0	0	0		15					113 7				
					2	0	0	0 RIE	20.1	15				0	7 BB		0		
MAJOR LEAGUE TOTALS	2	0	0.89	7	2	0 DIVIS	0 ION SI	0 RIE	20.1 S RECOR	15 D	2	2	0	0	7	22	0	0	.205
MAJOR LEAGUE TOTALS Year Team/Opponent	2 W	0 L	0.89 ERA	7 G	2 GS	O DIVISI CG	0 ION SI SHO	0 RIES SV	20.1 S RECOR IP	15 RD H	2 R	2 ER	0 HR	НВ	7	22	0 WP	0 BK	.205 AVG
MAJOR LEAGUE TOTALS Year Team/Opponent	2 W	0 L	0.89 ERA	7 G	2 GS 0	O DIVISI CG 0	O ION SI SHO 0	O ERIES SV	20.1 S RECOR IP	15 RD H	2 R	2 ER	0 HR	НВ	7	22	0 WP	0 BK	.205 AVG
MAJOR LEAGUE TOTALS Year Team/Opponent	2 W	0 L	0.89 ERA	7 G	2 GS 0	O DIVISI CG 0	O ION SI SHO 0	O ERIES SV 0	20.1 5 RECOR IP 3.0	15 RD H	2 R	2 ER	0 HR	НВ	7	22	0 WP 0	0 BK	.205 AVG
MAJOR LEAGUE TOTALS Year Team/Opponent 2022 HOU/SEA	2 W 0	0 L 0	0.89 ERA 0.00	7 G 2	GS 0 CHA	O DIVIS CG 0	O ION SI SHO 0	O ERIES SV 0	S RECOR IP 3.0	15 RD H 2 CORD	2 R 0	ER 0	0 HR 0	0 HB 0	7 BB	SO	0 WP 0	BK	.205 AVG .222

BROWN CAREER TRANSACTIONS

• Selected by Houston in the fifth round of the June 2019 draft.

BROWN CAREER HIGHS

Longest Winning Streak:	
Longest Losing Streak:	
Strikeouts:	
Walks:	
Innings (starter):	
Innings (relief):	
Low-Hit Game (CG):	



TY BUTTREY

SI RHP

6'6 2

Born: 3/31/1993 in Matthews, NC

Opening Day Age: 29

Contract Status: Signed through 2023

Acquired: Signed as a minor league free agent on Feb. 1, 2023.

Resides: Gulfport, FL ML Service: 2.046

CAREER HIGHLIGHTS

- Reliever has appeared in 115 Major League games over parts of three seasons with the Los Angeles Angels...owns a 4.30 ERA (55ER/115IP) with 122 strikeouts, a .254 opponent batting average, 11 saves and an 8-11 record in Major League action.
- Has made 202 career minor league appearances (66 starts), posting a 4.10 ERA (24ER/494.1IP)...65 of his 66 career starts all came prior to the 2017 season.

2022 SEASON:

 Made 34 apps. for Triple A Salt Lake...recorded a 5.94 ERA (24ER/36.1IP) with 30 strikeouts.

2021 SEASON:

- Appeared in seven game in the Spring Training of 2021 for the Angels...recorded a 3.86 ERA (3ER/7IP) with a 1-0 record.
- Retired prior to the start of the 2021 season.

2020 SEASON:

- Completed his third MLB season and led the Angels with five saves and 14 games finished, while ranking second on the club with 27 appearances.
- Recorded at least four outs in three of his five saves.
- Pitched to a 1.84 ERA (3ER/14.2 IP) across 13 appearances in month of August.
- In April, was Angels representative in "MLB The Show Players League" video game tournament.

2019 SEASON:

- In 2019, led Angels relievers with 72 appearances and 84 strikeouts in second season in Majors.
- Allowed first home run of career May 20 vs. Minnesota (Miguel Sano), which snapped Angels record streak of 37 consecutive games without allowing a homer to begin a Major League career.
- Became first Angels pitcher with six wins in traditional relief appearances within team's first 100 games of a season since Scot Shields in 2006.

NOTES

- Graduated from Providence Senior HS in North Carolina...went 9-2 with a 0.91 ERA (7ER/69IP) during his senior season.
- Drafted out of high school by the Red Sox in the fourth round of the June 2012 draft...signed by Red Sox scout Quincy Boyd.
- Spent his first six-plus professional seasons (2012-18) in Boston before being traded to the Angels as part of their return in exchange for 2B Ian Kinsler...would debut for the Angels that season.
- Played parts of three seasons (2018-20) with the Angels before retiring in Spring Training of 2021...at the time, Ty said his "love and passion for this game was diminishing"...stayed retired through the 2021 season before returning in 2022.
- IN THE COMMUNITY: During his time with the Angles, was active in their community efforts...visited students at John Marshall Elementary School in Anaheim as part of Angels Baseball Foundation's Adopt-A-School Program in 2019...also participated in the 2019 Aces & Athletes Poker Tournament and charity casino night at Angel Stadium...the event is presented by the Irvine Public Schools Foundation and Angels Baseball Foundation and helps fund scholarships and crucial programs for students in need.
- Pitched to a 1.23 ERA (29.1 IP 4 ER) from start of season through June 1...ERA ranked ninth in Majors in that span (min. 20 IP).
- Earned his first MLB win on April 13 at CHC after retiring the only batter he faced (Jason Heyward).
- Made an OPENING DAY roster for first time in career...opened the season with 11.1 shutout innings in his first 12 appearances.

2018 SEASON:

- Made his Major League debut with the Angels on Aug. 16 at TEX and worked 1.0 scoreless inning... became the 32nd different pitcher used by the Angels in 2018, which set a new club record.
- Earned first career save Sept. 7 at White Sox with one perfect inning pitched.
- Recorded four saves within first 14 career games, joining Minnie Rojas (1966) as only Angels to do so...In that span pitched to a 0.59 ERA (15.1 IP 1 ER) to begin career.
- Opened the year with Triple-A Pawtucket and registered a 2.25 ERA (11ER/44IP) in 32 games.

BUTTREY, TY

ASTROS FRONT OFFIC

SCOUTING + PLAYER DEVELOPMENT

INREVIEN

PPONENTS

CORDS

INING

MEDIA

PARK

- His 13.09 strikeouts per nine innings rate ranked second among International League relievers through end of July.
- Missed two weeks of season in late July on minor league disabled with right knee inflammation.

Acquired by Angels July 30 along with LHP Williams
Jerez in exchange for INF Ian Kinsler and cash
considerations.

MINOR LEAGUE CAREER:

- In 2017, he split the season between Double A Portland (30g) and Triple A Pawtucket (10g)... recorded a 4.81 ERA (34ER/63.2IP) with with 74 strikeouts, 33 walks, a .252 opponent batting average, four saves and a 2-5 record.
- In 2016, he spent the entire season with Double A Portland...notched a 4.44 ERA (39ER/79IP) with 52 strikeouts and a 1-9 reocrd in 33 games including nine starts.
- Was named the Red Sox Minor League Starting Pitcher of the Month for April in 2015...in April, he went 1-0 with a 2.45 ERA (6ER/22IP) with 22 strikeouts, three walks, a 0.91 WHIP and a .210 opponent batting average in four starts with Low A Greenville...went on to appear in games with Low A Greenville and High A Salem, recorded a 3.92 ERA (60ER/137.2IP) with 103 strikeouts, 48 walks, a .259 opponent batting average and a 9-10 record.
- Appeared in 16 games (15 starts) in 2014 between the FCL Red Sox, Class A Short Season Lowell and Low A Greenville...he recorded a 5.74 ERA (40ER/62.2IP) with 56 strikeouts and an 0-5 record.
- Spent the entire 2013 season with Class A Short Season Lowell...recorded a 2.21 ERA (15ER/61IP) with 35 strikeouts, 1.23 WHIP and a .242 opponent batting average in 13 starts.
- In his first professional season in 2012, he appeared in four games (three starts)...notched a 1.80 ERA (1ER/5IP) with one walk and five strikeouts.

					,	ΤY	DOU	GL	AS	BUTT	REY									
Year	Team	w	L	ERA	G	GS	CGS	но	sv	IP	н	R	ER	HR	нв	ВВ	so	WP	вк	AVG
2012	FCL Red Sox (R)	0	0	1.80	4	3	0	0	0	5.0	5	2	1	0	1	1	5	0	1	.278
2013	Lowell (A)	4	3	2.21	13	13	0	0	0	61.0	54	21	15	0	5	21	35	7	0	.242
2014	FCL Red Sox (R)	0	0	1.80	2	2	0	0	0	5.0	2	1	1	0	1	1	4	0	0	.118
	Lowell	0	0	3.09	3	2	0	0	0	11.2	11	6	4	0	0	7	12	2	1	.244
	Greenville (A)	0	5	6.85	11	11	0	0	0	46.0	59	41	35	4	1	24	40	4	0	.306
2015	Greenville (A)	1	0	2.45	4	4	0	0	0	22.0	17	8	6	2	1	3	22	0	0	.210
	Salem (A)	8	10	4.20	21	21	0	0	0	115.2	117	62	54	5	5	45	81	13	1	.268
2016	Portland (AA)	1	9	4.44	33	9	0	0	0	79.0	80	52	39	6	7	46	52	5	1	261
2017	Portland (AA)	1	4	3.72	30	0	0	0	4	46.0	39	22	19	1	2	23	56	5	3	.234
	Pawtucket (AAA)	1	1	7.64	10	0	0	0	0	17.2	21	16	15	2	0	10	18	4	0	.296
2018	AZL Angels (R)	0	0	0.00	1	1	0	0	0	1.0	0	0	0	0	0	0	3	0	0	.000
	Pawtucker (AAA)	1	1	2.25	32	0	0	0	1	44.0	36	26	11	4	3	14	64	2	1	.216
	Salt Lake (AAA)	0	1	2.25	4	0	0	0	0	4.0	2	1	1	0	0	1	7	1	0	.143
	LOS ANGELES (AL)	0	1	3.31	16	0	0	0	4	16.1	15	7	6	0	0	5	20	0	1	.238
2019	LOS ANGELES (AL)	6	7	3.98	72	0	0	0	2	72.1	69	34	32	8	5	23	84	6	0	.247
2020	LOS ANGELES (AL)	2	3	5.81	27	0	0	0	5	26.1	28	18	17	4	1	9	18	2	0	.283
2021							D	id no	t play	-										
2022	Salt Lake (AAA)	0	0	5.94	34	0	0	0	2	36.1	38	27	24	2	1_	23	30	2	2	.270
MINO	R LEAGUE TOTALS	17	34	4.10	202	66	0	0	7	494.1	481	275	225	27	27	219	429	45	10	.255
MAJO	R LEAGUE TOTALS	8	11	4.30	115	0	0	0	11	115.0	112	59	55	12	6	37	122	8	1	.254

BUTTREY CAREER TRANSACTIONS

- Selected by Boston in the fourth round of the June 2012 draft.
- Acquired by Los Angeles (AL) from Boston along with LHP Williams Jerez in exchange for 2B Ian Kinsler and cash on July 31, 2018.
- Signed by Houston to a minor league contract on Feb. 1, 2023.

BUTTREY GAME HIGHS

Longest Winning Streak:	
Longest Losing Streak:	3 July 27-Sept. 5, 2019
Strikeouts:	3 (10x) last, July 29, 2022 vs. MIL
Walks:	
Innings (starter):	none
Innings (relief):	
Low-Hit Game (CG):	



DEVIN CONN

76 RHP

R 5'11

ASTROS FRONT OFFIC

ONN, DEVIN

SCOUTING + PLAYER DEVELOPMENT

2022 SEASON IN REVIEW

2023 OPPONENTS

Born: 4/3/1997 in Plantation, FL

Opening Day Age: 25

Contract Status: Signed through 2023

Acquired: Selected in the 19th round of the June 2018 Draft.

Resides: Plantation, FL ML Service: 0.000

CAREER HIGHLIGHTS

 Right-handed pitcher enters his sixth year in the Astros organization...he's gone 12-8 with a 3.43 ERA (75ER/197IP), a .199 opponent bating average, 17 saves and 186 strikeouts in 126 career appearances.

MINOR LEAGUE CAREER:

- In 2022, began the season with Double A Corpus Christi...he recorded a 2.92 ERA (17ER/52.1IP) in 35 appearances with a .193 opponent batting average and 46 strikeouts...was promoted to Triple A Sugar Land, where he notched a 3.86 ERA (6ER/14IP) in 11 appearances.
- Split the 2021 season between High A Asheville (13g) and Double A Corpus Christi (21g)...for the year, he went 2-3 with a 3.46 ERA (20ER/52IP) with 53 strikeouts, a .200 opponent batting average and 1.06 WHIP.
- Did not appear in a game in 2020 due to the pandemic-shortened season.
- Spent most of the 2019 season with Low A Quad Cities (33g)...he also appeared in one game with High A Fayetteville...for the season, he notched a 3.94 ERA (27ER/61.2IP) with five saves, 68 strikeouts and a .205 opponent batting average.


NOTES

- Spent his first two collegiate seasons at Middle Tennessee State University as a two-way player (pitcher, outfielder)...missed his freshman season due to Tommy John surgery.
- Transferred to Nova Southeastern University, where he recorded a 4.01 ERA (38ER/85.1IP) as a redshirt sophomore...compiled 128 strikeouts and a .246 opponent average in 19 appearances (14 starts).
- Selected by the Astros in the 19th round of the 2019 MLB First Year Player Draft...signed by Astros scout Charlie Gonzalez.
 - Received his first-career invitation to Major League Spring Training camp in 2023...is signed to a minor league contract for the 2023 season.
- After being selected in the 2018 First Year Player MLB Draft, he recorded a 2.65 ERA (5ER/17IP) with 13 strikeouts, a .140 opponent batting average and a 1.00 WHIP in 12 appearances for Class A Short Season Tri City.

							DI	VI	N C	ONN										
Year	Team	w	L	ERA	G	GS	CGS	но	sv	IP	н	R	ER	HR	НВ	ВВ	so	WP	вк	AVG
2018	Tri City (A)	0	0	2.65	12	2	0	0	0	17.0	8	11	5	0	7	9	13	1	0	.140
2019	Quad Cities (A)	2	2	3.99	0	0	0	0	5	58.2	41	31	26	0	10	41	67	11	0	.200
	Fayetteville (A)	1	0	3.00	1	0	0	0	0	3.0	3	1	1	0	1	2	1	0	0	.300
2020				/ -	-Did n	ot pla	y; Car	cella	tion o	f minor	league	seaso	n							
2021	Asheville (A)	_ 1	1	4.91	13	0	0	0	1	18.1	13	11	10	5	2	7	22	1	0	.191
	Corpus Christi (AA)	1	2	2.67	21	0	0	0	4	33.2	25	13	10	5	2	10	31	3	0	.205
2022	Corpus Christi (AA)	7	3	2.92	35	0	0	0	7	52.1	36	21	17	5	4	21	46	5	0	.193
	Sugar Land (AAA)	0	0	3.86	11	0	0	0	0	14.0	13	6	6	2	0	10	6	1	1	.271
MINO	R LEAGUE TOTALS	12	8	3.43	126	2	0	0	17	197.0	139	94	75	17	26	100	186	22	1	.199

CONN CAREER TRANSACTIONS

• Selected by Houston in the 19th round of the June 2018 draft.



MARTY COSTES

Born: 12/18/95 in Baltimore, MD

Opening Day Age: 27

Contract Status: Signed through 2023

Acquired: Selected in the 22nd round of the June 2018 draft.

Resides: Baltimore MD ML Service: 0.000

CAREER HIGHLIGHTS

- Right-handed hitting outfielder is entering his sixth year in the Astros organization after being selected in the 22nd round of the June 2018 draft...has combined to hit .274 (264x963) with 50 doubles, 20 homers, 123 RBI, a .381 OPB and a .790 OPS in 280 career minor league games.
- Named a 2021 Astros Organizational ALL-STAR by MiLB.com after combining to hit .306 with an .846 OPS at the Triple A and Double A levels...led all Astros outfield prospects with 75 singles, a .419 OBP and 17.4 percent strikeout rate.

MINOR LEAGUE CAREER:

- In 2022, he batted .269 (64x238) with 39 runs, 15 doubles, six home runs, 27 RBI, 11 stolen bases and a .774 OPS in 69 games between Triple A Sugar Land, Class A Asheville and FCL Astros Blue and Orange.
- Split his 2021 season between Double A Corpus Christi (61g) and Triple A Sugar Land (40g)...named an Astros Organizational All-Star by MiLB.com after combining to hit .306 with an .846 OPS at the two levels...following the regular season, played for Santurce in the Puerto Rican Winter League...hit .281 (18x64) with eight doubles, eight RBI, a .400 OBP and an .853 OPS in 19 games in Puerto Rico.
- Did not appear in a game in 2020 due to the cancellation of the minor league season.

NOTES

- Graduated in 2015 from Archbishop Curley High School in Baltimore, Md.
- Stayed in-state and went on to attend the University of Maryland, where he went to school for three years (2016-18)...was named to the 2016 Big Ten All-Freshman Team and made the All-Big Ten First Team in 2017...drafted by Houston in the 25th round of the 2017 draft, but did not sign...returned to Maryland for his junior year, serving as the Terps leadoff hitter... had 34 walks and 34 strikeouts, with 10 steals in his iunior season.
- Selected by the Astros again, this time in the 22nd round of the 2018 MLB Draft...signed by Astros scout Bobby St. Pierre.
- Received his second consecutive invite to Major League Spring Training in 2023...is signed to a minor league contract for the 2023 season.
- Combined to hit .270 (54x200) with a .370 OBP in 57 games 2019 while splitting his season between Class A Fayetteville (26g) and Quad Cities (28g).
- Made his professional debut in 2018 with Class A Tri-City, playing in four games at the level... promoted to Class A Quad Cities, where he finished his season, appearing in 49 games.

					M	ART	IN <u>D</u>	000	BLAS	s c <u>c</u>	STE	S								
Year	Team	AVG	G	AB	R	Н	2B	3B	HR	RBI	ВВ	so	SB	cs	ОВР	SLG	SF	SH	НВ	Е
2018	Tri-City (A)	.071	4	14	2	1	0	1	0	2	1.	1	0	0	.133	.214	0	0	0	0
	Quad Cities (A)	.243	49	181	32	44	11	3	3	13	18	29	8	2	.360	.387	0	0	15	4
2019	Quad Cities (A)	.291	28	103	13	30	3	4	2	20	13	16	5	2	.378	.456	1	0	2	1
	Fayetteville (A)	.247	29	97	14	24	3	0	3	12	14	15	0	1	.362	.371	1	0	4	1
2020				-	Did no	ot play;	Cance	llation	of mir	nor lea	gue se	ason								
2021	Corpus Christi (AA)	.332	61	208	36	69	10	0	2	30	31	43	7	3	.436	.409	2	0	9	2
	Sugar Land (AAA)	.262	40	122	21	32	8	2	4	19	25	27	4	2	.392	.459	3	0	3	3
2022	FCL Astros Blue (R)	.250	2	4	0	1	0	0	0	0	0	1	0	0	.400	.250	0	0	1	0
	FCL Astros Orange (F	3) .600	2	5	0	3	0	0	0	0	0	0	1	1	.600	.600	0	0	0	0
	Asheville (A)	.313	4	16	3	- 5	2	0	1	5	2	2	0	0	.389	.625	0	0	0	0
	Sugar Land (AAA)	.258	61	213	36	55	13	0	5	22	24	46	10	4	.359	.390	1	0	10	4
MINO	OR LEAGUE TOTAL	5.274	280	963	157	264	50	10	20	123	128	180	35	15	.381	.409	8	0	44	14

COSTES CAREER TRANSACTIONS

Selected by the Astros in the 22nd round of the June 2018 draft.



AUSTIN DAVIS

CH39 LHP

T HEICHT W

Born: 2/3/1993 in Scottsdale, AZ

Opening Day Age: 30

Contract Status: Signed through 2023

Acquired: Signed as a minor league free agent on November 16, 2022.

Resides: Scottsdale, AZ ML Service: 3.083

CAREER HIGHLIGHTS

- Left-handed reliever has appeared in 136 Major League games over parts of five seasons with Philadelphia (2018-20), Pittsburgh (2020-21), Boston (2021-22) and Minnesota (2022) posting a 4-5 record and a 5.61 ERA (90ER/144.1IP)...has struck out 159 batters in 144.1 innings.
- Was an International League mid-season ALL-STAR in 2019 while pitching for Triple A Lehigh Valley.

2022 SEASON:

- Between Boston (50g) and Minnesota (2g)...he recorded a 5.79 ERA (36ER/56IP) with 64 strikeouts.
- Held left-handed hitters to a .198 opponent batting average with 22 strikeouts and just one home run.

NOTES

- Played collegiately at Cal State-Bakersfield...in his three years at Bakersfield, he recorded a 4.10 ERA (99ER/217.1IP) with 162 strikeouts.
 - Selected by the Phillies in the 12th round of the 2014 draft...signed by Phillies scout Shane Bowers.
- An offseason acquisition by the Astros, Davis was invited to Major League Spring Training on Nov. 16, 2022...is signed to a minor league contract for the 2023 season.

2021 SEASON:

- Pitched for the Pirates (10g) and Red Sox (19g), going 1-2 with a 5.13 ERA (15 ER/26.1 IP)...missed the first 2 months of the season on the injured list.
- His 29 ML outings were his most since appearing 32 times in his 2018 rookie campaign...21 of his 29 outings were scoreless, including 12 of his final 14.
- Allowed a season-high 4 ER in 0.1 IP with PIT on 7/20 at ARI, but posted a 3.81 ERA (11 ER/26.0 IP) in his other 28 ML outings.
- Recorded a career-best .235 opponent batting average (24x102)...held left-handed hitters to a .149 AVG/.604 OPS (1 HR) and right-handed hitters to a .309 AVG/.876 OPS (3 HR).
 - Struck out 17 batters in 16.2 IP with the Red Sox.
 - Also made 13 appearances between Low-A Bradenton and Triple-A Indianapolis, posting a 2.65 ERA (5ER/17IP), 0.82 WHIP, and .148 opponent batting average.

2020 SEASON:

- Appeared in nine games between Philadelphia) (four games) and Pittsburg (five games).
- Recorded a 10.80 ERA (8ER/6.2IP) with five strikeouts.

2019 SEASON:

- Spent majority of the season with Lehigh Valley (AAA), but had seven stints with PHI: April 20-22, May 11, May 13-17, June 3-12, July 4-5, July 16-18, 8/24-end of season.
- Selected as an International League midseason All-Star, his first professional All-Star selection.
- In April and May with Lehigh Valley, allowed only two runs in 23.1 IP (0.77 ERA) over 15 appearances.
 - Pitched two or more innings in five of his 14 ML appearances and his three innings on May 14 vs MIL were a career high.

2018 SEASON:

- Began season with Lehigh Valley and was shuttled between there and Reading (AA) in April and May
- Had his contract selected from Lehigh Valley on June 18.
- Made his Major League debut on June 20 vs St. Louis and recorded his first career strikeout.
- Posted a 2.60 ERA (5ER/17.1IP) in his first 14 career appearances, June 20-July 24, striking out 24.
- Pitched three straight days and four straight game days, July 20-24, throwing 6.0 scoreless innings with 10 strikeouts in those four games.
- Posted a 2.49 ERA (6 ER, 21.2 IP) in the 13 appearances in which he pitched more than 1.0 inning.
- Minors totals: 1-2, 2.82 ERA (12ER/38.1 IP), 30 H, 10 BB, 50 SO, 1.04 WHIP in 28 games.

SCOUTING + PLAYER DEVELOPMENT

ASTROS

PLAYER

IN REVI

ONENTS

ECORDS

MINOR LEAGUE CAREER:

- Began the 2017 season with Clearwater (A)...
 averaged 11.68 SO/9.0 IP...promoted to Reading
 on May 15...was on the IL from August 25-end of
 season (left elbow strain)
- Began 2016 on the IL with a lumbar spine disc injury...activated on July 3 and assigned to Lakewood (A) following a rehab assignment with the GCL Phillies (R) and Clearwater...allowed an unearned run in his first IP, then amassed a 12.0-inning scoreless streak, July 10-Aug. 6... surrendered only six hits in 46 AB (.130 AVG)... promoted to Clearwater on Aug. 7 and stayed there for the remainder of the season...combined to allow only two XBH (two doubles) on the year.
- In 2015, Spent entire season with Lakewood...
 posted a 2.58 ERA (11 ER, 38.1 IP) in 22 games as a
 reliever compared to a 4.55 ERA (29ER/57.1IP) in 11
 starts..opponents hit .224 against him
- In 2014, began pro career with GCL Phillies.. posted a 0.41 ERA (1 ER, 22.0 IP) over his final eight appearance..did not allow an ER in eight home games (17.0 IP)...participated in Florida Instructional League.

						2112	TIN	DI	2H2	ARD D	AVIS	3								
	_		_																- I	
<u>Year</u>	Team	W	ㅗ	ERA	G	GS	CGS		SV	IP	<u>H</u>	R	ER	HR	НВ	BB	SO	WP	BK	AVG
2014	FCL Phillies (R)	1	1	2.59	14	1	0	0	3	31.1	33	14	9	0	1	7	27	1	1	.280
2015	Lakewood (A)	5	6	3.76	33	11	1	0	0	95.2	79	43	40	7	4	44	81	8	2	.224
2016	GCL Phillies (R)	0	0	0.00	2	0	0	0	0	4.0	4	0	0	0	1	2	4	0	0	.286
	Clearwater (A)	0	1	5.28	11	1	0	0	1	15.1	16	10	9	0	0	4	18	4	0	.267
	Lakewood (A)	1	0	0.00	7	0	0	0	1	13.0	6	2	0	0	0	2	17	1	0	.130
2017	Clearwater (A)	2	0	2.01	10	0	0	0	1	22.1	19	5	5	1	0	3	29	2	2	.226
	Reading (AA)	4	2	2.87	32	0	0	0	1	47.0	45	17	15	3	1	20	46	5	0	.257
2018	Lehigh Valley (AAA)	0	1	2.59	24	0	0	0	0	31.1	23	9	9	2	1	8	40	4	0	.202
	Reading (AA)	1	1	3.86	4	0	0	0	0	7.0	7	7	3	1	0	2	10	1	0	.241
	PHILADELPHIA	1	2	4.15	32	0	0	0	0	34.2	35	20	16	4	2	12	38	4	1	.265
2019	Lehigh Valley (AAA)	4	1	2.75	37	0	0	0	3	52.1	43	17	16	2	1	24	64	1	0	.224
	PHILADELPHIA	0	0	6.53	14	0	0	0	0	20.2	22	15	15	6	3	14	24	0	0	.272
2020	PHILADELPHIA	0	0	21.00	4	0	0	0	0	3.0	10	7	7	1	0	1	2	0	0	.526
	PITTSBURGH	0	0	2.45	5	0	0	0	0	3.2	1	1	1	0	0	1	3	0	0	.091
2021	Bradenton (A)#	0	0	3.00	2	0	0	0	0	3.0	2	1	1	0	0	1	6	1	0	.200
	Indianapolis (AAA)	0	- 1	2.57	11	0	0	0	0	14.0	6	5	4	0	0	5	18	0	0	.136
	PITTSBURGH	0	1	5.59	10	0	0	0	0	9.2	6	7	6	2	1	5	11	0	0	.167
	BOSTON	1	1	4.86	19	0	0	0	0	16.2	18	10	9	2	0	7	17	1	0	.273
2022	BOSTON	2	1	5.47	50	3	0	0	0	54.1	56	36	33	5	5	29	61	1	0	.260
	MINNESOTA	0	0	16.20	2	0	0	0	0	1.2	1	3	3	0	0	4	3	0	0	.167
MINO	R LEAGUE TOTALS	18	14	2.97	187	13	1	0	10	336.1	283	130	111	16	9	122	360	28	5	.228
MAJO	R LEAGUE TOTALS	4	5	5.61	136	3	0	0	0	144.1	149	99	90	20	11	73	159	6	1	.263
#Reha	b assignment																			
	•					- 1	DIVIS	ION S	SERIE	S RECO	RD									
Year	Team/Opponent	W	L	ERA	G	GS	CG	SHC) SV	IP	Н	R	ER	HR	HB	BB	SO	WP	BK	AVG
2021	BOS/TB	0	0	0.00	1	0	0	0	0	0.1	0	0	0	0	0	1	0	0	0	.000

DAVIS CAREER TRANSACTIONS

- Selected by Philadelphia in the 12th round of the June 2014 Draft.
- On Injured List, Aug. 16-Sept. 1, 2018 (lower back tightness).
- Acquired by Pittsburgh from Philadelphia in exchange for a player to be named later (RHP Joel Cesar) and cash on Aug. 26, 2020.
- On Injured List, Feb. 24-June 6, 2021 (strained left elbow).
- · Acquired by Boston from Pittsburgh in exchange for Michael Chavis on July 30, 2021.
- Claimed off waivers by Minnesota on Aug. 31, 2022.
- Signed by Houston as a minor league free agent on Nov. 16, 2022.

DAVIS GAME HIGHS

Longest Winning Streak:	2, May 20-Aug. 11, 2022
Longest Losing Streak:	
Strikeouts:	4 (7x) last, July 29, 2022 vs. MIL
Walks:	4 Sept. 7, 2022 , Game 2 at NYY
Innings (starter):	none
Innings (relief):	3.0 (3x) last, Aug. 18, 2022 a PIT
Low-Hit Game (CG):	none



YAINER DIAZ

Born: 9/21/98 in Azua. DR

Opening Day Age: 24

Contract Status: Signed through 2023

Acquired: From Cleveland along with RHP Phil Maton in exchange for OF Myles Straw on July 30, 2021.

ML Service: 0.035

CAREER HIGHLIGHTS

- Right-handed hitting catcher is entering his second full season in the Astros organization and his seventh as a professional...enters his rookie season ranking as the Astros No. 3 prospect, per MLB.com.
- Has hit at every level in his minor league career, combining to hit .321 (434x1353) with 52 homers and a .868 OPS in 340 career minor league games... has played five full seasons as a professional, excluding 2020, hitting over .294 in every year.
- Made his Major League debut in 2022, appearing in six games for the Astros, going 1x8 with a double and an RBI...played just 2.0 innings defensively in the Majors last season.
- Had a great 2022 minor league season, earning the Astros Minor League Player of the Year honors...also was named a 2022 MiLB.com Organizational All-Star and played in the Futures Game, representing the Astros...reached many career highs in 2022, including homers (25) and games played (105).
- Has a few All-Star selections under his belt at the minor league level....in addition to being named a 2022 MiLB.com Organizational All-Star, was named a 2021 Class A Carolina League All-Star and a 2018 Arizona League Postseason All-Star.

2022 SEASON:

- Hit .125 (1x8) with a double and an RBI in six games for the Astros, in what was his MLB debut.
- Had a banner 2022 minor league season, earning the Astros Minor League Player of the Year honors... was also named an MiLB.com Organizational ALL-STAR and played in the Futures Game.
- Combined to hit .306 (136x445) with 22 doubles, four triples, 25 homers, 96 RBI and an .898 OPS between the Double A and Triple A levels...reached career highs in homers and games.
- Was selected to the Major League roster on Sept. 1 and made his MLB debut on Sept. 2 at LAA, going 0x3 with a walk and an RBI...recorded his only MLB hit on Sept. 20 at TB, a double off RHP Javy Guerra.

NOTES

Resides: Azua, DR

- Yainer's first name is pronounced as "YIGH-ner" with the first syllable (YiGH) rhyming with the word sigh...according to Yainer, the Y in his first name is pronounced at the midway point between a hard Y and a soft J, but not close to a hard J.
- Yainer was born, raised and currently resides in the offseason in Azua, Dominican Republic...Azua is on the southern coast of the Dominican, about a 90-minute drive straight west from the nation's capital of Santo Domingo.
- Diaz was originally signed out of Azua by the Cleveland organization on Dec. 7, 2016, at the age of 18...would play parts of five seasons with Cleveland prior to his trade to Houston in 2021.
- At the 2021 trading deadline, the Astros were looking for relief help and made three trades to bolster their bullpen, acquiring RHP Phil Maton from the Guardians, RHP Yimi Garcia from the Marlins, and RHP Kendall Graveman and RHP Rafael Montero from the Mariners...Diaz was acquired along with Maton from Cleveland and by most media was considered just a footnote in the deal.
- After just a year in the Astros system, Diaz blossomed into a prospect and earned the club's 2022 Minor League Player of the Year honors...he enters the 2023 season ranking as the club's third overall prospect, per MI B com
- Added to the Astros 40-man roster on Sept. 1, 2022 and accrued 35 days of Major League service last year...traveled with the club throughout the postseason, but did not appear on a postseason roster...enters 2023 as a rookie.
- Was active on the Astros roster for the entirety of September, accruing 35 days of service...stayed with the club through the POSTSEASON, but was not on an active roster for any round.

MINOR LEAGUE CAREER:

- Combined to hit .324 (124x383) with 17 HR, 90 RBI and an .889 OPS in 98 minor league games at three different stops in Class A in 2021...began the year at Class A Lynchburg in Cleveland's organization, where he was a Carolina League All-Star.
- Acquired by Houston on July 30, 2021, along with RHP Phil Maton, in exchange for OF Myles Straw... would finish his season at Class A Asheville, where was named the South Atlantic League Player of the Week on Sept. 12.

DIAZ, AINER

RONTOFFIC ASTROS

SCOUTING + PLAYER DEVELOPMENT

2022 SEASON IN REVIEW

 Did not play in an official game in 2020 due to the COVID-19 shutdown.

○ HOUSTON * ASTROS

- Combined to hit .341 (74x217) with 40 RBI and an .876 OPS in 54 games at the Class A Short-Season and Rookie ball levels in 2019.
- Made his debut stateside in 2018 for the Arizona League Indians, hitting .355 (55x155) in 41 games... named an AZL Postseason All-Star.
- Debuted in 2017, playing in 42 games in the Dominican Summer League.

	YAINER RADHAMES DIAZ																			
Year	Team A\	/G	G	AB	R	Н	2B	3B	HR	RBI	ВВ	so	SB	CS	OBP	SLG	SF	SH	НВ	Е
2017	DSL Guardians (R) .2	94	42	153	12	45	8	1	1	21	3	18	0	1	.321	.379	2	0	4	9
2018	AZL Guardians (R) .3	55	41	155	27	55	9	4	2	28	7	18	1	0	.387	.503	0	1	1	1
2019	AZL Guardians (R) .4	51	20	82	15	37	6	0	5	22	4	8	0	0	.477	.707	1	0	1	3
	Mahoning Val. (A) .2	74	34	135	13	37	6	2	2	18	4	22	0	0	.293	.393	1	0	0	2
2020Did not play; Cancellation of minor league season																				
2021	Lynchburg (A) .3	14	61	239	30	75	19	1	5	50	15	42	1	1	.357	.464	2	0	2	2
	Fayetteville (A) .2	29	12	48	3	11	2	0	1	7	0	4	1	0	.224	.333	1	0	0	0
	Asheville (A) .3	96	25	96	28	38	4	0	11	33	8	17	2	0	.438	.781	1	0	0	5
2022	Corpus Christi (AA) .3	16	57	244	37	77	13	3	9	48	21	40	1	0	.367	.504	2	0	0	4
	Sugar Land (AAA) .2	94	48	201	38	59	9	1	16	48	13	39	1	0	.342	.587	2	0	3	2
	HOUSTON .1	25	6	8	0	1_	1_	0	0	1_	1	2	0	0	.222	.250	0	0	0	0
MINC	R LEAGUE TOTALS .3	21	340	1353	203	434	76	12	52	275	75	208	7	2	.358	.510	12	_1_	11	28
MAJO	R LEAGUE TOTALS .1:	25	6	8	0	1	1	0	0	1	1	2	0	0	.222	.250	0	0	0	0

DIAZ CAREER TRANSACTIONS

- Signed by Cleveland as a non-drafted free agent on Dec. 7, 2016.
- Acquired by Houston from Cleveland along with RHP Phil Maton in exchange for OF Myles Straw on July 30, 2021.

BIAE SAME MONE	
Hits:	1 Sept. 20, 2022 at Tampa Bay
Home Runs:	none
RBI:	1 Sept. 2, 2022 at Los Angeles (AL)
Stolen Bases:	none
Longest Hitting Streak:	
Career Grand Slams:	none

DIA7 GAME HIGHS

		D	IAZ CARI	EER FIELD	ING			
YEAR	POSITION	PCT.	G	PO	Α	Е	TC	DP
2022	Catcher	1.000	2	2	1	0	3	0
TOTALS	Catcher	1.000	2	2	1	0	3	0

209

FRONT OFFIC ASTROS

DIRDEN, JUSTIN

SCOUTING + PLAYER DEVELOPMENT

2022 SEASON IN REVIEW

Born: 7/16/1997 in O'Fallon, MO

Opening Day Age: 25

Contract Status: Signed through 2023

Acquired: Signed by Houston as a non-drafted free agent on June 19, 2020.

Resides: O'Fallon MO ML Service: 0.000

CAREER HIGHLIGHTS

- Outfielder enters his fourth season with the Astros organization...he's batted .291 (222x762) with 58 doubles, 141 runs, 11 triples, 39 home runs, 159 RBI, 103 walks and a .939 OPS in 207 career minor league games.
- Named a 2022 Texas League Postseason ALL-STAR after he batted .324 with 64 runs, 32 doubles, five triples, 20 home runs, 73 RBI and seven stolen bases in 92 games with Double A Corpus Christi... was selected as the Astros Minor League Player of the Month and Texas League Player of the Month for July, when he batted .412 with 18 runs, 15 extrabase hits, 19 RBI, 10 walks and a 1.241 OPS in 22 games.

MINOR LEAGUE CAREER:

In 2022, he appeared in games for Double A Corpus Christi (99g) and Triple A Sugar Land (32g)...for the season, he batted .302 with 82 runs, five triples, 24 home runs, 101 RBI 51 walks, 12 stolen bases and a .942 OPS in 124 games...named a Texas League Postseason All-Star after he batted .324 with 64 runs, 32 doubles, five triples, 20 home runs, 73 RBI and seven stolen bases in 92 games with Double A Corpus Christi...was selected as the Astros Minor League Player of the Month and Texas League Player of the Month for July, when he batted .412 with 18 runs, 15 extra-base hits, 19 RBI, 10 walks and a 1.241 OPS in 22 games.

NOTES

- Last name is pronounced as "DEER-din".
- Attended East Carolina in his freshman year in 2016, appearing in only three games...transferred to Southeast Missouri State, where he played parts of three seasons (2018-20)...his redshirt senior season in 2020 was cut short due to COVID-19 pandemic...in his 16 games that year, he hit .439 with 20 runs, three doubles, two triples, nine home runs, 26 RBI and nine stolen bases.
- Went undrafted in the shortened 2020 draft, which lasted only five rounds...instead, signed by Houston as a non-drafted free agent on June 19, 2020...signed by Astros scout Jim Stevenson.
- After a great minor league season in 2022, received his first-career invitation to Major League Spring Training camp in 2023...is signed to a minor league contract for the 2023 season.
- In his first professional season in 2021, he split the season between Class A Favetteville (58g) and High A Asheville (25g)...combined to hit .274 (78x285) with 59 runs, 18 doubles, six triples, 15 home runs, 58 RBI, 10 stolen bases and a .934 OPS.
- Did not appear in a game in 2020 due to the pandemic-shortened season.

JUSTIN LEE DIRDEN

Voor	Team	AVG	G	AB	R	н	2R	3B	HR	RBI	ВВ	so	SR	cs	ORP	SLG	SE	СH	HR	E
2020	realit	AVG										ason		C	OBF	JLG	эг	эп	пь	
2021	Fayetteville (A)	.267	58	202	46	54	15	3	11	41	40	74	8	1	.402	.535	1	0	6	4
	Asheville (A)	.289	25	83	13	24	3	3	4	17	12	26	2	3	.386	.542	3	0	3	5
2022	Corpus Christi (AA)	.324	92	349	64	113	32	5	20	73	41	94	7	2	.411	.616	3	1	13	2
-	Sugar Land (AAA)	.242	32	128	18	31	8	0	4	28	10	40	5	_1	.305	.398	1	1	2	2
MINC	R LEAGUE TOTALS	.291	207	762	141	222	58	11	39	259	103	234	22	7	.389	.550	8	2	24	13

DIRDEN CAREER TRANSACTIONS

Signed by Houston as a non-drafted free agent on June 19, 2020.

111



SHAWN DUBIN

75 RHP

6'1 1

Born: 9/6/95 in Allegany, NY Opening Day Age: 27

Contract Status: Signed through 2023

Acquired: Selected in the 13th round of the June 2018 draft.

Resides: Allegany, NY ML Service: 0.000

CAREER HIGHLIGHTS

- Right-handed pitcher has gone 16-14 with a 3.92 ERA (109ER/250IP), 108 walks and 333 strikeouts in 80 games (46 starts) in the Astros minor league system (2018-22)...has huge strikeout numbers in his minor league career, registering 333 in 250.0 IP.
- Has won three Pitcher of the Week awards in his career: April 21, 2019 (Class A Midwest League), Sept. 2, 2019 (Class A Carolina League) and Sept. 11, 2022 (Triple A Pacific Coast League).

MINOR LEAGUE CAREER:

- Pitched his second consecutive season at the Triple A level in 2022...including a two-game rehab stint with the GCL Astros, combined to go 3-5 with a 4.62 ERA (31ER/60.1IP) in 25 games, including 14 starts... struck out 82 in 60.1 innings...named the Pacific Coast League Pitcher of the Week for Sept. 5-11 (0ER/8IP)...posted a 12.34 strikeouts per 9.0 ratio at Triple A, which led the PCL (min. 55 IP).
- Spent his entire 2021 season at Triple A, going 4-3 with a save and a 3.44 ERA (19ER/49.2IP) in 16 games (eight starts) for Triple A Sugar Land...struck out 69 hitters in 49.2 innings and allowed just a .201 opponent batting average.
- Did not appear in a regular season game in 2020 during the pandemic-shortened season...traveled with the Astros during the 2020 postseason as part of the club's taxi squad.
- Posted a combined 7-5 record with a 3.58 ERA (44ER/110.2IP) and 151 strikeouts between Class A Advanced Fayetteville (22g) and Class A Quad Cities (3g) in 2019...led the Carolina League with 132 strikeouts...reached this total despite throwing just 98.2 innings pitched at the level...was named Midwest League Pitcher of the Week on April 21 and Carolina League Pitcher of the Week on Sept. 2.
- Began his pro career at Class A Short Season Tri-City in 2018, striking out 31 batters in 29.1 innings.

NOTES

- Graduated from Allegany-Limestone HS in Allegany, N.Y. in 2013...played mostly shortstop in high school, pitching less than 10.0 innings as a senior...went undrafted out of high school.
- Had a long collegiate baseball journey, playing for four different programs over a five-year span...began his journey at Jamestown Community College, where he was the backup shortstop for the 2013 fall season... after one semester, returned home and took a yearlong break from baseball...returned to baseball in 2015 at Erie Community College, where he earned Second Team All-League honors while helping his team to a conference title and a NJCAA Regional runner-up finish...that season, went 6-2 with a 3.95 ERA and 61 strikeouts in 54.2 innings.
- Transferred to the Division I level, pitching two years at the University of Buffalo (2016-17) before their baseball program dissolved...transferred to Georgetown College in 2018, setting a school record with 128 strikeouts, while going 9-1 with a 2.09 ERA in 14 starts...was named a NAIA First Team All-American, becoming the third player in Georgetown College history to earn the honor...also was named the 2018 Mid-South Conference Pitcher of the Year after leading the conference in ERA and strikeouts.
- After his stellar senior year, was selected by Houston in the 13th round of the 2018 MLB Draft...signed by Astros scout Travis Coleman.
- Received his first invitation to Astros Major League Spring Training in 2021...spent the 2021 season in the minors and was added to the club's 40-man roster on Nov. 19, 2021...the 2023 season is his second on the club's 40-man roster.

DUBIN, SHAWN

	SHAWN ANTHONY DUBIN																			
	The second section of the second seco																			
Year	Team	W	L	ERA	G	GS	CG S	НО	SV	IP	Н	R	ER	HR	НВ	BB	SO	WP	BK	AVG
2018	Tri-City (A)	2	1	4.60	14	5	0	0	0	29.1	23	15	15	4	2	11	31	0	0	.215
2019	Quad Cities (A)	1	0	0.75	3	1	0	0	2	12.0	7	2	1	0	1	4	19	0	0	.167
	Fayetteville (A)	6	5	3.92	22	18	0	0	1	98.2	71	46	43	3	8	42	132	4	0	.196
2020					Did no	t play	; Canc	ellatio	n of m	ninor leag	ue seas	on								
2021	Sugar Land (AAA)	4	3	3.44	16	8	0	0	1	49.2	35	19	19	4	2	19	69	1	0	.201
2022	Sugar Land (AAA)	3	5	4.78	23	12	0	0	0	58.1	52	33	31	3	0	32	80	3	0	.243
	GCL Astros (R)	0	0	0.00	2	2	0	0	0	2.0	2	0	0	0	0	0	2	0	0	.250
MINO	R LEAGUE TOTALS	16	14	3.92	80	46	0	0	4	250.0	190	115	109	14	13	108	333	8	0	.209

DUBIN CAREER TRANSACTIONS

• Selected by the Astros in the 13th round of the June 2018 draft.



MAURICIO DUBÓN

Born: 7/19/94 in San Pedro Sula, Honduras

Opening Day Age: 28

Contract Status: Signed through 2023

Acquired: From San Francisco in exchange for C Michael Papierski on May 14, 2022.

ML Service: 2 162 Resides: Miami, FL

CAREER HIGHLIGHTS

- Right-handed hitting utility player has played in parts of four Major League seasons with the Brewers (2019), Giants (2019-22) and Astros (2022)... is a career .244 (166x681) hitter with 18 career homers and 74 RBI.
- Has played all over the field in his MLB career, appearing in games at second base (67g), third base (15g), shortstop (60), left field (9g), center field (130) and right field (3g)...has 79 career starts in center field, his most at any position.
- Had a highly decorated minor league career...was a four-time MiLB.com Organizational All-Star with Boston (2015-16) and Milwaukee (2017, 2019)...also was twice named an All-Star in his league, a 2016 Carolina League All-Star and a 2015 South Atlantic League All-Star...also played in the Arizona Fall League's Rising Stars Game in 2016.

2022 SEASON:

- Hit a combined .214 (76x294) with five home runs, 24 RBI, nine doubles and a .565 OPS (.252 OBP. / .313 SLG) between his time with the Giants and Astros.
- Combined with the two clubs to make 59 total starts, which came at center field (33), shortstop (13), second base (5), left field (5) and right field (1).
- Made his third career **OPENING DAY** roster this season with the Giants.
- Acquired by the Astros from San Francisco in exchange for minor leaguer C Michael Papierski in a one-for-one swap on May 14.
- Made his **POSTSEASON** debut with Houston, appearing in six games as a defensive replacement in center field (played 9.0 innings)...became the first Honduran-born player to play in the World Series.

2021 SEASON:

- Made San Francisco's OPENING DAY roster...hit .240 with a career best five home runs and 22 RBI in 74 games over three stints with the Giants.
- Appeared in 20 games (six starts) at 2B, 12 games (three starts) at 3B, 21 games (18 starts) at SS and 27 games (13 starts) in CF.
- Optioned to Triple A on June 29 and would only appear in eight games with SF after the option (all in September.
- Hit .332 with a .908 OPS and .410 OBP in 63 games for Triple A Sacramento...drew 29 BBs to only 38Ks.

NOTES

- Last name is pronounced as "doo-BAHN".
- Mauricio was born in San Pedro Sula, Honduras, which is the capital city of the state of Cortés...San Pedro Sula is the primary industrial center and second largest city in Honduras...attended a bilingual school, where he learned English, and played soccer, the national sport of Honduras...credits his love of baseball to his older brother, Danilo, who happened to love baseball and turned him on to the game.
- His life changed on June 23, 2010, at the age of 15 after attending a baseball clinic in San Pedro Sula... there he met Andy Ritchey, who was running IMPACT, a Christian mission group from California that supplied baseball equipment to underprivileged youth...Dubón expressed his desire to play in the U.S. and three days later he moved to Sacramento to attend Capital Christian as a foreign exchange student and live with Ritchey and his family.
- Played three years of high school ball at Capital Christian HS in Sacramento before being drafted by the Red Sox in the 26th round of the 2013 MLB draft... signed by Red Sox scout Demond Smith.
- Played three seasons with the Red Sox organization before being traded to Milwaukee in December of 2016 as part of the Brewers return for RHP Tyler Thornburg... would make his MLB debut for the Brewers in 2019.
- Less than a month after his MLB debut, was traded to San Francisco at the 2019 trade deadline in exchange for a couple players, including LHP Drew Pomeranz... the trade to San Francisco was special for Dubón, as he had quickly become a Giants fan upon his move to Sacramento in 2010...was also a huge fan of SS Brandon Crawford and would be a teammate of Crawford's for parts of four seasons.
- Traded for the third time in his career in May of 2022. with the Astros acquiring him in exchange for minor leaguer C Michael Papierski...with two years and 162 days of service, was a super two player and eligible for arbitration for the first time this winter.
- Is the second Honduran-born player to reach the Majors, joining Gerald Young, who played for the Astros from 1987-92...Young was born in Honduras, but raised in California, making Dubón the first Major Leaguer to be born and raised in Honduras.

- Hit .274 (43x157) with 21 runs scored, four doubles, one triple, four homers and 19 RBI in 54 games for the Giants.
- His .341 clip against left-handers ranked as the 11thbest batting average in the NL.
- An infielder for all of his minor league career (475 games at SS, 113 at 2B, 11 at 3B), Dubón played the majority of his games in 2020 in center field, making 33 starts at that position while also logging seven at second base and six at shortstop.
- Made his first career **OPENING DAY** roster and was in the starting lineup that night playing second at Dodger Stadium.
- Hit what he called his biggest home run of his young career on Sept. 23 vs. COL, hitting a go-ahead, threerun shot off Yency Almonte in the 5th inning as the Giants were in the middle of a postseason race.

2019 SEASON:

- Made his Major League debut as a PH on July 7 at PIT while playing for the Brewers.
- Acquired by the Giants from the Brewers on July 31 in exchange for LHP Drew Pomeranz and RHP Ray Black.
- Made his Giants debut on Aug. 29 vs. SD...recorded his first career hit Aug. 29 and hit his first homer while driving in his first run on Sept. 2 at STL.
- Batted .287 (27x94) with five doubles, four homers, nine RBI and a .791 OPS in September, his first full month with San Francisco (25 games).
- Cracked his second career homer on Sept. 6 at LAD, a solo shot off Clayton Kershaw to tie the game in the 4th inning...finished the day with three hits, three RBI and a triple shy of the cycle.
- In 25 games with Triple A Sacramento after being acquired by San Francisco, hit .323 with 23 runs, four doubles, four home runs and nine RBI.
- Batted a combined .302 with 26 doubles, 20 homers, 56 RBI, 82 runs scored, 10 stolen bases and an .822 OPS between Triple A Sacramento and Triple A San Antonio.

MINOR LEAGUE CAREER:

- Entered the 2018 season as the 10th-best prospect in the Brewers organization according to Baseball America...hit .343 with four homers, 18 RBI, and six stolen bases in only 27 games with Triple A Colorado Springs before he had his season cut short due to injury...suffered a torn ACL in his left knee during a rundown on May 5 at Oklahoma City...placed on the minor league injured list on May 7 and missed the remainder of the season... underwent surgery performed by Dr. Neal ElAttrache on May 22...ended the season on a 23game hitting streak, hitting .354 (35x99) with four home runs and 17 RBI.
- Participated in the 2017 SiriusXM Futures Game at Marlins Park in Miami...was selected as an organizational All-Star for Milwaukee and a Mid-Season All-Star with Double A Biloxi.
- Was a 2016 Mid-Season All-Star with Salem, after hitting .306 with 24 stolen bases in 62 games... named a MiLB.com Organizational All-Star for Boston after the season...named a Rising Star in the Arizona Fall League where he hit three homers and drove in seven runs in 18 games for Surprise... acquired by Milwaukee on December 6 as part of a five-player deal that sent Tyler Thornburg to
- Was named a 2015 MiLB.com Organizational All-Star for Boston and a Mid-Season South Atlantic League All-Star with Greenville.
 - Was named a 2014 New York-Penn League Mid-Season All-Star.

ASTROS

PLAYER DEVELOPMENT

	THE MERCHANISM			100000000000000000000000000000000000000					17 ha 101 i	- 11				-11	100		_			
					M	AUR	RICIO	AN	DRE	DU	BÓN	1								
Year	Team	AVG	G	AB	R	Н	2B	3B	HR	RBI	BB	SO	SB	CS	OBP	SLG	SF	SH	НВ	Е
2013		.245	20	53	8	13	3	0	0	4	1	12	6	2	.298	.302	0	1	3	6
2014		.320	66	256	40	82	8	1	3	34	9	26	7	8	.337	.395	5	4	0	18
2015	Greenville (A)	.301	58	236	43	71	12	3	4	29	18	34	18	4	.354	.428	1	4	2	10
	Salem (A)	.274	62	237	27	65	9	0	1	18	23	38	12	3	.343	.325	2	4	3	6
2016	Salem (A)	.306	62	235	53	72	11	3	0	29	33	25	24	4	.387	.379	3	7	0	14
	Portlant (AA)	.339	62	251	48	85	20	6	6	40	11	36	6	3	.371	.538	2	2	3	8
2017	Biloxi (AA)	.276	71	268	34	74	14	0	2	24	25	42	31	9	.338	.351	2	5	1	12
	Col. Springs (AAA)	.272	58	224	40	61	15	0	6	33	14	34	7	6	.320	.420	1	3	2	11
2018	Col. Springs (AAA)	.343	27	108	18	37	9	2	4	18	2	19	6	3	.348	.574	2	2	0	7
2019			98	404	59	120	22	1	16	47	18	59	9	6	.333	.475	0	1	4	14
	MILWAUKEE	.000	2	2	0	0	0	0	0	0	0	1	0	0	.000	.000	0	0	0	0
	Sacramento (AAA)	.323	25	99	23	32	4	0	4	9	10	9	1	2	.391	.485	0	0	1	3
	SAN FRANCISCO	.279	28	104	12	29	5	0	4	9	5	19	3	- 1	.312	.442	0	0	0	4
2020	SAN FRANCISCO	.274	54	157	21	43	4	1	4	19	15	36	2	3	.337	.389	2	1	1	3
2021	SAN FRANCISCO	.240	74	175	20	42	9	0	5	22	9	41	2	- 1	.278	.377	2	0	1	6
	Sacramento (AAA)	.332	63	247	41	82	13	2	8	31	29	38	9	3	.410	.498	2	0	5	7
2022	SAN FRANCISCO	.239	21	46	10	11	1	0	2	8	1	4	0	0	.245	.391	2	0	0	0
	HOUSTON	.208	83	197	21	41	8	0	3	16	12	26	2	3	.254	.294	3	3	1_	5
MINC	OR LEAGUE TOTALS	.303	672	2618	434	794	140	18	54	316	193	372	136	53	.354	.432	20	33	24	<u>116</u>
MAJO	OR LEAGUE TOTALS	.244	262	681	84	166	27	1	18	74	42	127	9	8	.287	.366	9	4	3	18
							VISIO													
Year	Team/Opp.	AVG	G	AB	R	Н	2B	3B	HR	RBI	BB	SO	SB	CS	OBP	SLG	SF	SH	HB	E
2022	HOU/SEA		3	0	0	0	0	0	0	0	0	0	0	0			0	0	0	0
			_				IPION:													_
<u>Year</u>	Team/Opp.	AVG	G	AB	R	<u>H</u>	2B	3B	HR	RBI	BB	SO	SB	CS	OBP	SLG	SF	SH	HB	<u>E</u>
2022	HOU/NYY		1	0	0	0	0	0	0	0	0	0	0	0			0	0	0	0
						14	ORLD	CEDII	C DE	CORD										
Year	Team/Opp.	AVG	G	AB	R	H	OKLD 2B	3B	HR	RBI	ВВ	so	SB	cs	ОВР	SLG	SF	SH	нв	Е
2022	HOU/PHI	AVG	2	() ()	0	0	0	0	_ 	0	0	0	0	0	UDP	JLU	<u> </u>	0	0	0
2022	HOU/FIII		2	U	U	U	U	U	U	U	U	U	U	U			U	U	U	U

DUBÓN CAREER TRANSACTIONS


• Selected by Boston in the 26th round of the June 2013 Draft.

⊕ HOUSTON *ASTROS < GOLDEN

- Acquired by Milwaukee from Boston along with IF Travis Shaw, RHP Josh Pennington and a PTBNL (IF Yeison Coca) in exchange for RHP Tyler Thornburg on Dec. 12, 2016.
- Acquired by San Francisco from Milwaukee in exchange for LHP Drew Pomeranz and RHP Ray Black on July 31, 2019.
- Acquired by Houston from San Francisco in exchange for C Michael Papierski on May 14, 2022.

DU	BÔN GAME HIGHS
Hits:	3 (6x) last, Aug. 16, 2022 at Chicago (AL)
Home Runs:	
RBI:	4 April 26, 2021 vs. Colorado
Stolen Bases:	1 (9x) last, Aug. 21, 2022 at Atlanta
Longest Hitting Streak:	6 (3x) last, May 15-20, 2021
Career Grand Slams:	none

		DI	UBÓN CAI	reer fiei	LDING			
YEAR	POSITION	PCT.	G	PO	A	Е	TC	DP
2022	Second Base	.964	17	9	18	1	28	5
	Third Base	1.000	3	0	3	0	3	0
	Shortstop	.974	21	25	51	2	78	8
	Outfield	.981	67	98	3	2	103	1
TOTALS	Second Base	.971	67	79	122	6	207	30
	Third Base	.933	15	2	12	1	15	1
	Shortstop	.961	60	59	140	8	207	22
	Outfield	.987	138	221	5	3	229	2



HE DYNAST



FRONT OFFICE ASTROS

NDERSBY,

PLAYER DEVELOPMENT

2022 SEASON IN REVIEW

Born: 1/16/1998 in Anaheim, CA

Opening Day Age: 25

Contract Status: Signed through 2023

Acquired: Signed by the Astros as a non-drafted free agent on June 23, 2020.

Resides: Anaheim CA ML Service: 0.000

CAREER HIGHLIGHTS

- The right-handed pitcher enters his fourth season in the organization...has notched a 11-15 record with a 4.68 ERA (111ER/213.2IP) with 209 strikeouts in 52 appearances (37 starts).
- Was named Texas League Pitcher of the Week for June 26, 2022 after he tossed seven shutout innings with eight strikeouts in his lone start that week.

MINOR LEAGUE CAREER:

MINOR I FAGUE TOTALS

- In 2022, he split the season between Double A Corpus Christi (16g) and Triple A Sugar Land (12g)...recorded a 5.32 ERA (69ER/116.2IP) with 99 strikeouts and a 4-8 record.
- In his first professional season in 2021, he appeared in 24 games (17 starts) between High A Asheville (8g) and Double A Corpus Christi (16g)...tallied a 3.90 ERA (42ER/97IP) with 110 strikeouts, one save and a .238 opponent batting average.
- Did not appear in a game in 2020 due to the pandemic-shortened season.

NOTES

- of his five starts.
- Went undrafted in the shortened 2020 draft, which lasted only five rounds...instead, signed by Houston as a non-drafted free agent on June 23, 2020...signed by Astros scout Ryan Leake.
- league contract for the 2023 season.

JAMES ROBERY ENDERSBY Year Team G R ER HR -Did not play; Cancellation of minor league season--2020 Asheville (A) 4.85 8 4 0 0 29.2 29 17 16 3 0 13 43 0 .252 5 .231 Corpus Christi (AA) 6 3.48 16 13 0 0 0 67.1 56 31 26 5 5 40 67 3 1 7 .240 Corpus Christi (AA) 2 5 3.88 16 12 0 0 0 72.0 65 38 31 8 4 39 66 1 Sugar Land (AAA) 7.66 12 8 0 0 0 44.2 55 38 38 12 26 33 0 .304

ENDERSBY CAREER TRANSACTIONS

Signed by Houston as a non-drafted free agent on June 23, 2020.

4.68

- Began his collegiate career at Cal State Fullerton, appearing in just 17 games across the 2018-19 seasons...transferred to Concordia University-Irvine (CA) for the 2020 season...as a redshirt junior that year, he went 5-0 with a 1.88 ERA in five starts while posting a team-high 37 strikeouts and just six walks in 28.2 innings...struck out at least seven batters in each
- Received his first-career invitation to Major League Spring Training camp in 2023..is signed to a minor

11 118

NFORMATION



J.P. COLDE FRANCE



Born: 4/4/95 in New Orleans, LA

Opening Day Age: 28

Contract Status: Signed through 2023

Acquired: Selected in the 14th round of the June 2018 draft.

Resides: Marrero I A ML Service: 0.000

CAREER HIGHLIGHTS

- Starting pitcher enters his sixth year with the Astros organization since being selected in the 2018 draft... has gone 18-16 with a 3.80 ERA (145ER/3431IP), 421 strikeouts and 161 walks in 94 career minor league games (53 starts) from 2018-22.
- Had a breakout season in 2021...was named an MiLB.com Organizational ALL-STAR after going 9-3 with a 3.79 (48ER/114IP) in 25 games (18 starts) between Double A Corpus Christi (8g) and Triple A Sugar Land (17g)...struck out 157 in 114.0 innings pitched, while allowing a .221 opponent average.

MINOR LEAGUE CAREER:

- Had a solid 2022 campaign in which he went 3-4 with a 3.90 ERA (48ER/110.2IP) in 34 games (15 starts) for Triple A Sugar Land...struck out 136 hitters in his 110.2 innings, while allowing a .233 opponent average...began his season working in the rotation or making multi-inning piggyback appearances...moved to a traditional relief role in late August, finishing his season with 12 consecutive relief appearances of 2.0-or-fewer innings...posted a 2.31 ERA (3ER/11.2IP) in nine relief appearances in September.
- Named an MiLB.com Organizational All-Star in 2021 after having a strong campaign between Double A Corpus Christi (8g) and Triple A Sugar Land (17g)...combined to go 9-3 with a 3.79 (48ER/114IP) in 25 games (18 starts)...struck out 157 in 114.0 innings pitched, while allowing a .221 opponent average...began the year with the Hooks before a promotion to Sugar Land in June...while with the Skeeters, named the Triple A West Pitcher of the Month in July and the Triple A West Pitcher of the Week on Aug. 29.
- Did not appear in a regular season game in 2020 do to the cancellation of the minor league season.
- Pitched the entire 2019 season at Class A Advanced Fayetteville, working mostly as a starter...started 20 games and made five relief appearances...marked his first season back in a starters role since his 2016 season at Tulane.

NOTES

- His first name, J.P., stands for Jonathan Patrick.
- Attended Archbishop Shaw HS in Marrero, LA. graduating in 2013...was a four-year letterman at Archbishop Shaw and was First Team All-State, All-District and All-Metro as a junior and senior...posted a 7-1 record with a 0.37 ERA and 113 strikeouts in 64.1 innings as a senior.
- Went undrafted and went on to attend Tulane, where pitched for three years (2014-17), missing the 2015 season due to injury...while at Tulane, earned his undergraduate degree in Homeland Security.
- Transferred to Mississippi State in 2018 as a graduate transfer...worked as a multi-inning reliever at MSU... helped the Bulldogs clinch an NCAA Super Regional berth by throwing 7.0 innings of two-run ball vs. Oklahoma in the Tallahassee Regional...MSU went on to the College World Series, losing in the Semifinals to Oregon State.
- Following his 2018 season, selected by the Astros in the 14th round of the June 2018 Draft...signed by Astros scout Travis Coleman.
- Was a first-time non-roster invite to Major League Spring Training in 2022...played the entire 2022 season in the minors before being added to the Astros 40-man roster on Nov. 15, 2022.
- Made his professional debut in 2018 for Short-Season Class A Tri-City, making six appearances... later promoted to Class A Quad Cities...combined to go 2-0 with a 0.50 ERA (1ER/18IP) with 28 strikeouts in 18.0 innings pitched...allowed a .164 opponent batting average and a 0.89 WHIP.

JONATHAN PATRICK FRANCE

Year	Team	w	L	ERA	G	GS	CGS	НО	sv	IP	н	R	ER	HR	НВ	ВВ	so	WP	ВК	AVG
2018	Tri-City (A)	1	0	0.00	6	0	0	0	2	8.0	4	0	0	0	0	2	14	1	0	.148
	Quad Cities (A)	1	0	0.90	4	0	0	0	0	10.0	6	1	1	0	0	4	14	2	0	.176
2019	Fayetteville (A)	4	9	4.31	25	20	0	0	0	100.1	88	58	48	12	1	52	100	7	0	.235
2020				-	Did n	ot pla	y; Car	ncella	tion o	of minor	league	e seasc	n							
2021	Corpus Christi (AA)	3	2	4.28	8	5	0	0	0	33.2	28	17	16	2	0	14	50	1	0	.222
	Sugar Land (AAA)	6	1	3.59	17	13	0	0	0	80.1	67	39	32	12	2	38	107	5	0	.220
2022	Sugar Land (AAA)	3	4	3.90	34	15	0	0	3	110.2	99	51	48	15	2	51	136	6	0	.233
MINO	OR LEAGUE TOTALS	18	16	3.80	94	53	0	0	5	343.0	292	166	145	41	5	161	421	22	0	.227

FRANCE CAREER TRANSACTIONS

• Selected by Houston in the 14th round of the June 2018 draft.

O HOUSTON * ASTROS - COLDEN E



MATT GAGE

Born: 2/11/93 in Johnstown, NY Opening Day Age: 30

Contract Status: Signed through 2023

Acquired: Claimed off waivers from Toronto on Feb. 13, 2023.

Resides: Wilmington, DE ML Service: 0.032

CAREER HIGHLIGHTS

- Left-handed reliever made his MLB debut last season, making 11 appearances for the Blue Jays and posting a 1.38 ERA (2ER/13IP) and a 0.92 WHIP.
- Has played affiliated minor league baseball over parts of seven seasons, posting an all-time minor league record of 46-43 with 15 saves and a 4.20 ERA (345ER/739.2IP)...has worked exclusively as a reliever over the last two seasons (2021-22).
- Made his Major League debut on June 6, 2022, at KC tossing a scoreless 9th inning with two strikeouts... struck out LF Kyle Isbel for his first MLB strikeout.
- Is a one-time minor league All-Star, earning the honors in the 2017 season while pitching for Double A Richmond...named an Eastern League Mid-Season All-Star.

2022 SEASON:

- Was initially signed by Toronto to a minor league contract with an invitation to Major League Spring Training...appeared in four games for the Blue Jays before being reassigned to minor league camp.
- Began his regular season at Triple A Buffalo, working 10 consecutive scoreless appearances to begin his season.
- Added to the Jays active roster on June 6 and made his Major League debut that night at KC tossing a scoreless 9th inning with two strikeouts..struck out LF Kyle Isbel for his first MLB strikeout.
- Had three Major League stints in 2022, making 11 appearances for the Blue Jays and posting a 1.38 ERA (2ER/13IP) and a 0.92 WHIP...all 11 of those outings came in June and July.
- Spent the majority of his season at Triple A Buffalo and was equally effective, going 2-2 with 12 saves and a 2.34 ERA (11ER/42.1IP) in 41 games...while with Buffalo, he allowed just a .197 opponent average and struck out 46 in 42.1 innings pitched.

MINOR LEAGUE CAREER:

- Spent his 2021 season in the D-backs organization, pitching between the Double A and Triple A levels...combined to post a 4.14 ERA (21ER/45.2IP) in 43 relief appearances.
- Played for Eastern Reyes del Tigre in the Constellation Energy League in 2020, making 11 appearances (three starts) while fashioning a 3.07 ERA (5ER/14.2IP).

NOTES

- Born and raised in upstate New York, Gage grew up a little over an hour away from Cooperstown and would often attend induction ceremonies at the National Baseball Hall of Fame as a youth.
- As a teenager, he graduated from Broadalbin-Perth High School (NY) in upstate New York, where he was a three-sport athlete, playing baseball, basketball and soccer...struck out 138 batters in 85 innings pitched as a junior and senior...was an All-State selection as a senior following a year in which he allowed just 36 hits in 44.1 innings pitched...went undrafted out of high
- Continued his playing career at Sienna College, playing three years and pitching in 46 games (37 starts) while fashioning a 11-16 record, a 3.99 ERA (110ER/248.3) IP), and striking out 212 batters...tossed four complete games in each of his last two collegiate seasons.
- Selected by the Giants in the 10th round of the June 2014 draft and signed with San Francisco.
- Has had a roundabout career since signing, which includes stops with six different Major League organizations (Giants, Mets, Rockies, D-backs, Jays, Astros)...also spent time playing in Mexico in 2019 and playing indy ball in 2020...during the 2020 COVID shutdown of minor league baseball, played in the Constellation Energy League, which was a four-team league that played exclusively at Constellation Field in Sugar Land, TX, the home of the Sugar Land Skeeters... at the time, the Skeeters were an independent League team, but have since been purchased by the Astros and now operates as the club's Triple A affiliate...the Skeeters have since been rebranded as the Sugar Land Space Cowbovs.
- After eight years of professional baseball, finally made his MLB debut with the Blue Jays last season, accruing 32 days of Major League service...designated for assignment by the Jays this offseason, on Jan. 31, 2023, and acquired off waivers by the Astros on Feb. 13, 2023...is currently signed to a one-year contract for the 2023 season.
- Signed with Colorado at the onset of the 2019 season, but was released prior to the regular season...ended up spending the year in the Mexican League, pitching for Mazatlan...went 10-4 with a 5.57 ERA (73ER/118IP) across 25 games (24 starts).

3AGE, MATT

- Was with the Richmond Flying Squirrels for the entirety of the 2016 season, finishing the year with a 9-7 record and a 3.38 ERA (51ER/136IP).
 Split the 2015 campaign between Class A Augusta
- and Double A Richmond, going 6-7 with a 4.27 ERA (55ER/116IP).
 Spent his first professional season in 2014 with the

Giants rookie ball team, posting a 2-0 record and a 1.89 ERA (7ER/33.1IP) over 13 games (six starts).

				N	IAT"	гис	W	חחם	BERT	ርለር	E								
				IV	IAI		VV	KUL	DLKI	UHU	L								
Year Team	W	L	ERA	G	GS	CGS	НО	sv	IP	н	R	ER	HR	НВ	ВВ	so	WP	вк	AVG
2014 AZL Giants (R)	2	0	1.89	13	6	0	0	0	33.1	27	8	7	1	0	8	32	6	0	.225
2015 Augusta (A)	4	4	4.07	15	15	0	0	0	77.1	87	43	35	3	1	13	71	3	1	.290
Richmond (AA)	2	3	4.66	9	7	0	0	0	38.2	39	21	20	2	0	10	30	0	0	.262
2016 Richmond (AA)	9	7	3.38	23	23	1	0	0	136.0	130	55	51	2	3	34	106	3	1	.248
2017 Richmond (AA)	4	4	2.88	13	13	1	1	0	78.0	77	25	25	5	4	20	55	1	1	.261
Sacramento (AA.	A) 2	7	5.75	13	12	0	0	0	67.1	99	49	43	3	2	20	40	5	0	.350
2018 Richmond (AA)	0	2	3.18	4	4	0	0	0	22.2	24	12	8	3	0	3	15	1	0	.270
Sacramento (AA	4)	7	6.45	11	10	0	0	0	53.0	83	45	38	4	1	15	32	1	0	.356
Binghampton (A	A) 2	1	3.12	3	3	0	0	0	17.1	24	7	6	0	0	4	17	0	0	.338
Las Vegas (AAA)	1	1	6.30	2	2	0	0	0	10.0	13	7	7	0	2	4	16	0	0	.317
2019 Mazatlan (MEX)	10	4	5.57	25	24	0	0	0	118.0	142	79	73	14	6	39	106	5	2	.300
2020			-	-Did n	ot pla	y; Car	ncella	tion o	f minor	league	e seasc	n							
2021 Amarillo (AAA)	2	0	0.68	7	0	0	0	1	13.1	9	2	1	1	2	1	18	1	1	.191
Reno (AAA)	2	1	5.57	36	0	0	0	2	32.1	37	22	20	7	1	12	40	3	0	.276
2022 Buffalo (AAA)	2	2	2.34	41	0	0	0	12	42.1	30	13	11	1	0	16	46	2	0	.197
TORONTO	0	1	1.38	11	0	0	0	0	13.0	6	4	2	1	1	6	12	0	0	.146
MINOR LEAGUE TOTA	LS 46	43	4.20	215	119	2	1	15	739.2	821	388	345	46	22	199	624	31	6	.282
MAJOR LEAGUE TOTA	LS 0	1	1.38	11	0	0	0	0	13.0	6	4	2	1	1	6	12	0	0	.146

GAGE CAREER TRANSACTIONS

- Selected by San Francisco in the 10th round of the June 2014 draft.
- Signed by New York (NL) to a minor league contract on Aug. 4, 2018.
- Signed by Colorado to a minor league contract on Feb. 5, 2019.

In 2018, made starts with four different teams, suiting up for Richmond and Binghamton at the Double A

level, while taking the hill for Sacramento and Las

Vegas in Triple A...combined to go 7-11 with a 5.16 ERA

Began the 2017 season in Richmond before receiving

a promotion to Triple A Sacramento...named an


Eastern League Mid-Season All-Star with Double A

(59ER/103IP).

- Signed by Arizona to a minor league contract on Feb. 9, 2021.
- Signed by Toronto to a minor league contract on Nov. 29, 2021.
- Claimed off waivers by Houston on Feb. 13, 2023.

GΔ	GF	CAR	FFD	Ш	GHS
UH	UL	UHR	LLK	ш	UHO

Longest Winning Streak:	none
Longest Losing Streak:	
Strikeouts:	3 July 2, 2022 vs. Tampa Bay
Walks:	
Innings (starter):	none
Innings (relief):	2.0 June 16, 2022 vs. Baltimore
Low-Hit Game (CG):	none



BRYAN GARCIA

35 RHP

6'1 20

Born: 4/19/1995 in Miami, FL

Opening Day Age: 27

Contract Status: Signed through 2023

Acquired: Signed as a minor league free agent on Feb. 7, 2023.

Resides: Miami, FL ML Service: 1.155

CAREER HIGHLIGHTS

 Right-handed reliever has appeared in 76 games Major League games over parts of four seasons with the Detroit Tigers...he's recorded a 5.52 ERA (54ER/88IP) with 68 strikeouts, six saves, a 1.58 WHIP and a 7-3 record.

2022 SEASON:

- Made four appearances (all starts) in 2022, recorded a 3.54 ERA (8ER/20.1IP) with 17 strikeouts, a 1.18 WHIP and a .200 opponent batting average.
- Made his first career start on July 29 at TOR... allowed two earned runs in 3.2 innings.

2021 SEASON:

- Pitched in 39 games with the Tigers in 2021...also made 19 outings with Triple A Toledo.
- Earned the fifth save of his career and the first of more than three outs on April 3 vs. CLE, throwing 1.1 scoreless innings.
- Recorded an impressive save on April 14 at Houston, entering with the bases loaded and no outs inthe ninth inning, and the game-tying run at first base...worked out of the jam, allowing just one of therunners to score...prior to that performance, the last Tigers reliever to earn a save and inherit threebaserunners in the same contest was Francisco Rodriguez on April 14, 2017 at Cleveland.
- Turned in the longest outing of his career on June 11 vs. Chicago (AL), pitching 2.0 scoreless innings with two strikeouts.

NOTES

- A native of Miami, attended Christopher Columbus HS in the city, where he was named the 2013 Class 6A-8A Pitcher of the Year...finished his senior season with 8-1 record, 82 strikeouts and 1.23 ERA... garnered all-state honors from the Florida Athletic Coaches Association (FACA)...served as team captain and named his team's most valuable player...went undrafted out of high school.
- Stayed local in college, moving onto the University
 of Miami, where he pitched for the Hurricanes from
 2014-16...finished his career with 43 saves, which
 were the most in school history and tied for the most in
 Atlantic Coast Conference history...as a junior in 2016,
 was named the NOBWA Stopper of the Year after going
 2-0 with 18 saves, a 1.89 ERA (8ER/38IP) and 55
 strikeouts in 35 appearances.
- Selected by the Tigers in the sixth round of the June 2016 Draft...signed by Tigers scout Nick Avila.
- Spent the first seven years (2016-22) of his pro career in the Tigers before reaching free agency this offseason.
- Signed by Houston to a minor league contract with an invite to Major League Spring Training on Feb. 7, 2013.
- Picked up his second win of the season on Sept. 14
 vs. MIL, working a scoreless 11th inning with a hit
 and a walk...wiggled out of a bases loaded jam by
 inducing a double play from Christian Yelich.

2020 SEASON:

- Spent the entire 2020 season in the big leagues, finishing the season as Detroit's closer...made 26 appearances and posted one of the best seasons of any rookie reliever in Tigers history.
- Compiled a 2-1 record with four saves and a 1.66 ERA (21.2IP/4ER), allowing 18 hits and 10 walks, while striking out 12...finished with the 10th lowest ERA in franchise history among rookie relievers with at least 21.0 innings pitched.
- Finished the season as the only Major League pitcher to have 11-or-more inherited runners and not allow any to score...is the second Tigers reliever in franchise history to accomplish that feat, joining Luis Pineda, who stranded all 12 runners he inherited in 2001.
- Tossed the 10th inning on August 7 at Pittsburgh, becoming the first Tigers pitcher to make an extra innings appearance with a runner starting at second base...runner came around to score in the inning, but Garcia earned the win in the contest, the second of his career.
- Picked up the first save of his Major League career on September 6 at Minnesota, pitching a scoreless ninth inning with one hit allowed...ended up with four saves in 2020...is the first Tigers rookie since 2003 to have more than two saves in a season.
 - Ranked as the No. 17 prospect in the Tigers organization by Baseball America

- Spent most of the 2019 season with Triple A Toledo, making 31 appearances out of the bullpen... also saw the first big league action of his career, pitching in seven games with Detroit.
- Sidelined from April 4-May 2 while recovering from right elbow surgery.
- Allowed one run in his final nine outings with Toledo from August 3-30, posting a 3-0 record with a 0.90 ERA (10.0IP/1ER) with six strikeouts.
- Had his contract selected from Toledo prior to the game on September 1 vs. Minnesota...made his Major League debut on September 2 against the Twins, pitching a scoreless ninth inning.
- Picked up the first strikeout of his big league career on September 12 vs. New York (AL), fanning Gio Urshela.
- Rated as the No. 22 prospect in Detroit's player development system by Baseball America.

MINOR LEAGUE CAREER:

- Missed the entire 2018 season after undergoing right elbow surgery...entering the season, ranked as the No. 16 prospect in the Tigers organization by Baseball America.
- Pitched at four different levels of the Tigers organization in 2017, combining to make 52 appearances between Single A West Michigan, Single A Lakeland, Double A Erie and Triple A Toledo...named an organization All-Star by MiLB. com...threw 24.2 consecutive scoreless innings from April 29-July 2...over that stretch, he went 2-0 with eight saves and 41 strikeouts...entering the season, rated as the No. 22 prospect in the Tigers organization by Baseball America.
- Completed his first season of professional baseball in 2016, spending most of the season with Single A
 - Connecticut...ranked tied for sixth in the New York-Penn League with six saves...did not allow an earned run in the first 12 appearances of his professional career, throwing 13.2 innings and giving up eight hits with three walks and 18 strikeouts.

							BR۱	/AN	GA	RCIA										
Year	Team	W	L	ERA	G	GS	CG	SHO	sv	IP	н	R	ER	HR	НВ	ВВ	so	WP	BK	AVG
2016	Connecticut (A)	0	1	1.00	16	0	0	0	6	18.0	13	7	2	1	0	3	21	1	0	.194
	West Michigan (A)	0	1	40.50	1	0	0	0	0	0.2	3	3	3	0	0	0	1	0	0	.600
2017	West Michigan (A)	1	2	3.14	14	0	0	0	9	14.1	12	6	5	0	0	4	27	1	0	.218
	Lakeland (A)	2	0	0.00	7	0	0	0	0	8.2	7	0	0	0	0	2	15	0	0	.233
	Erie (AA)	1	1	0.96	17	0	0	0	8	18.2	7	2	2	1	1	8	24	1	0	.115
	Toledo (AAA)	1	0	4.05	14	0	0	0	0	13.1	10	6	6	1	0	8	12	0	0	.213
2018						-	-DID N	IOT PL	AY, IN	JURED										
2019	Lakeland (A)	0	0	4.50	4	0	0	0	1	4.0	3	2	2	1	0	2	6	0	0	.214
	Erie (AA)	0	0	2.25	3	0	0	0	1	4.0	1	1	1	1	0	0	8	0	0	.077
	Toledo (AAA)	3	0	2.97	31	0	0	0	0	33.1	26	12	11	4	0	14	33	0	0	.210
	DETROIT	0	0	12.15	7	0	0	0	0	6.2	9	9	9	1	0	5	7	1	0	.321
2020	DETROIT	2	1	1.66	26	0	0	0	4	21.2	18	6	4	0	- 1	10	12	1	0	.222
2021	DETROIT	3	2	7.55	39	0	0	0	2	39.1	48	38	33	10	2	25	32	7	0	.294
	Toledo (AAA)	0	1	5.40	19	0	0	0	1	23.1	25	15	14	3	2	8	19	4	0	.266
2022	Toledo (AAA)	5	3	3.80	39	11	0	0	1	85.1	77	36	36	11	2	34	69	4	0	.242
	DETROIT	2	0	3.54	4	4	0	0	0	20.1	14	8	8	3	3	10	17	1_	0	.200
MINO	R LEAGUE TOTALS	13	9	3.30	165	11	0	0	27	223.2	184	90	82	23	5	83	235	11	0	.222
MAJO	OR LEAGUE TOTALS	7	3	5.52	76	4	0	0	6	88.0	89	61	54	14	6	50	68	10	0	.260

GARCIA CAREER TRANSACTIONS

- Selected by Detroit in the sixth round of the June 2016 Draft.
- Signed by Houston to a minor league contract on Feb. 7, 2023.

GΔ	DCI	A CA	DEI	ED I	IJG⊦	Ķ
Un	IVOII	7 05	1111	-17 1	IIOI	10

Longest Winning Streak:	3 Sept. 21, 2021-Oct. 3, 2022
Longest Losing Streak:	2 Sept. 22, 2020-May 24, 2021
Strikeouts:	
Walks:	6 Aug. 5, 2022 vs. Tampa Bay
Innings (starter):	6.2 Oct. 3, 2022 at Seattle
Innings (relief):	
Low-Hit Game (CG):	none

ASTROS FRONT OFFICE

BRYAN

PLAYER DEVELOPMENT

2022 SEASON IN REVIEW



LUIS GARCIA

Born: 12/13/96 in Bolivar, Venezuela Opening Day Age: 26

Contract Status: Signed through 2023

Acquired: Signed as a non-drafted free agent on July 2, 2017.

Resides: Bolivar V7 ML Service: 2.083

CAREER HIGHLIGHTS

- Right-handed starter has pitched in parts of three seasons (2020-22) in Houston, going 26-17 with a 3.57 ERA (129ER/325IP) in 63 games (57 starts).
- Had a strong second full season in 2022, finishing the year as a 15-game winner, while making 28 starts...ranked tied for fourth in the AL in wins, ninth in opponent average (.222) and 10th in strikeouts per 9.0 (8.98)...finished the year on a career-long seven game winning streak.
- Tossed the eighth immaculate inning in franchise history on June 15, 2022, at TEX, striking out 1B Nathaniel Lowe, 2B Ezeguiel Duran and 3B Brad Miller in the frame...later was joined in that game by RHP Phil Maton, who also tossed an immaculate inning in the 7th inning against those same three hitters...according to MLB.com's records, marked the first time in MLB history for a game to feature two immaculate innings.
- A POSTSEASON veteran after three MLB seasons. helped the Astros to the 2022 World Series title by tossing 5.0 scoreless innings in relief in the Astros 18-inning win in Game 3 of the ALDS at SEA...pitched the final 5.0 innings of the Astros win, allowing just two hits and no walks...became the second Astro to work 5.0 scoreless in relief in a postseason game, joining LHP Framber Valdez (Game 1 of the 2020 AL Wild Card Series at MIN)...Garcia was also just the second pitcher in postseason history to work 5.0-plus scoreless relief innings which all came in extras, joining RHP Yusmeiro Petit (6IP in Game 2 of the 2014 NLDS vs. SF).
- Named the Astros 2021 Rookie of the Year by the Houston BBWAA and finished second in the AL ROY voting, trailing only OF Randy Arozarena...led AL rookie pitchers in WAR (3.0), wins (11), innings (155.1) and strikeouts (167)...his strikeout total was the second-highest by a rookie in club history, trailing RHP Tom Griffin (200 in 1969).
- Had a breakout season in 2020 and ended up making his MLB debut with the Astros on Sept. 4, 2020 after never appearing in a game at the Double A or Triple A levels...would also make his postseason debut as the starting pitcher for the Astros in Game 5 of the 2020 ALCS vs. TB, throwing 2.0 scoreless innings...became the youngest pitcher in Astros history to start a potential elimination game in the postseason (23 years, 307 days old).

NOTES

- Was signed as a 20-year-old non-drafted free agent out of Venezuela on July 2, 2017...signed by Astros scouts Oz Ocampo, Tom Shafer, Roman Ocumarez and **David Brito**
- As an amateur in Venezuela and prior to signing with the Astros, had trouble finding baseball cleats in Venezuela for his size 12 feet...Garcia's mom, who is a social worker, had a friend with a connection to Major League Baseball and made the ask for new cleats on behalf of her son...her friend with the MLB connection happened to be the sister of Astros bullpen catcher Javier Bracamonte, who regularly sends equipment back to his native country of Venezuela...without knowing who they were for, Bracamonte provided the cleats, which eventually made it back to Garcia... finally in 2021, at some point during Garcia's rookie season. Bracamonte was surprised to find out that the kid from Venezuela who needed size 12 cleats was Garcia who was in his first full season with the Astros
- Is the third player in club history to wear the #77 after Pudge Rodriguez (2009) and Pedro Feliz (2010)... was assigned the number when he joined the club in midseason of 2020 and opted to keep it moving into the 2021 campaign...he has a special connection to the number, which was worn by him in photo ops on international signing day in 2017...the #77 signing day iersey was pulled randomly for photos by the Astros international staff.
 - Prior to it being outlawed this season, had one of the most unique windups in the Majors, which was a mix of rocking a baby and a salsa dance...Garcia does not have a strong origin story for his windup, instead saying he wanted a windup that he felt could be repeatable...it's so unique that it's been mimicked by all, from Major Leagues, including Shohei Ohtani, to little leaguers, including Spring Branch 9-year-old Charlie Strong, who started using Garcia's windup in his little league games...after a video of Charlie went viral, Luis insisted on hosting Charlie at Minute Maid Park, which happened on May 25, 2022...Charlie threw out a ceremonial first pitch that day, using the unique windup, with Luis serving as his catcher.
- Is currently signed to a one-year contract for the 2023 season...this Spring Training will be his third with the Major League club.

HOUSTON * ASTROS

- Second-year starter picked up 15 wins in his 28 starts...ranked tied for fourth in the AL in wins... had a very similar season to his rookie year of 2021, when he finished second in the AL Rookie of the Year voting...set career highs in wins and innings (157.1) in 2022...also posted a 1.13 WHIP, a tick better than in 2021 (1.18).
- Finished the season riding a career-long, sevengame winning streak, which ranked as the seventhlongest in the AL this season...his streak began on Aug. 12 and spanned his last eight starts...in those outings, worked to a 3.20 ERA (16ER/45IP).
- Went 11-3 with a 4.46 ERA (42ER/84.2IP) in 15 home games...pitched better on the road, posting a 2.85 ERA (23ER/72.2IP) in 13 games.
- Among AL pitchers (min. 150 IP), ranked ninth in opponent average (.222), 10th in strikeouts per 9.0 (8.98) and 12th in opponent OPS (.678).
- Gets his outs via the strikeout and fly ball, as he ranked fifth in the AL in fly ball percentage (43.6%) among those with 150+ IP.
- Has dominated right-handed hitters in his career, limiting them to a .193 average (120x622)...lefties have hit almost 70 points higher against Garcia, posting a .259 average (151x582)...in 2022, those numbers are close to evening out as he limited righties to a .213 (67x315) average and lefties to a .234 (64x274) mark.

- Made his second consecutive OPENING DAY roster and pitched the Astros fifth game of the season on April 12 at ARI.
- Made history in the 2nd inning on June 15 at TEX, tossing the 8th immaculate inning in franchise history...struck out 1B Nathaniel Lowe, 2B Ezequiel Duran and 3B Brad Miller on nine pitches in the frame...later was joined in that game by RHP Phil Maton, who also tossed an immaculate inning in the 7th inning against those same three hitters... according to MLB.com's records, marked the first time in MLB history for a game to feature two immaculate innings.
- Went 1-1 in the POSTSEASON with a 1.59 ERA and six strikeouts in 5.2 IP, working solely as a reliever...tossed a heroic 5.0 scoreless innings in relief in the Astros 18-inning win in Game 3 of the ALDS at SEA...pitched the final 5.0 innings of the Astros win, allowing just two hits and no walks... became the second Astro to work 5.0 scoreless in relief in a postseason game, joining LHP Framber Valdez, who did so in Game 1 of the 2020 AL Wild Card Series at MIN...Garcia was also just the second pitcher in postseason history to work 5.0-plus scoreless relief innings which all came in extras, joining RHP Yusmeiro Petit (6IP), who did so for the Giants in Game 2 of the 2014 NLDS vs. SF.

2021 SEASON:

- Rookie had a stellar year working out of the rotation...made two relief appearances in April... moved to the rotation on April 29 and stayed there through the end of the season.
- Began the year on the club's OPENING DAY roster as a starter, pitching Game 5 of the season at LAA... marked his first time on an Opening Day roster.
- Led AL rookie pitchers in WAR (3.0), wins (11), innings (155.1) and strikeouts (167)...his strikeout total was the second-highest by a rookie in franchise history, trailing RHP Tom Griffin (200 in 1969).
- Became the eighth rookie in Astros history to post an 11-win season and the first since RHP Collin McHugh also won 11 games for the Astros in 2014.
- Among Astros pitchers, ranked second in strikeouts (167), tied for second in starts (28) and third in innings (155.1)...with 155.1 innings pitched this season, set a career high in innings...his previous high was 108.2, reached in the minors in 2019.
- Stymied RHH on the season, holding them to a .182 (52x286) average and a .548 OPS.

- Made five starts for the Astros in the POSTSEASON, going 1-3 with a 8.04 ERA (14ER/15.2IP)...had a rough couple starts to his open his postseason, in Game 3 of the DS at CWS (5ER/2.2IP) and Game 2 of the LCS vs. BOS (5ER/1IP).
- Returned to pitch in Game 6 of the DS vs. BOS and tossed 5.2 scoreless innings en route to the win, which advanced the Astros to the WS...carried a no-hitter through 5.2 innings.
- Made two starts in the World Series and was handed the loss in both: Game 3 at ATL (1ER/3.2IP) and Game 6 vs. ATL (3ER/2.2IP).
- His Game 6 start came on three-days rest and started scoreless thru 2.2 innings before surrendering a three-run homer to eventual World Series MVP DH Jorge Soler.
- Following the season, named a finalist for the BBWAA AL Rookie of the Year, along with the eventual winner OF Randy Arozarena and SS Wander Franco...also named the Astros Rookie of the Year by the Houston Chapter of the BBWAA.

2020 SEASON:

- Made his Major League debut with the Astros, going 0-1 with a 2.92 ERA (4ER/12.IP) and nine strikeouts in five games (one start).
- Bypassed Double A and Triple A en route to the Majors...prior to this season, had never appeared in a game at those levels before making his big league debut.
- Spent Spring Training at minor league camp, but was added to the Astros player pool prior to the beginning of Summer Camp.
- Was selected to the Major League roster on Aug. 29.
- Made his MLB debut on Sept. 4 at LAA in in relief of starter Lance McCullers Jr., who did not collect an out in the 1st inning.

ASTROS FRONT OFFICE







RDS

NFORMATION

INUTE MAID

- In his debut, tossed 4.1 innings, allowing just one hit and one run on a solo homer...struck out two with three walks...entered the game with the bases loaded and no outs in the 1st inning...stranded two-of-three inherited runners...per Elias, became the second pitcher in Astros history to go 4.1+ innings while allowing one-or-fewer hits in his MLB debut, joining Joe Musgrove (Aug. 2, 2016 vs. TOR).
- Made his first-career start on Sept. 9 at OAK and tossed 5.0 scoreless innings, allowing just one hit with two walks and four strikeouts...became the Astros fourth homegrown pitcher from Venezuela to make a start for the club, joining J.C. Gutierrez (2007), Fernando Nieve (2006) and Carlos Hernandez (2001).
- POSTSEASON: Was on the Astros rosters for both the ALDS and ALCS...made one appearance in the postseason, starting Game 5 of the ALCS vs. TB...tossed 2.0 hitless and scoreless innings, walking two batters with one strikeout...prior to Garcia, the last AL pitcher to make his first-career postseason appearance as a starter in an LCS game was Cleveland's Ryan Merritt in Game 5 of the 2016 ALCS at TOR...at 23 years, 307 days old, became the youngest pitcher to make his postseason debut with a start in the LCS since Tony Saunders (23.164) of the Marlins in Game 3 of the 1997 NLCS vs. ATL...became the youngest pitcher in Astros history to start a potential elimination game in the postseason.

MINOR LEAGUE CAREER:

- Led all minor league pitchers in strikeouts per 9.0 innings (13.91) and strikeout rate (38.1%) in 2019 (min. 100IP)...tallied 168 strikeouts in 108.2 innings.
- Named the Midwest League Pitcher of the Week for the week of June 2, 2019.
- Jumped out of Rookie ball in 2018, pitching 19 games at Class A Quad Cities (7-2, 2.48 ERA) and five games at Class A Short Season Tri-City (0-0, 0.00 ERA).
- Struck out 18 in 11.0 innings in the DSL in 2017.


				- 1	HIIQ	ш	ΊDΛ	וחם	O GAI	אוחכ									
				L	.UIO	IIL	.IDA	יעא	U UAI	KUIF	١								
Year Team	W	L	ERA	G	GS	CG	SHO	SV	IP	Н	R	ER	HR	НВ	ВВ	SO	WP	BK	AVG
2017 DSL Astros (R)	1	1	1.64	6	1	0	0	0	11.0	13	5	2	1	0	4	18	3	0	.310
2018 Quad Cities (A)	7	2	2.48	19	10	0	0	0	69.0	58	23	19	4	2	33	70	4	0	.230
Tri-City (A)	0	0	0.00	5	3	0	0	0	16.1	7	3	0	0	0	8	28	1	1	.121
2019 Quad Cities (A)	4	0	2.93	9	6	0	0	1	43.0	23	17	14	4	1	16	60	3	1	.153
Fayetteville (A)	6	4	3.02	15	12	0	0	0	65.2	43	27	22	5	4	34	108	16	2	.185
2020 HOUSTON	0	1	2.92	5	1	0	0	0	12.1	7	4	4	1	1	5	9	1	0	.167
2021 HOUSTON	11	8	3.48	30	28	0	0	0	155.1	133	62	60	19	3	50	167	9	1	.232
2022 HOUSTON	15	8	3.72	28	28	0	0	0	157.1	131	70	65	23	_ 1	47	157	8	1	.222
MINOR LEAGUE TOTALS	18	7	2.50	54	32	0	0	1	205.0	144	75	57	14	7	95	284	27	4	.196
MAJOR LEAGUE TOTALS	26	17	3.57	63	57	0	0	0	325.0	271	136	129	43	5	102	333	18	2	.225
					г	NVISI	ION SI	EDIES	RECOR	חי									
					_		0.4 3.	LIVIES	ILCOI										
Year Team/Opponent	W	L	ERA	G	GS	CG	SHO		IP	Н	R	ER	HR	НВ	ВВ	so	WP	BK	AVG
Year Team/Opponent 2021 HOU/CWS	W	L	ERA 16.88	G	_					_	R 5	ER 5	HR	HB	BB	SO	WP	BK	.385
		0 0		1	GS	CG	SHO	SV	2.2 5.0	H 5 2	5 0	5 0	HR 1 0						.385 .118
2021 HOU/CWS	0	-	16.88	1	GS	CG	SHO	SV	1 P 2.2	H 5	5	5	1	0	3	3		0	.385
2021 HOU/CWS 2022 HOU/SEA	0	0	16.88	1	0 1 0	0 0 0	0 0 0	0 0 0	2.2 5.0 7.2	5 2 7	5 0	5 0	1	0	3	3	0	0	.385 .118
2021 HOU/CWS 2022 HOU/SEA TOTALS	0 1 1	0	16.88 0.00 5.87	1	1 0 1 CHA	0 0 0 0	0 0 0 0	0 0 0 0	2.2 5.0 7.2 RIES REG	5 2 7	5 0	5 0 5	1 0 1	0 0	3 0 3	3 6 9	0 1 1	0 0 0	.385 .118
2021 HOU/CWS 2022 HOU/SEA TOTALS Year Team/Opponent	0 1 1	0 0 L	16.88 0.00 5.87 ERA	1 1 2 G	1 0 1 CHA GS	0 0 0 0 MPIC	SHO 0 0 0 NSHI SHO	0 0 0 0 P SEI SV	2.2 5.0 7.2 RIES REC	5 2 7 CORD H	5 0 5	5 0 5	1 0 1	0	3 0 3 BB	3 6 9	0 1 1	0 0 0	.385 .118 .233
2021 HOU/CWS 2022 HOU/SEA TOTALS Year Team/Opponent 2020 HOU/TB	0 1 1 W	0	16.88 0.00 5.87 ERA 0.00	1 1 2 G	1 0 1 CHA GS 1	0 0 0 0 MPIC CG	0 0 0 0 0 NSHI SHO	0 0 0 0 P SEI SV	2.2 5.0 7.2 RIES REG IP 2.0	# 5 2 7 CORD H 0	5 0 5 R 0	5 0 5 ER 0	1 0 1	0 0 0 HB	3 0 3 BB	3 6 9 SO	0 1 1 WP	0 0 0 0 BK 0	.385 .118 .233 AVG
2021 HOU/CWS 2022 HOU/SEA TOTALS Year Team/Opponent 2020 HOU/TB 2021 HOU/BOS	0 1 1 W 0 1	0 0 L 0 1	16.88 0.00 5.87 ERA 0.00 6.75	1 1 2 G 1 2	1 0 1 CHA GS 1 2	0 0 0 MPIC CG 0	0 0 0 0 0 0 0 0 0 0 0 0 0 0 0 0 0 0 0	0 0 0 P SEI SV 0	2.2 5.0 7.2 RIES REC IP 2.0 6.2	H 5 2 7 CORD H 0 3	5 0 5 R 0 5	5 0 5 ER 0 5	1 0 1 HR 0 1	0 0 0 0 HB 1 0	3 0 3 BB 2 4	3 6 9 SO 1 9	0 1 1 WP 0 0	0 0 0	.385 .118 .233 AVG .000 .125
2021 HOU/CWS 2022 HOU/SEA TOTALS Year Team/Opponent 2020 HOU/TB	0 1 1 W	0 0 L	16.88 0.00 5.87 ERA 0.00	1 1 2 G	1 0 1 CHA GS 1	0 0 0 0 MPIC CG	0 0 0 0 0 NSHI SHO	0 0 0 0 P SEI SV	2.2 5.0 7.2 RIES REG IP 2.0	# 5 2 7 CORD H 0	5 0 5 R 0	5 0 5 ER 0	1 0 1	0 0 0 HB	3 0 3 BB	3 6 9 SO	0 1 1 WP	0 0 0 0 BK 0	.385 .118 .233 AVG
2021 HOU/CWS 2022 HOU/SEA TOTALS Year Team/Opponent 2020 HOU/TB 2021 HOU/BOS	0 1 1 W 0 1	0 0 L 0 1	16.88 0.00 5.87 ERA 0.00 6.75	1 1 2 G 1 2	GS 1 0 1 CHA GS 1 2 3	0 0 0 0 MPIC CG 0 0	SHO 0 0 0 0 0 0 0 0 0 0 0 0 0 0 0 0 0 0 0	SV 0 0 0 P SEI SV 0 0	1P 2.2 5.0 7.2 RIES REC 1P 2.0 6.2 8.2	5 2 7 CORD H 0 3	5 0 5 R 0 5	5 0 5 ER 0 5	1 0 1 HR 0 1	0 0 0 0 HB 1 0	3 0 3 BB 2 4	3 6 9 SO 1 9	0 1 1 WP 0 0	0 0 0 BK 0 0	.385 .118 .233 AVG .000 .125
2021 HOU/CWS 2022 HOU/SEA TOTALS Year Team/Opponent 2020 HOU/TB 2021 HOU/BOS TOTALS	0 1 1 1 W 0 1	0 0 L 0 1	16.88 0.00 5.87 ERA 0.00 6.75 5.19	1 1 2 G 1 2	GS 1 0 1 CHA GS 1 2 3	0 0 0 0 MPIC CG 0 0	SHO 0 0 0 0 0 0 0 SHO 0 0 0	SV 0 0 0 P SEI SV 0 0 0 0 RIES	2.2 5.0 7.2 RIES REG IP 2.0 6.2 8.2	H 5 2 7 CORD H 0 3 3	5 0 5 R 0 5 5	5 0 5 ER 0 5	1 0 1 1 HR 0 1	0 0 0 0 HB 1 0	3 0 3 BB 2 4	3 6 9 SO 1 9	0 1 1 1 WP 0 0	0 0 0 8K 0 0	.385 .118 .233 AVG .000 .125 .100
2021 HOU/CWS 2022 HOU/SEA TOTALS Year Team/Opponent 2020 HOU/TB 2021 HOU/BOS TOTALS Year Team/Opponent	0 1 1 1 W 0 1 1	0 0 1 1	16.88 0.00 5.87 ERA 0.00 6.75 5.19	1 1 2 G 1 2 3	GS 1 0 CHA GS 1 2 3 GS	CG 0 0 0 MPIC CG 0 0 0	SHO 0 0 0 0 0 0 0 0 0 0 0 0 0 0 0 tD SEE SHO	SV 0 0 0 P SEI SV 0 0 0 RIES SV	IP 2.2 5.0 7.2 RIES REG IP 2.0 6.2 8.2 RECORI	H 5 2 7 CORD H 0 3 3	5 0 5 R 0 5 5	5 0 5 ER 0 5 5	1 0 1 HR 0 1	0 0 0 1 1 0	3 0 3 BB 2 4 6	3 6 9 SO 1 9	0 1 1 1 WP 0 0 0	0 0 0 BK 0 0	.385 .118 .233 AVG .000 .125 .100
2021 HOU/CWS 2022 HOU/SEA TOTALS Year Team/Opponent 2020 HOU/TB 2021 HOU/BOS TOTALS Year Team/Opponent 2021 HOU/ATL	0 1 1 1 W 0 1 1	0 0 1 1 1	16.88 0.00 5.87 ERA 0.00 6.75 5.19 ERA 5.68	1 1 2 G 1 2 3	GS 1 0 CHA GS 1 2 3 GS 2	CG 0 0 0 MPIC CG 0 0 0 WOR CG	SHO 0 0 0 0 0 0 0 0 0 0 0 0 0 0 0 0 0 0 0	SV 0 0 0 P SEI SV 0 0 0 RIES SV 0	IP 2.2 5.0 7.2 RIES REG IP 2.0 6.2 8.2 RECORI	H 5 2 7 CORD H 0 3 3 0 H 5	5 0 5 R 0 5 5	5 0 5 ER 0 5	1 0 1 1 HR 0 1	0 0 0 1 1 HB	3 0 3 BB 2 4 6	3 6 9 50 1 9	0 1 1 1 WP 0 0 0	0 0 0 BK 0 0 0	.385 .118 .233 AVG .000 .125 .100 AVG .208
2021 HOU/CWS 2022 HOU/SEA TOTALS Year Team/Opponent 2020 HOU/TB 2021 HOU/BOS TOTALS Year Team/Opponent	0 1 1 1 W 0 1 1	0 0 1 1	16.88 0.00 5.87 ERA 0.00 6.75 5.19	1 1 2 G 1 2 3	GS 1 0 CHA GS 1 2 3 GS	CG 0 0 0 MPIC CG 0 0 0	SHO 0 0 0 0 0 0 0 0 0 0 0 0 0 0 0 tD SEE SHO	SV 0 0 0 P SEI SV 0 0 0 RIES SV	IP 2.2 5.0 7.2 RIES REG IP 2.0 6.2 8.2 RECORI	H 5 2 7 CORD H 0 3 3	5 0 5 R 0 5 5	5 0 5 ER 0 5 5	1 0 1 1 HR 0 1	0 0 0 1 1 0	3 0 3 BB 2 4 6	3 6 9 SO 1 9	0 1 1 1 WP 0 0 0	0 0 0 BK 0 0	.385 .118 .233 AVG .000 .125 .100

GARCIA CAREER TRANSACTIONS

• Signed by the Astros as a non-drafted free agent on July 2, 2017.

GARCIA CAREER HIGHS

Longest Winning Streak:	7 Aug. 12-Oct 2, 2022
Longest Losing Streak:	
Strikeouts:	
Walks:	4 (3x) last, Sept. 19, 2022 at Tampa Bay
Innings (starter):	
	4.1 (2x) last, April 12, 2021 vs. Detroit
	none



AUSTIN HANSEN

205

FRONT OFFICE ASTROS

HANSEN, AUSTIN

SCOUTING + PLAYER DEVELOPMENT

2022 SEASON IN REVIEW

2023 OPPONENTS

Born: 8/25/96 in Lenexa, KS

Opening Day Age: 26

Contract Status: Signed through 2023

Acquired: Selected in the eighth round of the June 2018 draft.

Resides: Nathe KS ML Service: 0.000

CAREER HIGHLIGHTS

Right-handed pitcher is entering his sixth year with Houston...has recorded a 2.93 ERA (49ER/150.1IP) with a 9-8 record, 200 strikeouts and a .168 opponent batting average in 46 games, including 22 starts in his minor league career.

MINOR LEAGUE CAREER:

Year Team

2020

2018 Tri-City (A)

2019 Quad Cities (A)

2021 Sugar Land(AAA)

MINOR LEAGUE TOTALS

Favetteville (A)

- Missed the entire 2022 season while recovering from Tommy John surgery.
- In 2021, appeared in nine games (six starts) with Triple A Sugar Land...recorded a 7.36 ERA (21ER/25.2IP) with 27 strikeouts before missing the remainder of the season due to Tommy John surgery.
- Did not appear in any game action in 2020 due to the cancellation of the minor league season.
- Appeared in 23 games in 2019 with Class A Quad Cities (9g) and Class A Advanced Fayetteville (14g)... posted a 7-3 record with a 2.11 ERA (22ER/94IP) and 128 strikeouts.

NOTES

- Graduated from Olathe Northwest High School (KS) in 2015...was a First Team All-League and First Team All-State selection as a senior...was also the League Pitcher of the Year during his senior season.
- Played collegiately at Oklahoma and pitched for three years (2016-18) for the Sooners...went 9-4 with nine saves and a 3.38 ERA in 98.2 innings in his collegiate career...received All-Big 12 First Team honors during his iunior year in 2018.
- Selected by Houston in the eighth round of the 2018 MLB Draft...signed by Astros scout Jim Stevenson.
- Is signed to a minor league contract for the 2023 season...was invited to Astros Spring Training for the second time in his career this season (also, 2021).
- In his first professional season in 2018, recorded a 1.76 ERA (6ER/30.2IP) with 45 strikeouts in 14 games with Class A Short Season Tri-City.

AVG

BK

0 140

n 174

0 .240

SO WP

1

13 45 2 0 .130

3 19 52

3 31 76

0 23 27

4

21

2.93 22 89 49 14 8 86 200

IP

412 20 4 4

521 32 22 18

25.2 23 R FR HR HB RR

21

н

HANSEN CAREER TRANSACTIONS

AUSTIN HANSEN

SHO SV

-Did not play; Cancellation of minor league

-Did not play (injury)-

GS

CG

0 n

0 0

G

· Selected by Houston in the 8th round of the June 2018 draft.

ERA

2 3 1.76 14 2 0 0 2 302 14 7 6 2

4 1 0.86 9

3 2 3 10 14

> 2 7.36 9 6 0 0

8

127



DAVID HENSLEY

Born: 3/28/96 in San Diego, CA

Opening Day Age: 27

Contract Status: Signed through 2023

Acquired: Selected in the 26th round of the June 2018 draft.

Resides: San Diego, CA ML Service: 0.047

CAREER HIGHLIGHTS

- Versatile infielder is entering his sixth year in the Astros system...has played in 16 career regular season games in the Majors, all coming in 2022, in which he hit .345 (10x29) with a pair of doubles, a triple, a homer and five RBI...has made three starts, two at shortstop and one at third base.
- Is a career .271 (379x1397) hitter with 88 doubles. 29 homers and 174 RBI in 380 minor league games... has made starts at third base (106), shortstop (88), second base (78), first base (66), designated hitter (25) and left field (7) in his minor league career.
- Had his best year as a professional in 2022, advancing all the way to the Majors after a stellar Triple A season in which he hit .298 (113x379) with 30 doubles, 10 homers, 57 RBI, a . 420 OBP and an .898 OPS in 104 games...named a Pacific Coast League Postseason ALL-STAR and an MiLB.com Organizational All-Star.
- Despite appearing in just 16 Major League regular season games in 2022, appeared in four POSTSEASON games last season, making two starts...both of his starts came at DH in Games 3 and 5 of the World Series...when he started Game 3, he had the third-fewest regular season plate appearances (34) than any position player starter in World Series history...the only guys with fewer: Jack Sheehan for Brooklyn (6) in 1920 and Buddy Myer (8) for Washington in 1925.
- Had a strong 2021 season at Double A Corpus Christi, as he was named the Hooks Player of the Year...hit .293 (116x396) with 25 doubles, nine homers, 51 RBI, 11 stolen bases, a .369 OBP and an .808 OPS in 105 games at the Double A level.

2022 SEASON:

- Finished his first Major League season batting .345 (10x29) with two doubles, one triple, one home run, five RBI and a 1.027 OPS (.441 OBP/.586 SLG).
- Spent the majority of the year at Triple A, where he hit .298 (113x379) with 30 doubles, 10 homers, 57 RBI, a . 420 OBP and an .898 OPS in 104 games... named a Pacific Coast League Postseason ALL-STAR and an MiLB.com Organizational All-Star.
- Selected from Triple A Sugar Land on Aug. 20.
- On Aug. 28 vs. BAL, recorded his first career hit, a double, off RHP Austin Voth...on Sept. 27 vs. ARI, recorded his first career homer (RHP Ian Kennedy).

NOTES

- Earned three varsity baseball letters at Patrick Henry High School in San Diego, Calif., graduating in 2014.... was his team's captain all three seasons...earned all-CIF and team MVP honors as a senior...also played football during his sophomore and junior years...went undrafted out of high school.
- Went on to attend San Diego State, where he played four seasons (2015-18) with a career batting average of .312...had a strong junior year, hitting .357 with an .895 OPS, but to his surprise, went undrafted in 2017... in his senior year of 2018, he hit .317 (76x240) with 14 doubles, three homers and 34 RBI.
- Drafted by Houston in the 26th round of the June 2018 draft...signed by Astros scout Ryan Leake.
- After two years in the Astros minor league system (2018-19), was out of work in 2020 with the cancellation of the minor league season...following minor league camp that year, returned to California and worked 40 hours a week at a marble and tile warehouse...would work in the mornings, with the workday starting at 5:30 a.m., and workout in the afternoons...Hensley credits this job, along with his afternoon weight training sessions, with really improving his strength heading into the 2021 season... he responding by recording 37 extra-base hits in 2021, compared to just 20 in 2019.
- Posted a .420 OBP in 2022, which was a huge jump over his .369 OBP in 2021...credits this uptick to the usage of the Automated Ball-Strike (ABS)system in use at the Triple A level...Hensley says the repetition of using a consistent strike zone helped him establish a definitive line of what was a strike and what was not.
 - Received his first invite to Major League Spring Training last season and added to the Astros 40-man roster on Aug. 20, 2022...is currently signed to a oneyear contract for the 2023 campaign.
- Appeared in four **POSTSEASON** games, batting .250 (2x8) with a HBP....made two starts, both coming at DH in Games 3 and 5 of the World Series... when he started Game 3, he had the third-fewest regular season plate appearances (34) than any position player starter in World Series history...the only guys with fewer: Jack Sheehan for Brooklyn (6) in 1920 and Buddy Myer (8) for Washington in 1925.

*ASTROS

- Was named the 2021 Double A Corpus Christi Hooks Player of the Year after hitting .293 (116x396) with 25 doubles, nine homers, 51 RBI, 11 stolen bases, a .369 OBP and an .808 OPS in 105 games... ranked among league leaders in average (4th, .293), doubles (4th, 25), hits (4th, .116) and OBP (9th, .369)...in his Double A debut, hit the team's first home run of the season on Opening Night at Whataburger Field...two games later, he recorded his first career multi-homer game to lead the Hooks to victory...the high note of Hensley's season came May 21, when he hit a dramatic two-run walk-off home run in the 11th inning to beat Arkansas...also had a pair of 18-game on-base streaks: May 18-June 9 and July 10-Aug. 4...started 46 games at second base, 35 games at shortstop, 17 games at third and nine games at first...following the season, played for Santurce in the Puerto Rican Winter League, hitting .345 (20x58) with two doubles, five RBI and a .794 OPS in 16 games.
- Did not appear in a regular season game in 2020 do to the cancellation of the minor league season.

ASTROS FRONT OFFICE

COACHING STAFF

SCOUTING + PLAYER DEVELOPMENT

- Split his 2019 season between Class A Quad Cities (80g) and Class A Fayetteville (28g), combining to hit .260 (101x388) with 22 doubles, six homers, 46 RBI and 11 stolen bases...promoted to Fayetteville in August, where he excelled to hit .327 (32x98) with an .826 OPS in 28 games.
 - Made his professional debut for Quad Cities in 2018, appearing in 63 games.

						AVI	D JA	ME	S HE	ENSI	LEY									
Year	Team	AVG	G	AB	R	Н	2B	3B	HR	RBI	ВВ	so	SB	CS	OBP	SLG	SF	SH	НВ	Е
2018	Quad Cities (A)	.209	63	234	24	49	11	2	4	20	31	79	2	6	.300	.325	2	1	0	11
2019	Quad Cities (A)	.238	80	290	40	69	11	3	6	28	25	72	11	4	.296	.359	3	0	0	6
	Fayetteville (A)	.327	28	98	10	32	11	0	0	18	11	23	0	2	.387	.439	2	0	0	5
2020				-	Did no	t play;	Cancell	ation o	of mino	r leagu	ie seas	on								
2021	Corpus Christi (A/	A) .293	105	396	54	116	25	3	9	51	46	104	11	3	.369	.439	1	0	2	12
2022	Sugar Land (AAA)	.298	104	379	80	113	30	4	10	57	80	103	20	7	.420	.478	3	0	2	10
	HOUSTON	.345	16	29		10	2	1_	1_	5	5	6	0	0	.441	.586	0	0	0	0
	OR LEAGUE TOTAL		380	1397	208	379	88	12	29	174	193	381	44	22	.359	.414	11	_1_	4	44
MAJO	OR LEAGUE TOTAL	LS.345	16	29	7	10	2	1	1	5	5	6	0	0	.441	.586	0	0	0	0
			_		_					CORD										_
<u>Year</u>	Team/Opp.	AVG	G	AB	R_	<u>H</u>	2B	3B	HR	RBI	BB	SO	SB	CS	OBP	SLG	SF	SH	HB	_ <u>E</u>
2022	HOU/SEA	.000	2	1	0	0	0	0	0	0	0	0	0	0	.500	.000	0	0	- 1	0
						141	ORLD	CEDII	C DE	-000										
Vanu	Toom/Onn	NVC	-	ΛD	В		20	2D			DD	60	CD	cc	OPD	CI C	CE	cы	ЦΒ	
<u>Year</u> 2022	Team/Opp. HOU/PHI	.286	G	AB	R	<u>Н</u> 2	2B	3B	HR 0	RBI 0	BB	SO 4	SB	CS	OBP .286	.286	SF 0	SH	HB	E

HENSLEY CAREER TRANSACTIONS

• Selected by Houston in the 26th round of the June 2018 draft.

Hits:	3 Aug. 31, 2022 at Texas
Home Runs:	
RBI:	3 Sept. 27, 2022 vs. Arizona
Stolen Bases:	none
Longest Hitting Streak:	3 Sept. 27-Oct. 5, 2022
Career Grand Slams:	none

HENSLEY CAREER FIELDING												
YEAR	POSITION	PCT.	G	PO	Α	E	TC	DP				
2022	Second Base	1.000	5	2	3	0	5	0				
	Third Base	1.000	3	0	2	0	2	1				
	Shortstop	1.000	2	1	2	0	3	1				
	Outfield	1.000	1	1	0	0	1	0				



CRISTIAN JAVIER

Born: 3/26/1997 in Santo Domingo, DR

Opening Day Age: 26

Contract Status: Signed through 2027

Acquired: Signed as a non-drafted free agent on March 19, 2015

Resides: Santo Domingo, DR ML Service: 3.000

CAREER HIGHLIGHTS

- Right-handed starter has gone 20-12 with a 3.05 ERA (103ER/304.1IP), with 123 walks and 378 strikeouts in 78 games (44 starts) in his three Major League seasons (2020-22) with the Astros.
- Has allowed a .178 (192x1077) opponent batting average in his three-year career...among pitchers to toss 300-plus innings over the 2020-22 seasons, Javier ranks first in the Majors in that category, almost 20 percentage points lower than secondplace Corbin Burnes (.195).
- Has been a strong **POSTSEASON** performer in his young career, posting a 4-1 record with a 2.20 ERA (8ER/32.2IP) with four holds in 14 appearances, including two starts...has allowed just 14 hits in his 32.2 innings of work for a .127 opponent average, while striking out 48 hitters.
- Was the starter in two combined no-hitters in 2022. which came on June 25 at NYY (7IP) and in Game 4 of the 2022 World Series at PHI (6IP)...became the first pitcher in Major League history to start two combined no-hitters in a career.
- During the no-hitter on June 25 at NYY, began a streak of striking out two-or-more batters in an inning for 13 consecutive innings over parts of three starts from June 25-July 6...became just the third player since 1961 to have a streak of 13+ innings, joining Corey Kluber (2014) and Aroldis Chapman (2020-21).
- Had an incredible 2022 season overall, posting the lowest opponent batting average in AL (.170), which was 16 points lower than the second-place finisher and the eventual AL Cy Young winner RHP Justin Verlander (.186)...also ranked second in K's per 9.0 (11.74) and fourth in WHIP (0.95) this season... including his two starts this postseason (11.1IP), finished his season by not allowing a run in six straight starts...allowed just seven hits in 34.1 innings pitched in those six starts for a .067 opponent average.
- Had a strong sophomore season in 2021, working in the rotation (nine starts) and bullpen (27 apps.)... finished his season with a .186 opponent batting average, which ranked first in the AL (min. 90 IP), allowing just 67 hits in his 101.1 IP...held righties to a .155 mark (33x213) and a .587 OPS...also owned the second-lowest ground ball percentage in the Majors at 28% (min. 90 IP).

NOTES

- Grew up an outfielder before transitioning to pitching at the age of 16...less than two years later, signed by the Astros as a 17-year-old international free agent out of Santo Domingo, Dominican Republic on March 18, 2015...signed by Astros scouts Oz Ocampo, Roman Ocumarez and Leocadio Guevara.
- Received the nickname "El Reptil" (the reptile) during his time in the Astros minor league system, due to his poise, calm demeanor and slow, calculated movements on and off the mound...originally given the name by his High A Manager Morgan Ensberg and his pitching coach at the level, Drew French...Ensberg was a former All-Star player for the Astros, playing for the club from 2000-07.
- Works predominately with his low to mid 90s fastball. which has been nicknamed the invisiball by his teammates...his fastball, which is a four-seamer, has a ride with high spin rates...coupled with his threequarters armslot, the pitch has strong deception to hitters...he follows that pitch up with a slider and a 12-6 curveball, which registers in the top 92nd percentile of spin rates in the Majors.
- Just three years in the Majors, Javier has already been an author of several special moments, none bigger than starting the club's combined no-hitter in Game 4 of the 2022 World Series...the night was extra-special for Javier, who had flown his father, Cecilio, and mother, Trinidad Mieses, in from the Dominican Republic for the game...in talking with his parents the night before the game, Cecilio and Trinidad predicted that their son, Cristian, would throw a no-hitter in Game 4....Javier tossed 6.0 innings of no-hit ball the next day...his mother had seen him pitch before in the United States, but that night was his fathers first time to watch his son pitch in the Majors in person.
- Was originally added to the Astros 40-man roster on Nov. 20, 2019...with exactly 3.000 years of service time, was eligible for arbitration this offseason...the Astros and Javier avoided that process by agreeing on a five-year contract that will keep Javier in an Astros uniform through the 2027 season...the deal was officially signed on Feb. 10, 2023.
- Finished third in the 2020 AL Rookie of the Year voting...led AL rookies in ERA (3.48) and in opponent average (.188, min. 150 batters faced).

Was named the Astros Minor League Pitcher of the Year in 2019, while also being named to the Second Team for MLB Pipeline's Prospect Team of the Year... recorded a 1.74 ERA (22ER/113.2IP) with a careerhigh 170 strikeouts between three levels in the Astros system...led all of minor league baseball in opponent batting average (130) in 2019, which was 31 points ahead of the next best pitcher, Padres top prospect Mackenzie Gore (161)...his 1.74 ERA was the second-best mark in all of minor league baseball, behind only Gore's mark of 1.69.

2022 SEASON:

HOUSTON * ASTROS

- Third-year swingman pitched primarily out of the rotation this season, making 25 starts compared to just five relief appearances...was great in both roles, as a starter posting a 2.81 ERA (40ER/128.1IP) and as a reliever a 1.26 ERA (2ER/14.1IP).
- Was one of most dominant pitchers in AL this year...
 among pitchers with 140+ innings pitched, had
 lowest opponent batting average in AL (.170)...was
 16 points lower than the second-place and the AL
 Cy Young winner RHP Justin Verlander (.186).
- His .170 opponent batting average this season falls in line with his career opponent batting average of .178...among pitchers to toss 300+ innings over the 2020-22 seasons, Javier has posted the lowest opponent batting average of any pitcher, besting 2nd-place RHP Corbin Burnes (.195)... right-handed hitters are hitting .143 (76x530) against Javier in his career...since 2020, Javier's .143 opponent BA vs. righties is also the lowest in the Majors (min. 420 batters faced).
- Also ranked second in K's per 9.0 (11.74) and fourth in WHIP (0.95) this season...his 11.74 K's per 9.0 ratio trailed only RHP Shohei Ohtani (11.87) (min. 140IP).
- In addition to his high strikeout rate and extremely low opponent batting average, induced pop ups at an elite rate...posted the highest fly ball percentage (56.9%) in the Majors this season (min. 140 IP).
- Was great the entire season, but finished the year in an extremely dominant stretch...over his last six starts, he posted a 1.08 ERA (4ER/33.1IP) with 44 strikeouts, a .127 opponent batting average and a 0.75 WHIP
- Did not allow a run over his final four starts (23IP)
 ans his last 25.1 innings...marked the longest active
 streak in the Majors at the end of the season and
 ranked as the third-longest in the AL this season...
 including his two starts this postseason (11.1IP),
 finished his season by not allowing a run in six
 straight starts...Javier allowed just seven hits in
 34.1 innings pitched in those six starts for a .067
 opponent average.

- On June 25 at NYY, pitched 7.0 innings of the Astros combined no-hitter...combined to toss it with RHP Hector Neris (1IP) and RHP Ryan Pressly (1IP)... marked the Astros 14th no-hitter in club history and their third combined no-hitter...C Martín Maldonado was behind the plate for the no-hitter.
- During the no-hitter on June 25 at NYY, Javier began a streak of striking out two-or-more batters in an inning for 13 consecutive innings over parts of three starts from June 25-July 6...became just the third player since 1961 to have a streak of 13+ innings, joining Corey Kluber in 2014 and Aroldis Chapman in 2020-21.
- Struck out a career-high 14 hitters in 7.0 innings of dominant work on July 1 vs. LAA...marked the most strikeouts by an Astros pitcher since RHP Gerrit Cole also struck out 14 on Sept. 24, 2019 at SEA.
- Had an absolutely prolific 2022 POSTSEASON, making his first two playoff starts and tossing 6.0 innings of Astros combined no-hitter in G4 of the WS...overall, was 2-0 with a 0.71 ERA in playoffs, striking out 16 in 12.2IP...allowed just two hits and one run, which came in a 1.1 inning relief appearance in G1 of ALDS at SEA.
- The no-hitter in Game 4 of the World Series was just second no-hitter ever in WS history and third ever in playoff history (RHP Don Larsen's perfect game on 10/8/56 in G5 of WS and RHP Roy Halladay on 10/6/10 in G1 NLDS)...is the only combined no-hitter in playoff history.
- Became just the seventh pitcher ever to start two nohitters in a single season, with only one other pitcher ever split his no-hitters between reg. and postseason games (Halladay)...Javier is the first pitcher ever to start two combined no-hitters in a career...also joined teammate RHP Ryan Pressly as only pitchers ever to pitch in two combined no-hitters in career.
- In the start before the no-hitter, went 5.1 scoreless innings in G3 of ALCS at NYY...struck out five and allowed just one hit.
- Finished postseason on a 12-inning scoreless streak.

2021 SEASON:

- Finished his second MLB season, recording a 3.55 ERA (40ER/101.1IP) with 130 strikeouts, a .186 opponent batting average and a 1.18 WHIP.
- His .186 opponent average ranked first in the AL (min. 90 IP)...allowed just 67 hits in his 101.1 IP...held righties to a .155 mark (33x213) and a .587 OPS.
- Owned the second-lowest ground ball percentage in the Majors at 28% (min. 90 IP).
- Made his second straight **OPENING DAY** roster.
- Began the season in the Astros rotation, recording a 3.14 ERA (17ER/48.2IP) with a .173 opponent batting average, a 1.03 WHIP and a 3-1 record in nine starts.

N SCOUTING +
PLAYER DEVELOPMENT

FRONT OFFIC

Z

2023 OPPONENTS

ECORDS

o S

EDIA

INFO

MINUTE MAII PARK Moved to the bullpen for his final 27 outings... recorded a 3.93 ERA (23ER/52.2IP) with 72 strikeouts in 27 appearances as a reliever.

GOLDE

 In the POSTSEASON, he recorded a 3.38 ERA (4ER/10.2IP) with 19 strikeouts...was stellar in Game 4 of the ALCS, tossing 3.0 scoreless innings with two walks and three strikeouts.

2020 SEASON:

HOUSTON * ASTROS

- 23-year old made his Major League debut, making 10 starts and two relief appearances while finishing third in the AL Rookie of the Year voting.
- Posted the highest finish by an Astros pitcher in the Rookie of the Year voting since Roy Oswalt finished in second in the 2001 NL Rookie of the Year voting.
- Went 5-2 with a 3.68 ERA (21ER/51.1IP), 18 walks, 48 strikeouts and a .188 opponent batting average (34x181) across his 10 starts.
- Allowed just 36 hits in his 54.1 innings pitched, good for a .188 opponent batting average (36x192)...led all AL rookies and ranked fourth among AL pitchers in opponent batting average (min. 150 batters faced), behind only Shane Bieber (.167), Kenta Maeda (.168) and Lucas Giolito (.184).
- Recorded the third-best WHIP by a rookie pitcher in club history (0.99), behind only Chris Devenski's (0.91 in 2016) and Bill Dawley (0.92 in 1983).
- Posted the third-best opponent batting average by a rookie in club history (min. 200 batters faced)... only Billy Wagner (.165 in 1996) and Bill Dawley (.185 in 1983) posted better marks as rookies.
- Had the seventh-lowest hard-hit ball rate in MLB (29.3%, min. 100 batted balls).
- Among AL pitchers with at least 150 batters faced, ranked seventh in WHIP (0.99).
- Led all AL rookies in ERA (min. 150 batters faced), and opponent average, and ranked tied for fourth in wins, tied for second starts, fourth in innings pitched and third in strikeouts (54).
- Gave up three runs or less in nine of his 10 starts.
- · Made his first-career **OPENING DAY** roster.
- Made his MLB debut on July 25 vs. SEA, tossing 1.0 scoreless inning of relief.
- Made his first-career Major League start on July 29
 vs. LAD (1ER/5.2IP)...struck out Max Muncy, Mookie
 Betts and Cody Bellinger to open up the game...per
 Elias, became the second pitcher in Astros history
 to strike out the first three batters he faced in his
 first Major League start, joining Frank DiPino (Sept.
 7, 1982 vs. SD).

- Became the first Astros pitcher to allow two hits-orfewer in at least 5.0 innings in his first Major League start since Jarred Cosart on July 12, 2013 vs TB.
- Was also the first Astros pitcher to allow one run-orfewer in at least 5.0 innings in his first Major League start since Vince Velasquez on June 10, 2015.
- Gave up just 10 hits over his first four Major League starts for a .147 opponent batting average (10x68)... marked the fifth-best opponent batting average over a pitcher's first four MLB starts in franchise history, behind Taylor Buchholz (.134), Darryl Kile (.138), Tom Griffin (.143) and Mike Madden (.146).
- Struck out five Dodgers hitters over 2.0 scoreless innings of relief on Sept. 13 at LAD...became the third rookie reliever to strike out five-plus Dogers hitters in an Interlerague game, joining Baltimore's Dylan Bundy (7 K's on July 6, 2016) and Boston's Casey Fossum (5 K's on June 23, 2002).
- POSTSEASON: Made five relief appearances in the postseason across all three rounds, going 2-0 with a 2.89 ERA (3ER/9.1IP), five walks and 13 strikeouts.
- · The Astros went 5-0 in his appearances.
- Both of his wins came in series-clinching games (ALDS Game 4 vs. OAK, Wild Card Series Game 2 at MIN), making him the second pitcher in club history to record two wins in series-clinching games in a single postseason, joining Charlie Morton (2017).
- Became the sixth pitcher in MLB history to earn the win without allowing a run in multiple seriesclinching games in a single postseason, joining Mike Stanton (2000), Derek Lowe (2004), Jeremy Affeldt (2014), David Robertson (2017) and Ryan Madson (2018).
- Began his postseason career with 6.1 scoreless innings, spanning three outings.
- WILD CARD SERIES AT MIN: Threw 3.0 scoreless frames in the series-clinching Game 2 to bridge the gap to Ryan Pressly for the save...earned the win, striking out two with two walks.
- ALDS VS. OAK: Pitched in Games 1 and 4, earning holds in both Astros wins...threw 1.0 scoreless frame in Game 1, and 2.1 scoreless sin Game 4.

MINOR LEAGUE CAREER:

- Was named the Astros Minor League Pitcher of the Year in 2019...made 26 appearances between Class A Advanced Fayetteville (7g) Double A Corpus Christi (17g) and Triple A Round Rock (2g)... led all minor league pitchers in opponent batting average (.130), while ranking second in ERA (1.74), third in strikeout rate (37.7%), sixth in strikeouts (170) and eighth in WHIP (0.97)...his .130 opponent batting average was 31 points ahead of the next best pitcher, Padres top prospect Mackenzie Gore (.161)...his 1.74 ERA was the second-best mark in all of minor league baseball, behind only Gore (1.69).
- Spent the 2018 season at Quad Cities (11g) and Buies Creek (14g) where he posted a 2.70 ERA (33ER/110.0IP) with 146 strikeouts...was named the Midwest League Player of the Week for the week of May 27, 2018 after tossing 10.0 innings of four-hit ball with 18 strikeouts in two appearances.
- Made 14 appearances in 2017 between three levels of Class A ball.
- Named Appalachian League Pitcher of the Week for the week of Aug. 14, 2016 after tossing 9.0 innings of three-hit ball with 11 strikeouts.

	THE DI				ing v					1111111		NO.		us H	ERU J		THE			
CRISTIAN JAVIER																				
Year	Team	w	L	ERA	G	GS	CG	SHO	sv	IP	н	R	ER	HR	НВ	ВВ	so	WP	ВК	AVG
2015	DSL Astros Orange (R)	3	0	3.60	8	2	0	0	0	20.0	15	9	8	1	1	4	27	2	1	.203
	DSL Astros Blue (R)	1	0	0.81	6	2	0	0	0	22.1	15	3	2	0	1	5	23	0	0	.185
2016	GCL Astros (R)	3	1	2.84	6	2	0	0	1	25.1	19	9	8	1	0	8	37	2	1	.207
	Greeneville (R)	1	1	1.75	7	4	0	0	0	25.2	15	6	5	1	1	10	29	2	0	.170
2017	Buies Creek (A)	1	0	0.00	2	0	0	0	0	5.2	2	0	0	0	0	3	9	0	0	.105
	Tri-City (A)	0	0	2.70	4	2	0	0	0	16.2	11	7	5	0	1	9	24	1	0	.183
2010	Quad Cities (A)	2	0	2.39	8	7	0	0	1	37.2	25	10	10	3	2	15	47	1	1	.188
2018	Quad Cities (A)	2	2	1.82	11	7	0	0	1	49.1	28	11	10	3	2	23	80	2	1	.165
2010	Buies Creek (A)	5	4	3.41	14	11	0	0	0	60.2	44	26	23	6	4	27	66	3	0	.201
2019	Fayetteville (A)	2	0	0.94	7	5	0	0	1	28.2	15	5	3 17	1 5	1	16	40	2	0	.147
	Corpus Christi (AA)	6 0	3	2.07 1.64	17	11	0	0	3	74.0 11.0	31	18 2		1	2	39 4	114 16	2	0	.124
2020	Round Rock (AAA) HOUSTON	5	2	3.48	2 12	10	0	0	0	54.1	5 36	21	2 21	11	2	18	54	0 4	2	.128
2020	HOUSTON	4	1	3.48	36	9	0	0	2	101.1	50 67	41	40	16	7	53	130	6	0	.186
2021	HOUSTON	11	9	2.54	30	25	0	0	0	148.2	89	41	40	17	6	53 52	194	5	1	.170
_	R LEAGUE TOTALS	26	11	2.22	92	55	0	0	7	377.0	225	106	93	22		163	512	17	4	.170
	R LEAGUE TOTALS	20	12	3.05	78	44	0	0	-/	304.1	192	106	103	44		123	378	15	3	.178
										S RECOR										
	Team/Opp.	W	L	ERA	G	GS	CG	SHO		IP	Н	R	ER	HR	HB	BB		WP	BK	AVG
2020	HOU/MIN	1	0	0.00	1	0	0	0	0	3.0	0	0	0	0	0	2	2	0	0	.000
							DIVIS	ION SE	RIES	RECORE)									
	Team/Opp.	W	L	ERA	G	GS	CG	SHO		IP	Н	R	ER	HR	HB	BB		WP	BK	AVG
	HOU/OAK	1	0	0.00	2	0	0	0	0	3.1	3	0	0	0	1	1	6	0	0	.231
	HOU/CWS	0	0	0.00	1	0	0	0	0	2.2	0	0	0	0	1	2	6	0	0	.000
	HOU/SEA	0	0	6.75	1_	0	0	0	0	1.1	1_	1_	1_	1_	0	0	2	0	0	.200
TOTA	LS	1	0	1.23	4	0	0	0	0	7.1	4	1	1	1	2	3	14	0	0	.154
										RIES REC										
	Team/Opp.	W	_ <u>L</u>	ERA	G	GS	CG	SHO		<u>IP</u>	<u>H</u>	R	ER	HR	HB	BB		WP	BK	AVG
	HOU/TB	0	0	9.00	2	0	0	0	0	3.0	2	3	3	1	0	2	5	0	0	.182
	HOU/BOS	0	0	0.00	2	0	0	0	0	5.0	3	0	0	0	0	2	7	0	0	.167
	HOU/NYY	1_	0	0.00	1_	1_	0	0	0	5.1	1_	0	0	0	0	3	5	0	0	.063
TOTA	LS	1	0	2.03	5	1	0	0	0	13.1	6	3	3	1	0	7	17	0	0	.133
										RECORD										
	Team/Opp.	W	<u>L</u>	ERA	G	GS	CG	SHO		<u>IP</u>	H	R	ER	HR	HB	BB		WP	BK	AVG
	HOU/ATL	0		12.00	3	0	0	0	0	3.0	4	4	4	3	0	2	6	1	0	.308
	HOU/PHI	_1_	0	0.00	1	1_	0	0	0	6.0	0	0	0	0	0	2	9	0	0	.000
TOTA	LS	1	1	4.00	4	1	0	0	0	9.0	4	4	4	3	0	4	15	1	0	.129

JAVIER CAREER TRANSACTIONS

• Signed by Houston as a non-drafted free agent on March 19, 2015.

JAVIER GAME HIGHS

Longest Winning Streak:	4 (2x) last, Aug. 31-Oct. 1, 2022
Longest Losing Streak:	5 July 6-Aug. 7, 2022
Strikeouts:	14 July 11, 2022 at Los Angeles (AL)
Walks:	6 May 23, 2021 at Texas
Innings (starter):	7.0 (4x) last, July 1, 2022 vs. Los Angeles (AL)
Innings (relief):	4.0 (2x) last, June 9, 2021 at Boston
Low-Hit Game (CG):	none

ASTROS ASTROS
COACHING STAFF FRONT OFFICE

AN

JA IENT CRI

SCOUTING + PLAYER DEVELOPMENT

IN REVIEW

ONENTS

HISTORY AND RECORDS



COREY JULKS

ON * ASTROS

NINCCHS 7

OF

OF

HERE

R/R 6'1 18

Born: 2/27/96 in Friendswood, TX

Opening Day Age: 27

Contract Status: Signed through 2023

Acquired: Selected in the eighth round of the June 2017 draft.

Resides: Houston, TX ML Service: 0.000

CAREER HIGHLIGHTS

- Right-handed hitting outfielder is entering his seventh year in the Astros system...is a career .265 (479x1809) hitter with 102 doubles, 60 homers and 235 RBI in 479 career minor league games.
- Named a 2022 MiLB.com Organization ALL-STAR while playing for Triple A Sugar Land...in 130 games for the Space Cowboys that season, he hit .270 (141x523) with 100 runs, 21 doubles, four triples, 31 home runs, 89 RBI and a .854 OPS.
- Was a 2019 Carolina League Midseason ALL-STAR while playing for Class A Fayetteville...in 97 games for the Woodpeckers that season, hit .266 (93x350) with 25 doubles and 10 stolen bases.

MINOR LEAGUE CAREER:

- In 2022, he spent the entire year with Triple A Sugar Land, where he batted .270 (141x523) with 100 runs, 21 doubles, four triples, 31 home runs, 89 RBI and a .854 OPS...ranked T-3rd in the PCL in homers (31).
- Had a strong 2021 season at Double A Corpus Christi, where he hit .287 (97x338) with 23 doubles, 14 homers, 36 RBI and an .840 OPS (.349 OBP/.491 SLG) in 85 games...stole 15 bases in 20 chances... started 25 games in center field and left field, while making 20 starts in right field and one at third base.
- Did not appear in a regular season game in 2020 do to the cancellation of the minor league season.
- Was a 2019 Carolina League Midseason All-Star while playing for Class A Fayetteville...promoted to Double A in late August and finished his season with the Hooks...combined to hit .256 (99x387) with 25 doubles, four homers, 41 RBI and 10 steals.

NOTES

- Local product was born in Friendswood, a southern suburb of Houston...graduated from Clear Brook HS, where he was the 2014 Team MVP and a First Time All-District honoree...hit .443 with 15 stolen bases in his senior season...also lettered in football.
- Went undrafted out of high school and went on to star at the University of Houston for three seasons (2015-17)...hit .324 (191x590) with a .905 OPS in his collegiate career...finished his junior season with .335 batting average (72x215), 12 doubles, six triples, nine homers, 45 RBI and a .998 OPS (.426 OBP/.572 SL6)...was 15-for-20 in stolen base attempts...named to the First Team All-American Conference Team and the American Championship All-Tournament Team.
- Drafted by Houston in the eighth round of the 2017 draft...signed by Astros scout Noel Gonzales-Luna.
- Received his second invite to Major League Spring Training this season...is currently signed to a minor league contract for the 2023 campaign.
- Split his 2018 season between Class A Quad Cities and Advanced Class A Buies Creek, combing to hit .270 (124x459) with 30 doubles, 10 homers, 62 RBI and 30 stolen bases in 125 games.
- Made his professional debut in 2017 for Short-Season Class A Tri-City, appearing in 32 games.

	COREY CHRISTOPHER JULKS																			
Year	Team	AVG	G	AB	R	Н	2B	3B	HR	RBI	ВВ	so	SB	CS	ОВР	SLG	SF	SH	НВ	E
2017	Tri-City (A)	.176	32	102	7	18	3	0	1	7	18	19	9	2	.311	.235	0	0	2	2
2018	Quad Cities (A)	.259	64	232	40	60	12	2	4	31	27	50	14	6	.341	.379	0	0	2	3
	Buies Creek (A)	.282	61	227	39	64	18	2	6	31	28	58	16	5	.362	.458	3	0	2	3
2019	Fayetteville (A)	.266	97	350	48	93	25	3	4	37	52	76	10	5	.369	.389	3	0	7	7
	Corpus Christi (AA	.162	10	37	3	6	0	0	0	4	4	16	0	0	.244	.162	0	0	0	1
2020				<u> </u>	Did no	t play	Cance	llation	of mi	nor lea	gue se	ason-								
2021	Corpus Christi (AA	.287	85	338	67	97	23	2	14	36	32	84	15	5	.349	.491	1	0	1	10
2022	Sugar Land (AAA)	.270	130	523	100	141	21	4	31	89	56	128	22	5	.351	.503	1	0	10	14
MINO	R LEAGUE TOTAL	S.265	479	1809	304	479	102	13	60	235	217	431	86	28	.350	.435	8	0	24	40

JULKS CAREER TRANSACTIONS

• Selected by Houston in the eighth round of the June 2017 draft.



CRAE KESSINGER

81 RHP

6'2 204

FRONT OFFICE

KESSINGER, GRAE

SCOUTING + PLAYER DEVELOPMENT

Born: 8/25/1997 in Oxford, MS

Opening Day Age: 25

Contract Status: Signed through 2023

Acquired: Selected in the second round of the June 2019 draft.

Resides: Oxford, MS ML Service: 0.000

CAREER HIGHLIGHTS

- Versatile middle infielder and second round pick enters his fifth professional season in the Astros minor league system.
- Has recorded a .215 (200x929) batting average with 32 doubles, 27 homers, 104 RBI and 44 stolen bases in three seasons in the Astros system (2019, 2021-22).
- Has primarily played shortstop (160g) in his career, while also appearing in games at second base (49g), third base (49g) and first base (1g).

MINOR LEAGUE CAREER:

- Spent the entire 2022 season with Double A Corpus Christi (121g)...notched a .211 batting average (89x421) with 72 runs, 13 doubles, two triples, 16 home runs, 58 RBI, 23 stolen bases and a .693 OPS.
- Played his entire 2021 season at Double A Corpus Christi, appearing in 86 games for the Hooks... hit .209 (62x297) with nine doubles, nine homers, 26 RBI and 12 stolen bases...started games at shortstop (40g), second base (33g) and third base (13g)...following the regular season, had a strong Winter League campaign with Glendale in the Arizona Fall League...hit .277 (18x65) with two doubles, a triple, two homers, 12 RBI and an .821 OPS (.390 OBP/.431 SLG) in 20 games...walked 11 times against 10 strikeouts.
- Did not play in an official game in 2020 due to the COVID-19 shutdown...returned to the field for Instructional Camp in October.
- Spent 2019 between Class A Short Season Tri City (12g) and Class A Quad Cities (50g), batting .232 (49x211) with 10 doubles, 20 RBI, 29 walks and a .641 OPS (.333 OBP / .308 SLG) in 62 games.

NOTES

- · Last name is pronounced as "kess-in-jer".
- Graduated from Oxford HS in Mississippi in 2016...
 ranked by Perfect Game as the No. 2 prospect in
 Mississippi and the 74th-best prospect in the nation...
 was four-time All-State as a shortstop...selected by
 the Padres in the 26th round of the 2016 MLB Draft but
 opted to attend 0le Miss.
- Had a strong three-year career (2017-19) at Ole Miss...hit .332 (87x262) with 18 doubles, five home runs, 47 RBI and an .885 OPS (.458 SLG/.427 OBP) in 65 games as a junior at Ole Miss in 2019...was First Team All-SEC and a Third Team All-American...was also a finalist for the 2019 Brooks Wallace Award, which is presented annually to honor the nation's most outstanding shortstop.
- Drafted by the Astros in the second round of the June 2019 draft...signed by Astros scout Travis Coleman.
- Is the grandson of two-time Gold Glove winning Cubs infielder Don Kessinger...both his father, Kevin, and uncle, Keith, played baseball professionally and were drafted out of Ole Miss...Keith reached the Majors with Cincinnati in 1993.
- Was invited to his third consecutive Major League Spring Training this season...is signed to a one-year minor league contract for the 2023 season.

GRAEBER CRAWLEY KESSINGER

Year	Team	AVG	G	AB	R	Н	2B	3B	HR	RBI	BB	SO	SB	CS	OBP	SLG	SF	SH	НВ	Е
2019	Tri City (A)	.268	12	41	5	11	4	0	0	3	3	4	1	1	.333	.366	0	0	1	1
	Quad Cities (A)	.224	50	170	25	38	6	0	2	17	26	32	8	2	.333	.294	2	0	3	0
2020				k	-Did no	ot play;	Cance	llation	of mir	nor lea	gue se	ason								
2021	Corpus Christi (A/	A) .209	86	291	46	62	9	0	9	26	27	81	12	5	.287	.330	1	0	6	5
2022	Corpus Christi (A/	A) .211	121	421	72	89	13	2	16	58	69	113	23	10	.327	366	3	2	5	17
MINO	OR LEAGUE TOTAL	S.215	269	929	148	200	32	2	27	104	125	230	44	18	.316	.341	6	2	15	27

KESSINGER CAREER TRANSACTIONS

· Selected by Houston in the second round of the June 2019 draft.



KOREY NEE



Born: 7/25/98 in Vista, CA Opening Day Age: 24

Contract Status: Signed through 2023

Acquired: Selected in the first round (32nd overall) of the June 2019 draft.

Resides: Houston TX ML Service: 0.032

CAREER HIGHLIGHTS

- The Astros first-round pick in 2019 is entering his fifth year in the organization, and fourth season... has 12 Major League games under his belt, which all came in 2022...hit .160 (4x25) in his limited duty, while making seven starts behind the plate for the Astros last season.
- In his minor league career, has combined to hit .258 (247x957) with 44 doubles, 39 homers, 149 RBI and a .772 OPS in 256 career games...has played a few positions in his career, making starts at catcher (155), DH (80), first base (7), third base (6) and left field (5).
- Had his best Major League game on July 10, 2022 at OAK, going 3x4 with a double and three RBI... recorded his first career hit and RBI with a 5thinning single off LHP Cole Irvin.
- Played all over the map in 2021, advancing three levels in the minor league system, all the way up to Triple A Sugar Land, while also playing in the Arizona Fall League...was named an AFL Rising Star after hitting .258 (16x62) with two doubles, a homer and six RBI in 17 games for Glendale.

2022 SEASON:

- Spent the majority of his season at Triple A Sugar Land, hitting .238 (96x404) with 20 doubles, 25 homers, 76 RBI, 12 stolen bases and a .790 OPS in 104 games.
- Had a month-long stint in the Majors from July 1-Aug. 1, serving as the Astros backup catcher following an injury to C Jason Castro...optioned back to Triple A after the Astros acquired C Christian Vázguez at the trading deadline.
- While in the Majors, started seven games at catcher, hitting .160 (4x25) with two doubles and four RBI... had his best MLB game on July 10 at OAK, going 3x4 with a double and three RBI...recorded his first career hit and RBI with a 5th-inning single off LHP Cole Irvin...while in the Majors, caught five starts by RHP Jake Odorizzi and two by RHP Cristian Javier.

NOTES

- Grew up in Vista, CA, which is just north of San Diego...Korey's older brother, Kellen, played catcher at UC-San Diego, which inspired Korey to take up the position...Kellen now serves as the Mental Skills Coach for the Seattle Mariners.
- Korey graduated from Vista HS (CA) in 2016, hitting .407 as a senior...was a First-Team All-Avocado League selection as a junior and senior...also played three years of water polo, helping his team to an Avocado League championship as a junior...credits his water polo play with helping his arm strength.
- Went undrafted out of high school and went on to attended the University of California, Berkeley...in his first two years at Cal, split time in the infield, at catcher and as the team's DH...broke out as the club's everyday catcher in his junior 2019 season, hitting .338 (67x198) with 12 doubles, 15 home runs and 57 RBI while posting a 1.045 OPS (.619 SLG/.419 OBP) in 51 games for the Golden Bears...was a First Team All-Pac 12 selection and a semifinalist for the Buster Posev Award, which goes to the top collegiate catcher...played with Darren Baker at Cal. the son of Astros manager Dusty Baker.
- Selected by the Astros in the first round (32nd overall) of the 2019 MLB Draft...signed by Astros scout Tim Costic.
- The 2023 season will be his third at Major League Spring Training and his first on the club's 40-man roster...added to the 40-man on July 1, 2022, and accrued 32 days of Major League time last season.
- After his option, had a huge month of August, hitting .288 (23x80) with 10 homers and 26 RBI in 21 games...followed that up by hitting five homers in 19 games in September.
- Was not on a POSTSEASON roster for Houston. but did travel with the team as part of the Taxi Squad.

MINOR LEAGUE CAREER:

Played his first full minor league season in 2021, advancing three levels, from Class A Asheville to Double a Corpus Christi to Triple A Sugar Land... combined to hit .277 (91x329) with 18 doubles, 11 homers, 45 RBI and a .778 OPS in 88 games...named the Double A Central Offensive Player of the Week on June 27 after hitting four homers with eight RBI during the week...following the season, played for Glendale in the Arizona Fall League and was named an AFL Rising Star after hitting .258 (16x62) with two doubles, a homer and six RBI in 17 games.

- Did not play in an official game in 2020 due to the pandemic-shortened season...returned to the field for Houston's Instructional Camp in October in West Palm Beach.
- Spent his first professional season in 2019 with Tri-City after getting drafted by the Astros...batted .268 (60x224) with a .730 OPS (.359OBP/.371SLG) in 64 games.

	KOREY BRYAN LEE																			
Year	Team	AVG	G	AB	R	н	2B	3B	HR	RBI	ВВ	so	SB	CS	OBP	SLG	SF	SH	НВ	E
2019	Tri-City (A)	.268	64	224	31	60	6	4	3	28	28	49	8	5	.359	.371	2	0	5	4
2020				-	Did no	ot play;	Cance	llation	of mi	nor lea	gue se	ason								
2021	Asheville (A)	.330	29	109	24	36	5	0	3	14	12	24	1	0	.397	.459	0	0	0	2
	Corpus Christi (AA	.254	50	185	25	47	9	1	8	27	17	35	3	1	.320	.443	0	0	1	5
	Sugar Land (AAA)	.229	9	35	2	8	4	0	0	4	2	9	0	0	.263	.343	1	0	0	1
2022	Sugar Land (AAA)	.238	104	404	74	96	20	2	25	76	36	127	12	1	.307	.483	1	0	5	4
	HOUSTON	.160	12	25	1	4	2	0	0	4	1	9	0	0	.192	.240	0	0	0	1
MINC	OR LEAGUE TOTAL	S.258	256	957	156	247	44	7	39	149	95	244	24	7	.331	.441	4	0	11	16
MAJO	OR LEAGUE TOTAL	S.160	12	25	1	4	2	0	0	4	1	9	0	0	.192	.240	0	0	0	1

LEE CAREER TRANSACTIONS

• Selected by Houston in the first round (32nd overall) of the June 2019 draft.

LEE GAME HIGHS

Hits:	3 July 10, 2022 at Oakland
Home Runs:	
RBI:	3 July 10, 2022 at Oakland
Stolen Bases:	none
Longest Hitting Streak:	1 (2x) last, July 21, 2022 vs. New York (AL)
Career Grand Slams:	none

LEE CAREER FIELDING

YEAR	POSITION	PCT.	G	PO	Α	E	TC	DP
2022	Catcher	.986	12	73	0	1	74	0



DIXON MACHADO

Born: 2/22/1992 in San Cristobal-Tachira, VZ

Opening Day Age: 31

Contract Status: Signed through 2023

Acquired: Signed as a minor league free agent on November 22, 2022.

Resides: Lakeland FL ML Service: 2.015

CAREER HIGHLIGHTS

Infielder has spent parts of five season in the Majors with the Tigers (2015-18) and Giants (2022)... has appeared in 177 career games, batting .226 (107x473) with 45 runs, 21 doubles, two triples, two home runs, 37 RBI and three stolen bases.

2022 SEASON:

- Split his 2022 season between the Cubs and Giants organizations, playing primarily at the Triple A level.
- The right-handed hitting middle infielder combined for a .291 (134x461) average, while hitting 26 doubles, six homers and collecting 46 RBI at Triple A.
- He also had a week-long stint in the Majors with the Giants, appearing in five games, all starts at shortstop.

NOTES

- Signed by Detroit at the age of 16 out of Venezuela on July 2, 2008...signed by Tigers scout German Robles.
- Spent the first 10 years of his professional career in the Tigers organization (2009-18)...played for the Cubs Triple A affiliate in 2019, then went to Korea for two seasons (2020-21)...appeared in 277 career KBO games, where he batted .280 (266x949) with 52 doubles, 17 home runs, 125 RBI and a 162 runs... returned to the states in 2022, bouncing between the Cubs and Giants organizations.
- Signed with Houston as a minor league free agent on Nov. 22, 2022...is signed to a minor league contract for the 2023 season.

2021 SEASON:

- Appeared in 133 games in the KBO League in 2021, his second season with the Lotte Giants.
- He finished the season tied for second in stolen bases (8), third in runs scored (83), and fourth in hits (130) and walks (58), while hitting .281.

2020 SEASON:

- Played 2020 with the Lotte Giants of the KBO . League...batted .280 (136 H/486 AB) while recording 31 doubles, 12 home runs, 67 RBI, and 15 stolen bases in 144 games.
- He paced the team in stolen bases, was tied for the lead in games played, ranked third in doubles and runs scored (79) and fourth in hits and home runs.

2019 SEASON:

- Spent all of the 2019 season with Triple-A lowa...in 102 games, he hit .261 with 19 doubles, 17 home runs, and 65 RBI.
- He ranked second on Iowa in RBI one behind the team leader, third in walks (54), and tied for third in home runs.

2018 SEASON:

- Played in 67 games with Detroit during the 2018 season, hitting .206 with 20 runs scored, 13 doubles, one triple, one home run, and 21 RBI.
- Tied a career high with three RBI on March 30 vs. Pittsburgh, going 2-for-6 with two doubles.
- Belted the first walk-off home run of his career on April 18 vs. Baltimore.

2017 SEASON:

- Completed his first full season with Detroit in 2017, appearingin 73 games, after making an Opening Day roster at the major league level for the first . time in his career.
- Had a career-high three hits on May 27 at Chicago
- Hit the first triple of his career and drove in a careerhigh three runs on June 2 vs. Chicago (A.L.).

 HIt his first career home run on July 6 vs. San Francisco. RONTOFFIC

PLAYER DEVELOPMENT

2023 OPPONENTS

2016 SEASON:

- Spent most of the 2016 season with Triple-A Toledo...in 131 games, recorded 131 hits and 17 stolen bases with 48 RBI.
- Named the International League Player of the Week for the week ending July 3 after hitting .438 (14 H/32 AB) with three runs scored, four doubles, one triple, and four RBI in eight games.
- · Appeared in eight games for Detroit.

2015 SEASON:

- Made his major league debut on May 25, 2015 at Oakland, getting the start at shortstop and going 0-for-3.
- Collected his first major league career hit on May 27 at Oakland with a sixth nning single off of Sean Doolittle.
- Recorded his first career multi-hit game in game two of a double-header on Sept. 13 at Cleveland ... also recorded his first career RBI.
- Tallied his first career stolen base on Sept. 28 at Texas.
- Began the season by hitting safely in 11 of his first 12 games with Toledo (AAA)...hit .408 (20 H/49 AB) with eight runs scored, two doubles, and 10 RBI during the stretch.
- Selected to the International League's Midseason and Postseason All-Star teams and named a Detroit Organization All-Star by MiLB.com...ranked as the eighth-best prospect in the Detroit organization by Baseball America following the season.

MINOR LEAGUE CAREER:

- Registered a combined .286 average with 31 doubles and 40 RBI in 131 games with Single-A Lakeland and Double-A Erie during the 2014 season.
- Led the Eastern League with 164 putouts.
- Tabbed the Eastern League Player of the Month for August after batting .410 (34 H/83 AB) with 17 runs scored, six doubles, three home runs, and 15 RBI in 25 games...recorded a season-high four RBI on Aug. 8
- Compiled a season-high 12-game hitting streak Aug. 15-29...tied a season-high of four hits on Aug. 24.
- Limited to just 37 games in 2013 due to three stints on the disabled list.
- Topped all Florida State League shortstops in 2012 with a .966 fielding percentage in 119 games with Lakeland.
- Collected a season-high three hits three times throughout the season (April 30, May 8, August 1).
- Named the best defensive infielder and rated as possessing the best infield arm in the Detroit system by Baseball America at the end of the season.
- During the 2011 season, led all Midwest League shortstops with a .963 fielding percentage, 590 chances, 371 assists, and 75 double plays with Single-A West Michigan.

- Named the 25th best prospect, best defensive infielder, and rated as possessing the best infield arm in the Detroit organization by Baseball America following the season.
- Named the 20th best prospect in the Gulf Coast League and the 28th best prospect in the Detroit organization by Baseball America following the 2010 season.
- Earned the Detroit Gulf Coast League Player of the Year honors during the 2010 campaign.
- In 50 combined games, he hit .265 (50 H/189 AB) in 213 plate appearances with 17 walks, 13 stolen bases, and 12 RBI.
- Made his professional debut with the Venezuelan Summer League Tigers on May 18, 2009.
- Led the Venezuelan Summer League with 27 stolen bases in 63 games ... had three stolen bases in a game twice that season (June 1 and July 1).
- Ranked first among all VSL shortstops with a .954 fielding percentage, 373 total chances, 141 putouts, 215 assists, and 45 double plays.

	DIXON JAVIER MACHADO																			
Year	Team	AVG	G	AB	R	н	2B	3B	HR	RBI	ВВ	so	SB	CS	OBP	SLG	SF	SH	НВ	E
2009	VSL Tigers (R)	.205	63	234	41	38	6	1	3	26	3	3	27	6	.310	.278	3	3	5	17
2010	Connecticut (A)	.292	7	24	4	7	1	0	0	1	3	5	1	2	.393	.333	0	2	1	2
	FCL Tigers (R)	.261	43	165	22	43	4	3	0	11	14	27	12	3	.315	.321	2	2	0	6
2011	West Michigan (A)	.235	124	429	47	101	1	2	0	28	46	77	25	5	.314	.247	2	10	4	22
2012	Lakeland (A)	.195	119	421	59	82	16	1	2	37	51	61	23	5	.283	.252	1	16	1	18
2013	Lakeland (A)	.215	37	149	19	32	5	2	1	12	10	19	1	0	.264	.295	0	4	0	7
	FCL Tigers (R)	.321	7	28	3	9	2	0	0	2	1	5	0	0	.345	.393	0	1	0	1
2014	Erie (AA)	.205	90	292	45	89	23	1	5	32	40	36	8	5	.391	.442	3	4	3	36
	Lakeland (A)	.252	41	159	30	40	8	1	1	8	23	34	2	1	.348	.333	1	3	1	5
2015	Toledo (AAA)	.261	127	509	61	133	22	1	4	48	36	85	15	3	.313	.332	3	15	4	16
	DETROIT	.235	24	68	6	16	3	0	0	5	7	14	1	0	.307	.279	0	3	0	2
2016	Toledo (AAA)	.266	131	492	59	131	28	2	4	48	58	75	17	5	.349	.356	3	10	6	17
	DETROIT	.100	8	10	1	1	0	0	0	0	3	4	0	0	.308	.100	0	0	0	0
2017	DETROIT	.259	73	166	17	43	5	1	1	11	10	32	1	0	.302	.319	2	2	1	4
2018	Toledo (AAA)	.224	43	147	19	33	5	0	1	8	18	28	4	2	.321	.279	0	3	3	2
	DETROIT	.206	67	214	20	44	13	1	1	21	14	41	1	1	.263	.290	1	1	3	5
2019	Iowa (AAA)	.261	102	329	53	86	19	1	17	65	54	79	0	2	.371	.480	1	5	4	8
2020	Lotte-KBO	.280	144	486	79	136	31	1	12	67	54	60	15	1	.356	.422	8	4	8	10
2021	Lotte-KBO	.281	133	463	83	130	21	1	5	58	58	64	8	5	.361	.363	7	3		11
2022	Iowa (AAA)	.312	86	340	46	106	20	1	2	31	46	41	10	3	.402	.394	0	0	5	3
	Sacramento (AAA)		35	121	14	28	6	0	4	15	7	23	0	0	.282	.380	1	0	2	5
	SAN FRANCISCO	.200	5	15	1_	3	0	0	0	0	1_	5	0	0	.294	.200	0	0	1_	0
	R LEAGUE TOTALS	.252	1054	3835	521	967	166	16	44	372	439	626	145	42	.333	.338	20	78	391	
	LEAGUE TOTALS	.280	277	949	162	266	52	2	17	125	112	124	23	6	.358	.393	15		12	
MAJC	OR LEAGUE TOTALS	.226	177	473	45	107	21	2	2	37	35	96	3	1	.285	.292	3	6	5	11

MACHADO CAREER TRANSACTIONS

- Signed by Detroit as an undrafted free agent on July 2, 2008.
- Signed by Miami to a minor league contract on Dec. 3, 2018.
- Signed by Chicago (NL) to a minor league contract on March 27, 2019.
- Signed by Chicago (NL) to a minor league contract on Dec. 19, 2021.
- Acquired by San Francisco in exchange for RHP Raynel Espinal on July 31, 2022.
- Signed by Houston to a minor league contract on Nov. 22, 2022.

MACHADO GAME HIGHS

 Hits:
 3 - May 27, 2017 at Chicago (AL)

 Home runs:
 1 (2x) - last April 18, 2018 vs. Baltimore

 RBI:
 3 (2x) - March 30, 2018 vs. Pittsburgh


 Stolen Bases:
 1 (3x) - last, May 13. 2018 vs. Seattle

 Longest Hitting Streak:
 6, May 12-16, 2018

 Career Grand Slams:
 none

	MACHADO CAREER FIELDING											
YEAR	POSITION	PCT.	G	PO	A	E	TC	DP				
2022	Shortstop	1.000	5	2	15	0	17	1				
TOTALS	SECOND BASE	.980	93	142	208	7	357	57				
	THIRD BASE	1.000	5	5	6	0	11	1				
	SHORTSTOP	.983	67	95	138	4	237	27				

○ HOUSTON ★ASTROS



BLICH MADRIS

210

Born: 2/29/96 in Las Vegas, NV

Opening Day Age: 27

Contract Status: Signed through 2023

Acquired: From Detroit in exchange for cash considerations on Jan. 3, 2023.

Resides: Henderson NV ML Service: 0.070

CAREER HIGHLIGHTS

- Left-handed hitting corner outfielder made his Major League debut in 2022, appearing in 39 games for the Pirates...hit .177 (20x113) with seven doubles and a homer in his limited action.
- In his minor league career, has combined to hit .265 (452x1708) with 98 doubles, 42 homers, 244 RBI and a .749 OPS in 486 career games...has played primarily right field in his career, but also has made starts in left field and first base.
- Had a huge MLB debut on June 20, 2022 vs. CHC, going 3x4 with a double, a run scored and two RBI...singled off RHP Caleb Kilian for his first Major League hit in his first MLB at-bat...his his first MLB homer the next game, on June 21, 2022 vs. CHC... homered off RHP Mark Leiter Jr.
- Has been honored a couple times in his inor league career...was named the Pirates organization's Manny Sanguillen Teammate-of-the-Year at Triple A Indianapolis in 2021....was also a 2017 New York-Penn League Midseason ALL-STAR.

2022 SEASON:

- Returned to Triple A Indianapolis in 2022, where he would spend the majority of his season.
- Added to the Pirates 40-man roster on June 20... had a huge MLB debut on June 20, 2022 vs. CHC, going 3x4 with a double, a run scored and two RBI...singled off RHP Caleb Kilian for his first Major League hit in his first MLB at-bat...his his first MLB homer the next game, on June 21, 2022 vs. CHC... homered off RHP Mark Leiter Jr.
- Had two stints in the Majors with the Pirates in 2022, combining to hit .177 (20x113) with seven doubles and a homer in 39 games.
- Designated for assignment by the Pirates on Sept. 13 and claimed by Tampa Bay...assigned to Triple A Durham, where he finished his season.

NOTES

- Full name is pronounced as bly mah-DRISS.
- Is a 2014 graduate of Foothill HS in Henderson, NV. where he was a two-time All-State selection...hit .457 as a sophomore, .406 as a junior, and .437 as a senior...went undrafted out of high school.
- Went on to attend Colorado Mesa University for three seasons (2015-17)...was the Rocky Mountain Athletic Conference Freshman-of-the-Year in 2015...hit .422 (92x218) with 14 doubles, 17 home runs, 67 RBI and a .757 slugging percentage in 62 games during his final season in 2017...was named a finalist for the 2017 Tino Martinez Player-of-the-Year (Division II Most Outstanding Player), which went to IF Zack Shannon, who was drafted by the D-backs in 2018.
- Selected by the Pirates in the ninth round of the 2017 Draft...signed by Pirates scout Derrick Van Dusen.
- Spent his first six years (2017-22) in the Pirates system before being designated for assignment in September of 2022...originally claimed by Tampa Bay and finished the season in their minor league system... DFA'd this offseason and was claimed by Detroit on Nov. 18...lasted over a month on the Tigers 40-man roster before being DFA'd again...while in DFA limbo, the Astros acquired Madris via trade in exchange for
- Accrued 70 days of MLB service in 2022...is signed to a one-year deal for the 2023 season.
- Combined to hit .297 (88x296) with 22 doubles, 11 homers, 49 RBI and an .876 OPS between his two Triple A stops in 2022.
 - Designated for assignment by the Rays on Nov. 15 and claimed by the Tigers on Nov. 18...DFA'd again on Dec. 21, and finished the year in DFA limbo.

MINOR LEAGUE CAREER:

- Was named the 2021 Pirates organization's Manny Sanguillen Teammate-of-the-Year for Triple A Indianapolis...hit .267 (96x360) with 25 doubles, nine home runs and 56 RBI in 114 combined games between Double A Altoona and Indianapolis... was named Indianapolis' Player-of-the-Month for August...was named Indianapolis' Rookie-of-the-Year...Played for the Gigantes de Carolina in the Puerto Rican Winter League.
- Did not appear in a regular season game in 2020 do to the cancellation of the minor league season.
- Spent the 2019 season with Double Altoona, where he ranked seventh in the Eastern League in hits and finished tied for ninth in doubles...ranked sixth among all Pirates minor leaguers this season in hits, tied for eighth in doubles and 11th in RBI.
- Spent the entire 2018 season with Class A Bradenton.

SCOUTING + PLAYER DEVELOPMENT

RONTOFFIC ASTROS

Led Class A West Virginia in doubles, hits and runs scored in 2017, while also being named to the New York-Penn League mid-season All-Star team...finished fifth among New York-Penn League batters in total bases (97).

○ HOUSTON * ASTROS

						BLI	GH J	OHN	I M	ADR	IS									
Year	Team	AVG	G	AB	R	Н	2B	3B	HR	RBI	ВВ	so	SB	cs	ОВР	SLG	SF	SH	НВ	Е
2017	West Virginia (A)	.270	56	226	36	61	13	4	5	31	22	43	2	5	.344	.429	1	3	4	2
2018	Bradenton (A)	.238	103	369	40	88	12	5	9	53	28	88	3	4	.292	.371	7	3	3	2
2019	Altoona (AA)	.260	132	457	50	119	26	2	8	55	43	99	3	4	.324	.379	4	4	2	3
2020				-	Did no	ot play;	Cance	llation	of mi	nor lea	gue se	ason								
2021	Altoona (AA)	.192	10	26	2	5	0	0	0	1	7	6	0	0	.364	.192	0	0	0	0
	Indianapolis (AAA)	.272	104	334	43	91	25	1	9	55	40	70	2	4	.352	.434	6	1	4	2
2022	Indianapolis (AAA)	.294	71	255	34	75	19	4	7	34	29	63	4	2	.366	.482	2	1	1	8
	PITTSBURGH	.177	39	113	10	20	7	0	1	7	10	31	2	1	.244	.265	0	0	0	0
	Durham (AAA)	.317	10	41	11	13	3	0	4	15	4	11	0	0	.370	.683	1_	0	0	_1_
MINC	R LEAGUE TOTAL	S.265	486	1708	216	452	98	16	42	244	173	380	14	19	.334	.415	21	12	14	18
MAJO	OR LEAGUE TOTAL	S.177	39	113	10	20	7	0	1	7	10	31	2	1	.244	.265	0	0	0	0

MADRIS CAREER TRANSACTIONS

- Selected by Pittsburgh in the ninth round of the June 2017 draft.
- Claimed off waivers by Tampa Bay on Sept. 16, 2022.
- Claimed off waivers by Detroit on Nov. 18, 2022.
- Acquired by Houston from Detroit in exchange for cash considerations on Jan. 3, 2023.

MADRIS GAME HIGHS

Hits:	3 (2x) last, June 25, 2022 at Tampa Bay
Home Runs:	1 June 21, 2022 vs. Chicago (NL)
RBI:	3 June 22, 2022 vs. Chicago (NL)
Stolen Bases:	
Longest Hitting Streak:	4 June 25-28, 2022
Career Grand Slams:	none

MADRIS CAREER FIELDING								
YEAR	POSITION	PCT.	G	РО	Α	Е	TC	DP
2022	First Base	1.000	9	60	3	0	63	4
	Outfield	1.000	25	41	0	0	41	0



MARTÍN MALDONADO

Born: 8/16/86 in Naguabo, PR Opening Day Age: 36

Contract Status: Signed through 2023

Acquired: Signed as a free agent on Dec. 23, 2019.

Resides: Toa Alta PR ML Service: 10.156

CAREER HIGHLIGHTS

- Veteran catcher and 2017 Rawlings Gold Glove Award winner has hit .209 (616x2952) with 96 homers, 325 RBI and 316 runs scored in 1002 career games across parts of 11 Major League seasons with Milwaukee (2011-16), the Los Angeles Angels (2017-18), Kansas City (2019), Chicago-NL (2019) and Houston (2018-22)...surpassed 10 years of Major League service time in the 2022 season.
- Has been one of the top catchers in the Majors since his breakout 2017 season...since that year, ranks second among MLB catchers in games (640), trailing only J.T. Realmuto (658)...since becoming the Astros everyday catcher in 2020, leads the Majors in catcher caught stealings (40)...led the AL in that category in 2021, before ranking tied for first in that category last season.
- Has started 51 postseason games for the Astros over the last five seasons (2018-22), the most by a catcher in club history...has three career postseason homers, including one in Game 2 of the 2019 World Series, becoming the fifth Puerto Ricanborn catcher to homer in a World Series game, joining Sandy Alomar Jr., Jorge Posada, Roberto Perez and Javy Lopez.
- Has been behind the plate for several notable moments in franchise and Major League history... is the only catcher in MLB history to catch two combined no-hitters, which were thrown on June 15, 2022 at NYY and on Aug. 3, 2019 vs. SEA...also caught two immaculate innings in the same game, a first in MLB history, on June 15, 2022 at TEX...those were thrown by RHP Luis Garcia (2nd inning) and RHP Phil Maton (7th).
- In 2021, was a finalist for the AL Gold Glove Award at catcher after throwing out 18 of 47 runners attempting to steal...ranked first in the AL in catcher caught stealings on the season (18).
- In 2017, was a Rawlings Gold Glove Award recipient and the Wilson Defensive Player of the Year for catchers...led the Majors with 137 games behind the dish...also led AL backstops in fielding percentage (.998) and caught stealing perc. (38.7%).

2022 SEASON:

Finished the season with a .186 average (64x344) with 12 doubles, a career-high 15 home runs, 45 RBI and a .600 OPS (.248 OBP. / .352 SLG.)

NOTES

- Graduated from Dr. Juan J Nunez High School in his hometown of Naguabo, Puerto Rico, in 2004...selected by the Angels out of high school in the 27th round of the 2004 MLB Draft...signed by Angels scout Arnold Cochrane...after being drafted in 2004, played parts of eight minor league seasons before making his debut for the Brewers in 2011.
- Internationally, played for Puerto Rico in the 2013 WBC and has played for Mayaguez in the Puerto Rican Winter League in eight years past (2008-17).
- Carries the nickname "Machete" due to his strong arm behind the plate and his ability to cut down baserunners...ranked tied for first in the AL in catcher caught stealings (16) in 2022 and led the AL in that category in 2021.
- In addition to his throwing ability, Maldonado is known for his defense, game calling, and his ability to lead a pitching staff...he's so astute in all three, he's often referred to by the Astros coaching staff as another coach on the field...he displayed this ability in 2022 by leading the Astros pitching staff to the Triple Crown, as the club led the AL in wins (106), ERA (2.90) and strikeouts (1,524)...he also was behind the dish in 2022 for a pair of immaculate innings and a combined no-hitter...Maldonado is the only catcher in MLB history to catch two combined no-hitters in a career.
- Is also known for his toughness, demonstrating that in 2022 by playing the entire postseason with a sports hernia, which was surgically repaired after the Astros championship parade...remarkably, for a catcher with 10-plus years of service. Maldonado has only been on the Injured List once, a six-day stint on the COVID-IL in 2021
- Earned the Houston BBWAA's Darryl Kile Good Guy Award in 2022...that annual award is presented to an Astros player who exhibits good character and decency towards teammates, fans and media.
- Has been acquired by the Astros on three separate occasions, twice via trade and once in free agency... most recently, rejoined the club as a free agent on a two-year deal, signed on Dec. 23, 2019...signed a one-year extension on that deal for the 2022 season on April 21, 2021...the deal also included a vesting option for the 2023 season, which Maldonado reached in August of 2022...is eligible for free agency following the 2023 campaign.

MALDONADO, MARTÍN

ASTROS

AINUTE MAID

- Made 110 starts at catcher, which ranked second in the AL...ranked tied for first in the AL in catcher caught stealings (16) on the year.
- Made his 10th Opening Day roster in his career and started behind the plate for the Astros on OPENING DAY on April 7 at LAA.
- On June 15 at TEX caught two immaculate innings in the same game...according to MLB.com, the Astros became the first team to have two pitchers toss immaculate innings in the same game...they were thrown by RHP Luis Garcia (2nd inning) and RHP Phil Maton (7th)...the two turned the trick on the same group of three hitters: Nathaniel Lowe, Ezequiel Duran and Brad Miller.
- On June 25 at NYY, caught the Astros combined no-hitter at Yankee Stadium...he became the first catcher in MLB history to catch multiple combined no-hitters in a career (also, 8/3/19 vs. SEA).
- On Sept. 18, went 4x4 with a homer, four RBI and scored a career-high four runs.
- Started 11 of the Astros 13 POSTSEASON games... he hit .208 (6x29) with a double and 2 RBI in the post.

2021 SEASON:

- Finished the season with a .172 batting average (64x373) with a career-high 47 walks and a .573 OPS (.300 SLG./.272 OBP).
- Recorded 12 homers, marking his third season to reach double-digit home runs, also 2019 (12 HR) and 2017 (14 HR).
- Was a finalist for the AL Gold Glove Award at catcher after throwing out 18 of 47 runners attempting to steal...ranked first in the AL in catcher caught stealings on the season (18).
- His 118 starts at catcher ranked third in the AL.
- Made his ninth career OPENING DAY roster and his fifth consecutive Opening Day start...was his sixth career start on Opening Day.
- Started in all 16 games of the Astros **POSTSEASON** and hit .130 (6x46) with five RBI and two walks...in Game 5 of the WS, he went 1x3 with three RBI.

2020 SEASON:

- Posted a career-best .350 OBP across 47 games in the pandemic-shortened season.
- Led AL catchers in walks (27) while ranking second in RBI (24) and fifth in OPS (.727).
- Started 46 of Houston's 50 games, leading all MLB catchers in starts...was four starts ahead of the second-place finisher, Yadier Molina (42).
- Hit .375 (12x32) with runners in scoring position, the seventh-best mark in the AL.
- OPENING DAY: Made his fourth-consecutive and fifth-career Opening Day start on July 24 vs. SEA... went 2x4 with two RBI on Opening Day.
- Became the first MLB catcher with six-or-more RBI over the first three games of a season since Brian McCann in 2007 (6 RBI).
- Set a club record for RBI by a catcher over the first three games of a single season (6RBI)...topped the previous record of 4 RBI, which was posted by Hal Smith in 1962, the franchise's inaugural season, and Brad Ausmus in 2002.

- On Aug. 29, became the first Astros catcher to start both games of a doubleheader since Tony Eusebio on July 8, 1995 vs. SD.
- Recorded a steal on his 34th birthday on Aug. 17
 vs. SEA...was the third stolen base of his career (last,
 Aug. 5, 2016 at ARI)...became the first Astros catcher
 to record a stolen base on his birthday.
- Became the first MLB catcher to steal a base and record a caught stealing on his birthday since Jake Early did so on May 19, 1948.
- POSTSEASON: Finished the postseason batting .171 (6x41) with a home run, 2 doubles and 6 walks.
- Started in 12 of the Astros 13 postseason games.
- ALDS VS. OAK: Went 1x3 with homer in Game 2.

2019 SEASON:

- Played in 105 games with three teams, as he was traded twice...began the season with Kansas City (74g) before joining the Cubs (4g) and Astros (27g).
- Joined the Astros in a midseason trade for the second-consecutive season...was acquired by Houston from the Cubs on July 31 in exchange for IF/OF Tony Kemp.
- Made 24 starts for Houston, with the Astros going 14-7 in those games...while with Houston, batted .310 (9x29) with three doubles, three homers, four RBI and a 1.136 OPS (.412 OBP/.724 SLG) vs. LHP.
- Was traded to the Cubs on July 15 in exchange for LHP Mike Montgomery.
- OPENING DAY: Started on Opening Day for the third consecutive season, playing catcher for the Royals.
- Drew two walks in the 2nd inning on May 14 vs. PHI, becoming the first Royal with multiple walks in an inning since Ken Harvey on Sept. 13, 2004 (5th).
- Tied a career-high with three extra-base hits on June 28 at TOR...marked the first time a Royals catcher had at least three extra-base hits in a game since Salvador Perez did so on Aug. 28, 2013 vs. MIN.

- Recorded the third multi-homer game of his career on Sept. 10 vs. OAK...was his first multi-homer game since Sept. 4, 2017 at OAK.
- POSTSEASON: Hit safely in five of seven games in the postseason, posting a .300 (6x20) average with one home run and two RBI.
- WORLD SERIES VS. WSH: Started Games 2 and 5.
- Homered in Game 2, marking the second postseason home run of his career...he and Robinson Chirinos (2HR) combined to tie the second-most homers by a catching corps. during a single World Series with the 1956 Yankees, behind only the 1972 A's (4 HR).
- Became the fifth Puerto Rican-born catcher to homer in the Fall Classic, joining Sandy Alomar Jr., Jorge Posada, Roberto Perez and Javy Lopez.

2018 SEASON:

HOUSTON * ASTROS

- Split the season between the Angels (78 games) and Astros (41 games)
- Was acquired by the Astros on July 26 in exchange for LHP Patrick Sandoval and international bonus pool money
- Made a combined 111 starts behind the plate, which ranked third in the American League.
- Ranked second among Major League backstops in caught stealing percentage (45.5%), throwing out 15-of-33 would-be basestealers, trailing only Salvador Perez (47.1%)
- Threw out five-of-eight runners attempting to steal (62.5%) in his 41 games with Houston.
- OPENING DAY: Made his second consecutive Opening Day start with the Angels, going 3x5 with a double and an RBI at OAK on March 29...became the third Halos catcher to have three hits on Opening Day, joining Lance Parrish (1991) and Tom Satriano (1969).

- Finished a single shy of hitting for the cycle on Aug. 19 at OAK, going 3x4 with a solo homer...his triple marked the third of his career and first since June 23, 2017 at BOS...became the first MLB catcher to record a double, triple and homer in the same game since Jarrod Saltalamacchia did so on Sept. 12, 2012 with Boston.
- Also finished a triple shy of hitting for the cycle on Aug. 22 at SEA, going 3x5 with three RBI.
- POSTSEASON: Made his first appearance in the postseason, starting six of the Astros' eight playoff games behind the plate.
- ALDS V.S CLE: Belted his first postseason home run in Game 1 of the, hitting a solo shot off Cody Allen in the seventh inning at Minute Maid Park.

2017 SEASON:

- Won his first career Rawlings Gold Glove Award in his seventh Major League season.
- Joined Bob Boone (1982, 1986-88) and Bengie Molina (2002-03) as the only Angels catchers to win the award.
- 2019 Wilson's Defensive Player of the Year at catcher.
- Led the Majors in games caught (137g), tying the seventh-most in Angels franchise history and most since Bob Boone's 144 starts in 1986.
- Led AL backstops with a .998 fielding percentage, a 38.7 caught stealing rate (min. 100 G) and was tied for the lead with 22 catcher caught stealings (Yan Gomes).
- His .998 fielding percentage was the second-best mark by a Halo catcher in club history (Bengie Molina, .999 in 2002) and his 38.7% caught stealing was the best by an Angel since Bengie Molina in 2003 (44.4%).
- Set new career highs in hits, runs, doubles, home runs, RBI and games played.
- His 95 hits and 14 homers were the most by an Angels catcher since Mike Napoli in 2009 (104H/14 HR).
- Finished second in the AL with 19 hit by pitches, the second-most HBP by an AL catcher since 1974, trailing only Jason Kendall's 20 HBP with the A's in 2005.

2016 SEASON:

- Tied a career high with eight home runs and set new career highs in walks (35) and OBP (.332).
- Threw out 34.8% of would-be base stealers (16 CS/46 ATT), which was good for second in the National League (min. 500 inn.) and sixth overall in the Majors.
- Milwaukee pitchers fashioned a 3.91 ERA (243ER/559 IP) with him behind the plate, good for seventh in the NL, compared to a 4.18 ERA (407ER/875.1IP) with all other Brewer backstops.
- Posted a .720 OPS following the All-Star Break.

2015 SEASON:

- Threw out 17-of-46 runners attempting to steal (37%), tops in the National League (min. 500 inn.).
- Tallied a walk-off RBI-single in the 11th inning on Mother's Day on May 10, with his mother, Jeanette, in attendance.
- Notched his first career walk-off homer in the 17th inning on May 31 vs. ARI...became first player in MLB history to hit a walk-off homer while playing at least 17 innings in a game...tied the Brewers club mark for the latest walk-off homer (Dave May, May 15, 1973 vs. CLE).

FRONTOFF

2014 SEASON

*ASTROS

- Brewers pitchers fashioned a 3.77 ERA (115ER/274.1 IP) with him behind the plate during his fourth big league season.
- Pitched the 8th inning on Apr. 30 at STL, allowing one hit with no runs...was his first-career appearance pitching in a Major League game.

2013 SEASON:

- Saw Milwaukee pitchers fashion a 3.17 ERA (129ER/366.2IP) during his 47 games at catcher
- Committed just one error in 366.2 innings at catcher (.997 fielding percentage).
- OPENING DAY: Made his first career Opening Day roster in what was his third campaign with the Brewers (first full).
- Threw out eight-of-27 (29.6%) base stealers.

2012 SEASON:

- Began the season at Triple A before playing in 78 games in the Majors with the Brewers.
- Made his first-career Major League start on May 29 at LAD, collecting his first Major League hit (single).
- Tallied his first Major League home run on June 3 vs. PIT.
- Belted his first career grand slam Oct. 2 vs. SD...the four RBI marked a career-high.

2011 SEASON:

- Made his first appearance in the Majors with Milwaukee.
- After combining to hit .287 with 11 home runs and 59 RBI in the minors, was recalled on Sept. 1 and made his Major League debut Sept. 3 at Houston.

MINOR LEAGUE CAREER:

- Split the 2010 season between Class A Brevard County (10g) Double A Huntsville (34g) and Triple A Nashville (52g)...named the best defensive catcher in the Brewers organization (per Baseball America).
- Played at Triple A Nashville (7g), Class A Wisconsin (7g) and Class A Brevard County (81g) in 2009... following the season, played for Mayaguez in the Puerto Rican Winter League.
- Batted .229 with two home runs and 17 RBI in 65 games in 2008 between Class A Brevard County (34g) and Double A Huntsville (31g).
- Was released by Los Angeles (AL) on Jan. 10 and signed with Milwaukee on Jan. 24, 2007...batted .221 with 2 HR and 22 RBI in 66 games at Class A West Virginia.
- Appeared in 21 games in 2006 with the Rookie Level Arizona Angels....batted .222 with six RBI.
- Played in 36 games between Rookie Level Arizona Angels (27g) and Orem (9g) in 2005, where he batted .254 with one homer and 12 RBI.
- Played in 25 games with the Rookie Level Arizona Angels in 2004.

PERSONAL:

 Martín and his wife, Janelise, reside in Toa Alta, P.R. with their children, Anaiah Mila and Aiden.

TIP	WEAD TOVY THE	MEIR		1	MAR	TÍN	VAL	DES	S M			NAST DO	44 J. B	STE	05		OLD	n C		Min	ASTROS FRONT OFFICE
Year	Team	AVG	G	AB	R	н	2B	3B	HR	RBI	ВВ	so	SB	cs	ОВР	SLG	SF	SH	НВ	Е	
2004	Arizona (R)	.217	25	60	5	13	1	0	0	4	3	13	2	1	.277	.233	0	0	2	7	
2005	Arizona (R)	.256	27	86	6	22	2	0	0	10	2	9	0	0	.278	.279	1	1	1	3	
	Orem (R)	.250	9	32	4	8	0	0	1	2	2	6	0	0	.294	.344	0	0	0	3	ASTROS COACHING STAFF
2006	Arizona (R)	.222	21	63	9	14	1	1	0	6	7	12	0	2	.329	.270	3	0	3	6	SC S S S S
2007	West Virginia (A)	.221	66	208	20	46	8	0	2	22	14	12	0	2	.329	.288	6	1	13	5	ASTROS CHING S
2008	Brevard County (A)	.266	34	94	8	25	8	0	0	9	8	17	3	1	.352	.351	2	1	5	5	ă ă
	Huntsville (AA)	.194	31	98	4	19	2	0	2	8	1	24	0	0	.225	.276	4	0	0	1	8
2009	Brevard County (A)		81	251	25	50	9	0	2	21	30	51	2	1	.300	.259	9	2	7	4	•
	Nashville (AAA)	.333	7	18	1	6	1	0	0	3	1	2	0	0	.350	.389	0	1	0	1	
	Wisconsin (A)	.105	7	19	1	2	0	0	0	2	2	7	1	0	.182	.105	0	1	0	0	
2010	Brevard County (A)		10	33	1	4	0	0	0	3	1	8	1	0	.189	.121	0	1	2	0	
2010	Huntsville (AA)	.252	34	103	9	26	6	0	2	12	9	24	0	2	.347	.369	2	2	7	4	ò
	Nashville (AAA)	.253	52	174	19	44	9	0	7	26	14	45	0	1	.309	.425	7	4	2	2	MALDONADO, MARTÍN
2011	Nashville (AAA)	.321	39	134	23	43	5	0	8	25	16	21	0	0	.410	.537	4	1	5	1	LDO NAI MARTÍN
2011		264	64	208	24	55	13	0	3	34	19	56	2	1	.349	.370	3	2	9	5	A 4
	Huntsville (AA)			200 1	0	0			0	0					.000	.000	_		0		×
2012	MILWAUKEE	.000	3			•	0	0		-	0	1	0	0			0	0		0	
2012	Nashville (AAA)	.198	35	121	10	24	6	0	4	13	9	37	0	2	.270	.247	1	3	4	6	
	MILWAUKEE	.266	78	233	22	62	9	0	8	30	17	56	1	1	.321	.408	4	0	2	6	
2013	MILWAUKEE	.169	67	183	13	31	7	1	4	22	13	53	0	0	.236	.284	3	0	3	4	ż
2014	MILWAUKEE	.234	52	111	14	26	5	0	4	16	11	32	0	0	.320	.387	4	0	2	7	SCOUTING + PLAYER DEVELOPMENT
2015	MILWAUKEE	.210	79	229	19	48	7	0	4	22	23	65	0	1	.282	.293	1	2	1	9	0 0
2016	MILWAUKEE	.202	76	208	21	42	7	0	8	21	35	56	1	0	.332	.351	3	1	6	7	SCOUTING +
2017	LOS ANGELES (AL	.).221	138	429	43	95	19	1	14	38	15	119	0	2	.276	.368	8	1	18	2	00 30
2018	LOS ANGELES (AL	.).223	78	265	24	59	14	0	5	32	13	73	0	1	.284	.332	1	1	10	4	YER
	HOUSTON	.231	41	108	15	25	4	1	4	12	3	25	0	0	.257	.398	1	1	1	0	Ž
2019	KANSAS CITY	.227	74	238	26	54	15	0	6	17	17	55	0	0	.291	.366	1	2	5	2	_
	CHICAGO (NL)	.000	4	11	0	0	0	0	0	0	2	5	0	0	.154	.000	0	0	0	1	
	HOUSTON	.202	27	84	20	14	4	0	6	10	13	26	0	0	.316	.464	0	0	1	3	
2020	HOUSTON	.215	47	135	19	29	4	0	6	24	27	51	1	0	.350	.378	0	2	1	2	_
2021	HOUSTON	.172	125	373	40	64	10	1	12	36	47	127	0	0	.272	.300	1	0	5	8	0 ≥
2022	HOUSTON	.186	113	344	40	64	12	0	15	45	22	116	0	0	.248	.352	2	4	7	2	EAS VIE
MINO	OR LEAGUE TOTALS	5.236	542	1702	169	401	71	1	31	200	141	368	13	11	.313	.333	42	20	60	45	2022 SEASON IN REVIEW
MAJ	OR LEAGUE TOTAL	S.209	1002	2952	316	616	117	4	96	325	258	860	3	5	.285	.349	10	30	63	53	50
						WIL	D CAF	RD SEF	RIES R	ECORI	0										
	Team/Opp.	AVG	G	AB	R	Н	2B	3B	HR	RBI	BB	so	SB		ОВР	SLG	SF	SH	НВ	E	
Year 2020		.143	G	AB 7	R							SO	SB	CS	OBP .143	SLG .143	SF 0	SH 0	HB	E 0	175
						H 1	2B	3B	HR 0	RBI	BB										2023 ONENTS
2020 Year	HOU/MIN Team/Opp.	.143 AVG	2 G	7 AB	0 R	1 DI H	2B 0 VISIO 2B	3B 0 N SERI 3B	HR 0 ES RE HR	RBI	0 BB	3 SO	0 SB	0 CS	.143 OBP	.143 SLG	0 SF	0 SH	0 HB	0 E	2023 OPPONENTS
2020 Year	HOU/MIN	.143	2	7	0	1 DI	2B 0	3B 0 N SERI	HR 0	RBI 0 CORD	0	3	0	0	.143	.143	0	0	0	0	2023 OPPONENTS
	HOU/MIN Team/Opp.	.143 AVG .125 .250	2 G	7 AB	0 R	H 1 DI H 1 2	2B 0 VISIO 2B	3B 0 N SERI 3B	HR 0 ES RE HR	RBI 0 CORD RBI	0 BB	3 SO	0 SB	0 CS	.143 OBP	.143 SLG	0 SF	0 SH	0 HB	0 E 0 0	2023 OPPONENTS
2020 <u>Year</u> 2018	Team/Opp. HOU/CLE HOU/TB	.143 AVG .125	2 G 3	7 AB 8	0 R	1 DI H	2B 0 VISIO 2B 0	3B 0 N SERI 3B 0	0 ES RE HR 1	0 CORD RBI	BB 0 BB 0	3 SO 4	0 SB 0	0 cs 0	.143 OBP .125	.143 SLG .500	0 SF 0	0 SH	0 HB	0 E 0	2023 OPPONENTS
2020 <u>Year</u> 2018 2019	Team/Opp. HOU/CLE HOU/TB HOU/OAK	.143 AVG .125 .250	2 G 3 2	7 AB 8 8	0 R 1 0	H 1 DI H 1 2	2B 0 VISIO 2B 0 1	3B 0 N SERI 3B 0 0	0 ES RE HR 1 0	RBI 0 CORD RBI 1 1	8B 0 8B 0 0	3 SO 4 4	0 SB 0 0	0 cs 0 0	.143 OBP .125 .250 .200	.143 SLG .500 .375	0 SF 0 0	0 SH 1 0	0 HB 0 0	0 E 0 0	2023 OPPONENTS
Year 2018 2019 2020 2021	Team/Opp. HOU/CLE HOU/TB	.143 AVG .125 .250 .143	2 G 3 2 4	7 AB 8 8 8	0 R 1 0 3	1 DI H 2 2	2B 0 VISION 2B 0 1 0	3B 0 N SERI 3B 0 0	HR 0 ES RE HR 1 0 1	RBI 0 CORD RBI 1 1 1	BB 0 0 0 0 0	3 SO 4 4 8	0 SB 0 0	0 CS 0 0	.143 OBP .125 .250	.143 SLG .500 .375 .357	0 SF 0 0 0	0 SH 1 0 0	0 HB 0 0	0 E 0 0	2023 OPPONENTS
Year 2018 2019 2020 2021 2022	Team/Opp. HOU/CLE HOU/TB HOU/OAK HOU/CWS	.143 AVG .125 .250 .143 .067	3 2 4 4	7 AB 8 8 8 14 15	0 R 1 0 3 1	1 DI H 2 2	2B 0 VISIO 2B 0 1 0 0	3B 0 N SERI 3B 0 0 0 0	HR 0 ES RE HR 1 0 1 0 0	RBI 0 CORD RBI 1 1 1 1 1 1 1 1 1	BB 0 0 0 0 0 0 0	3 SO 4 4 8 6	0 SB 0 0 0 0	0 CS 0 0 0	.143 OBP .125 .250 .200 .067	.143 SLG .500 .375 .357 .067	0 SF 0 0 0	0 SH 1 0 0 1	0 HB 0 0 1 0	0 E 0 0 0	
Year 2018 2019 2020 2021 2022	Team/Opp. HOU/CLE HOU/TB HOU/OAK HOU/CWS HOU/SEA	.143 AVG .125 .250 .143 .067 .143	2 G 3 2 4 4 3	7 AB 8 8 14 15 7	0 R 1 0 3 1 0	1 DI H 1 2 2 1 1 7	2B 0 VISIO 2B 0 1 0 0 0	3B 0 N SERI 3B 0 0 0 0 0	HR 0 ES RE HR 1 0 1 0 2	RBI 0 CORD RBI 1 1 1 1 1 0 4	BB 0 0 0 0 0 0 0 0	3 SO 4 4 8 6 5	0 SB 0 0 0 0 0	0 0 0 0 0	.143 OBP .125 .250 .200 .067 .143	.143 SLG .500 .375 .357 .067 .143	0 SF 0 0 0 0	0 SH 1 0 0 1 0	0 HB 0 0 1 0 0	0 E 0 0 0	
Year 2018 2019 2020 2021 2022 DS TO	Team/Opp. HOU/CLE HOU/TB HOU/CAK HOU/CWS HOU/SEA DTALS	.143 AVG .125 .250 .143 .067 .143	2 G 3 2 4 4 3 16	7 AB 8 8 14 15 7	0 R 1 0 3 1 0	1 DI H 1 2 2 1 1 7 CHAM	2B 0 VISIO 2B 0 1 0 0 0 0	3B 0 N SERI 3B 0 0 0 0 0	HR 0 ES RE HR 1 0 1 0 2 SERIES	RBI 0 CORD RBI 1 1 1 1 0 4 4 6 RECO	8B 0 0 0 0 0 0 0	\$0 4 4 8 6 5 24	0 SB 0 0 0 0	0 0 0 0 0	.143 OBP .125 .250 .200 .067 .143 .160	.143 .500 .375 .357 .067 .143	0 SF 0 0 0 0	0 SH 1 0 0 1 0 2	0 HB 0 0 1 0 0	0 0 0 0 0 0	
Year 2018 2019 2020 2021 2022 DS TO	Team/Opp. HOU/CLE HOU/TB HOU/OAK HOU/CWS HOU/SEA DTALS Team/Opp.	.143 AVG .125 .250 .143 .067 .143 .143	2 G 3 2 4 4 3 16	7 AB 8 8 14 15 7 49	0 R 1 0 3 1 0 5 R	H 1 DI H 1 2 2 1 1 7	2B 0 VISIO 2B 0 1 0 0 0 0	3B 0 N SERI 3B 0 0 0 0 0 0 0 0	HR 0 ES RE HR 1 0 1 0 2 SERIES HR	RBI 0 CORD RBI 1 1 1 1 0 4 4 6 RECORD RBI	8B 0 0 0 0 0 0 0 0 0 0 0 8B	3 SO 4 4 8 6 5 24	0 SB 0 0 0 0 0	0 0 0 0 0 0	.143 OBP .125 .250 .200 .067 .143 .160 OBP	.143 SLG .500 .375 .357 .067 .143 .265	0 SF 0 0 0 0 0	0 SH 1 0 0 1 0 2	0 HB 0 0 1 0 0	0 0 0 0 0 0	SQ
Year 2018 2019 2020 2021 2022 DS TO	Team/Opp. HOU/CLE HOU/CLE HOU/CB HOU/CWS HOU/CWS HOU/SEA DOTALS Team/Opp. HOU/BOS	.143 AVG .125 .250 .143 .067 .143 .143 AVG	3 2 4 4 3 16 G	7 AB 8 8 14 15 7 49 AB 11	0 R 1 0 3 1 0 5 R 2	H 1 DI H 1 2 2 1 1 7 CHAN H	2B 0 VISIO 2B 0 1 0 0 0 0 MPION 2B	3B 0 N SERI 3B 0 0 0 0 0 0 0 0 SHIP S 3B	HR 0 ES RE HR 1 0 1 0 2 SERIES HR 0	RBI 0 CORD RBI 1 1 1 1 0 4 4 6 RECORD RBI 0	BB	\$0 4 4 8 6 5 24	0 SB 0 0 0 0 0 0 SB	0 0 0 0 0 0	.143 OBP .125 .250 .067 .143 .160 OBP	.143 .500 .375 .357 .067 .143 .265 .182	0 SF 0 0 0 0 0 0	0 SH 1 0 0 1 0 2 SH 0	0 HB 0 0 1 0 0 1	0 0 0 0 0 0	
Year 2018 2019 2020 2021 2022 DS TO Year 2018 2019	Team/Opp. HOU/CLE HOU/TB HOU/CWS HOU/SEA TEam/Opp. Team/Opp. HOU/BOS HOU/NYY	.143 .125 .250 .143 .067 .143 .143 .091 .250	2 G 3 2 4 4 3 16	7 8 8 8 14 15 7 49 AB 11 8	0 R 1 0 3 1 0 5 F R 2 0	1 1 2 2 1 1 7 CHAN H 1 2	2B 0 VISION 2B 0 0 0 MPION 2B 1 1	3B 0 N SERI 3B 0 0 0 0 0 0 SHIP S 3B	HR 0 1 0 0 2	RBI 0	BB	\$0 4 4 8 6 5 24	SB 0 0 0 0 SB 0 0	CS 0 0 0 0 0 CS 0 0 0 0	.143 OBP .125 .250 .067 .143 .160 OBP .167 .250	.143 .500 .375 .357 .067 .143 .265 .182 .375	0 SF 0 0 0 0 0 0	0 SH 1 0 0 1 0 2 SH 0 0	0 HB 0 0 1 0 0 1 HB	0 0 0 0 0 0 0	
2020 Year 2018 2019 2020 2021 2022 DS TO Year 2018 2019 2020	Team/Opp. HOU/CLE HOU/CB HOU/CWS HOU/SEA DTALS Team/Opp. HOU/BOS HOU/BOS HOU/NYY HOU/TB	.143 .125 .250 .143 .067 .143 .143 .091 .250 .214	2 G 3 2 4 4 3 16	7 AB 8 8 14 15 7 49 AB 11 8 14	0 R 1 0 3 1 0 5 F R 2 0 3	H 1 DI H 1 2 2 1 1 7 CHAM H 1 2 3	2B 0 VISION 2B 0 0 0 0 0 VIPION 2B 1 1 2	3B 0 N SERI 3B 0 0 0 0 0 0 SHIP S 3B 0 0	HR 0 1 0 0 2	RBI 0	BB	\$0 4 4 8 6 5 24 \$ \$ 5	SB 0 0 0 0 SB 0 0 0 0 0 0 0 0 0 0 0 0 0	CS 0 0 0 0 0 0 0 0 0 0 0 0 0 0 0 0 0 0 0	.143 OBP .125 .250 .067 .143 .160 OBP .167 .250 .389	.143 .500 .375 .357 .067 .143 .265 .265 .182 .375 .357	SF 0 0 0 0 0 SF 0 0 0 0	0 SH 1 0 0 1 0 2 SH 0 0	0 0 0 1 0 0 1 1 HB	0 0 0 0 0 0 0	
2020 Year 2018 2019 2020 2021 2022 DS TO Year 2018 2019 2020 2020 2021	Team/Opp. HOU/CLE HOU/CLE HOU/CB HOU/CWS HOU/CWS HOU/SEA DTALS Team/Opp. HOU/BOS HOU/NYY HOU/BOS	.143 AVG .125 .250 .143 .067 .143 .143 AVG .091 .250 .214 .071	2 G 3 2 4 4 3 16 G 4 2 7 6	7 8 8 8 14 15 7 49 AB 11 8 14 14	0 R 1 0 3 1 0 5 R 2 0 3 0	1 1 2 2 1 1 7 CHAN H 1 2	2B 0 VISION 2B 0 0 0 0 0 MPION 2B 1 1 2 0	3B 0 N SERI 3B 0 0 0 0 0 0 0 SHIP S 3B 0 0	HR 0 0 1 0 0 0 0 0 0 0	RBI 0	BB	\$0 4 4 8 6 5 24 \$0 3 4 7 4	SB 0 0 0 0 0 SB 0 0 0 0 0 0 0 0 0 0 0 0	0	.143 OBP .125 .250 .067 .143 .160 OBP .167 .250 .389 .235	.143 .500 .375 .357 .067 .143 .265 .182 .375 .357 .071	SF 0 0 0 0 0 SF 0 0 0 0 0 0 0 0 0 0 0 0	SH 1 0 0 1 0 2 2 SH 0 0 1 0 0 1 0 0	0 HB 0 0 0 1 1 0 0 1 1 1 0 0 0 1 1 0 0 0 2	E 0 0 0 0 0 0 0 0 0 0 1	HISTORY AND RECORDS
Year 2018 2020 2021 2022 2021 2020 2021 2020 2020 2021 2020 2	Team/Opp. HOU/CLE HOU/CLE HOU/CB HOU/CWS HOU/CWS HOU/SEA DTALS Team/Opp. HOU/BOS HOU/NYY HOU/BOS	.143 .125 .250 .143 .067 .143 .143 .091 .250 .214	2 G 3 2 4 4 3 16	7 AB 8 8 14 15 7 49 AB 11 8 14	0 R 1 0 3 1 0 5 F R 2 0 3	H 1 DI H 1 2 2 1 1 7 CHAM H 1 2 3	2B 0 VISION 2B 0 0 0 0 0 VIPION 2B 1 1 2	3B 0 N SERI 3B 0 0 0 0 0 0 SHIP S 3B 0 0	HR 0 1 0 0 2	RBI 0	BB	\$0 4 4 8 6 5 24 \$ \$ 5	SB 0 0 0 0 SB 0 0 0 0 0 0 0 0 0 0 0 0 0	CS 0 0 0 0 0 0 0 0 0 0 0 0 0 0 0 0 0 0 0	.143 OBP .125 .250 .067 .143 .160 OBP .167 .250 .389	.143 .500 .375 .357 .067 .143 .265 .265 .182 .375 .357	SF 0 0 0 0 0 SF 0 0 0 0	0 SH 1 0 0 1 0 2 SH 0 0	0 0 0 1 0 0 1 1 HB	0 0 0 0 0 0 0	HISTORY AND RECORDS
Year 2018 2020 2021 2022 2021 2020 2021 2020 2020 2021 2020 2	Team/Opp. HOU/CLE HOU/TB HOU/CWS HOU/SEA TEam/Opp. HOU/BOS HOU/NYY HOU/BOS HOU/BOS HOU/BOS HOU/BOS	.143 AVG .125 .250 .143 .067 .143 .143 AVG .091 .250 .214 .071 .286	G 3 2 4 4 3 16 G 4 2 7 6 3	7 8 8 8 14 15 7 49 AB 11 8 14 14 7	0 R 1 0 3 1 0 5 R 2 0 3 0 2	H 1 DI H 1 2 2 1 1 7 CHAN H 1 2 3 3 1 2 9	2B 0 VISION 2B 0 0 0 0 0 0 0 0 0 0 0 1 1 2 2 0 0 1 5 5	3B 0 0 0 0 0 0 0 0 0 0 0 0 0 0 0 0 0 0 0	HR	RBI	BB	3 50 4 4 8 6 5 24 50 3 4 7 4 2	SB 0 0 0 0 0 0 0 0 0 0 0 0 0 0 0 0 0 0 0	CS 0 0 0 0 0 0 0 0 0 0 0 0 0 0 0 0 0 0 0	.143 OBP .125 .250 .067 .143 .160 OBP .167 .250 .389 .235 .500	.143 .500 .375 .357 .067 .143 .265 .182 .375 .357 .071 .429	SF 0 0 0 0 0 0 0 0 0 0 0 0 0 0 0 0 0 0 0	SH 1 0 0 1 1 0 0 0 1 1 0 0 0 0 0 0 0 0 0	0	E 0 0 0 0 0 0 0 0 1 0 0 0 0 0 0 0 0 0 0	HISTORY AND RECORDS
Year 2018 2020 2021 2022 DS TO Year 2018 2020 2020 2020 2020 2020 2020 2020	Team/Opp. HOU/CLE HOU/CLE HOU/CMS HOU/CWS HOU/SEA DOTALS Team/Opp. HOU/BOS HOU/NYY HOU/ROS HOU/NYY HOU/ROS HOU/NYY TOTALS	.143 AVG .125 .250 .143 .143 .143 AVG .091 .250 .214 .071 .071 .286 .167	G 3 3 2 4 4 4 3 3 16 G 4 2 7 7 6 6 3 22	7 8 8 8 14 15 7 49 AB 11 8 14 7 54	R 1 0 3 3 1 0 5 5 R 2 0 0 3 3 0 0 2 7	H 1 DI H 1 2 2 1 1 7 CHAN H 1 2 3 3 1 2 9	2B 0 VISION 2B 0 0 0 0 0 0 0 0 0 0 1 1 1 2 2 0 0 1 5 5 VORLD	3B 0 0 0 0 0 0 SSHIP S 3B 0 0 0 0 0 0 0 0 0 0 0 0 0 0 0 0 0 0	HR	RBI	BB 0 0 0 0 0 0 0 0 0 0 0 0 0 0 0 0 0 0	\$\frac{\$50}{4} \\ 4 \\ 8 \\ 6 \\ 5 \\ 24 \\ \$\frac{\$50}{24} \\ \$\frac{3}{4} \\ 2 \\ 20 \\ \$\frac{20}{20} \\ \$\frac{3}{4} \\ \frac{4}{2} \\ \frac{20}{20} \\ \$\frac{3}{4} \\ \frac{4}{2} \\ \frac{20}{4} \\ \frac{1}{4} \\ \frac{1}{4} \\ \frac{2}{4} \\ \frac{1}{4} \	SB 0 0 0 0 0 0 0 0 0 0 0 0 0 0 0 0 0 0 0	CS 0 0 0 0 0 0 0 0 0 0 0 0 0 0 0 0 0 0 0	.143 OBP .125 .250 .067 .143 .160 OBP .250 .389 .235 .500 .308	.143 SLG .500 .375 .357 .067 .143 .265 SLG .182 .375 .357 .357 .071 .429	SF 0 0 0 0 0 0 0 0 0 0 0 0 0 0 0 0 0 0 0	SH 0 0 0 1 1 0 0 0 1 1 0 0 0 1 1 0 0 0 1 1	0	E 0 0 0 0 0 0 0 1 0 1 1 0 1	HISTORY AND RECORDS
2020 Year 2018 2019 2020 2021 2022 DS T0 Year 2018 2019 2020 2021 2022 LCS T	Team/Opp. HOU/CLE HOU/TB HOU/CWS HOU/SEA Team/Opp. HOU/BOS HOU/NYY HOU/TB HOU/BOS HOU/NYY HOU/TB TOTALS Team/Opp.	.143 AVG .125 .250 .143 .067 .143 .143 AVG .091 .250 .214 .071 .286 .167 AVG	G 3 2 4 4 3 3 16 G 4 2 7 6 3 2 2 4 6 6 6 7 6 6 7 6 7 6 7 6 7 6 7 6 7 6 7	7 AB 8 8 14 15 7 49 AB 11 14 14 7 54 AB	R 1 0 3 3 1 0 5 5 R 2 0 0 3 3 0 0 2 7 7	H 1 DI H 1 2 2 1 1 7 CHAN H 1 2 3 3 1 1 2 9	2B 0 VISIO 2B 0 1 0 0 0 0 0 0 1 1 1 2 2 0 0 1 5 5 VORLD 2B	3B 0 0 NN SERI 3B 0 0 0 0 0 0 0 0 0 0 0 0 0 0 0 0 0 0	HR	RBI	BB 0 0 0 0 0 0 0 0 0 0 0 0 0 0 0 0 0 0	\$0 4 4 8 6 6 5 24 \$\$ \$0 3 4 7 7 4 4 2 2 20 \$\$ \$0 \$\$ \$0 \$\$ \$0 \$\$	SB 0 0 0 0 0 0 0 0 0 0 0 0 0 0 0 0 0 0 0	CS 0 0 0 0 0 0 0 0 0 0 0 0 0 0 0 0 0 0 0	.143 OBP .125 .250 .067 .143 .160 OBP .250 .389 .235 .500 .308	.143 .500 .375 .357 .067 .143 .265 .182 .375 .357 .071 .429 .259	SF 0 0 0 0 0 0 0 0 0 0 0 0 0 0 0 0 0 0 0	SH 1 0 0 1 0 2 SH 0 0 1 1 0 0 1 1 SH	HB	E 0 0 0 0 0 0 0 1 0 0 1 1 E E	
Year 2019 2020 Year 2019 2020 2021 2022 2019 2020 2021 2022 LCS T	Team/Opp. HOU/CLE HOU/CLE HOU/CLE HOU/OAK HOU/CWS HOU/EN HOU/SEA DTALS Team/Opp. HOU/BOS HOU/NYY HOU/NYY OTALS Team/Opp. HOU/MSH	.143 AVG .125 .250 .143 .067 .143 .143 .143 AVG .091 .250 .214 .071 .286 .167 AVG .286	G 3 3 2 4 4 4 3 3 16 G 4 2 7 7 6 6 3 3 2 2 C G 3	7 AB 8 8 8 14 15 7 49 AB 11 8 14 7 54	R 1 0 3 3 1 0 5 5 R 2 2 0 3 3 0 2 2 7 7 R 2 2	H 1 DI H 1 2 2 1 1 7 CHAN H 1 2 3 3 1 2 9 9	2B 0 VISIO 2B 0 1 0 0 0 0 0 0 0 0 1 1 5 5 VORLD 2B 0 0 0 1 1 5 5 0 0 0 0 0 0 0 0 0 0 0 0 0	3B 0 0 NN SERI 3B 0 0 0 0 0 0 0 0 0 0 0 0 0 0 0 0 0 0	HR	RBI	BB 0 0 0 0 0 0 0 0 0 0 0 0 0 0 0 0 0 0	\$\frac{\$50}{4} \\ 4 \\ 8 \\ 6 \\ 5 \\ 24 \\ \$\frac{\$50}{24} \\ \$\frac{\$50}{7} \\ 4 \\ 2 \\ 20 \\ \$\frac{\$50}{1} \\ \$\fra	\$\frac{\sqrt{SB}}{0}\$ 0 0 0 0 0 0 0 0 0 0 0 0 0	CS 0 0 0 0 0 0 0 0 0 0 0 0 0 0 0 0 0 0 0	.143 OBP .125 .250 .067 .143 .160 OBP .250 .389 .235 .500 .308 OBP	.143 .500 .375 .067 .143 .265 .375 .357 .071 .429 .259	SF 0 0 0 0 0 0 0 0 0 0 0 0 0 0 0 0 0 0 0	SH 1 0 0 1 1 0 0 1 1 0 0 1 1 1 SH 0 0	HB	E 0 0 0 0 0 0 0 1 0 1 0 1 E 0 0	HISTORY AND RECORDS
Year 2019 2020 Year 2019 2020 2021 2022 DS TO Year 2019 2020 2021 2022 LCS T	Team/Opp. HOU/CLE HOU/CLE HOU/CLE HOU/CMS HOU/CWS HOU/SEA DTALS Team/Opp. HOU/BOS HOU/NYY HOU/ROS HOU/NYY TOTALS Team/Opp.	.143 AVG .125 .250 .143 .067 .143 .143 AVG .091 .250 .071 .286 .167 AVG .071	G 3 3 2 4 4 4 3 3 16 G G 3 3 22 C G 3 3 6	7 AB 8 8 8 14 15 7 49 AB 11 8 14 14 7 54 AB 7 17	R 1 0 3 1 0 5 5 R R 2 2 7 7 R R 2 1 1	H 1 DI H 1 2 2 1 1 1 7 CHAN H 1 2 2 3 3 1 1 2 9 9 9 9 9 9 9 9 9 9 9 9 9 9 9 9 9	2B 0 VISIO 2B 0 1 0 0 0 0 0 VIPION 2B 1 1 1 5 5 VORLD 2B 0 0 0	3B 0 N SERI 3B 0 0 0 0 0 0 SHIP 9 3B 0 0 0 0 0 0 0 0 0 0 0 0 0 0 0 0 0 0 0	HR	RBI	BB 0 0 0 0 0 0 0 0 0 0 0 0 0 0 0 0 0 0	\$\frac{\$50}{4} \\ 4 \\ 8 \\ 6 \\ 5 \\ 24 \\ \$\frac{\$50}{7} \\ 4 \\ 2 \\ 20 \\ \$\frac{\$50}{1} \\ 6 \\ \$\frac{1}{6} \\ \$\frac{1}	\$\begin{array}{c} \sumsymbol{SB} & \text{0}	CS 0 0 0 0 0 0 0 0 0 0 0 0 0 0 0 0 0 0 0	.143 OBP .125 .250 .067 .143 .160 OBP .167 .250 .389 .235 .500 .308 OBP .375 .263	.143 .500 .375 .067 .143 .265 .816 .82 .375 .071 .429 .259 .714 .235	SF 0 0 0 0 0 0 0 0 0 0 0 0 0 0 0 0 0 0 0	SH 0 0 0 1 1 0 0 1 1 0 0 1 1 0 0 0 1 1 0	HB	E 0 0 0 0 0 0 0 1 0 0 1 1 0 0 1 1 E 0 0 0 0	HISTORY AND RECORDS
Year 2018 2020 2021 2022 2021 LCS T	Team/Opp. HOU/KIE HOU/TB HOU/CLE HOU/TB HOU/CWS HOU/SEA Team/Opp. HOU/BOS HOU/NYY HOU/TB HOU/BOS HOU/NYY HOU/TB HOU/MSH HOU/MSH HOU/MSH HOU/MSH HOU/MSH HOU/MSH HOU/MSH HOU/MSH	.143 AVG .125 .250 .143 .067 .143 .143 AVG .091 .250 .214 .071 .286 .167 AVG .286 .235 .200	G 3 3 2 4 4 4 3 3 16 4 2 7 7 6 3 3 6 5 5	7 AB 8 8 8 14 15 7 49 AB 11 8 14 7 54 AB 7 17 17	R 1 0 3 1 1 0 5 5 R 2 2 0 3 3 0 2 2 7 7 R R 0 0 0 0 0 0 0 0 0 0 0 0 0 0 0 0	H 1 DIH 1 2 2 2 1 1 1 7 7 CHAN H 1 2 2 3 3 1 2 9 9 9 9 9 9 9 9 9 9 9 9 9 9 9 9 9 9	2B 0 VISIO 2B 0 0 0 0 0 0 MPION 2B 1 1 2 0 0 1 5 VORLD 2B 0 0 0	3B 0 0 0 0 0 0 0 0 0 0 0 0 0 0 0 0 0 0 0	HR	RBI	BB 0 0 0 0 0 0 0 0 0 0 0 0 0 0 0 0 0 0	\$\frac{\$50}{4} \\ \frac{4}{4} \\ \frac{8}{8} \\ \frac{6}{5} \\ \frac{5}{24}\$	SB 0 0 0 0 0 0 0 0 0 0 0 0 0 0 0 0 0 0 0	CS 0 0 0 0 0 0 0 0 0 0 0 0 0 0 0 0 0 0 0	.143 OBP .125 .250 .067 .143 .160 OBP .167 .250 .308 OBP .235 .500 .308	.143 .500 .375 .367 .067 .143 .265 .317 .317 .071 .429 .259 .714 .714 .235 .200	SF 0 0 0 0 0 0 0 0 0 0 0 0 0 0 0 0 0 0 0	SH 1 0 0 0 1 1 0 0 0 1 1 SH SH 0 0 0 0 0 0 0 0 0 0	HB	E 0 0 0 0 0 1 0 1 1 E E 0 0 0 0 0	SPRING HISTORY TRAINING AND RECORDS
Year 2018 2020 2021 2022 2021 LCS T	Team/Opp. HOU/CLE HOU/CLE HOU/CLE HOU/CMS HOU/CWS HOU/SEA DTALS Team/Opp. HOU/BOS HOU/NYY HOU/ROS HOU/NYY TOTALS Team/Opp.	.143 AVG .125 .250 .143 .067 .143 .143 AVG .091 .250 .071 .286 .167 AVG .071	G 3 3 2 4 4 4 3 3 16 G G 3 3 22 C G 3 3 6	7 AB 8 8 8 14 15 7 49 AB 11 8 14 14 7 54 AB 7 17	R 1 0 3 1 0 5 5 R R 2 2 7 7 R R 2 1 1	H 1 DI H 1 2 2 1 1 1 7 CHAN H 1 2 2 3 3 1 1 2 9 9 9 9 9 9 9 9 9 9 9 9 9 9 9 9 9	2B 0 VISIO 2B 0 1 0 0 0 0 0 VIPION 2B 1 1 1 5 5 VORLD 2B 0 0 0	3B 0 N SERI 3B 0 0 0 0 0 0 SHIP 9 3B 0 0 0 0 0 0 0 0 0 0 0 0 0 0 0 0 0 0 0	HR	RBI	BB 0 0 0 0 0 0 0 0 0 0 0 0 0 0 0 0 0 0	\$\frac{\$50}{4} \\ 4 \\ 8 \\ 6 \\ 5 \\ 24 \\ \$\frac{\$50}{7} \\ 4 \\ 2 \\ 20 \\ \$\frac{\$50}{1} \\ 6 \\ \$\frac{1}{6} \\ \$\frac{1}	\$\begin{array}{c} \sumsymbol{SB} & \text{0}	CS 0 0 0 0 0 0 0 0 0 0 0 0 0 0 0 0 0 0 0	.143 OBP .125 .250 .067 .143 .160 OBP .167 .250 .389 .235 .500 .308 OBP .375 .263	.143 .500 .375 .067 .143 .265 .816 .82 .375 .071 .429 .259 .714 .235	SF 0 0 0 0 0 0 0 0 0 0 0 0 0 0 0 0 0 0 0	SH 0 0 0 1 1 0 0 1 1 0 0 1 1 0 0 0 1 1 0	HB	E 0 0 0 0 0 0 0 1 0 0 1 1 0 0 1 1 E 0 0 0 0	HISTORY AND RECORDS

MEDIA INFORMATION

MALDONADO CAREER TRANSACTIONS

- Selected by Los Angeles (AL) in the 27th round of the June 2004 draft.
- Signed by Milwaukee as a minor league free agent on Jan. 24, 2007.
- On Suspended List, April 22-28, 2014.

○ HOUSTON ★ ASTROS

- Acquired by Los Angeles (AL) along with C Jett Bandy from Milwaukee in exchange for RHP Drew Gagnon on Dec. 13, 2016.
- Acquired by Houston from Los Angeles (AL) in exchange for LHP Patrick Sandoval and future considerations on July 26, 2018.
- Signed by Kansas City as a free agent on March 11, 2019.
- Acquired by Chicago (NL) from Kansas City in exchange for LHP Mike Montgomery on July 15, 2019.
- Acquired by Houston from Chicago (NL) in exchange for OF Tony Kemp on July 31, 2019.
- On Injured List, April 14-20, 2021 (health & safety protocols).

MALDONADO GAME HIGHS

Hits:	4 (3x) last, Sept. 18, 2022 vs. Oakland
Home Runs:	
RBI:	5 June 4, 2021 at Toronto
Stolen Bases:	
Longest Hitting Streak:	7 July 21-Aug. 2, 2016
Career Grand Slams (3):	Oct. 2, 2012 vs. San Diego (Anthony Bass)
	June 4, 2021 at Toronto (Hyun Jin Ryu)
	July 16, 2022 vs. Oakland (Jared Koenig)

LEAI	OOFF H	R		PINCH	I-HIT	HR	WALK-OFF HR						
No. Date	Opp.	Pitcher	No.	Date	Opp.	Pitcher	No.	Date	Opp.	Pitcher			
none	• • •		1	6/26/16	WSH	Kelley	1	5/31/15	ARI	Nuno III			
			2	9/10/19	OAK	Roark							

MALDONADO CAREER FIELDING										
YEAR	POSITION	PCT.	G	PO	Α	Е	TC	DP		
2022	Catcher	.998	113	1025	49	2	1076	3		
TOTALS	Catcher	.993	944	7465	446	53	7964	43		
	First Base	.961	20	93	5	4	102	7		



SETH MARTINEZ

61 RHP

6'2

Born: 8/29/94 in Peoria, AZ Resides: Phoenix, AZ

Opening Day Age: 28

Contract Status: Signed through 2023

Acquired: Selected in the second round of the minor league phase of the 2020 Rule 5 Draft.

ML Service: 0.152

CAREER HIGHLIGHTS

- Right-handed reliever is entering his eighth year as a professional and his third with Houston after being selected in the second round of the minor league phase of the 2020 Rule 5 draft.
- Has pitched in parts of seven minor league seasons, going 22-24 with a 3.08 ERA (109ER/318.1IP) and 303 strikeouts in 158 games (11GS)...has pitched only as a reliever in his last four years (2018-22).
- Had a breakout 2022 season at the Major League level, which was highlighted by a 17.0-inning scoreless streak to begin the season...the streak spanned 11 appearances, from April 30-June 21, and ranks as the longest by an Astros rookie reliever to start a season in club history (per Elias).
- Made his Major League debut in September of 2021, appearing in three games for the Astros... made his debut on Sept. 20, 2021 at LAA (0ER/1IP).

2022 SEASON:

- Pitched in 29 games at the MLB level in what was his rookie season...went 1-1 with a 2.09 ERA.
- Struck out 38 batters in 38.2 innings, allowing a .187 opponent average...earned two holds and finished seven games without recording a save...inherited 15 runners on the year, allowing only one to score... stranded his first 11 of his IR on the season...among 26 hits allowed, allowed only two doubles and three home runs, keeping damage at a minimum... appeared sporadically throughout year, bouncing between Astros and Triple A Sugar Land.
- Posted a 17.0-inning scoreless streak to begin his Major League season...the streak spanned 11 appearances, from April 30-June 21, and ranks as the longest by an Astros rookie reliever to start a season in club history (per Elias).
- Among AL relievers who threw 20-40 innings, recorded the seventh-best ERA at 2.09.
- Was dominant at Minute Maid Park, posting a 1.77
 ERA in the park compared to a 2.45 ERA on the
 road...a night owl, owning a 0.71 ERA at night in
 18 games...largely used in 7th and 8th innings, as
 22.2 of his innings came in those frames...was used
 almost twice as much against righties, whom he
 allowed a .125 opponent batting average against.
- Made two appearances of 3.0 IP (5/17 @BOS and 7/4 vs. KC) and four of 2.0 IP....14 of his 19 games pitched featured him going more than 1.0 inning.

NOTES

- Grew up in Hereford, AZ, where he played in the Sierra Vista Little League with DH Darick Hall, who made his Major League debut with the Phillies in 2022...after sixth grade, Martinez moved to Peoria, AZ, where he'd attend Sunrise Mountain High School...played three years on the baseball team and two years on the golf team...was a two-time First Team All-District selection...threw a no-hitter during his junior year.
- Went undrafted out of high school and would go on to pitch for three years at Arizona State, where he went 16-6 with a 3.50 ERA...was the Sun Devils Friday night starter as a junior in 2016, going 9-4 with a 2.75 ERA, earning First Team All-Pac-12 honors and a second team All-American honors by Louisville Slugger.
- Selected by Oakland in the 17th round of the 2016 MLB Draft...signed by A's scout Scott Cousins.
- Spent five years (2016-20) in the A's system before the Astros selected him in the second round of the minor league phase of the 2020 Rule 5 draft.
- Changed his arsenal upon joining the Astros in 2021... while with the A's, had worked with a sinker and a hard slider that resembled more of a cutter...upon joining the Astros organization, the Astros staff, including pitching coach Josh Miller, thought his arm slot was conducive to throwing more of a sweeping slider... Martinez had thrown the sweeper a few times in his career, but now worked to perfect that pitch in 2021... he responded by posting the best strikeout numbers of his career while pitching for Triple A Sugar Land that season (78K/57.2IP).
- Was a non-roster invited to to the Astros 2021 Major League Spring Training...added to the Astros 40-man roster in September of 2021.
- While in the Minors, made 12 appearances, posting a 3.55 ERA and striking out 13 in 12.2 innings.
- Began his season at Triple A Sugar Land before being recalled to ML roster on 4/26...optioned back to AAA on 5/1...was brought back up to Astros taxi squad on 5/12...elevated back to ML roster on 5/17, staying until 8/13 to make room for RHP Lance McCullers Jr... was brought back to Astros ML roster on 8/25 before being optioned back to Triple-A Sugar Land on 9/16.
- Traveled with the club the entire POSTSEASON, appearing on one roster...was on Astros ALCS roster, but did not make an appearance in the series.

MAR

ASTROS RONT OFFIC

SCOUTING +
PLAYER DEVELOPMENT

2022 SEASON IN REVIEW

OPPONENTS

STORY

DNIN

ORMATION

PARK

2021 SEASON

- Had a strong first season in the Astros organization, posting dominant Triple A numbers, which earned him a September callup.
- Began the year as an NRI at Astros Spring Training, making six appearances with a 7.11 ERA (5ER/6.1IP)... reassigned to minor league camp on March 20.
- Spent his regular season at Triple A Sugar Land, making 36 relief appearances for the Skeeters... went 5-3 with a 2.81 ERA (18ER/57.2IP), while picking up seven holds...struck out 78 in 57.2 innings, allowing a .171 opponent batting average.
- Selected to the Astros Major League roster on Sept. 20 and made his MLB debut that night at LAA (0ER/1IP)...made three appearances (5ER/3IP) before being optioned back to Triple A on Sept. 26.

MINOR LEAGUE CAREER:

- Did not pitch in an official game in 2020 due to the pandemic-shortened season.
- In 2019, spent time at Double A Midland (16g) and Class A Advanced Stockton (26g), combining to post a 7-4 record with a 2.51 ERA (20ER/71.2IP) and 74 strikeouts in 42 games.
- Spent the entire 2018 season at Class A Beloit, where he went 3-5 with a 3.28 ERA (26ER/71.1IP) and 15 saves.
- Pitched the majority of the 2017 season at Class A Beloit (5-10, 3.49 ERA), but did appear in one game at Class A Short Season Vermont.
- Made his professional debut in 2016 with the Rookie Level AZL Athletics.


					SE	TH	AN	10T	110	MAR	TINE	7								
Year	Team	w	L	ERA	G	GS	CG	SHO	sv	IP	н	R	ER	HR	НВ	ВВ	so	WP	вк	AVG
2016	AZL Athletics (R)	0	0	3.86	3	0	0	0	1	2.1	3	1	1	0	0	2	2	0	0	.333
2017	Beloit (A)	5	10	3.49	20	10	0	0	1	95.1	90	46	37	9	5	19	73	1	0	.248
	Vermont (A)	0	1	1.80	1	1	0	0	0	5.0	7	1	1	0	1	0	3	0	0	.318
2018	Beloit (A)	3	5	3.28	42	0	0	0	15	71.1	68	32	26	5	6	18	58	4	0	.260
2019	Stockton (A)	3	3	3.35	26	0	0	0	2	43.0	29	16	16	3	4	9	41	1	0	.193
	Midland (AA)	4	1	1.26	16	0	0	0	0	28.2	21	5	4	0	1	9	33	0	0	.206
2020				-	-Did n	ot pla	ıy; Caı	ncellat	ion o	of minor	league	e seasc	n							
2021	Sugar Land (AAA)	5	3	2.81	36	0	0	0	0	57.2	35	21	18	5	3	20	78	3	0	.171
	HOUSTON	0	0	15.00	3	0	0	0	0	3.0	5	5	5	0	0	3	3	0	0	.385
2022	Sugar Land (AAA)	2	1	3.60	14	0	0	0	0	15.0	10	7	6	2	1	6	15	0	0	.185
	HOUSTON	1	_1	2.09	29	0	0	0	0	38.2	26	10	9	3	_1	14	38	0	0	.187
MINO	OR LEAGUE TOTALS	22	24	3.08	158	11	0	0	19	318.1	263	129	109	24	21	83	606	9	0	.225
MAJO	OR LEAGUE TOTALS	1	1	3.02	32	0	0	0	0	41.2	31	15	14	3	1	17	41	0	0	.204

MARTINEZ CAREER TRANSACTIONS

- Selected by Oakland in the 17th round of the June 2016 draft.
- Selected by Houston from Oakland in the second round of the minor league phase of the 2020 Rule 5 Draft.

MARTINEZ GAME HIGHS

Longest Winning Streak:	1, Sept. 15, 2022 vs. Oakland
Longest Losing Streak:	1, June 26, 2022 at New York (AL)
Strikeouts:	3 (6x) last, Sept. 10, 2022 vs. Los Angeles (AL)
Walks:	
Innings (starter):	
Innings (relief):	3.0 (2x) last, July 4, 2022 vs. Kansas City
Low-Hit Game (CG):	



J.J. MATIJEVIC

Born: 11/14/1995 in Latrobe, PA

Opening Day Age: 27

Contract Status: Signed through 2023

Acquired: Selected in Competitive Balance Round B of the June 2017 Draft.

Resides: Jupiter, FL ML Service: 0.102

CAREER HIGHLIGHTS

- Left-handed hitting outfielder/first baseman enters his seventh year in the Astros organization...made his MLB debut with Houston in 2023, appearing in 32 games and hitting .209 (14x67) with two homers.
- In his seven minor league seasons, Matijevic has a career .260 (404x1554) average with 101 doubles, 81 home runs, 259 RBI, and an .831 OPS (.337 OBP/.494 SLG) in 411 games.
- Had a few huge hits in his debut season of 2022... homered for his first two Major League hits on June 19 vs. CWS (RHP Michael Kopech) and on June 25, at NYY (RHP Gerrit Cole)...his homer off Cole was the go-ahead hit in the Astros combined no-hitter at Yankee Stadium...also had a walkoff hit on July 21 vs. NYY (Game 1) off RHP Michael King.
- Named a 2021 Astros Organizational ALL-STAR by MiLB.com after he batted .254 (102x402) with 25 home runs and a .853 OPS between the Triple A and Double A levels

2022 SEASON:

- Had four Major League stints in his rookie season, accumulating 102 days of service...recalled for the first time on April 20 and made his MLB debut on April 22 vs. TOR (0x1)
- Recorded his first MLB hit on June 19 vs. CWS, a homer off RHP Michael Kopech...in his next game played, recorded his second career hit on June 25 at NYY, a solo homer off RHP Gerrit Cole...his homer off Cole was the go-ahead hit in the Astros combined no-hitter at Yankee Stadium...also had a walkoff hit on July 21 vs. NYY (Game 1) off RHP Michael King.
- Finished his Major League season going 5x15 (.333) as a PH...made 14 Major League starts, six at 1B and eight at DH...the Astros went 9-5 in his starts.
- In 64 games at Triple A, hit .285 (70x246) with 16 HR and a .933 OPS...split his time between first base (41g), left field (19g) and DH (4g).

MINOR LEAGUE CAREER:

In 2021, began the season with Double A Corpus Christi, hit .275 (33x120) with 9 home runs, 27 RBI and a .912 OPS....was promoted to Triple A Sugar Land on June 18...batted .245 (69x282) with 19 doubles, three triples, 16 home runs, 48 RBI and a .829 OPS...MiLB.com Organization All-Star

NOTES

- Last name is pronounced as "matt-uh-JEV-ick".
- Originally from Pennsylvania, Matijevic was born in Latrobe, PA, and grew up in North Huntingdon, PA, which is a southeastern suburb of Pittsburgh.
- Graduated from Norwin High School (PA) where he starred as a shortstop...was named a Baseball America High School All-American as a senior after winning his league's triple crown by hitting .567 with 10 homers and 37 RBI...finished his high school career as a .483 hitter with 18 homers and 90 RBI...became the first position player to be drafted out of his high school when he was selected in the 22nd round of the 2014 draft by Boston...did not sign and elected for college.
- Went on to play three years at the University of Arizona...in his junior season at Arizona, he hit .383 (92x240) with 10 home runs, 65 RBI and a 1.070 OPS in 59 games...was named to the All-Pac-12 team after leading the Pac-12 in average, doubles, slugging, hits, RBI and total bases that season.
- Selected by the Astros in the Competitive Balance Round B as the 75th overall pick of the 2017 MLB Draft....signed by Astros scout Mark Ross.
- The competitive balance pick used on Matijevic, which followed the second round, was awarded to Houston from St. Louis by MLB after the Cardinals-Astros arbitration case was settled in January of 2017...that case exposed a Cardinals staffer illegally entering the Astros internal database as an act of corporate espionage...Houston was also awarded the No. 56 overall selection in 2017, which was used on RHP Corbin Martin.
- Recorded his first Major League hit, a homer, on June 19, 2022 vs. CWS off RHP Michael Kopech...the homer landed in the Crawford Boxes with 16-year-old Astros fan Rylan Freeman ending up with the milestone ball... Freeman, who's a pitcher on his high school team in Corpus Christi, TX, and the Astros negotiated an exchange, getting the ball in the hands of Matijevic... Freeman and Matijevic would connect again this offseason, when the Astros and Matijevic visited Freeman's local middle school on an Astros Caravan stop in Corpus Christi.
- Received his first-career invitation to Major League Spring Training camp in 2022 and added to the Astros 40-man roster on April 20, 2022...is currently signed to a one-year contract for the 2023 season.

FRONT OFFICE ASTROS

SCOUTING + PLAYER DEVELOPMENT

AINUTE MAID

- Did not appear in a game in 2020 due to the pandemic-shortened season.
- Spent most of the 2019 season in Double A Corpus Christi (73g), also played in 5 games at High A Fayetteville...he batted .254 (102x402) with 67 runs, 23 doubles, three doubles, 25 home runs, 75 RBI and a .853 OPS in 78 games...was named an Arizon a Fall League Rising Star.
- In his first full professional season in 2018, he hit .277 (106x383) with 66 runs, 26 doubles, four triples, 22 home runs, 62 RBI and a .888 OPS in 101 games between Low A Quad Cities (13g) and High A Buies Creek (88g)....Carolina League, Player of the Month for August....Carolina League Post-Season All-Star.

After being selected in the 2017 MLB Draft, he batted .228 (51x224) in 59 games between Class A Short Season Tri City and Low A Quad Cities.... smacked seven home runs with 31 RBI. ...New York-Penn League Mid-Season All-Star.

					JC	SEF	OL HO	OHN	MA	\TIJE	VIC									
Year	Team	AVG	G	AB	R	Н	2B	3B	HR	RBI	ВВ	so	SB	CS	OBP	SLG	SF	SH	НВ	E
2017	Tri-City (A)	.240	53	200	34	48	14	0	6	27	18	60	11	3	.302	.400	3	0	1	2
	Quad Cities (A)	.125	6	24	2	3	0	0	1	4	1	9	0	1	.192	.250	0	0	1	0
2018	Quad Cities (A)	.354	13	48	8	17	6	1	3	5	8	10	3	0	.446	.708	0	0	0	2
	Buies Creek (A)	.266	88	335	58	89	20	3	19	57	36	103	10	13	.335	.513	4	0	1	4
2019	Fayetteville (A)	.333	5	18	3	6	1	0	2	2	2	4	0	0	.400	.722	0	0	0	2
	Corpus Christi (AA)	246	73	281	41	69	21	1	9	35	27	97	8	0	.314	.423	0	0	2	2
2020					Did no	t play	Cance	llation	of mir	nor lea	gue se	ason								
2021	Corpus Christi (AA)	.275	31	120	21	33	4	0	9	27	20	37	2	1	.379	.533	2	0	0	4
	Sugar Land (AAA)	.245	78	282	46	69	19	3	16	48	33	98	4	0	.325	.504	1	0	1	1
2022	Sugar Land (AAA)	.285	64	246	46	70	16	2	16	54	33	68	10	2	.372	.561	1	0	2	3
	HOUSTON	.209	32	67	7	14	2	0	2	5	2	25	1_	0	.254	.328	0	0	2	0
MINC	R LEAGUE TOTALS	.260	411	1554	259	404	101	10	81	259	178	486	48	20	.337	.494	11	0	8	21
MAJO	OR LEAGUE TOTALS	.209	32	67	7	14	2	0	2	5	2	25	1	0	.254	.328	0	0	2	0

MATIJEVIC CAREER TRANSACTIONS

• Selected by Houston in Competitive Balance Round B of the June 2017 MLB Draft.

MATIJEVIC GAME HIGHS

Hits:	
	1 (2x) last, June 25, 2022 at New York (AL)
RBI:	
	1 July 12, 2022 at Los Angeles (AL)
Longest Hitting Streak:	3 (2x) last, Sept. 3-6, 2022
Career Grand Slams:	none

MATIJEVIC CAREER FIELDING										
YEAR	POSITION	PCT.	G	PO	Α	E	TC	DP		
2022	First Base	1.000	10	36	1	0	37	2		
	Outfield	-	1	0	0	0	0	0		



PHIL MATON

88 RHP

/D 6'2

Born: 3/25/93 in Paducah, KY Resides: Chatham, IL

Opening Day Age: 30

Contract Status: Signed through 2023

Acquired: From Cleveland along with C Yainer Diaz in exchange for OF Myles Straw on July 30, 2021.

ML Service: 5.047

CAREER HIGHLIGHTS

- Right-handed reliever with huge spin rates has gone 12-9 with one save, a 4.55 ERA (142ER/281IP) and 324 strikeouts in 276 games across parts of six MLB seasons with San Diego (2017-19), Cleveland (2019-21) and Houston (2021-22).
- Has been a strong POSTSEASON performer in his career (2020-21), posting a 1.15 ERA (2ER/15.2IP) in 14 appearances...12 of those outings came in the Astros 2021 postseason run, in which he posted a 0.73 ERA (1ER/12.1IP)...his ERA tied as the secondlowest ERA in a single postseason in franchise history, tied with Brad Lidge's 2004 and behind only Mike Scott's 1986 (0.50 ERA).
- Has been an incredible minor league performer in his career, posting a 12-8 record with 37 saves and a 2.07 ERA (35ER/152IP) in 118 games, all relief appearances...has struck out 233 in 152.0 career minor league innings, while allowing a .200 opponent batting average and a 0.97 WHIP.
- Tossed an immaculate inning on June 15, 2022 at TEX, using all fastballs...marked the ninth immaculate inning in Astros history and incredibly, the second that game...he joined RHP Luis Garcia as the only teammates in MLB history to record immaculate innings in the same game.
- Tossed a perfect 8th inning in his Major League debut on June 11, 2017 vs. KC...began his ML career with an 8.1-scoreless inning streak in his first 10 relief appearances...during the scoreless streak from June 11-30, 2017, earned his first ML save on June 17 at MIL and his first ML win on June 21 at CHC.
- Made his professional debut in 2015 with Class A Tri-City, pitching to a 4-2 record with a 1.38 ERA (5ER/32.2IP) and 58 strikeouts...named a 2015 Northwest League ALL-STAR by Baseball America.

2022 SEASON:

- Went 0-2 with a 3.84 ERA in 65.2 IP in his first full season with Astros...pitched in more games (67) than any other year in career...posted a careerbest 3.84 ERA and 1.25 WHIP...struck out 73 in 65.2 innings and recorded 14 holds.
- Reached career-bests with 67 apps., a 3.84 ERA and 1.25 WHIP...allowed batters on at the lowest-rate of career (.321 OBP) and posted his best opponent SLG% of any non-2020 season of his career (.408)... also recorded career-high in holds (14).

NOTES

- Last name is pronounced as "may-tawn".
- Graduated from Glenwood HS (IL) in 2011...led the Titans to a 3A state title and was named the Player of the Game in the championship game...finished his senior year going 10-2 with a 0.53 ERA, which was the lowest ERA in conference history at the time.
- Maton's high school ERA conference record stood for six years until being broken by his younger brother, Jacob Maton (0.21 ERA) in 2017...Jacob was selected by the Mariners in the 39th round of the 2018 draft, but did not sign and went on to attend Coastal Carolina...he pitched two seasons (2021-22) there before signing with the Rangers as an undrafted free agent in 2022.
- Phil has two other brothers, including a younger brother Nick, who played for the Phillies in 2022... Nick, an infielder, was a 2017 seventh round pick of the Phillies before debuting with the club in 2021...the two have faced each other once in the Majors on Oct. 5, 2022 in Houston, with Nick connecting for a single off of Phil...Nick was traded to Detroit this offseason.
- After high school, Phil went undrafted and went on to attend Louisiana Tech for four years (2012-15)...had a highly decorated career at LA Tech, ending his time as the program's all-time leader in innings pitched (358.2), while ranking second in strikeouts (324)... in his senior season of 2015, led Conference USA and LA Tech with 90 strikeouts in his 88.0 innings pitched.
- Selected by the Padres in the 20th round of the 2015 Draft...officially signed on June 13, 2015.
- While pitching for the Padres in 2018 used the nickname "Spin Rate" on the back of his jersey for Players Weekend...the name was chosen for him by the veterans on San Diego's roster...led the Padres that season with an average spin rate of 2,634 rpms (min. 200 pitches thrown)...in 2022, his fastball spin rate graded out in the 93rd percentile of all MLB pitchers, with his curveball in the 97th percentile.
- Was acquired by Houston at the 2021 trading deadline, along with minor league catcher Yanier Diaz, in exchange for OF Myles Straw.
- With five-plus years of service time, Maton is eligible for free agency following the 2023 season.
- Ranked in the 97th percentile in curveball spin, averaging 2,997 rpm on the pitch...also checked in at the 93rd percentile in fastball spin (2,487 rpm).

PHII

ASTROS FRONT OFFICE

SCOUTING + PLAYER DEVELOPMENT

> 2022 SEASO IN REVIEW

023 DNFNTS

ORY

. 0

ORMATION

PARK

 Ranked in the top 3% of MLB in lowest avg. exit velocity allowed (85.1 MPH)...also ranked in top 2% of MLB in lowest hard-hit percentage (29.5%).

GOLDE

- Pitched well at home, posting a 3.21 ERA and a .205 opponent batting average...struck out 42 batters in 33.2IP at Minute Maid Park...in one-run games, allowed just a .159 opponent batting average... allowed just 1 hit out of 10 batters who came to the plate with the bases loaded against him.
- Made his fourth consecutive OPENING DAY roster and his first with the Astros.
- Tossed an immaculate inning on June 15 at TEX, using all fastballs...marked the ninth immaculate inning in Astros history...joined Luis Garcia as the only teammates in MLB history to record an immaculate in the same game.
- Had stretch of 12 scoreless frames from Aug. 25 to Sept. 24...allowed just five hits and struck out 14 in that run...had a dominant September, posting a 1.46 ERA in 11 games.
- Did not appear on any Astros POSTSEASON roster due to injury.

2021 SEASON:

HOUSTON * ASTROS

- Combined to finish the season with a 4.73 ERA (35ER/66.2IP) with a career-high 85 strikeouts in 65 appearances with Cleveland and Houston.
- Made his third consecutive OPENING DAY roster and his second straight in Cleveland.
- Appeared in 26 regular season games after joining the Astros via trade, recording a 5.18 ERA (14ER/24.1IP) with 21 strikeouts...acquired from Cleveland on July 30 along with minor league C Yainer Diaz in exchange for OF Myles Straw.
- Went 11 straight scoreless appearances from Aug. 29-Sept. 18 (10.2 IP, 7 H, 0 R, 4 BB, 11 SO).
- Struck out 85 hitters in his 66.2 innings of work for a 11.48 strikeouts per 9.0 IP ratio.
- Notched a phenomenal POSTSEASON, appearing in 12 games while recording a 0.73 ERA (1ER/12.11P) with three walks, 14 strikeouts and a 0.97 WHIP...his 0.73 ERA tied as the second-lowest ERA in a single postseason in club history, tied with Brad Lidge's 2004 and behind only Mike Scott's 1986 (0.50 ERA).

2020 SEASON:

- Spent his first full season at the Major League level, averaging 13.3 strikeouts per 9.0 IP for the year.
- · Made his second straight OPENING DAY roster.
- Over his first 12 appearances, posted an ERA of 0.73 (1ER/12.1IP) thru games as of Sept. 2...struggled over his last 11 outings, recording an ERA of 9.64 (10ER/9.1IP) to finish out the campaign.
- Led the staff with 12 appearances in September.
- Allowed only one home run on the year and did not yield a homer to a right-handed hitter.
- Pitched in both games of the WILD CARD SERIES
 vs. New York-AL...posted 1.1 scoreless IP in Game 1
 and allowed one run in 2.0 IP in the second game,
 allowing just one hit over the two games (3.1IP).

2019 SEASON:

- Acquired by Cleveland on July 12 and spent the last six weeks of the MLB season in the Cleveland bullpen after his final recall on Aug. 15.
- Was on San Diego's OPENING DAY roster and overall had five Major League stints with the Padres...during his time with San Diego, he posted a 2.89 ERA in 13 relief outings at Triple A El Paso (18.21P, 17H, 6ER, 6BB, 30SO).
- Following the July 12 trade, his option was transferred to Triple A Columbus...was recalled three times by Cleveland (Aug. 2-4; Aug. 7; Aug. 15-remainder) and around his tenure with Cleveland posted a 2.53 ERA in nine relief outings with the Clippers (3ER/10.2IP, 143 avg).

2018 SEASON:

- Spent most of the season with SD, making 45 relief appearances out of the SD bullpen.
- Began the season with El Paso (AAA)...did not make an appearance before being recalled on April 4.
- Placed on the 10-day IL on May 13 with a right lat strain...reinstated on June 21...made two appearances for SD before being optioned to Triple A on June 24...recalled by SD on July 9, remaining with the big-league club for the rest of the season.
- Prior to the All-Star break, owned a 2.49 ERA (6ER/21.2IP) in 20 appearances with no home runs allowed...following the All-Star break, had a 5.96 ERA (17ER/25.2IP) in 25 games, allowing three homers.
- Nicknamed "Spin Rate" on the back of his jersey for Players' Weekend, led SD with an average spin rate of 2,634 revolutions per minute (min. 200 pitches thrown).

2017 SEASON:

- Split the season between El Paso (AAA) and SD, making his Major League debut on June 11 vs. KC and becoming the first player selected by the Padres in the 2015 Draft to make the big leagues.
- At the time of his call-up on June 11, he ranked tied for the Pacific Coast League lead with 13 saves in 13 opportunities and pitched to a 2.84 ERA (8ER/25.1IP) with 31 strikeouts against nine walks.
- Tossed a perfect 8th inning against the heart of the Royals order on June 11 in his big league debut.
- Began his ML career with an 8.1-scoreless inning streak in his first 10 relief appearances from June 11-30 with 11 strikeouts against no walks and limiting opposing hitters to .167 overage...during the scoreless streak, earned his first ML save on June 17 at MIL and his first ML win on June 21 at CHC.

*ASTROS

- Split the 2016 season between Fort Wayne (A), Lake Elsinore (A) and El Paso (AAA), pitching to a combined 5-3 record with a 1.74 ERA (10ER/52.2IP) and 78 SO against 11 BB while limiting opponents to a .173 batting average in 38 relief appearances... missed some time with FW while on the seven-day IL from April 9-May 10 with a left oblique strain.
- Made his professional debut in 2015 with Tri-City (A), pitching to a 4-2 record with a 1.38 ERA (5ER/32.2IP) and 58 SO to five BB while limiting opponents to a .192 batting average in 23 relief appearances...named to the Northwest League Short-Season All-Star Team by Baseball America.

ASTROS FRONT OFFICE

ASTROS COACHING STAFF

MATON, PHIL

SCOUTING + PLAYER DEVELOPMENT

2015 Ft-City (A) 2016 Ft-Wayne (A) 2016 Ft-Wayne (A) 2016 Ft-Wayne (A) 2016 Ft-Wayne (A) 1 1 1.442 8 0 0 0 0 1 1.22 14 3 2 0 0 1 1 91 0 26 Lake Elsinore (A) 3 2 1.91 25 0 0 0 0 9 33.0 17 9 7 2 0 8 47 3 0 1.44 El Paso (AAA) 1 0 1.50 5 0 0 0 0 1 6.00 17 1 1 1 1 1 0 0 2 12 0 0 0.05 SAN DIEGO 3 2 4.19 46 0 0 0 1 1 43.0 41 23 20 10 1 1 14 46 0 0 24 SAN DIEGO 3 2 4.19 46 0 0 0 0 1 4.71 50 25 23 3 2 23 55 4 0 24 El Paso (AAA) 2017 El Paso (AAA) 3 2 10 0 0 0.00 1 4 0 0 0 0 0 1 4 0 0 0 0 1 1 0 0 0 0																					
2015 Ft-City (A) 2016 Ft-Wayne (A) 2016 Ft-Wayne (A) 2016 Ft-Wayne (A) 2016 Ft-Wayne (A) 1 1 1.442 8 0 0 0 0 1 1.22 14 3 2 0 0 1 1 91 0 26 Lake Elsinore (A) 3 2 1.91 25 0 0 0 0 9 33.0 17 9 7 2 0 8 47 3 0 1.44 El Paso (AAA) 1 0 1.50 5 0 0 0 0 1 6.00 17 1 1 1 1 1 0 0 2 12 0 0 0.05 SAN DIEGO 3 2 4.19 46 0 0 0 1 1 43.0 41 23 20 10 1 1 14 46 0 0 24 SAN DIEGO 3 2 4.19 46 0 0 0 0 1 4.71 50 25 23 3 2 23 55 4 0 24 El Paso (AAA) 2017 El Paso (AAA) 3 2 10 0 0 0.00 1 4 0 0 0 0 0 1 4 0 0 0 0 1 1 0 0 0 0		PHILLIP LOUIS MATON III																			
2015 Ft-City (A) 2016 Ft-Wayne (A) 2016 Ft-Wayne (A) 2016 Ft-Wayne (A) 2016 Ft-Wayne (A) 1 1 1.442 8 0 0 0 0 1 1.22 14 3 2 0 0 1 1 91 0 26 Lake Elsinore (A) 3 2 1.91 25 0 0 0 0 9 33.0 17 9 7 2 0 8 47 3 0 1.44 El Paso (AAA) 1 0 1.50 5 0 0 0 0 1 6.00 17 1 1 1 1 1 0 0 2 12 0 0 0.05 SAN DIEGO 3 2 4.19 46 0 0 0 1 1 43.0 41 23 20 10 1 1 14 46 0 0 24 SAN DIEGO 3 2 4.19 46 0 0 0 0 1 4.71 50 25 23 3 2 23 55 4 0 24 El Paso (AAA) 2017 El Paso (AAA) 3 2 10 0 0 0.00 1 4 0 0 0 0 0 1 4 0 0 0 0 1 1 0 0 0 0	Year	Team	w	L	ERA	G	GS	CG	SHO	sv	IP	н	R	ER	HR	нв	BB	so	WP	вк	AVG
Lake Elsinore (A)			4	2	1.38	23	0	0						5		0	5	58	1	0	.192
El Paso (AAA) 1 0 1.50 5 0 0 0 0 1 6.0 1 1 1 1 1 0 2 12 0 0 0.05 SAN DIEGO 3 2 4.19 46 0 0 0 0 1 43.0 41 23 20 10 1 1 1 4 46 0 0 2.24 2018 SAN DIEGO 0 2 4.37 45 0 0 0 0 0 47.1 50 25 23 3 2 23 55 4 0 2.66 Lake Elsinore (A)# 0 0 0.00 1 0 0 0 1.0 2 0 0 0 0 1 2 0 0 0 0 1 2 0 0 0 0 0 0	2016	Ft. Wavne (A)	1	1	1.42	8	0	0	0	1	12.2	14	3	2	0	0	1	19	1	0	.269
2017 El Paso (AAA) SAN DIEGO 3 2 4.19 46 0 0 0 1 43.0 41 23 20 10 1 1 4 46 0 0 .24 SAN DIEGO 1 0 2 4.37 45 0 0 0 0 47.1 50 25 23 3 2 2 33 55 4 0 .26 Lake Elsinore (A)# 0 0 0.00 1 0 0 0 1.0 2 0 .50 San Antonio (AA)# 0 0 1.59 5 0 0 0 0 0 1.0 2 0 0 0 0 1 1 0 0 0 .0 San Antonio (AA)# 0 0 1.59 5 0 0 0 0 0 5.2 5 1 1 1 0 0 1 7 7 0 0 22 El Paso (AAA) 0 0 2.84 6 0 0 0 2 4.1 34 22 21 6 1 6 20 1 1 10 0 .32 El Paso (AAA) 0 0 2.85 1 0 0 0 0 2 2.1 2 2 1 6 1 6 20 1 0 0 2 El Paso (AAA) 1 1 2.89 13 0 0 0 0 2 2 18.2 17 6 6 6 2 2 6 6 30 0 0 2 25 Columbus (AAA) 1 2.53 9 0 0 0 0 2 18.2 17 6 6 6 2 2 6 6 30 0 0 25 El Paso (AAA) 1 2.53 9 0 0 0 0 12.1 4 5 4 1 1 6 13 2 0 0.99 2020 CLEVELAND 2020 CLEVELAND 203 3 4.57 23 0 0 0 0 0 12.1 4 5 4 1 1 6 13 2 0 0.99 2020 CLEVELAND 203 4.57 38 1 0 0 0 12.1 4 5 4 1 1 6 13 2 0 0.99 2021 CLEVELAND 203 4.57 38 1 0 0 0 0 25.1 29 15 14 2 3 12 24 0 0 2.23 HOUSTON 4 0 4.97 27 0 0 0 0 25.1 29 15 14 2 3 12 24 0 0 2.23 MINORLEAGUE TOTALS 12 9 4.55 276 1 0 0 1 281.0 275 159 142 2 3 12 24 0 0 2.23 MINORLEAGUE TOTALS 12 9 4.55 276 1 0 0 1 281.0 275 159 142 2 3 12 11 324 8 0 25 WEAT Team/Opp. W L ERA G GS CG SHO SV IP H R R ER HR HB BB SO WP BK AVG 2021 HOU/CWS 0 0 0 2.45 4 0 0 0 0 3.2 1 1 1 1 0 0 1 3 0 0 0.99 Vear Team/Opp. W L ERA G GS CG SHO SV IP H R R ER HR HB BB SO WP BK AVG 2021 HOU/BOS 0 0 2.45 4 0 0 0 0 0 3.2 1 1 1 1 0 0 1 3 0 0 0.99		Lake Elsinore (A)	3	2	1.91	25	0	0	0	9	33.0	17	9	7	2	0	8	47	3	0	.149
SAN DIEGO 3 2 4.19 46 0 0 0 1 43.0 41 23 20 10 1 14 46 0 0 0 2.44 2018 SAN DIEGO 0 2 4.37 45 0 0 0 0 0 47.1 50 25 23 3 2 23 55 4 0 266 Lake Elsinore (A)# 0 0 0.00 1 1 0 0 0 0 1.0 2 2 5 23 3 2 23 55 4 0 266 San Antonio (AA)# 0 0 1.59 5 0 0 0 0 0 5.2 5 1 1 1 1 0 0 1 7 0 0 0 226 ElPaso (AAA) 0 0 2.84 6 0 0 0 0 2 2 6.1 5 2 2 0 1 1 1 0 0 0 0 20 2019 SAN DIEGO 0 7.77 21 0 0 0 0 2 24.1 34 22 21 6 1 6 20 1 0 32 ElPaso (AAA) 2 1 2.89 13 0 0 0 0 2 18.2 17 6 6 2 2 6 30 0 0 0 2.56 Columbus (AAA) 0 1 2.53 9 0 0 0 0 3 10.2 5 3 3 1 0 4 17 0 0 0 1.54 CLEVELAND 2 0 2.92 9 0 0 0 0 0 12.1 4 5 3 3 1 0 4 1 6 13 2 0 0.94 CLEVELAND 3 3 4.57 23 0 0 0 0 0 21.2 23 14 11 1 4 4 6 13 2 0 0.94 HOUSTON 4 0 4.97 27 0 0 0 0 21.2 23 14 11 1 4 6 632 1 0 0.23 HOUSTON 4 0 4.97 27 0 0 0 0 25.1 29 15 14 2 3 12 24 0 0 2.23 MINOR LEAGUE TOTALS 12 9 4.55 276 1 0 0 0 37 152.0 111 41 35 8 3 37 233 6 0 2.25 MINOR LEAGUE TOTALS 12 9 4.55 276 1 0 0 0 3 7 152.0 111 41 35 8 3 37 233 6 0 2.25 MINOR LEAGUE TOTALS 12 9 4.55 276 1 0 0 0 0 3.7 152.0 111 41 35 8 8 3 37 233 6 0 2.25 MINOR LEAGUE TOTALS 12 9 4.55 276 1 0 0 0 3 37 152.0 111 41 35 8 8 3 37 233 6 0 2.25 MINOR LEAGUE TOTALS 12 9 4.55 276 1 0 0 0 3 37 152.0 111 41 35 8 8 3 37 233 6 0 2.25 MINOR LEAGUE TOTALS 12 9 4.55 276 1 0 0 0 3 37 152.0 111 41 35 8 8 3 37 233 6 0 2.25 MINOR LEAGUE TOTALS 12 9 4.55 276 1 0 0 0 3 37 152.0 111 41 35 8 8 3 37 23 11 0 0 1 20 MAJOR LEAGUE TOTALS 12 9 4.55 276 1 0 0 0 3 37 152.0 111 41 8 8 8 50 WP BK AVG 2021 HOU/CWS 0 0 0 0.00 3 0 0 0 3.0 1 0 0 0 0 0 0 0 0 0 0 0 0 0 0 0 0 0 0		El Paso (AAA)	1	0	1.50	5	0	0	0	1	6.0	1	1	1	1	0	2	12	0	0	.053
2018 SAN DIEGO 2 4.37 45 0 0 0 0 47.1 50 25 23 3 2 23 55 4 0 .266 Lake Elsinore (A)# 0 0 0.00 1 0 0 0 0 1.0 2 0 0 0 0 1 2 0 0 0 0 0 1 2 0 0 0 0 0	2017	El Paso (AAA)	1	1	2.84	23	0	0	0	13	25.1	22	10	8	1	0	8	31	1	0	.234
Lake Elsinore (A)# 0 0 0.00 1 0 0 0 0 1.0 2 0 0 0 0 1 2 0 0 0 400 San Antonio (AA)# 0 0 1.59 5 0 0 0 0 0 5.2 5 1 1 1 0 1 1 7 0 0 222 El Paso (AAA) 0 0 2.84 6 6 0 0 0 0 2.61 5 2 2 0 0 1 1 10 0 0 202 2019 SAN DIEGO 0 0 7.77 21 0 0 0 0 24.1 34 22 21 6 1 6 20 1 0 .32 El Paso (AAA) 2 1 2.89 13 0 0 0 2 2 18.2 17 6 6 2 2 6 30 0 0 2.55 Columbus (AAA) 0 1 2.53 9 0 0 0 3 10.2 5 3 3 3 1 0 4 17 0 0 .14 CLEVELAND 0 0 2.92 9 0 0 0 0 12.1 4 5 4 1 1 6 13 2 0 .099 2020 CLEVELAND 3 3 3 4.57 23 0 0 0 0 12.1 4 5 4 1 1 6 13 2 0 .099 2020 CLEVELAND 3 3 3 4.57 23 0 0 0 0 0 12.1 4 5 4 1 1 6 6 13 2 0 .099 2020 CLEVELAND 2 0 4.57 38 1 0 0 0 41.1 36 21 21 4 3 20 61 0 0 .266 2021 CLEVELAND 4 0 4.97 27 0 0 0 0 41.1 36 21 21 4 3 20 61 0 0 .288 2022 HOUSTON 4 0 4.97 27 0 0 0 0 25.1 29 15 14 2 3 12 24 0 0 .288 2022 HOUSTON 0 2 3.84 67 0 0 0 0 25.1 29 15 14 2 3 12 24 0 0 .288 2022 HOUSTON 0 2 3.84 67 0 0 0 0 25.1 29 15 14 2 3 12 24 0 0 .288 2022 HOUSTON 0 2 3.84 67 0 0 0 0 25.1 29 15 14 2 3 12 24 0 0 .288 2022 HOUSTON 0 2 3.84 67 0 0 0 0 5 65.2 58 34 28 10 8 24 73 0 0 .238 MINORLEAGUETOTALS 12 8 2.07 118 0 0 0 37 152.0 111 41 35 8 3 37 233 6 0 .201 MINORLEAGUETOTALS 12 9 4.55 276 1 0 0 1 281.0 275 159 142 2 37 23 111 324 8 0 .256 **Rehab Assignment** **WILL CARD SERIES RECORD** Year Team/Opp. W L ERA G GS CG SHO SV IP H R R ER HR HB BB SO WP BK AVG 2020 CLE/NYY 0 0 2.76 2 0 0 0 0 3.0 1 0 0 0 0 0 3 0 0 0 0 0 0 0 0 0 0 0 0		SAN DIEGO	3	2	4.19	46	0	0	0	1	43.0	41	23	20	10	1	14	46	0	0	.248
San Antonio (AA)# 0 0 1.59 5 0 0 0 0 5.2 5 1 1 1 0 0 1 7 0 0 22 ElPaso (AAA) 0 0 2.84 6 0 0 0 2 6.1 5 2 2 0 1 1 1 0 0 0 .20 2019 SAN DIEGO 0 0 7.77 21 0 0 0 0 2 4.1 34 22 21 6 1 6 20 1 0 .32 ElPaso (AAA) 2 1 2.89 13 0 0 0 2 18.2 17 6 6 2 2 6 30 0 0 0 .25 Columbus (AAA) 0 1 2.53 9 0 0 0 3 10.2 5 3 3 1 0 4 17 0 0 1.4 CLEVELAND 0 0 2.92 9 0 0 0 0 0 12.1 4 5 3 4 1 1 6 13 2 0 .09 2020 CLEVELAND 3 3 4.57 23 0 0 0 0 0 21.2 23 14 11 1 4 6 32 1 0 .26 2021 CLEVELAND 2 0 4.57 38 1 0 0 0 21.2 23 14 11 1 4 6 32 1 0 .26 2021 CLEVELAND 2 0 4.57 38 1 0 0 0 0 21.2 23 14 11 1 4 6 32 1 0 .26 2021 CLEVELAND 2 0 4.57 38 1 0 0 0 0 41.1 36 21 21 4 3 20 61 0 0 .23 HOUSTON 4 0 4.97 27 0 0 0 0 25.1 29 15 14 2 3 12 24 0 0 .28 2022 HOUSTON 0 2 3.84 67 0 0 0 0 65.2 58 34 28 10 8 24 73 0 0 .23 MINORLEAGUE TOTALS 12 8 2.07 118 0 0 0 37 152.0 111 41 35 8 3 37 233 6 0 .20 MAJOR LEAGUE TOTALS 12 8 2.07 118 0 0 0 37 152.0 111 41 35 8 3 37 233 6 0 .20 MAJOR LEAGUE TOTALS 12 8 2.07 2 0 0 0 0 3.7 152.0 111 41 35 8 8 3 37 233 6 0 .20 MAJOR LEAGUE TOTALS 12 8 2.07 2 0 0 0 0 3.1 1 1 1 0 0 0 1 1 0 0 1 .10 **WILD CARD SERIES RECORD** Year Team/Opp. W L ERA G GS CG SHO SV IP H R ER HR HB BB SO WP BK AVG 2021 HOU/CWS 0 0 0 2.45 4 0 0 0 0 0 3.2 1 1 1 1 0 0 1 3 0 0 .09 Year Team/Opp. W L ERA G GS CG SHO SV IP H R ER HR HB BB SO WP BK AVG 2021 HOU/BOS 0 0 2.45 4 0 0 0 0 3.2 1 1 1 1 1 0 0 1 3 0 0 .09 Year Team/Opp. W L ERA G G SS CG SHO SV IP H R ER HR HB BB SO WP BK AVG 2021 HOU/BOS 0 0 2.45 4 0 0 0 0 3.2 1 1 1 1 1 0 0 1 3 0 0 .09	2018	SAN DIEGO	0	2	4.37	45	0	0	0	0	47.1	50	25	23	3	2	23	55	4	0	.269
ElPaso (AAA) 0 0 0 2.84 6 0 0 0 0 2 6.1 5 2 2 0 0 1 1 1 10 0 0 2.20 2019 SAN DIEGO 0 0 7.77 21 0 0 0 0 0 24.1 34 22 21 6 1 6 20 1 0 .32 ElPaso (AAA) 2 1 2.89 13 0 0 0 2 18.2 17 6 6 2 2 6 30 0 0 .32 Columbus (AAA) 0 1 2.53 9 0 0 0 0 3 10.2 5 3 3 3 1 0 4 17 0 0 1.14 CLEVELAND 0 0 2.92 9 0 0 0 0 12.1 4 5 4 1 1 6 13 2 0 .09 2020 CLEVELAND 3 3 4.57 23 0 0 0 0 21.2 23 14 11 1 4 6 32 1 0 .26 2021 CLEVELAND 2 0 4.57 38 1 0 0 0 0 41.1 36 21 21 4 3 20 61 0 0 .23 HOUSTON 4 0 4.97 27 0 0 0 0 0 25.1 29 15 14 2 3 12 24 0 0 .23 HOUSTON 4 0 4.97 27 0 0 0 0 0 25.1 29 15 14 2 3 12 24 0 0 .28 MAJORLEAGUETOTALS 12 8 2.07 118 0 0 0 37 152.0 111 41 35 8 3 37 233 6 0 .20 MAJORLEAGUETOTALS 12 8 2.07 118 0 0 0 37 152.0 111 41 35 8 3 37 233 6 0 .20 MAJORLEAGUETOTALS 12 9 4.55 276 1 0 0 1 281.0 275 159 142 37 23 111 324 8 0 .25 WIND CARD SERIES RECORD Year Team/Opp. W L ERA G GS CG SHO SV IP H R ER HR HB BB SO WP BK AVG 2021 HOU/CWS 0 0 0.2.45 4 0 0 0 0 3.2 1 1 1 1 1 0 1 3 0 0 .99 VEAL TEAM OF TEAM		Lake Elsinore (A)#	0	0	0.00	1	0	0	0	0	1.0	2	0	0	0	0	1	2	0	0	.400
2019 SAN DIEGO		San Antonio (AA)#	0	0	1.59	5	0	0	0	0	5.2	5	1	1	1	0	1	7	0	0	.227
El Paso (AAA) 2 1 2.89 13 0 0 0 2 18.2 17 6 6 6 2 2 6 30 0 0 0 2.25 Columbus (AAA) 0 1 2.53 9 0 0 0 0 3 10.2 5 3 3 1 0 4 17 0 0 .14 CLEVELAND 0 0 2.92 9 0 0 0 0 12.1 4 5 4 1 1 6 13 2 0 .09 2020 CLEVELAND 3 3 4.57 23 0 0 0 0 12.1 4 5 4 1 1 1 4 6 32 1 0 .26 2021 CLEVELAND 2 0 4.57 38 1 0 0 0 0 41.1 36 21 21 4 3 20 61 0 0 .23 HOUSTON 4 0 4.97 27 0 0 0 0 0 25.1 29 15 14 2 3 12 24 0 0 .23 HOUSTON 0 2 3.84 67 0 0 0 0 55.2 58 34 28 10 8 24 73 0 0 .28 MINOR LEAGUE TOTALS 12 8 2.07 118 0 0 0 37 152.0 111 41 35 8 3 37 233 6 0 .20 MINOR LEAGUE TOTALS 12 9 4.55 276 1 0 0 0 7 281.0 275 159 142 37 23 111 324 8 0 .25 #Rehab Assignment WILD CARD SERIES RECORD Year Team/Opp. W L ERA G GS CG SHO SV IP H R ER HR HB BB SO WP BK AVG 2021 HOU/CWS 0 0 0 2.45 4 0 0 0 0 3.3 1 1 1 1 1 0 0 1 3 0 0 .10 CHAMPIONSHIP SERIES RECORD Year Team/Opp. W L ERA G GS CG SHO SV IP H R ER HR HB BB SO WP BK AVG 2021 HOU/BOS 0 0 2.45 4 0 0 0 0 3.2 1 1 1 1 1 0 1 3 0 0 0 .09 WORLD SERIES RECORD Year Team/Opp. W L ERA G GS CG SHO SV IP H R ER HR HB BB SO WP BK AVG 2021 HOU/BOS 0 0 2.45 4 0 0 0 0 3.2 1 1 1 1 1 0 0 1 3 0 0 .09 WORLD SERIES RECORD Year Team/Opp. W L ERA G GS CG SHO SV IP H R ER HR HB BB SO WP BK AVG 2021 HOU/BOS 0 0 2.45 4 0 0 0 0 3.2 1 1 1 1 1 0 0 1 3 0 0 0 .09		El Paso (AAA)	0	0	2.84	6	0	0	0	2	6.1	5	2	2	0	1	1	10	0	0	.200
Columbus (AAA) 0 1 2.53 9 0 0 0 3 10.2 5 3 3 3 1 0 4 17 0 0 1.44 CLEVELAND 0 0 2.92 9 0 0 0 0 12.1 4 5 4 1 1 6 13 2 0 .09 2020 CLEVELAND 3 3 4.57 23 0 0 0 0 12.1 2 14 11 1 4 6 33 2 1 0 .26 2021 CLEVELAND 2 0 4.57 38 1 0 0 0 0 41.1 36 21 21 4 3 20 61 0 0 .23 HOUSTON 4 0 4.97 27 0 0 0 0 0 25.1 29 15 14 2 3 12 24 0 0 .23 HOUSTON 0 2 3.84 67 0 0 0 0 0 25.1 29 15 14 2 3 12 24 0 0 .28 MINOR LEAGUETOTALS 12 8 2.07 118 0 0 0 37 152.0 111 41 35 8 3 37 233 6 0 .20 MAJOR LEAGUETOTALS 12 9 4.55 276 1 0 0 1 281.0 275 159 142 37 23 111 324 8 0 .25 #Rehab Assignment WILD CARD SERIES RECORD Year Team/Opp. W L ERA G GS CG SHO SV IP H R ER HR HB BB SO WP BK AVG 2021 HOU/CWS 0 0 0.00 3 0 0 0 3.0 1 0 0 0 0 0 0 0 0 0 0 0 0 0 0 0 0 0 0	2019	SAN DIEGO	0	0	7.77	21	0	0	0	0	24.1	34	22	21	6	1	6	20	1	0	.321
CLEVELAND O O O O O O O O O O O O O		El Paso (AAA)	2	1	2.89	13	0	0	0	2	18.2	17	6	6	2	2	6	30	0	0	.250
2020 CLEVELAND 2 0 4.57 38 1 0 0 0 0 21.2 23 14 11 1 4 6 32 1 0 2.26 2021 CLEVELAND 2 0 4.57 38 1 0 0 0 0 41.1 36 21 21 4 3 20 61 0 0 2.23 HOUSTON 4 0 4.97 27 0 0 0 0 0 55.1 29 15 14 2 3 12 24 0 0 2.33 2022 HOUSTON 0 2 3.84 67 0 0 0 0 55.2 58 34 28 10 8 24 73 0 0 2.23 MINORLEAGUETOTALS 12 8 2.07 118 0 0 0 37 152.0 111 41 35 8 3 37 233 6 0 .20 MINORLEAGUETOTALS 12 9 4.55 276 1 0 0 1 281.0 275 159 142 37 23 111 324 8 0 .25 #Rehab Assignment WILLD CARD SERIES RECORD Year Team/Opp. W L ERA G GS CG SHO SV IP H R ER HR HB BB SO WP BK AVG 2020 CLE/NYY 0 0 2.70 2 0 0 0 0 3.1 1 1 1 1 0 0 1 3 0 0 .10 DIVISION SERIES RECORD Year Team/Opp. W L ERA G GS CG SHO SV IP H R ER HR HB BB SO WP BK AVG 2021 HOU/CWS 0 0 0 0.00 3 0 0 0 3.2 1 1 1 1 1 0 0 1 3 0 0 .09 Year Team/Opp. W L ERA G GS CG SHO SV IP H R ER HR HB BB SO WP BK AVG 2021 HOU/CWS 0 0 0 2.45 4 0 0 0 0 3 3.2 1 1 1 1 0 0 1 3 0 0 0 .09 WORLD SERIES RECORD Year Team/Opp. W L ERA G GS CG SHO SV IP H R ER HR HB BB SO WP BK AVG 2021 HOU/BOS 0 0 2.45 4 0 0 0 0 3 3.2 1 1 1 1 1 0 1 3 0 0 0 .09 WORLD SERIES RECORD Year Team/Opp. W L ERA G GS CG SHO SV IP H R R ER HR HB BB SO WP BK AVG 2021 HOU/BOS 0 0 2.45 4 0 0 0 0 3 3.2 1 1 1 1 1 0 1 3 0 0 0 .09		Columbus (AAA)	0	1	2.53	9	0	0	0	3	10.2	5	3	3	1	0	4	17	0	0	.143
2021 CLEVELAND 2 0 4.57 38 1 0 0 0 41.1 36 21 21 4 3 20 61 0 0 .23: MOUSTON 4 0 4.97 27 0 0 0 0 0 25.1 29 15 14 2 3 12 24 0 0 .28: MINOR LEAGUE TOTALS 12 8 2.07 118 0 0 0 37 152.0 111 41 35 8 3 37 233 6 0 .20: MAJOR LEAGUE TOTALS 12 9 4.55 276 1 0 0 1 281.0 275 159 142 37 23 111 324 8 0 .25: #Rehab Assignment WILD CARD SERIES RECORD Year Team/Opp. W L ERA G GS CG SHO SV IP H R ER HR HB BB SO WP BK AVG 2021 HOU/CWS 0 0 0.00 3 0 0 0 3.0 1 0 0 0 0 3 0 0 0 0 0 0 0 0 0 0 0 0 0		CLEVELAND	0	0	2.92	9	0	0	0	0	12.1	4	5	4	1	1	6	13	2	0	.098
HOUSTON 4 0 4.97 27 0 0 0 0 25.1 29 15 14 2 3 12 24 0 0 2.88 2022 HOUSTON 0 2 3.84 67 0 0 0 0 65.2 58 34 28 10 8 24 73 0 0 .23 MAJORILEAGUETOTALS 12 8 2.07 118 0 0 0 37 152.0 111 41 35 8 3 37 233 6 0 .23 MAJORILEAGUETOTALS 12 9 4.55 276 1 0 0 1 281.0 275 159 142 37 23 111 324 8 0 .25 #Rehab Assignment WILD CARD SERIES RECORD Year Team/Opp. W L ERA G GS CG SHO SV IP H R ER HR HB BB SO WP BK AVG 2020 CLE/NYY 0 0 0 2.70 2 0 0 0 0 3.1 1 1 1 1 0 0 1 1 0 1 .10 DIVISION SERIES RECORD Year Team/Opp. W L ERA G GS CG SHO SV IP H R ER HR HB BB SO WP BK AVG 2021 HOU/CWS 0 0 0.00 3 0 0 0 3.0 1 0 0 0 0 0 3 0 0 0 0 0 0 0 0 0 0 0 0	2020	CLEVELAND	3	3	4.57	23	0	0	0	0	21.2	23	14	11	1	4	6	32	1	0	.267
2022 HOUSTON 0 2 3.84 67 0 0 0 0 65.2 58 34 28 10 8 24 73 0 0 233 MINORLEAGUETOTALS 12 8 2.07 118 0 0 0 37 152.0 111 41 35 8 3 37 233 6 0 .201 MINORLEAGUETOTALS 12 9 4.55 276 1 0 0 1 281.0 275 159 142 37 23 111 324 8 0 .256 MRICHARD SERIES RECORD Year Team/Opp. W L ERA G GS CG SHO SV IP H R ER HR HB BB SO WP BK AVG 2021 HOU/CWS 0 0 0.00 3 0 0 0 0 3.0 1 0 0 0 0 0 0 0 0 0 0 0 0 0 0 0 0 0 0	2021	CLEVELAND	2	0	4.57	38	1	0	0	0	41.1	36	21	21	4	3	20	61	0	0	.237
MINOR LEAGUE TOTALS 12		HOUSTON	4	0	4.97	27	0	0	0	0	25.1	29	15	14	2	3	12	24	0	0	.284
MAJOR LEAGUE TOTALS 12	2022	HOUSTON	0	2	3.84	67	0	0	0	0	65.2	58	34	28	10	8	24	73	0	0	.237
#Rehab Assignment Year Team/Opp.	MINO	R LEAGUE TOTALS	12	8	2.07	118	0	0	0	37	152.0	111	41	35	8	3	37	233	6	0	.200
WILD CARD SERIES RECORD W L ERA G GS CG SHO SV P H R ER HR HB BB SO WP BK AVG 2020 CLE/NYY	MAJO	R LEAGUE TOTALS	12	9	4.55	276	1	0	0	1	281.0	275	159	142	37	23	111	324	8	0	.254
Year Team/Opp. W L ERA G GS CG SHO SV IP H R ER HR HB BB SO WP BK AVG	#Reha	b Assignment																			
2020 CLE/NYY 0 0 2.70 2 0 0 0 0 3.1 1 1 1 0 0 1 1 0 1 .100 Year Team/Opp. W L ERA G GS CG SHO SV IP H R ER HR HB BB SO WP BK AVG 2021 HOU/CWS 0 0 0 0.00 3 0 0 0 0 3.0 1 0 0 0 0 0 3 0 0 .100 CHAMPIONSHIP SERIES RECORD CHAMPIONSHIP SERIES RECORD STORY IP H R ER HR HB BB SO WP BK AVG 2021 HOU/BOS 0 0 2.45 4 0 0 0 0 0 3.2 1 1 1 1 1 0 1 3 0 0 0.099 WORLD SERIES RECORD WORLD SERIE		,					v	/II D (ARD	EDIE											
Norlog N	Year	Team/Opp.	147							PERIE	S RECOR	D									
Year Team/Opp. W L ERA G GS CG SHO SV IP H R ER HR HB BB SO WP BK AVC CHAMPIONSHIP SERIES RECORD Year Team/Opp. W L ERA G GS CG SHO SV IP H R ER HR HB BB SO WP BK AVC 2021 HOU/BOS 0 0 2.45 4 0 0 0 3.2 1 1 1 0 1 3 0 0 0.99 Year Team/Opp. W L ERA G GS CG SHO SV IP H R ER HR HB BB SO WP BK AVC			vv	L	ERA	G	-					_	R	ER	HR	НВ	ВВ	so	WP	вк	AVG
Year Team/Opp. W L ERA G GS CG SHO SV IP H R ER HR HB BB SO WP BK AVC CHAMPIONSHIP SERIES RECORD Year Team/Opp. W L ERA G GS CG SHO SV IP H R ER HR HB BB SO WP BK AVC 2021 HOU/BOS 0 0 2.45 4 0 0 0 3.2 1 1 1 0 1 3 0 0 0.99 Year Team/Opp. W L ERA G GS CG SHO SV IP H R ER HR HB BB SO WP BK AVC		CLE/NYY		L			GS	CG	SHO	SV	IP	Н									.100
Year Team/Opp. W L ERA G GS CG SHO SV IP H R ER HR HB BB SO WP BK AVC CHAMPIONSHIP SERIES RECORD Year Team/Opp. W L ERA G GS CG SHO SV IP H R ER HR HB BB SO WP BK AVC 2021 HOU/BOS 0 0 2.45 4 0 0 0 3.2 1 1 1 0 1 3 0 0 0.99 Year Team/Opp. W L ERA G GS CG SHO SV IP H R ER HR HB BB SO WP BK AVC		CLE/NYY		0			GS	CG	SHO	SV	IP	Н									
2021 HOU/CWS 0 0 0.00 3 0 0 0 0 3.0 1 0 0 0 0 0 3 0 0.100 CHAMPIONSHIP SERIES RECORD Year Team/Opp. W L ERA G GS CG SHO SV IP H R ER HR HB BB SO WP BK AVG 2021 HOU/BOS 0 0 2.45 4 0 0 0 0 3.2 1 1 1 1 0 1 3 0 0 .09 WORLD SERIES RECORD Year Team/Opp. W L ERA G GS CG SHO SV IP H R ER HR HB BB SO WP BK AVG		CLE/NYY		0			GS	CG	SHO 0	SV	IP 3.1	H									
CHAMPIONSHIP SERIES RECORD Year Team/Opp. W L ERA G GS CG SHO SV IP H R ER HR HB BB SO WP BK AVC 2021 HOU/BOS 0 0 2.45 4 0 0 0 3.2 1 1 1 0 1 3 0 0 0.99 WORLD SERIES RECORD Year Team/Opp. W L ERA G GS CG SHO SV IP H R ER HR HB BB SO WP BK AVC	2020		0		2.70	2	GS	CG 0 DIVIS	SHO 0 ION SE	SV 0	3.1	1 1	1	1	0	0	1	1	0	1	.100
Year Team/Opp. W L ERA G GS CG SHO SV IP H R ER HR HB BB SO WP BK AVC 2021 HOU/BOS 0 0 2.45 4 0 0 0 3.2 1 1 1 1 0 1 3 0 0 0.99 WORLD SERIES RECORD Year Team/Opp. W L ERA G GS CG SHO SV IP H R ER HR HB BB SO WP BK AVC	2020 Year	Team/Opp.	0 W	L	2.70 ERA	2 G	GS 0 GS	O O DIVIS CG	SHO 0 ION SI SHO	SV 0 RIES SV	3.1 RECORE	1 1	1 R	1 ER	0 HR	0 HB	1 BB	1 SO	0 WP	1 BK	.100
Year Team/Opp. W L ERA G GS CG SHO SV IP H R ER HR HB BB SO WP BK AVC 2021 HOU/BOS 0 0 2.45 4 0 0 0 3.2 1 1 1 1 0 1 3 0 0 0.99 WORLD SERIES RECORD Year Team/Opp. W L ERA G GS CG SHO SV IP H R ER HR HB BB SO WP BK AVC	2020 Year	Team/Opp.	0 W	L	2.70 ERA	2 G	GS 0 GS	O O DIVIS CG	SHO 0 ION SI SHO	SV 0 RIES SV	3.1 RECORE	1 1	1 R	1 ER	0 HR	0 HB	1 BB	1 SO	0 WP	1 BK	.100
2021 HOU/BOS 0 0 2.45 4 0 0 0 0 3.2 1 1 1 1 0 1 3 0 0 .09 WORLD SERIES RECORD Year Team/Opp. W L ERA G GS CG SHO SV IP H R ER HR HB BB SO WP BK AVG	2020 Year	Team/Opp.	0 W	L	2.70 ERA	2 G	GS 0 GS 0	ODIVIS CG 0	SHO 0 ION SE SHO 0	O ERIES SV	3.1 RECORE IP 3.0	1 1 1	1 R	1 ER	0 HR	0 HB	1 BB	1 SO	0 WP	1 BK	.100
WORLD SERIES RECORD Year Team/Opp. W L ERA G GS CG SHO SV IP H R ER HR HB BB SO WP BK AVO	2020 <u>Year</u> 2021	Team/Opp. HOU/CWS	0 W 0	L	2.70 ERA 0.00	2 G 3	GS 0 GS 0 CH/	ODIVIS CG 0	SHO 0 ION SE SHO 0	SV 0 ERIES SV 0	RECORD IP 3.0	1 1 DRD	1 R 0	1 ER 0	0 HR 0	0 HB 0	1 BB 0	50 3	0 WP 0	1 BK 0	.100 AVG .100
Year Team/Opp. W L ERA G GS CG SHO SV IP H R ER HR HB BB SO WP BK AVG	2020 <u>Year</u> 2021 <u>Year</u>	Team/Opp. HOU/CWS Team/Opp.	0 W 0	0 L	2.70 ERA 0.00	2 G 3	GS 0 GS 0 CH/ GS	CG O DIVIS CG O AMPIC CG	SHO 0 ION SE SHO 0 ONSHI	SV 0 ERIES SV 0 P SER	RECORE IP 3.0 RIES RECORD IP	H 1 1 1 1 1 1 1 1 1 1 1 1 1 1 1 1 1 1 1	1 R 0	1 ER 0	0 HR 0 HR	0 HB 0	1 BB 0	50 3	0 WP 0	1 BK 0	.100 AVG .100
Year Team/Opp. W L ERA G GS CG SHO SV IP H R ER HR HB BB SO WP BK AVG	2020 <u>Year</u> 2021 <u>Year</u>	Team/Opp. HOU/CWS Team/Opp.	0 W 0	0 L	2.70 ERA 0.00	2 G 3	GS 0 GS 0 CH/ GS	CG O DIVIS CG O AMPIC CG	SHO 0 ION SE SHO 0 ONSHI	SV 0 ERIES SV 0 P SER	RECORE IP 3.0 RIES RECORD IP	H 1 1 1 1 1 1 1 1 1 1 1 1 1 1 1 1 1 1 1	1 R 0	1 ER 0	0 HR 0 HR	0 HB 0	1 BB 0	50 3	0 WP 0	1 BK 0	.100 AVG .100
	2020 <u>Year</u> 2021 <u>Year</u>	Team/Opp. HOU/CWS Team/Opp.	0 W 0	0 L	2.70 ERA 0.00	2 G 3	GS 0 GS 0 CH/ GS	CG O DIVIS CG O AMPIC CG	SHO 0 ION SE SHO 0 ONSHII SHO 0	SV 0 ERIES SV 0 P SER SV	3.1 RECORD IP 3.0 RIES RECORD IP 3.0	H 1 1 1 1 1 1 1 1 1 1 1 1 1 1 1 1 1 1 1	1 R 0	1 ER 0	0 HR 0 HR	0 HB 0	1 BB 0	50 3	0 WP 0	1 BK 0	.100 AVG .100
	2020 Year 2021 Year 2021	Team/Opp. HOU/CWS Team/Opp. HOU/BOS	0 W 0	L 0	2.70 ERA 0.00 ERA 2.45	2 G 3	GS 0 CH/GS 0	CG O DIVIS CG O AMPIG CG O	SHO 0 ION SE SHO 0 ONSHIESHO 0	SV 0 ERIES SV 0 P SER SV 0	RECORD IP 3.0 RIES RECO IP 3.2 RECORD	1 1 DRD H 1	1 R 0	1 ER 0 ER 1	0 HR 0 HR	0 HB 0 HB	1 BB 0 BB	3 SO 3	0 WP 0 WP	1 BK 0 BK	.100 AVG .100 AVG
2021 HOU/ATL 0 0 0.00 5 0 0 0 0 5.2 7 0 0 0 0 2 8 0 0 .29	2020 Year 2021 Year 2021 Year	Team/Opp. HOU/CWS Team/Opp. HOU/BOS Team/Opp.	0 w 0 w 0	L 0 L	2.70 ERA 0.00 ERA 2.45	2 G 3 G 4	GS 0 CH/GS 0	CG O DIVIS CG O AMPIG CG WOF CG	SHO 0 ION SE SHO 0 ONSHIE SHO 0	SV 0 ERIES SV 0 P SER SV 0	IP 3.1 RECORE IP 3.0 RIES RECO IP 3.2 RECORD IP	1 1 DRD H 1 1	1 R 0 R 1 R	1 ER 0 ER 1 ER	0 HR 0 HR 1	0 HB 0 HB	1 BB 0 BB	50 3 50 3	0 WP 0 WP	1 BK 0 BK 0	.100 AVG .100 AVG .091

MATON CAREER TRANSACTIONS

- Selected by San Diego in the 20th round of the 2015 draft.
- On Injured List, May 13-June 21, 2018 (right lat strain).
- Acquired by Cleveland from San Diego in exchange for international bonus pool money on July 12, 2019.
- Acquired by Houston from Cleveland along with minor league C Yanier Diaz in exchange for OF Myles Straw on July 30, 2021.

MATON	IGAME	HIGHS
	UNIVIL	

7 Sept. 22, 2020-Oct. 2, 2021
4 Sept. 13, 2017-July 31, 2018
6 June 9, 2021 at St. Louis
1.1 May 4, 2021 at Kansas City
3.0 (2x) last, July 1, 2019 vs. San Francisco
none



CHAS McCORMICK

Born: 4/19/1995 in West Chester, PA Opening Day Age: 27

Contract Status: Signed through 2023

Acquired: Selected in the 21st round of the June 2017 draft.

Resides: Providence RI ML Service: 2.000

CAREER HIGHLIGHTS

- Versatile outfielder has played two full seasons in the Majors, appearing in 227 games for the Astros, hitting .250 (161x643) with 24 doubles, 28 homers, 94 RBI and a .751 OPS...had nearly identical 2021 and 2022 seasons, recording 47 runs, 12 doubles, 14 homers and four stolen bases in both campaigns.
- Has been part of a POSTSEASON run in all six of his seasons in the Astros system, three in the minors and in three consecutive at the Major League level...has played in 21 career Major League postseason games, hitting .242 (15x62) in those contests.
- Started 12 of the Astros 13 postseason games in 2023 and popped a couple homers in the Astros ALCS sweep of the Yankees...had his career highlight in Game 5 of the World Series, making a huge jumping catch against the wall in the 9th inning to to rob C J.T. Realmuto of extra-bases in the Astros 3-2 win.
- Hit .261 (6x23) with a two RBI in nine games in the 2021 postseason...was added to the Astros 40-man prior to the 2020 postseason and was active for both the Wild Card Series and ALDS, but did not make an appearance in a game.
- Has played in the postseason in all three of his minor league seasons (2017-19), posting a combined .341 (30x88) average with five homers, 15 RBI and a .984 OPS (.427 OBP/.557 SLG) in 22 games.
- Has six years as a professional (2017-22), including a full 2020 season at the Astros Alternate Training Site...has posted a .278 (271x976) career batting average in his minor league career with 144 RBI and 41 stolen bases in 283 games.

2022 SEASON:

- Finished his second MLB season hitting .245 (88x359) with 12 doubles, two triples, 14 homers, 44 RBI, four steals and a .738 OPS (.332 OBP. / .407
- On the year, he made 54 starts in center, 32 in left, 12 in right and one at DH.
- Vs. LHP this year: .340 (35x103), five HR, 14 RBI .563 SLG, .972 OPS.
- Made his second career **OPENING DAY** roster (2021-22).
- On Apri 27, recorded his first career leadoff home run off TEX RHP Glenn Otto.

NOTES

- Grew up in West Chester, PA, as a fan of the Phillies and as a fan of their lead broadcaster Harry Kalas, the father of Astros television broadcaster Todd Kalas...is the youngest of four brothers in his family, including his identical twin brother Jason, who was born nine minutes before Chas.
- Attended West Chester Henderson High School (PA) and became the first player in school history to score 1.000 career points in basketball and record 100 career hits in hasehall
- Went on to attend Division II Millersville, where he had an outstanding four-year career...was named the 2017 PSAC Eastern Division Athlete of the Year...helped the Marauders to a NCAA Division II Championship runnerup finish in 2016...finished his career at Millersville with a .373 average and a .441 OBP...owns the program and conference record with 306 career hits...is the only Marauder in program history to be a four-time All-PSAC East selection and one of only four to be a three-time first team selection...was a three-time All-Atlantic Region pick...finished career as Millersville's all-time record holder in hits, runs and RBI,
- Drafted by the Astros out of Millersville in the 21st round of the June 2017 draft...signed by Astros scout
- Is an oddity in baseball, as a position player who bats exclusively right-handed and throws left-handed... was one of only four Major Leaguers to hold that distinction in 2022, including teammate Jake Meyers... the two are the first pair of teammates to bat right and throw left since Rickey Henderson and Brian Lesher played together for Seattle in 2000...Henderson is by far the most accomplished player to do so in MLB history, while Jason Lane holds that distinction in Astros history...Lane, McCormick, Meyers and Carl Warwick are the only four players in club history that fit into this exclusive category.
- Added to the club's 40-man roster on Sept. 29, 2020 in advance of the 2020 Postseason...was active on the club's 2020 Wild Card and ALDS rosters, but did not make his MLB debut until the 2021 season.
- The 2023 season is his fourth at Major League Spring Training and his third on the 40-man roster.
- Was optioned to Triple A on June 26 and recalled two days later...still earned a full year of service.

- In the POSTSEASON, he batted .231 (9x39) with two home runs, three RBI and five walks...he started 12 of the Astros 13 postseason games.
- Hit two go-ahead home runs in the ALCS vs. NYY...
 homered in Game 1 off RHP Clarke Schmidt and
 again in Game 3 off RHP Gerrit Cole.
- Had his career highlight in Game 5 of the World Series, making a huge jumping catch against the wall in the 9th inning to to rob C J.T. Realmuto of extra-bases in the Astros 3-2 win.

2021 SEASON:

- Finished his first Major League season, batting .257
 (14x50) with 12 doubles, 47 runs, four stolen bases
 and a .766 OPS (.447 SLG./.319 OBP) in 108 games.
- Made his first career OPENING DAY roster, but didn't start on Opening Day at OAK...entered the game as a defensive replacement...picked up his first Major League hit on April 3 at OAK, an RBI double off LHP Reymin Guduan...hit his first MLB homer the following day, on April 4 at OAK, a threerun shot off RHP Yusmeiro Petit.
- Hit two homers and drove in three RBI on June 16 vs. TEX in what was his 40th career game...became the 12th Astros player to record a multi-homer game within their first 40 career MLB games.
- Among AL rookies, ranked sixth in OPS (.766), seventh in RBI, eighth in SLG (.447) and tied for ninh in HR (min. 250 PA).
- Appeared in nine games during the POSTSEASON, batted .261 (6x23) with two RBI and three walks... made six starts in center field in the postseason.

2020 SEASON:

- Was a non-roster invite to Spring Training and played in 17 games for the Astros, hitting .115 (3x26) with two homers and five RBI.
- Also invited to Summer Camp and later assigned to the club's Alternate Training site for the entire 2020 season...made several Major League road trips as a member of the Taxi Squad.
- Added to the Astros 40-man roster prior to the Postseason...was active for both the Wild Card Series and ALDS, but did not make an appearance.
- Played for Escogido in the Dominican Winter League, hitting .269 (7x26) with three doubles, one RBI and one stolen base in seven games.

MINOR LEAGUE CAREER:

- In 2019, appeared in 110 games between Corpus Christi and Round Rock, batting .269 (99x368) with 14 homers, 66 RBI, and 16 stolen bases...in postseason action, led the Express to the Pacific Coast League finals by slashing .303/.410/.485 with two homers in eight games...also hit a walk-off home run in the semifinals.
- Batted .273 (118x432) with 55 RBI, 23 doubles and 19 stolen bases in career-high 120 games between Buies Creek (51g) and Corpus Christi (69g) in 2018... hit .350 with three home runs in five playoff games for the Hooks
- In 2017, played in 39 games between Greenville (8g), Buies Creek (4g) and Quad Cities (39g), where he batted .298 (50x168)...played for Quad Cities in their postseason and slashed .371/465/.457 with six RBI in nine playoff games, leading his team to a Midwest League title.

					C	HAS	KA	NE I	MCC	ORI	MICI	(
Year	Team	AVG	G	AB	R	Н	2B	3B	HR	RBI	BB	SO	SB	CS	OBP	SLG	SF	SH	НВ	Е
2017	Greenville (R)	.500	8	90	7	15	3	0	0	4	4	2	4	1	.559	.600	0	0	0	0
	Buies Creek (A)	.188	4	16	0	3	0	0	0	0	0	2	1	0	.235	.188	0	0	1	0
	Quad Cities (A)	.262	39	122	21	32	6	1	2	18	11	16	1	3	.319	.377	2	1	0	0
2018	Buies Creek (A)	.264	51	182	26	48	13	3	2	27	19	34	7	0	.332	.401	5	1	2	1
	Corpus Christi (AA)	.280	69	250	33	70	10	1	2	28	24	32	12	4	.344	.352	5	0	3	0
2019	Corpus Christi (AA)	.277	53	177	26	49	3	3	4	22	39	28	9	3	.426	.395	0	0	7	0
	Round Rock (AAA)	.262	57	191	39	50	3	3	10	44	28	34	7	1	.347	.466	6	0	0	0
2020				-	-Did n	ot play	; Cano	ellatio	n of n	ninor l	eague	seasor	า							
2021	HOUSTON	.257	108	284	47	73	12	0	14	50	25	104	4	2	.319	.447	7	0	4	1
	Sugar Land (AAA)#	.500	2	8	3	4	1	0	0	1	1	2	0	0	.556	.625	0	0	0	0
2022	HOUSTON	.245	119	359	47	88	12	2	14	44	46	106	4	3	.332	.407	1	0	1	1
MINO	R LEAGUE TOTALS	.278	283	976	155	271	39	11	20	144	126	150	41	12	.362	.402	18	2	13	1
	OR LEAGUE TOTALS ab Assignment	.250	227	643	94	161	24	2	28	94	71	210	8	5	.326	.425	8	0	5	2

MCCORMICK IN THE POSTSEASON

						DI	VISIO	N SER	IES RE	CORD										
Year	Team/Opp.	AVG	G	AB	R	н	2B	3B	HR	RBI	BB	SO	SB	CS	OBP	SLG	SF	SH	HB	E
2021	HOU/CWS	.400	2	5	2	2	0	0	0	1	2	1	0	0	.500	.400	1	0	0	0
2022	HOU/SEA	.286	2	7	1	2	0	0	0	0	0	2	0	0	.375	.286	0	1	1	0
TOTAL	LS	.333	4	12	3	4	0	0	0	1	2	3	0	0	.438	.333	1	1	1	0
						CHAM	PION	SHIPS	FRIF	RECO	RD									
Year	Team/Opp.	AVG	G	AB	R	Н	2B	3B	HR	RBI	ВВ	so	SB	CS	OBP	SLG	SF	SH	НВ	E
2021	HOU/BOS	.286	5	14	1	4	0	0	0	0	1	6	0	0	.333	.286	0	0	0	0
2022	HOU/NYY	.231	4	13	3	3	0	0	2	3	2	3	0	0	.333	.692	0	0	0	0
TOTAL	LS	.259	9	27	4	7	0	0	2	3	3	9	0	0	.333	.481	0	0	0	0
							ORLD													
Year	Team/Opp.	AVG	G	AB	R	<u>H</u>	2B	3B	HR	RBI	BB	SO	SB	CS	OBP	SLG	SF	SH	HB	_ <u>E</u>
2021	HOU/ATL	.000	2	4	0	0	0	0	0	1	0	3	0	0	.000	.000	0	0	0	0
2022	HOU/PHI	.211	6	19	1	4	0	0	0	0	3	10	0	0	.318	.211	0	0	0	0
TOTAL	LS	.174	8	23	1	4	0	0	0	1	3	13	0	0	.269	.174	0	0	0	0

MCCORMICK CAREER TRANSACTIONS

- Selected by Houston in the 21st round of the June 2017 draft.
- On Injured List, Aug. 24-Sept. 3, 2021 (sore left hand).

⊕ HOUSTON *ASTROS < GOLDEN

MCCORMICK GAME HIGHS

Hits:	3 (7x) last, Oct. 5, 2022 vs. Philadelphia
Home Runs:	2 June 16, 2021 vs. Texas
RBI:	5 Aug. 18, 2022 at Chicago (AL)
Stolen Bases:	
Longest Hitting Streak:	8 Aug. 13-Sept. 3, 2021
Career Grand Slams:	none

	LEAD	OFF H	R		PINC	1-HIT I	HR	WAL	K-OFF I	HR
No.	Date	Opp.	Pitcher	No.	Date	Opp.	Pitcher	No. Date	Opp.	Pitcher
1	4/27/22	at TEX	Otto	1	6/13/21	at MIN	Shoemaker	none		

		MCC	ORMICK (CAREER F	IELDING			
YEAR	POSITION	PCT.	G	PO	Α	E	TC	DP
2022	Outfield	.995	117	187	3	1	191	0
TOTALS	Outfield	.994	218	353	5	2	360	1

A S RHP

/R 6'1 20

Born: 10/2/93 in Tampa, FL

Opening Day Age: 29

Contract Status: Signed through 2026

Acquired: Selected in the supplemental first round (41st overall) of the June 2012 draft.

Resides: Houston, TX ML Service: 7.140

CAREER HIGHLIGHTS

- The 2017 ALL-STAR has made 130 appearances (127 starts) in his career, posting a 49-32 record with a 3.48 ERA (278ER/718.2IP) and 800 strikeouts across seven Major League seasons with Houston (2015-18, 2020-22).
- Has averaged 94.1 mph on his fastball in his career, using the pitch 40.1% of the time...in his career, has relied heavily on his breaking balls, throwing 38.2% curveballs and 7.3% sliders...has only added his slider to his repertoire over the last two seasons, a pitch he threw 26.1% of the time in 2022...was very balanced last season, as he used, throwing his curveballs, sliders, and fastballs evenly, while also mixing in changeups and cutters.
- Has become one of the game's elite groundball pitchers as his 55.7% ground ball percentage ranks third in the AL since his debut 2015 season (min. 700IP)...trails only LHP Dallas Keuchel (58.2%) and RHP Marcus Stroman (57.8%) in that category.
- Ranks third all-time in career ERA at Minute Maid Park with a 2.67 mark (min. 300 IP)...trails only Justin Verlander (2.41) and Roger Clemens (2.55) in that category...also in venue history, ranks fourth in starts (65), fourth in innings (387.2), fifth in strikeouts (434) and seventh in wins (28).
- Has gone 2-3 with one save and a 3.47 ERA (28ER/72.2IP) in 19 games (12 starts) in the POSTSEASON...recorded his first career save in Game 7 of the 2017 ALCS vs. NYY after throwing 4.0 shutout innings...became the first pitcher in MLB history to strike out six-plus batters in a postseason save...threw 24 straight curveballs to end the game.
- In 2021, named the Astros Pitcher of the Year by the Houston Chapter of the BBWAA after having his best season as a pro, reaching career highs in wins (13), starts (28), innings (162.1) and strikeouts (185), while also posting the best ERA (3.16) and opponent batting average (.205) of his career... among qualifying AL pitchers, he finished his season ranking first in opponent batting average (.205), first in opponent OPS (.628) and second in ERA (3.16).
- In 2017, the 23-year-old became the secondyoungest pitcher in club history to make an All-Star team, behind RHP Larry Dierker, who was 22 when he made the 1969 All-Star Team...received 2017 AL May Pitcher of the Month honors after going 4-0 with an AL-best 0.99 ERA in six starts in the month.

NOTES

- Graduated from Jesuit HS in Tampa, Fla., in 2012...
 during his senior season, was named the Gatorade
 National Baseball Player of the Year after going 13-0
 with a 0.18 ERA and 140 strikeouts in 77.0 innings...
 was named an All-American by ESPNHS, Baseball
 America, Rawlings, Perfect Game, MaxPreps and
 Louisville Slugger during his senior year...was
 named the 2011 Jackie Robinson Award winner as the
 country's top rising senior.
- Selected by Houston with the 41st overall pick in the supplemental first round of the 2012 draft...the Astros acquired this pick for the free agent loss of Clint Barmes...signed by scout John Martin.
- Is the son of former Major League pitcher Lance McCullers Sr., who pitched seven seasons in the Major Leagues with the Padres (1985-88), Yankees (1989-90), Tigers (1990) and Rangers (1992)...Lance and his father were both selected with the 41st overall pick in their respective draft classes.
- Is a mixed martial arts enthusiast...in 2020 and 2021, Lance and former teammate Carlos Correa co-hosted their own combat sports podcast titled The Walkoot, which is available to stream on apple podcasts...they recorded 42 episodes, which have an average rating of 4.5 out of 5.0 on apple podcasts.
- IN THE COMMUNITY: Lance and his wife Kara share a passion for pet rescue and animal advocacy...together they established The Lance McCullers Jr. Foundation, an NPO that invests, brings awareness and creates programs aimed to advocate for stray and homeless animals across the country...organizations they support include the Houston SPCA, Houston Humane Society and Houston Pets Alivel...additionally, Lance and Kara have been active with Project FRONTLINE, which feeds healthcare workers via local restaurants.
- Was a finalist for the 2016 Marvin Miller Man of the Year Award as the AL West's representative.
- Selected to the Major League roster on May 15, 2015... signed to a five-year contract extension with the Astros on March 26, 2021...the contract began in 2022 and runs through the 2026 season.
- As a rookie in 2015, finished among the top 10 Astros rookies all-time in strikeouts per 9.0 (2nd, 9.24), opponent batting average (4th, .226), ERA (7th, 3.22) and strikeouts (7th, 129).











PARK

 Tabbed by BA as the game's No. 77 prospect in 2014 and No. 50 prospect in 2013...ranked by the publication as the Astros No. 11 prospect in 2015, No. 5 prospect in 2014 and No. 4 prospect in 2013.

GOLDE

 Was a Midseason All-Star in 2013 (Class A Midwest League) and 2015 (Double A Texas League).

2022 SEASON:

○ HOUSTON * ASTROS

- Seven-year veteran and the emotional leader of the Astros pitching staff was limited to just eight starts this season due to injury...was great in his limited play, posting a 2.27 ERA (12ER/47.2IP) with 50 strikeouts and a .215 opponent average...made five quality starts, with two being scoreless appearances.
- Missed the Astros first 119 games due to a right flexor tendon strain that he suffered while pitching in Game 4 of the 2021 ALDS vs. CWS...would also miss the 2021 ALCS and 2021 World Series...made his 2022 debut on Aug. 13.
- Allowed two-or-fewer runs in seven of his eight starts...despite missing the first half of the season, returned as a workhorse, tossing 6.0+ innings in each of his last four starts.

- Posted a 1.50 ERA (5ER/30IP) in five home starts.
- Made four minor league rehab appearances on way back from injury...during those, which he treated as Spring Training games, he recorded a 6.75 ERA (10ER/13.1IP) with 17 strikeouts.
- Signed a long-term contract with the Astros on March 26, 2022...the five-year deal will keep him in an Astros uniform through the 2026 season.
- Pitched in three POSTSEASON games, leading Astros to a 2-1 record in those contests...struck out 18 batters in 15.2IP...threw a dominant 6.0 scoreless innings in G3 of ALDS at SEA, while only allowing two hits and striking out seven in a quality start.

2021 SEASON:

- Had his best season as a pro, reaching career highs in wins (13), starts (28), innings (162.1) and strikeouts (185), while also posting the best ERA (3.16) and opponent batting average (.205) of his career.
- Among qualifying AL pitchers, he finished his season ranking first in opponent batting average (.205), first in opponent OPS (.628) and second in ERA (3.16)...he also posted the lowest home runs per 9.0 (0.72) ratio and the highest ground ball perc. (56.9) in the AL.
- Allowed just 13 homers in his 162.1 innings this season for the lowest HR/9IP ratio (0.72) in the AL.
- Held right-handed hitters to a .188 (59x313) average and lefties to a .223 (63x283) mark.
- Showcased a new slider this season, throwing it 23.9% of the time...threw the pitch on 710 occasions, with opponents going 24x158 (.152) when they put it in play...still relied heavily on his famous curveball (25%) and his hard fastball (34%), while mixing in changeups (13.8%) and cutters (3.3%).

- Made the Astros OPENING DAY roster for the fourth time in his career and started the club's third game.
- Following the season, named the Astros Pitcher of the Year by the Houston Chapter of the BBWAA.
- Combined to go 1-0 with a 0.84 ERA (1ER/10.2IP) in two starts in the POSTSEASON, both coming in the ALDS...started Game 1 vs. CWS (0ER/6.2IP) and became the 11th pitcher in franchise history to toss at least 6.2 IP shutout innings in the postseason, and the first since Gerrit Cole (7IP) in Game 3 of the 2019 ALCS vs. NYY...returned on full rest to start Game 4 at CWS (1ER/4.IIP), tossing 4.1 innings before leaving with a flexor pronator strain, which kept him out the remainder of the postseason.
- Despite the season-ending injury, is expected to be fully healthy entering the 2022 season.

2020 SEASON:

- Made a successful return from Tommy John surgery, posting a 3.93 ERA in 11 starts for the Astros.
- Was excellent at home, going 3-0 with a 1.42 ERA (5ER/31.2IP) in five starts at Minute Maid Park.
- Was a groundball machine in his 11 starts...among MLB pitchers with at least 40.0 innings, owned the second-highest groundball rate (61.1%).
- Led all American League pitchers in putouts (11) and total chances (18) while fielding his position.
- Threw his curveball at a career-low rate (37.6%)... threw his changeup at a career-high rate (18.4%).
- Made the Astros OPENING DAY roster for the third time in his career.
- Started the second game of the season on July 25 vs. SEA, and led Houston to a 7-2 win after tossing 6.0 innings of two-run ball...was his first regular season start in the Majors since Aug. 4, 2018 at LAD.

- Posted a 2-2 record and a 2.18 ERA (10ER/41.1IP) with 13 walks, 26 hits allowed (.182 avg.), a 0.94 WHIP and 45 strikeouts over his final eight starts.
- Struck out a season-high nine batters over just 4.0 scoreless innings in his final start of the season on Sept. 26 at TEX.
- Was on the Astros active roster throughout the entire POSTSEASON...made one start in the ALDS (Game 1) and two starts in the ALCS (Games 1 and 7)...went 0-2 with a 4.91 ERA (8ER/14.2IP), two walks and 23 strikeouts during his three postseason starts.
- ALCS VS. TB: Had a dominant performance in Game 1...gave up four runs (one earned)...struck out 11 batters without a walk over 7.0 innings pitched... his 11 punchouts ranked sixth in Astros history for a single postseason game, and marked the most by an Astros pitcher since Gerrit Cole's 15-strikeout performance in Game 2 of the 2019 ALDS vs. TB.

GOLDE

 Became the first pitcher in club history to make multiple Game 7 starts in his career.

2019 SEASON:

HOUSTON*ASTROS

 Missed the entire season while recovering from right ulnar collateral ligament surgery.

2018 SEASON:

- Tossed a career-high 128.1 innings pitched and struck out a career-high 142 batters in what was his fourth Major League season.
 - Set career high marks in wins (10) and apps (25).
- Made 22 starts before suffering an elbow injury in August...returned to the club in September and pitched in three games out of the bullpen, the first regular season relief appearances of his career.
- Went 10-6 with a 3.93 ERA (55ER/126IP) and 138 strikeouts in his 22 starts...threw 2.1 hitless innings with four strikeouts in his three relief outings.
- Threw his changeup at a career-high rate for a single season (16%)...previous was 12% in 2017.
- Recorded four double-digit strikeout games, giving him 12 for his career...became the second pitcher in club history with 12+ double-digit strikeout games prior to turning 25 years old...also Don Wilson (16).
- aMade his second-career OPENING DAY roster.
- Pitched a gem on April 17 at SEA, striking out 11 and allowing just one run on one hit in 7.0 innings... tied his career-high for strikeouts in a single game... retired 19 of the final 20 batters he faced.

- Carried a perfect game into the 6th inning on April 28 vs. OAK.
- Held a perfect game through 5.0 innings on May 20 vs. CLE...finished with 7.0 scoreless innings in Houston's 3-1 win.
- Struck out a career-high 12 batters on July 6 vs. CWS...gave up one run on three hits over 7.0 innings, walking none...took a no-hitter into the 6th inning.
- Became the second-youngest pitcher in club history to have a game with 12 strikeouts and no walks (24 years, 277 days) behind Larry Dierker, who had two games like this as a 22-year-old in 1969.
- POSTSEASON: Pitched in five games in the postseason, posting a 1.80 ERA (1ER/5IP) with two walks and four strikeouts.
- ALDS VS. CLE: Was scoreless in Game 1 (1IP) and Game 3 (1IP).
- ALCS VS. BOS: Recorded a hold in Game 1 in the Astros 7-2 win at Fenway Park.
- Underwent Tommy John surgery on his right elbow on Nov. 6, 2018.

2017 SEASON:

- Was named to his first-career ALL-STAR team and was a hero for the club during the postseason.
- At 23 years old, became the second-youngest pitcher in club history to make an All-Star Team, behind RHP Larry Dierker (22 in his 1969).
- Posted career-best marks in walk rate (7.8%) and walks per 9.0 innings ratio (3.03)...put up the highest groundball rate of his career with a 61.9% mark.
- Ranked second in the Majors in groundball to flyball ratio (4.00), behind only teammate LHP Dallas Keuchel (4.41) (min. 100 IP).
- Went 7-2 with a 3.05 ERA (31ER/91.1IP), 106 strikeouts and a .224 opponent batting average in 16 starts prior to the All-Star Game.
- Posted the second-best home runs per 9.0 innings ratio (0.61) among AL pitchers (min. 100 IP).
- Named the AL Pitcher of the Month for May after going 4-0 with a 0.99 ERA (4ER/36.1IP), 37 strikeouts and a .164 opponent batting average in six May starts...led the AL in ERA during the month, while ranking tied for second in wins.
- Made his debut on an OPENING DAY roster and started the club's second game of the season.
- Struck out 10 batters in 7.0 innings on April 9 vs. KC, his second start of the season...became the second pitcher in club history to have multiple games with no walks and 10 strikeouts prior to turning 24, joining Larry Dierker.

- Allowed five runs on July 17 vs. SEA...was his first start at home in which he allowed more than three runs...snapped his 27-game streak of surrendering three runs-or-fewer at home, the longest in MLB history by a pitcher to begin his career...tied for the third-longest home streak overall in MLB history.
- Appeared in five POSTSEASON games (three starts).
 - ALCS VS. NYY: Started Game 4 at Yankee Stadium, tossing 6.0 innings of one-run ball...allowed just two hits, one a solo homer to Aaron Judge...left the game with the lead, but the Astros bullpen could not hold on as the club fell 6-4 to the Yankees.
- Got the save in Game 7 after throwing 4.0 shutout innings...was the seventh save of at least 4.0 innings in MLB postseason history, and the first since Madison Bumgarner's save in Game 7 of the 2014 World Series...allowed just one hit and one walk to preserve Houston's 4-0 victory...threw 24 straight curveballs to end the game.
- Became the first pitcher in MLB history to strike out at least six batters in a postseason save.
- At 24 years, 19 days old, became the third-youngest pitcher in MLB history to record a save in a Game 7, behind LHP David Price (2008 ALCS, 23.054) and LHP Will McEnaney (1975 World Series, 23.250).
- Started Games 3 and 7 of the World Series...got the win in Game 3 after allowing three runs on four hits in 5.1 innings pitched...was the first World Series win in Minute Maid Park history.

COACHING STAFF

ASTROS FRONT OFFICE







 Did not factor into the decision in Game 7, as he went 2.1 scoreless innings pitched...allowed three hits and hit four batters, a Major League record for a postseason game...24 years, 30 days, became the youngest pitcher to start Game 7 of the World Series since RHP John Lackey (24 years, 4 days) in Game 7 of the 2002 World Series.

GOLDE

Recorded an RBI groundout in Game 7, becoming the first pitcher with an RBI since Barry Zito (Game 1, 2012), and the first AL pitcher with an RBI in the Fall Classic since Andy Pettitte (Game 3, 2009)...became the first AL pitcher to collect an RBI in Game 7 of a World Series, and the first pitcher overall in Game 7 since Jesse Orosco of the Mets in 1986.

2016 SEASON:

HOUSTON * ASTROS

- Posted a 3.22 ERA with 106 strikeouts in 81.0 innings across 14 starts in a season bookended by IL stints.
- Spent the season as one of the youngest starting pitchers in the AL...the only AL pitchers younger than McCullers to make a start were RHP Jose Berrios, RHP Luis Severino and RHP David Paulino.
- Put up an 11.78 strikeouts per 9.0 innings ratio (106SO/81IP), which ranked fourth among all MLB pitchers (min. 80IP) behind RHP Jose Fernandez (12.49), RHP Yu Darvish (11.84) and RHP David Phelps (11.84)...was the fourth-highest single season strikeouts per 9.0 innings ratio by an Astros pitcher all-time (min. 80IP), behind RHP Brad Lidge in 2004 (14.93), RHP Octavio Dotel in 2001 (12.43) and LHP Randy Johnson in 1998 (12.38).
- Became the third pitcher in MLB history with a K's per 9.0 innings ratio of 11.78 or higher prior to his age-23 season (min. 80IP)...also RHP Francisco Rodriguez (13.18) and RHP Kerry Wood (12.58).
- Joined RHP Roy Oswalt as the only pitchers in club history to post an ERA of 3.22 or lower in each of their first two seasons in the Majors.
- Led the AL in ERA at home (2.40 min. 60IP).
- Finished second in the Majors in curveball percentage (49.6%), trailing LHP Rich Hill (49.7%).
- Began the year on the 15-day IL with right shoulder soreness...was activated from the IL on May 13.
- In his start on May 26 vs. BAL, struck out 10 and allowed one run in 5.0 innings in a 4-2 Astros win... became the fourth MLB since 1913 to record 10+ strikeouts while allowing one hit or fewer in less than 6.0 innings, joining RHP Felix Hernandez (2013),

- RHP Jake Peavy (2003) and RHP Bobby Witt (1986).
- Fanned 10 batters and allowed just one run in 7.0 innings on July 4 vs. SEA...per ESPN.com, induced a career-high 18 swing-and-misses on his curveball.
- Struck out 10 in a season-high 8.0 innings on July 22 vs. LAA...allowed one run and four hits in the victory...became the fourth pitcher to get Mike Trout to strike out swinging three times in a single game, joining RHP Chris Archer, LHP Jon Lester and LHP Tommy Milone.
- Made his first career start against the Yankees on July 27 and got the win, striking out 10 batters and allowing one run in 6.0 innings...per the Elias Sports Bureau, became the fourth-youngest pitcher over a 40-season span (22 years, 299 days old) to defeat the Yankees while recording 10+ strikeouts, behind only RHP Moose Haas (21.355 in 1978), LHP Matt Moore (22.096 in 2011) and RHP Mark Prior (22.274 in 2003).
- Posted double-digit strikeouts in consecutive starts from July 22-27...became the first Astros pitcher with consecutive double-digit strikeout games since LHP Wandy Rodriguez did so from Sept. 11-17, 2010.
- His 13.05 strikeouts per 9.0 innings ratio in July (4450/30.1IP) ranked fifth all-time in American League history for a single July, trailing only RHP Pedro Martinez (13.94 in 2000), RHP Nolan Ryan (13.89 in 1989) and LHP Randy Johnson (13.38 in 1994; 13.14 in 1997).
- Was placed on the DL with right elbow discomfort on Aug. 3...remained on the DL through the end of the season.

2015 SEASON:

- Made 22 starts in his debut season in the Major Leagues, going 6-7 while allowing three earned runs or less in 20 of his 22 outings.
- Among AL pitchers with at least 100.0 innings pitched, ranked sixth in strikeouts per 9.0 innings and seventh in ERA and opponent batting average.
- Authored one of the best rookie seasons by a pitcher in club history, finishing among the top 10 Astros rookies all-time in strikeouts per 9.0 innings (2nd, 9.24), opponent batting average (4th, .226), ERA (7th, 3.22) and strikeouts (7th, 129) (min. 100IP).
- Led AL rookies in ERA, opponent batting average and strikeouts per 9.0 innings (min. 100IP), while ranking third in strikeouts and wins above replacement (2.4).
- Was the second-youngest starting pitcher in the Majors, behind Yankees RHP Luis Severino.
- His 129 strikeouts ranked second all-time in club history within a player's first 22 career games, behind RHP Tom Griffin (145 in 1969).

- Spent Spring Training at minor league camp, but did make two appearances with the Major League team.
 - Started the regular season at Double A Corpus Christi before getting promoted to Triple A Fresno on May 14...did not pitch in a game at Triple A and was selected to the Astros Major League roster on May 15.
- Made his Major League debut on May 18 vs. OAK... tossed 4.2 innings and allowed just one run in the game, striking out five and walking three.
- Picked up his first MLB win in what was his second MLB start on May 23 at DET...tossed 6.0 innings, allowing two runs on six hits, with six strikeouts.
- Struck out 11 batters in a one-run complete game effort on June 3 vs. CWS...marked his first professional complete game...became the first Astros rookie to strike out 11 batters in a complete game since RHP Roy Oswalt struck out 12 on Sept. 9, 2001 vs. MIL.

- On June 14 vs. SEA, tossed 5.0 hitless innings...at 21 years, 255 days, became the youngest pitcher to toss at least 5.0 hitless innings in a start since RHP Phil Hughes (20.311) on May 1, 2007 at TEX...
- Finished June with a 2.11 ERA (9ER/38.1IP), which
 marked the lowest ERA posted by an Astros rookie
 during the month since RHP Darryl Kile put up a
 1.80 ERA in June of 1991...his .164 opponent batting
 average (22x134) in June was the lowest produced
 by an Astros pitcher since RHP Mike Scott in June of
 1987 (.164, 26x159), and the lowest ever produced
 by an Astros rookie during the month.
- Among AL rookies in June, ranked first in strikeouts (40), tied for first in wins (3) and third in ERA... received votes for AL Rookie of the Month, which ended up being awarded to teammate Carlos Correa.
- POSTSEASON: Started one postseason game for Houston (ALDS Game 4 vs. KC), becoming the youngest pitcher in club history to start a playoff game (22 years, 10 days old)...prior to McCullers, LHP Mike Hampton held the club record as he started Game 2 of the 1997 NLDS at 25 years, 22 days old.

- ALDS VS. KC: Became the youngest AL pitcher to toss at least 6.0 innings while allowing two runs or less in his first career postseason game since LHP CC Sabathia in Game 3 of the 2001 ALDS.
- Was named a Texas League Midseason All-Star at Double A Corpus Christi after allowing two earned runs in his 29.0 innings (0.62 ERA), striking out 43.
- At the time of his promotion to Triple A, was leading Double A in opponent average (.146), while ranking second in ERA and tied for fourth in strikeouts.
- Prior to the season, was ranked as a top 10 Astros prospect by multiple publications: Baseball Prospectus (#7), Baseball America (#9) and ESPN.com (#6).

MINOR LEAGUE CAREER:

- Was ranked by Baseball America as the No. 5
 prospect in the Astros system and the No. 77
 prospect in baseball in 2014 during his season at
 Class A Advanced Lancaster...also rated as having
 the organization's 'Best Curveball' by the publication.
- Was named a 2013 Midwest League Midseason All-Star after going 6-5 with a 3.18 ERA (37ER/104.2IP) and 117 strikeouts in 25 games (19 starts) for Class A Quad Cities...ranked third in the Midwest League in strikeouts.
- In 2013, was ranked by Baseball America as the No. 4 prospect with the 'Best Fastball' and 'Best Slider' in the Astros system...also ranked as the No. 50 prospect in baseball.
- Was a 2013 MiLB.com Organization All-Star.
- Began his pro career in 2012 with the Rookie Level GCL Astros (4g) and Greeneville Astros (4g)... combined to go 0-4 with a 3.46 ERA (10ER/26IP) and 29 strikeouts.

PERSONAL:

 Lance and his wife, Kara, reside in Houston with their daughter Ava Rae.

					L	ANC	E G	. M	CCI	ULLEF	RS JI	₹.								
Year	Team	w	L	ERA	G	GS	CGS	но	sv	IP	Н	R	ER	HR	НВ	ВВ	so	WP	вк	AVG
2012	GCL Astros (R)	0	1	1.64	4	4	0	0	0	11.0	10	2	2	0	0	2	12	0	0	.227
	Greeneville (R)	0	3	4.80	4	4	0	0	0	15.0	10	11	8	2	1	10	17	3	0	.182
2013	Quad Cities (A)	6	5	3.18	25	19	0	0	0	104.2	92	49	37	3	6	49	117	4	2	.239
2014	Lancaster (A)	3	6	5.47	25	18	0	0	4	97.0	95	63	59	18	7	56	115	11	1	.255
2015	Corpus Christi (AA)	3	1	0.56	7	5	0	0	1	32.0	16	4	2	1	2	14	48	3	0	.142
	HOUSTON	6	7	3.22	22	22	1	0	0	125.2	106	49	45	10	5	43	129	8	1	.226
2016	Corpus Christi (AA)#	0	0	3.00	1	1	0	0	0	3.0	3	1	1	1	0	0	4	0	0	.273
	Fresno (AAA)#	0	0	0.00	1	1	0	0	0	5.0	2	0	0	0	0	2	7	1	0	.118
	HOUSTON	6	5	3.22	14	14	0	0	0	81.0	80	29	29	5	0	45	106	9	2	.261
2017	HOUSTON	7	4	4.25	22	22	0	0	0	118.2	114	61	56	8	11	40	132	8	1	.249
	Fresno (AAA)#	0	1	9.00	1	1	0	0	0	3.0	3	3	3	0	0	5	1	1	0	.300
	Corpus Christi (AA)#	1	0	3.60	1	1	0	0	0	5.0	5	2	2	0	0	1	2	0	0	.278
2018	HOUSTON	10	6	3.86	25	22	0	0	0	128.1	100	60	55	12	7	50	142	14	1	.215
2019							Did not	t play	(inju	red)										
2020	HOUSTON	3	3	3.93	11	11	0	0	0	55.0	44	29	24	5	5	20	56	0	0	.220
2021	HOUSTON	13	5	3.16	28	28	0	0	0	162.1	122	59	57	13	10	76	185	7	0	.205
	Sugar Land (AAA)#	0	0	2.25	1	1	0	0	0	4.0	2	1	1	0	0	0	4	0	0	.143
2022	Corpus Christi (AA)#	0	0	4.50	1	1	0	0	0	2.0	3	1	1	0	1	0	3	0	0	.333
	Sugar Land (AAA)#	0	0	7.15	3	3	0	0	0	11.1	13	10	9	2	1	7	14	0	0	.283
	HOUSTON	4	2	2.27	8	8	0	0	0	47.2	37	12	12	4	0	22	50	1	0	.215
MINO	OR LEAGUE TOTALS	13	17	3.84	74	59	0	0	5	293.0	254	147	125	27	18	146	344	23	3	.232
	DR LEAGUE TOTALS	49	32	3.48	130	127	1	0	0	718.2	603	299	278	57	38	296	800	47	5	.226

MCCULLERS IN THE POSTSEASON

							DIVIS	ION SE	RIES	RECORD)									
Year	Team/Opp.	W	L	ERA	G	GS	CG	SHO	SV	IP	Н	R	ER	HR	HB	BB	SO	WP	BK	AVG
2015	HOU/KC	0	0	2.84	1	1	0	0	0	6.1	2	2	2	1	2	2	7	0	0	.095
2017	HOU/BOS	0	0	6.00	1	0	0	0	0	3.0	3	2	2	0	0	2	4	0	0	.273
2018	HOU/CLE	0	0	0.00	2	0	0	0	0	2.0	2	0	0	0	0	0	0	0	0	.286
2020	HOU/OAK	0	0	9.00	1	1	0	0	0	4.0	8	5	4	3	0	1	5	0	0	.421
2021	HOU/CWS	1	0	0.84	2	2	0	0	0	10.2	9	1	1	1	1	3	9	0	0	.237
2022	HOU/SEA	0	0	0.00	1_	1_	0	0	0	6.0	2	0	0	0	0	2	7	0	0	.100
TOT	LS	1	0	2.53	8	5	0	0	0	32.0	26	10	9	5	3	10	32	0	0	.224

						CH/	AMPI	ONSHI	P SER	IES REC	ORD									
Year	Team/Opp.	W	L	ERA	G	GS	CG	SHO	SV	IP	Н	R	ER	HR	HB	BB	SO	WP	BK	AVG
2017	HOU/NYY	0	0	0.90	2	1	0	0	1	10.0	3	1	1	1	0	3	9	0	0	.097
2018	HOU/BOS	0	0	3.00	3	0	0	0	0	3.0	2	2	1	0	0	2	4	2	0	.182
2020	HOU/TB	0	2	3.38	2	2	0	0	0	10.2	8	7	4	4	2	1	18	0	0	.190
2022	HOU/NYY	0	0	5.40	1	1	0	0	0	5.0	8	4	3	0	1	1	6	1	0	.348
TOTA	LS	0	2	2.83	8	4	0	0	1	28.2	21	14	9	5	3	7	37	3	0	.196

						WOR	LD SE	RIES	RECORD										
Year Team/Opp.	w	L	ERA	G	GS	CG	SHO	SV	IP	Н	R	ER	HR	HB	BB	SO	WP	BK	AVG
2017 HOU/LAD	1	0	3.52	2	2	0	0	0	7.2	7	3	3	0	4	4	6	0	0	.259
2022 HOU/PHI	0	1	14.54	1	1	0	0	0	4.1	6	7	7	5	0	1	5	0	0	.316
TOTALS	1	1	7.50	3	3	0	0	0	12.0	13	10	10	5	4	5	11	0	0	.283

MCCULLERS CAREER TRANSACTIONS

- Selected by Houston with the 41st overall pick in the supplemental first round of the June 2012 draft.
- On Injured List, March 25-May 13, 2016 (right shoulder soreness).
- On Injured List, Aug. 3-Oct. 3, 2016 (right elbow discomfort).
- On Injured List, June 12-24, 2017 (lower back discomfort).
- On Injured List, July 31-Sept. 6, 2017 (lower back discomfort).
- On Injured List, Aug. 5-Sept. 24, 2018 (right elbow discomfort).
- On Injured List, March 24, 2019- Nov. 4, 2019 (right elbow surgery).
- On Injured List, Sept. 6-16, 2020 (neck nerve irritation).
- On Injured List, May 26-June 15, 2021 (right shoulder soreness).
- On Injured List, April 7-Aug. 13, 2022 (right forearm strain).

MCCULLERS GAME HIGHS

Longest Winning Streak:	
Longest Losing Streak:	4 Aug. 3-Sept. 22, 2015
Strikeouts:	
Walks:	6 (2x) last, April 11, 2018 at Minnesota
Innings (starter):	9.0 June 3, 2015 vs. Baltimore
Innings (relief):	1.0 Sept. 29, 2018 at Toronto
Low Hit Come (CC):	4 June 2 2015 vs Paltimore

HOUSTON * ASTROS



JAIME MELENDEZ

73 RHP

L/R 5'8

ASTROS FRONT OFFIC

MELENDEZ, JAIME

SCOUTING + PLAYER DEVELOPMENT

Born: 9/26/2001 in Puebla, MX

Opening Day Age: 21

Contract Status: Signed through 2023

Acquired: Signed by Houston as a non-drafted free agent on April 30, 2019.

Resides: Puebla, MX ML Service: 0.000

CAREER HIGHLIGHTS

- The right-handed pitcher enters his fifth season with the Astros organization...he's gone 7-17 with a 4.11 ERA (73ER/160IP) in his minor league career...also has notched 235 strikeouts and a .217 opponent batting average in 54 games (32 starts).
- In 2022, was listed as the Astros number 10 ranked prospect by Baseball America...was named the Astros Minor League Pitcher of the for June of 2022...recorded a 2.01 ERA (5ER/22.1IP) with a 0.90 WHIP and a .145 opponent batting average in the month.

NOTES

- Signed by Houston as a non-drafted free agent on April 30, 2019....signed by Astros scout Miguel Pintor.
 - Received his first-career invitation to Major League Spring Training camp in 2023...is signed to a minor league contract for the 2023 season.

MINOR LEAGUE CAREER:

- In 2022, spent the entire minor league season with Double A Corpus Christi...made 23 appearances including 16 starts, with a 5.01 ERA (41ER/73.2IP) with 106 strikeouts and a .219 opponent batting average...was named the Astros Minor League Pitcher of the Month for June after he recorded a 2.01 ERA and a 0.90 WHIP in five appearances during the month.
- Made 20 appearances, including 11 starts, in 2021 between Low A Fayetteville (6g), High A Asheville (11g) and Double A Corpus Christi (3g)...in those appearances, he recorded a 3.57 ERA (23ER/58IP) with 90 strikeouts, a .219 opponent batting average and a 4-6 record.
- Did not appear in a game in 2020 due to the pandemic-shortened season.
- In his first professional season in 2019, he made 11 appearances including five starts with the DSL Astros...recorded a 2.86 ERA (9ER/28.1IP) with 39 strikeouts, 1.27 WHIP and a .204 opponent batting average.

SPRING

						J	AIN	IE N	ΛEL	ENDE	Z									
Year	Team	w	L	ERA	G	GS	CG S	НО	sv	IP	н	R	ER	HR	НВ	ВВ	so	WP	ВК	AVG
2019	DSL Astros (R)	1	3	2.86	11	.5	0	0	0	28.1	20	9	9	0	2	16	39	1	0	.204
2020	Did not play; Cancellation of minor league season																			
2021	Fayetteville (A)	2	2	0.49	6	3	0	0	0	18.1	7	2	1	- 1	0	5	38	1	1	.111
	Asheville (A)	2	3	4.78	11	7	0	0	0	32.0	34	19	17	2	2	24	41	3	0	.268
	Corpus Christi (AA)	0	1	5.87	3	_1	0	0	0	7.2	8	8	5	0	1	4	11	0	0	.235
2022	Corpus Christi (AA)	2	8	5.01	23	16	0	0	0	73.2	59	44	41	7	5	51	106	6	2	.219
MINO	R LEAGUE TOTALS	7	17	4.11	54	32	0	0	0	160.0	128	82	73	10	10	100	235	11	3	.217

MELENDEZ CAREER TRANSACTIONS

• Signed by Houston as a non-drafted free agent on April 30, 2019.



JAKE **MEYERS**

Born: 6/18/96 in Omaha, NE Opening Day Age: 26

Contract Status: Signed through 2023

Acquired: Selected in the 13th round of the June 2017 draft.

Resides: Omaha NF ML Service: 1.044

CAREER HIGHLIGHTS

- Right-handed hitting, left-handed throwing center fielder is entering his seventh season in the Astros organization after being drafted in the 13th round of the June 2017 draft.
- Has played in parts of two MLB seasons (2021-22), combining to hit .243 (72x296) with seven homers and 43 RBI in 101 games for the Astros.
- In his minor league career, has posted a .278 (389x1401) average with 43 homers and 51 steals in 380 career minor league games...has mostly played center field, making 272 starts at the position, as opposed to 46 starts in right and 26 in left.
- Had a breakout minor league season at Triple A Sugar Land in 2021, which led to his eventual callup...was named a 2021 organizational ALL-STAR by MiLB.com...hit .343 (93x271) with 16 homers, 51 RBI and a 1.006 OPS in 68 games for the Skeeters.
- Named a 2019 Carolina League Midseason ALL-**STAR** while playing for Class A Fayetteville.

2022 SEASON:

- Played in his second MLB season, batting .227 (34x150) with one home run, six doubles, two triples, 15 RBI and a .582 OPS (.269 OBP. / .313 SLG.).
- Started the season on the IL following offseason left shoulder surgery, which corrected an injury sustained during the 2021 ALDS...returned from the IL on June 24 this season and remained with the club thru Aug. 30 when he was optioned to Triple A.
- While in the Majors, recorded a career-long, ninegame hitting streak from June 30-July 10, batted .364 (12x33) with seven runs, three doubles, one triple, one home run and nine RBI during the streak.
- While at Triple A, had a strong season, hitting .306 (44x144) with seven homer and 18 RBI in 38 games... also walked 25 times in those contests...posted a .913 OPS at the Triple A level last season.
- Was recalled from Triple A on Sept. 29.
- Made the Astros ALDS roster...scored a run as a pinch runner in Game 1 of the ALDS and started in CF in Game 2 of the ALDS...after that start, did not see action again the remainder of the POSTSEASON.

NOTES

- Graduated from Westside HS in Omaha (NE) in 2014. where he was a two-way star...ranked as the No. 1 outfielder in the state of Nebraska and the No. 4 overall player in the state by Perfect Game in 2014...went 9-0 as a senior with a 0.97 ERA and 80 strikeouts in 58 innings...also delivered at the plate with a .440 batting average...led his school to back-to-back Class A state titles in 2013 and 2014...started the 2014 title game and tossed a five-hitter with 12 strikeouts.
- Went undrafted out of high school and went on to attend the University of Nebraska, where his father. Paul, was a first-team All-American for the Huskers in 1986...Paul was drafted in the fourth round of the 1986 MLB Draft by the Giants...he went on to play five years in the minors (1986-90), topping out at the Triple A level...Paul, like his son Jake, batted righthanded and threw left-handed.
- Was one of only four Major Leaguers to bat exclusively right-handed and throw left-handed in 2022, including teammate Chas McCormick...the two are the first pair of teammates to bat right and throw left since Rickey Henderson and Brian Lesher played together for Seattle in 2000...Henderson is by far the most accomplished player to do so in MLB history, while Jason Lane holds that distinction in Astros history...Lane. McCormick. Meyers and Carl Warwick are the only four players in club history that fit into this exclusive category.
- At Nebrasks, Jake excelled on the mound and in the box...finished his three-year career as a .307 batter with while going 31-for-36 on stolen base attempts... compiled a career record of 17-4 on the mound with a 2.61 ERA and 112 strikeouts...named a third-team All-American in 2017 by Baseball America and the NCBWA...named one of five finalists for the John Olerud Two-Way Player of the Year...captured firstteam All-Big Ten honors.
- Drafted by Houston in the 13th round of the June 2017 draft...signed by Astros scout Mark Adair.
- Added to the Astros 40-man roster on July 31, 2021... the 2022 season will be his second consecutive at Major League Spring Training.

2021 SEASON:

- Made his MLB debut, hitting .260 (38x146) with six . homers, eight doubles, 10 walks, three stolen bases and a .761 OPS (.438 SLG./.323 OBP) in 49 games.
- Had a breakout minor league season at Triple A Sugar Land and was named an organizational ALL-STAR by MiLB.com.

- Hit .343 (93x271) with 17 doubles, 16 homers, 51 RBI and a 1.006 OPS in 68 games for the Skeeters.
- Selected to the MLB roster on July 31 in the wake of the Astros trade of CF Myles Straw to CLE.
- In his second career start and his seventh game overall, went 2x4 with two homers and five RBI on Aug. 14 at LAA...became the second player in franchise history to have a multi-homer game within his first seven career games, joining SS Orlando Miller in 1994.
- Was also the third player in club history to have a five-RBI night within his first seven games, with the last to do so being C J.R. Towles, who recorded eight RBI in his sixth career game on Sept. 20, 2007 at STL.
- In the POSTSEASON, he batted .375 (3x8) with two RBI and a run scored...was on the Astros ALDS and ALCS roster but missed the WS roster due to left shoulder discomfort, an injury sustained in the ALDS.

MINOR LEAGUE CAREER:

- Did not play in an official game in 2020 due to the COVID-19 shutdown...began the year in minor league camp and appeared in eight Spring Training games as a minor league call up, hitting .333 (4x12) with an RBI...after the shutdown, was added to the Astros 60-man Player Pool and spent the remainder of his season at the Astros alternate training site... did not make an appearance with the Astros and was not in the club's Postseason Player Pool.
- Split his 2019 season between Double A Corpus
 Christi and Class A Fayetteville, combining to hit
 .249 (107x430) with nine homers and 12 stolen
 bases...was named a Carolina League Midseason
 All-Star for his work with the Woodpeckers.
- Had his best offensive season as a pro in 2018, combining to hit .278 (117x421) with 31 doubles, eight homers, 46 RBI, 16 steals and a .786 OPS between two Class A levels.
- Debuted in 2017, playing in 42 games for Tri-City.

					JAC	OB	BER	KSH	IIRE	ME	YER	lS								
Year	Team	AVG	G	AB	R	Н	2B	3B	HR	RBI	ВВ	SO	SB	CS	OBP	SLG	SF	SH	НВ	E
2017	Tri-City (A)	.207	42	135	17	28	4	0	3	10	12	30	11	2	.289	.304	1	0	4	2
2018	Quad Cities (A)	.302	61	225	35	68	18	3	5	22	23	43	13	7	.383	.476	1	1	7	2
	Buies Creek (A)	.250	60	196	28	49	13	0	3	24	28	40	3	7	.341	.362	6	1	2	3
2019	Fayetteville (A)	.258	87	341	55	88	28	3	8	41	33	84	9	4	.336	.428	2	0	8	4
	Corpus Christi (AA)	.213	24	89	9	19	0	1	1	6	11	20	3	3	.300	.270	0	0	0	1
2020				-	-Did n	ot play	; Canc	ellatio	n of n	ninor l	eague	seaso	n							
2021	Sugar Land (AAA)	.343	68	271	52	93	17	2	16	51	25	59	10	3	.408	.598	2	0	6	0
	HOUSTON	.260	49	146	22	38	8	0	6	28	10	50	3	0	.323	.438	1	2	4	1
2022	Sugar Land (AAA)	.306	38	144	26	44	6	1	7	18	25	30	2	0	.406	.507	1	0	0	0
	HOUSTON	.227	52	150	13	34	6	2	1	15	7	54	2	_ 1	.269	.313	1	0	2	2
MINO	R LEAGUE TOTALS	.278	380	1401	222	389	86	10	43	172	157	306	51	26	.359	.445	13	2	27	12
MAJO	R LEAGUE TOTALS	.243	101	296	35	72	14	2	7	43	17	104	5	1	.296	.375	2	2	6	3

DIVISION SERIES RECORD

Year	Team/Opp.	AVG	G	AB	R	Н	2B	3B	HR	RBI	BB	so	SB	CS	OBP	SLG	SF	SH	HB	E
2021	HOU/CWS	.375	4	8	1	3	0	0	0	2	0	2	1	0	.375	.375	0	0	0	0
2022	HOU/SEA	.000	2	2	1	0	0	0	0	0	0	2	0	0	.000	.000	0	0	0	0
TOTA	LS	.300	6	10	2	3	0	0	0	2	0	4	1	0	.300	.300	0	0	0	0

MEYERS CAREER TRANSACTIONS

- Selected by Houston in the 13th round of the June 2017 draft.
- On Injured List, April 7-June 25, 2022 (left shoulder surgery).

MEYERS GAME HIGHS

Hits:	3 Aug. 22, 2021 vs. Seattle
Home Runs:	2 Aug. 14, 2021 at Los Angeles (AL)
RBI:	5 Aug. 14, 2021 at Los Angeles (AL)
Stolen Bases:	1 (5x) last, Oct. 1, 2022 vs. Tampa Bay
Longest Hitting Streak:	9 June 30-July 10, 2022
Career Grand Slams (1):	Aug. 14, 2021 at Los Angeles-AL (Junior Guerra)

MEYERS CAREER FIELDING

YEAR	POSITION	PCT.	G	PO	Α	E	TC	DP
2022	Outfield	.983	51	119	0	2	121	0
TOTALS	Outfield	.986	95	203	1	3	207	0



RAFAEL MONTERO

Born: 10/17/90 in Higuerito, DR

Opening Day Age: 32

Contract Status: Signed through 2025

Acquired: From Seattle along with RHP Kendall Graveman in exchange for RHP Joe Smith

and IF Abraham Toro on July 27, 2021.

ML Service: 6.138

CAREER HIGHLIGHTS

- Veteran reliever has spent parts of eight seasons in the Majors with the Mets (2014-17), Rangers (2019-20), Mariners (2021) and Astros (2021-22), going 18-23 with 29 saves, a 4.64 ERA (184ER/356.2IP) and 357 strikeouts in 212 games (30 starts)...has been exclusively a reliever since the 2019 season.
- Had a career year for the Astros in 2022, posting a 2.37 ERA and a 163 ERA+ in 71 games...served as closer when RHP Ryan Pressly was unavailable, earning 14 saves, to go with 23 holds, both career-highs...also pitched for the first time in the POSTSEASON and was dominant, going 1-0 with a 1.93 ERA and four holds in 9.1 innings...struck out 10 and allowed a .156 opponent batting average.
- Pitched a scoreless 8th inning in Game 4 of the 2022 World Series against the Phillies, combining with RHP Cristian Javier (6IP), RHP Bryan Abreu (1IP) and RHP Ryan Pressly (1IP) to toss just the third nohitter in postseason history.
- Served as the Rangers closer in the 2020 season, going eight-for-eight in save opportunities...was one of just three pitchers in the Majors with at least eight saves and no blown saves.
- Made his MLB debut on May 14, 2014 vs. NYY, taking the loss in the Mets 4-0 defeat (6.0 IP, 5 H, 3 R-ER)...would strike out a career-high 10 hitters in his third career start on May 25, 2014 vs. ARI (G1).
- Had a strong minor league career with the Mets to solidify himself as a strong pitching prospect...in each his first three minor league seasons (2011-13) won the Sterling Award in the Mets system, which is emblematic of the MVP Award...had an eventful 2013 season, in which he started the Future's Game (0ER/1IP), was named an MiLB.com Organization ALL-STAR and a BA Minor League All-Star.

2022 SEASON:

- Setup man turned in career year in his first full season with the Astros, posting a 2.37 ERA and a 163 ERA+ in 71 games, which set a new career high...served as closer when RHP Rvan Pressly was unavailable, earning 14 saves, a career high...also recorded 23 holds, a career-high by 16.
- Career highs reached in 2022; apps (71), ERA (2.37), FIP (2.64, min. 2g), WHIP (1.02, min. 30IP), opponent BA .193, (min. 18IP), opponent OBP (.268, min. 30 IP), opponent SLG (.267) and OPS (.535), holds (23).

NOTES

Resides: Santo Domingo, DR

- Grew up in the rural hometown of Sabana Huguero, which is inland Dominican Republic and near the Haitian border...played baseball recreationally as a child in Huguero before moving to Santo Domingo with a brother to train as a professional baseball player...at the time of his move to Santo Domingo, he was topping out at 89...by the time he turned 20, he was reaching 94, which attracted the attention of local scouts.
- Despite his advanced age, the Mets signed Montero as a 20-year-old international free agent on Jan. 20, 2011...officially signed by Mets scouts Rafael Perez. Ismael Cruz and Gerardo Cabrera.
- After signing with the Mets, blossomed into a huge prospect, eventually starting the Futures Game for the World Team in 2013...entering the 2014 season. ranked as the Mets No. 2 pitching prospect, behind only RHP Noah Syndergaard and immediately ahead of RHP Jacob deGrom (per Fangraphs).
- Struggled to find his footing in the Mets organization before undergoing Tommy John surgery in 2018... bounced between the Rangers and Mariners organizations in 2019-20 before finding himself traded at the 2021 trading deadline.
- Acquired by the Astros on July 27, 2021, alongside RHP Kendall Graveman in exchange for RHP Joe Smith and IF Abraham Toro...prior to the trade, had been designated for assignment by the Mariners...that trade has been a huge success for Houston...Graveman was a boon for the Astros bullpen down the stretch in 2021, while Montero proved to be invaluable for the club in 2022... on the Mariners side. Smith reached free agency after the 2021 and Toro has since been traded to the
- Has played for four teams in his professional career in parts of eight seasons...reached free agency for the first time this offseason before re-signing with the Astros on Nov. 15, 2022...signed a three-year deal to stay in Houston through the 2025 season.
- Was dominant at home, posting a 1.76 ERA and allowing a .175 opponent batting average at Minute Maid Park...in one-run games, went 2-1 with a 1.26 ERA...did not allow a single run in May and held batters to a .135 BA against him...left-handers only hit .158 (18x114) against him...got himself into a 3-0 count just once all season.

- Made his fourth OPENING DAY roster, his first with the Astros.
- Against the Diamondbacks on April 13, the Astros used six pitchers, including five Dominican-born pitchers: LHP Framber Valdez, RHP Ronel Blanco, RHP Cristian Javier, Montero and RHP Hector Neris...according to Elias Sports, this tied a Major League record, which has been reached only four other times, also by the 2006 D-backs (3x) and the 2009 Royals (once).
- Worked a scoreless 8th inning on July 3 vs. LAA, recording two of the Astros 20 strikeouts on the day...the 20 Ks tied an MLB record for a 9.0-inning game.

 To close regular season, allowed just two earned runs across last 15 app. (14.2IP). FRONT OFFIC

PLAYER DEVELOPMENT

2023 OPPONENTS

- In his first career POSTSEASON, pitched in 10 games while going 1-0 with a 1.93 ERA and four holds in 9.1 innings...struck out 10 and allowed a .156 opponent batting average...earned win in 1st career playoff appearance...went 1.2 innings in G2 of WS, allowing 1 hit and earning a strikeout... Astros went 9-1 in games that he pitched in.
- Pitched a scoreless 8th inning in Game 4 of the 2022 World Series against the Phillies, combining with RHP Cristian Javier (6IP), RHP Bryan Abreu (1IP) and RHP Ryan Pressly (1IP) to toss just the third nohitter in postseason history.
- The free agent re-signed with the Astros on a three-year contract on Nov. 15.

2021 SEASON:

USTON * ASTROS

- Combined to go 5-4 with seven saves and a 6.39 ERA (35ER/49.1IP) in 44 games between the Mariners (40g) and the Astros (4g)...owned a 3.90 FIP on the season
- Made the Mariners Opening Day roster and began the year as the club's closer...handed a blown save on Opening Day, April 1 vs. SF (1ER/1IP)...converted seven of 12 save opportunities on the year.
- Had a 5.29 ERA thru June 20, thru his first 32 appearances...allowed multiple runs in seven of his last eight appearances with the Mariners before being designated for assignment on July 23.
- Acquired by the Astros four days later on July 27 in part of a four-player deal near the trading deadline...also came to Houston with RHP Kendall Graveman in exchange for RHP Joe Smith and IF Abraham Toro.
- Would make four appearances for the Astros, tossing 6.0 innings, while not allowing an earned run.
- Hit the IL on Aug. 10 with right shoulder discomfort, later diagnosed as a right lat strain...the injury would end his season.

2020 SEASON:

- Was the Rangers closer, going eight-for-eight in save opportunities...was one of just three pitchers in the Majors in 2020 with at least eight saves and no blown saves (also: CLE's Brad Hand, 16-for-16; and NYY's Zack Britton, 8-for-8).
- Appeared in 17 games for the Texas Rangers, going 0-1 with eight saves and a 4.08 ERA (8ER, 17.2IP), 19 strikeouts and zero blown saves.
- Allowed an earned run in four of his 17 appearances.
- Had a 2.19 ERA (3ER/12.1IP) in 12 home appearances and opponents slashed .159/.229/.295/.525 (7x44) at home against him.

2019 SEASON:

- Returned to the majors for the first time since 2017 and led Texas relievers in holds (7), innings (29.0), SO (T-34), and opp. avg (.217) from July 22 through the end of the season.
- His 6.80 SO/BB rate ranked ninth among AL pitchers (min. 25.0 IP) over that same span...had a 1.42 ERA (3ER, 19/IP) over his first 12 games and a 4.50 ERA (5ER/10IP) over 10 games in September...did not allow a walk over final 13 G/14.0 IP.
- Logged 2.0 shutout innings in his Rangers debut on July 23 at SEA, which was his first ML appearance since Oct. 10, 2017 at PHI with the Mets.
- Was scoreless in 16 of his 22 games...held lefties to a .111/.143/.222 slash line...did not allow any of his five inherited runners to score...opponents swung and missed 29.8% of the time, easily his highest rate in any ML season (prev. 24.5% in 2016).
- Was an NRI to ML spring camp, and opened the year
 on the Triple A Nashville injured list as he continued
 to rehab from right elbow surgery...did not appear
 in an official game until June 17...combined to go
 1-0, with a 3.44 ERA (18.1 IP, 17 H, 7 ER, 2 BB, 31 SO) in
 11 games (five starts) for the AZL Rangers, Double
 A Frisco and Nashville...held opponents to a .239
 batting average with a 1.04 WHIP.

2018 SEASON:

- Made seven appearances for the Mets in Spring Training, but exited outing on March 20 at STL after facing just three batters due to suffering a complete tear of the UCL in his right elbow.
- Had 'Tommy John' ligament replacement surgery on the elbow on March 27, performed by Dr. David Altchek in New York.

2017 SEASON

HOUSTON * ASTROS

- Posted a 5.52 ERA and 1.748 WHIP in 34 games (18 starts) for the Mets.
- Over a seven-game (six start) span from Aug. 14-Sept. 9, went 4-1, with a 3.22 (13ER/36.1IP), with the Mets going 5-2 in those games.
- Posted a career-best 12.1 consecutive scoreless inning streak from Aug. 30-Sept. 4.
- In five starts with Triple A Las Vegas, he had a 2.48 ERA and a 1.034 WHIP.

2016 SEASON:

- Appeared in nine games (three starts) for the Mets, struggling to an 8.05 ERA over 19.0 innings pitched.
- Combined to go 8-9, with a 5.30 ERA (76ER/129IP) in 25 starts at the Double A and Triple A levels.

2015 SEASON:

- Made his first career OPENING DAY roster...
 appeared in just five games (one start) for the Mets,
 going 0-1 with a 4.50 ERA.
- Appeared in games for the GCL Mets, for High A St. Lucie and Triple A Las Vegas, going a combined 1-0 with a 3.38 ERA (7 ER, 18.2 IP).
- Saw limited action due to a right shoulder injury.

2014 SEASON:

- Made appearances at three minor league affiliates (GCL Mets, High A St. Lucie and Triple A Las Vegas), going 6-4 with a 3.45 ERA over 18 starts.
- Made his MLB debut on May 14 vs. NYY, taking the loss in the Mets 4-0 defeat (6.0 IP, 5 H, 3 R-ER).
- Struck out a career-high 10 in his third career start on May 25 vs. ARI (G1)...picked up his first ML win on Sept. 10 vs. COL.
- Finished his first MLB season with a 1-3 record with a 4.06 ERA (20ER/44.1IP) and 42 strikeouts.

MINOR LEAGUE CAREER:

- Split the 2013 season between Double A Binghamton (11 starts) and Triple A Las Vegas (16 starts)...combined to go 12-7 with a 2.78 ERA (48ER/155.1IP) and 150 strikeouts...named to Baseball America's First Team Minor League All-Star team...was voted the Sterling Award winner, symbolic of the top player on his Las Vegas team... led all Mets minor leaguers with 150 SO...started the Futures Game for the World Team on 7/14 at Citi Field, posting a scoreless inning.
- Split the 2012 season between Single A Savannah and High A St. Lucie, going 11-5 with a 2.36 ERA (32ER/122IP) in 20 starts with 110 strikeouts... named the Sterling Organizational Pitcher of the Year for the entire Mets system.
- In 2011, won the Sterling Award, emblematic of MVP on his Gulf Coast Mets team, after posting a 1.45 ERA over seven games (four starts)...appeared in games for four Mets minor league affiliates (DSL Mets, GCL Mets, Rookie Kingsport and Low A Brooklyn) combining to go 5-4 with 1 save and a 2.15 ERA (17ER/71IP).

2022 HOU/SEA 1 0 0.00 3 0 0 0 0 3.1 1 0 0 0 0 2 3 0 0	AVC	BK	WP	SO	BB	HB	HR	ER	R	Н	IP	SV	SHO	CG	GS	G	ERA	L	W	Team/Opp.	Year
	.09	0	0	3	2	0	0	0	0	1	3.1	0	0	0	0	3	0.00	0	1	HOU/SEA	2022

CHAMPIONSHIP SERIES RECORD

Year	Team/Opp.	W	L	ERA	G	GS	CG	SHO	sv	IP	Н	R	ER	HR	HB	BB	SO	WP	BK	AVG
2022	HOU/NYY	0	0	4.50	3	0	0	0	0	2.0	2	1	1	1	0	1	3	0	0	.250

WORLD SERIES RECORD

Year Team/Opp.	W	L	ERA	G	GS	CG	SHO	SV	IP	н	R	ER	HR	HB	BB	SO	WP	BK	AVG
2022 HOU/PHI	0	0	2.25	4	0	0	0	0	4.0	2	1	1	0	0	3	4	0	0	.154

MONTERO CAREER TRANSACTIONS

- Signed by New York (NL) as a non-drafted free agent on Jan. 20, 2011.
- On Injured List, April 30-Nov. 3, 2015 (right rotator cuff inflammation).
- On Injured List, March 26-Nov. 2, 2018 (right elbow surgery).

HE DYNAST

HOUSTON*ASTROS

- Signed by Texas as a minor league free agent on Dec. 4, 2018.
- · On Injured List, July 23-Aug. 7, 2020 (right elbow tendinitis).
- Acquired by Seattle from Texas in exchange for RHP José Corniell and a PTBNL (IF Andres Mesa) on Dec. 15,
- Acquired by Houston from Seattle along with RHP Kendall Graveman in exchange for RHP Joe Smith and IF Abraham Toro on July 27, 2021.
- On Injured List, Aug. 10-Nov. 7, 2021 (right shoulder discomfort).

MONTERO GAME HIGHS

Longest Winning Streak:	3 (2x) last, April 8-May 31, 2022
Longest Losing Streak:	
Strikeouts:	10 May 25 2014 vs. Arizona
Walks:	6 Aug. 29, 2016 vs. Miami
Innings (starter):	8.1 Aug. 30, 2017 at Cincinnati
Innings (relief):	3.2 (2x) last, June 19, 2017 at Los Angeles (NL)
Low-Hit Game (CG):	none

SPRING

FRONT OFFICE ASTROS

MONTERO,

PLAYER DEVELOPMENT

1022 SEASON IN REVIEW

OPPONENTS



JAYDEN MURRAY

Born: 4/11/1997 in Vernal, UT

Opening Day Age: 25

Contract Status: Signed through 2023

Acquired: From Tampa Bay, along with 1B Trey Mancini from Baltimore, in exchange for OF Jose Siri (to Tampa Bay) and RHP Chayce McDermott (to Baltimore) on Aug. 1, 2022.

CAREER HIGHLIGHTS

The right-handed pitcher enters his first full season in the Astros organization...for his minor league career, he's recorded a 2.80 ERA (76ER/244.1IP) with 242 strikeouts, a .200 opponent batting average, a 0.97 WHIP and a 17-10 record in 55 games, including 51 starts.

MINOR LEAGUE CAREER:

- In 2022, he made the most of his appearances in Double A along with one appearance at Triple A... recorded a 3.50 ERA (42ER/108IP) with 34 walks, 99 strikeouts, a .236 opponent batting average and a 1.21 WHIP in 23 games (22 starts).
- For the 2021 season, he went 8-3 with a 2.16 ERA (23ER/96IP, 23-ER) in 20 starts between High-A Bowling Green and Double-A Montgomery, earning a July 20 promotion...ranked first among minor league pitchers in WHIP (0.71) and third in ERA (min. 90 IP)...ranked tied for third among Rays minor leaguers in wins and tied for eighth with 96 SO...named the High-A East Pitcher of the Month for June and the Double-A South Pitcher of the Month for August...ranked by Baseball America as the No. 30 prospect in the Rays system following the season...the publication also tabbed him as having the Best Control in High-A East in its Best Tools survey.

NOTES

Resides: Vernal, UT

- Played collegiately at Dixie State, which is now named Utah Tech...while at Dixie, set single-season school records for strikeouts (92) and strikeouts per nine innings (9.93) as a senior in 2019, when he was 10-3 with a 3.78 ERA (35ER/83.1IP) in 14 starts.
- Selected by Tampa Bay in the 23rd round of 2019 Draft....signed by Rays scout David Hamlett.
- Acquired by Houston in a three-team deal at the trade deadline last season...in the deal, the Astros also acquired 1B Trey Mancini from the Orioles...to get both players, Houston sent OF Jose Siri to Tampa Bay and RHP Chayce McDermott to Baltimore.
- Received his first-career invitation to Major League Spring Training camp in 2023...is signed to minor league contract for the 2023 season.
- Did not appear in a game in 2020 due to the pandemic-shortened season.
- In his first professional season in 2019, he made 12 appearances including nine starts between Rookie Level Princeton and Class A Hudson Vallev...he recorded a 2.45 ERA (11ER/40.1IP) with 47 strikeouts. a 0.97 WHIP and a .212 opponent batting average.

					J	AYE	DEN	AL	LEN	MUF	RRAY	/								
Year	Team	W	L	ERA	G	GS	CGS	но	sv	IP	Н	R	ER	HR	НВ	ВВ	so	WP	вк	AVG
2019	Princeton (R)	0	2	2.88	1	8	0	0	1	34.1	30	11	11	4	2	8	37	3	0	.234
	Hudson Valley (A)	1	0	0.00	1	1	0	0	0	6.0	1	0	0	0	1	0	10	0	0	.056
2020				- m	Did no	t play	; Cance	ellatio	n of m	inor leag	ue seas	on-/								
2021	Bowling Green (A)	7	1	1.72	12	12	0	0	0	57.2	30	18	11	5	4	19	53	1	1	.149
	Montgomery (AA)	1	2	2.82	8	8	0	0	0	38.1	21	13	12	6	3	7	43	0	0	.157
2022	Montgomery (AA)	8	2	2.83	16	15	0	0	0	76.1	65	34	24	9	2	23	65	0	0	.226
	Durham (AAA)	0	1	10.38	1	1	0	0	0	4.1	8	5	5	- 1	0	0	8	0	0	.381
	Corpus Christi (AA)	0	2	4.28	6	6	0	0	0	27.1	24	14	13	3	5	11	26	0	1	.235
MINO	R LEAGUE TOTALS	17	10	2.80	55	51	0	0	1	244.1	179	95	76	28	17	59	242	4	2	.200

MURRAY CAREER TRANSACTIONS

- Selected by the Rays in the 23rd round of the 2019 First Year Player MLB Draft.
- · Acquired by Houston from Tampa Bay, along with 1B Trey Mancini from Baltimore, in exchange for OF Jose Siri (to Tampa Bay) and RHP Chayce McDermott (to Baltimore) on Aug. 1, 2022.



PARKER MUSHINSKI

Born: 11/12/1995 in Arlington, TX

Opening Day Age: 27

Contract Status: Signed through 2023

Acquired: Selected in seventh round of the June 2017 MLB Draft.

Resides: Arlington, TX ML Service: 0.071

CAREER HIGHLIGHTS

- The left-handed rreliever enters his seventh year in the Astros organization since being drafted in the seventh round of the June 2017 draft...made his MLB debut in 2022, making seven appearances, while posting a 3.68 ERA (3ER/7.1IP).
- In his minor league career, he's posted a 3.23 ERA (103ER/286.2IP) with 353 strikeouts in 117 games including 38 starts...was used exclusively as a reliever for the first time in 2022.
- Made his Major League debut on April 17, 2022, at SEA, tossing a scoreless inning...struck out 3B Eugenio Suárez, the first MLB batter he faced.
- Named an Organizational ALL-STAR by MiLB. com in 2019...during that season, he recorded a 4.35 ERA (30ER/62IP) with 74 strikeouts, while advancing three levels, reaching Class A Advanced Fayetteville.

2022 SEASON:

- Was an NRI at Astros Spring Training and made three appearances, allowing one run in 4.0 innings pitched (2.25ERA)...optioned to minor league camp on March 28.
- Began his regular season at Triple A Sugar Land, and after making four scoreless appearances, was quickly added to the Astros active roster on April 16...made his Major League debut on April 17, 2022, at SEA, tossing a scoreless inning...struck out 3B Eugenio Suárez, the first MLB batter he faced.
- Would have three Major League stints on the Astros active roster this season...while with the Astros, posted a 3.68 ERA (3ER/7.1IP) with eight strikeouts...also missed nearly two months while on the Major League IL from June 7-July 21 with left elbow discomfort.

NOTES

- Was a four-year varsity letterwinner at Argyle HS in Argyle (TX), which is a suburb between the Denton and Fort Worth corridor...as a senior at Argyle batted .382 with nine home runs, 38 RBI and .558 on-base percentage while posting a 2.10 ERA, 98 strikeouts and 51 innings pitched...was named his District MVP and was also All-Area, All-State and named to the State Tournament All-Tournament Team...also named as Perfect Game's No. 1 High School Left-Handed Pitcher in Texas...would later become the first Major League player in Argyle HS history.
- Went undrafted out of high school and went on to attend Texas Tech for three years (2015-17)... in his junior season at Texas Tech, made 31 relief appearances, recording six saves while owning a 2.15 ERA...struck out 47 batters in only 37.2 innings pitched...was named Honorable Mention All-Big 12... made one relief appearance at Minute Maid Park during the 2017 Shriners Children's College Classic, with Tech going 2-1 over the weekend.
- Selected by the Astros in the seventh round of the June 2017 MLB Draft...signed by Astros scout Noel Gonzales-Luna
- Received his first-career invitation to Major League Spring Training camp in 2022 and added to the Astros 40-man roster during the 2022 regular season...is signed to a one-year contract for the 2023 campaign.
- Had a great season at Triple A, going 2-2 with a 2.66 ERA (12ER/40.2IP) in 38 relief appearances.

MINOR LEAGUE CAREER:

- In 2021, he appeared in 23 games including 10 starts betwen Double A Corpus Christi and Triple A Sugar Land, recording a 3.60 ERA (26ER/65IP) with 84 strikeouts and a 1.34 WHIP.
- Did not appear in a game in 2020 due to the pandemic-shortened season.
- In 2019, he recorded a 4.35 ERA (30ER/62IP) with 74 strikeouts...was named an Organizational All-Star by MiLB.com...appeared in games across three levels (GCL, Class A Short Season and High A).
- Recorded the best season of his career in 2018. recorded a 2.33 ERA (23ER/89IP) with 114 strikeouts, 45 walks and a 1.20 WHIP...was named a Midwest League Mid-Season All-Star.
- After being drafted in the 2017 June MLB Draft, he recorded a 3.60 ERA (12ER/30IP) with a 3-1 record along with 40 strikeouts in 13 games including three starts.

SCOUTING + PLAYER DEVELOPMENT

MUSHINSKI, PARKER

					PA	RK	ER A	٩LL	EN	MUSI	HINS	SKI								
Year	Team	w	L	ERA	G	GS	CGS	но	sv	IP	н	R	ER	HR	НВ	ВВ	so	WP	ВК	AVG
2017	Tri-City (A)	3	1	3.6	13	3	0	0	0	30	22	14	12	1	4	19	40	7	0	.212
2018	Quad Cities (A)	4	2	2.33	27	12	0	0	2	89	62	27	23	4	5	45	114	9	1	.190
2019	GCL Astros (R)	0	0	7.71	3	2	0	0	0	4.2	8	4	4	0	1	2	7	0	0	.348
	Tri-City (A)	0	1	7.71	2	2	0	0	0	4.2	6	5	4	0	0	3	4	0	0	.316
	Fayetteville (A)	0	1	3.76	11	9	0	0	1	52.2	47	27	22	4	1	16	63	6	0	.229
2020	•			-	-Did no	t play	; Cance	ellatio	n of m	ninor leag	ue seas	on								
2021	Corpus Christi (AA)	0	4	3.78	15	9	0	0	1	52.1	52	30	22	3	1	20	66	4	0	.256
	Sugar Land (AAA)	0	0	2.84	8	1	0	0	0	12.2	14	7	4	3	0	3	18	0	0	.264
2022	Sugar Land (AAA)	2	2	2.66	38	0	0	0	0	40.2	28	17	12	3	3	19	41	4	0	.193
	HOUSTON	0	0	3.68	7	0	0	0	0	7.1	5	3	3	0	_ 1	3	8	0	0	.192
MINO	OR LEAGUE TOTALS	9	11	3.23	117	38	0	0	4	286.2	239	131	103	18	15	127	353	30	1	.222
MAJ	OR LEAGUE TOTALS	0	0	3.68	7	0	0	0	0	7.1	5	3	3	0	1	3	8	0	0	.192

GOLDEN E

MUSHINSKI CAREER TRANSACTIONS

- Selected by Houston in seventh round of the June 2017 MLB Draft.
- On Injured List, June 7-July 21, 2022 (left elbow discomfort).

O HOUSTON * ASTROS OF GOLDEN S REIGNING CHAMPS

MUSHINSKI GAME HIGHS

Longest Winning Streak:	none
Longest Losing Streak:	
Strikeouts:	
Walks:	2 June 6, 2022 vs. Seattle
Innings (starter):	none
Innings (relief):	2.0 May 4, 2022 vs. Seattle
Low-Hit Game (CG):	none



HECTOR NERIS

SC RHP

R/R 6'2 2

Born: 6/14/89 in Villa Altagracia, DR

Opening Day Age: 33

Contract Status: Signed through 2023

Acquired: Signed as a free agent on Nov. 30, 2021.

Resides: Villa Altagracia, DR ML Service: 7.068

CAREER HIGHLIGHTS

- Reliever has spent parts of nine seasons in the Majors with the Phillies (2014-21) and Astros (2022), going 27-33 with 87 saves, a 3.57 ERA (182ER/473IP) and 599 strikeouts in 475 relief appearances.
- Even after a year away from the Phillies, Neris still ranks as the club's franchise leader in career strikeouts by a reliever (520) while ranking second in opponent average (.220), third in WHIP (1.19), fourth in games (405), seventh in innings (407.2) and games finished (197) and eighth in saves (84).
- Known to be durable, Neris' 442 appearances since 2016 are tops in the Majors while his 557 strikeouts in that span ranked fourth among relievers.
- Had a great first season in Houston in 2022, reaching career-bests in wins (6), WHIP (1.01) and WAR (1.5)... ranked tied for third in the AL and tied for sixth in the Majors in holds (25)...also ranked tied for fifth in the AL with 70 appearances...had a couple notable performances in 2022, which included tossing a scoreless 8th inning in the Astros combined nohitter on June 25 at NYY...he also recorded two of the Astros 20 strikeouts on July 3 vs. LAA, which tied a Major League record for a 9.0-inning game.
- Pitched in the POSTSEASON for the first time in his career in 2022, going 2-0 with three holds, a 1.50 ERA and nine strikeouts in 6.0 innings...allowed just two hits and one earned run...held batters to a .100 average...inherited seven runners and allowed none to score...earned his two wins in Game 2 of ALDS vs. SEA and in Game 4 of ALCS at NYY.
- Named the August NL Reliever of the Month in 2018 while pitching for the Phillies...made 10 scoreless appearances in the month, tossing 9.0 innings.
- Appeared in three games for the Dominican Republic in the 2017 World Baseball Classic, pitching to a 2.70 ERA.
- Made his MLB debut on Aug. 5, 2014 vs. HOU (1IP) in what was his only MLB appearance of the season... in that game vs. HOU, retired the side in the top of the 15th before the Phillies scored in the bottom half for a 2-1 win...retired Jake Marisnick, Marwin Gonzalez and pitcher Jake Buchanan in the inning.
- Has been an incredible performer in the Winter Leagues in the course of his career, appearing mostly for Este in the Dominican Winter League (2012-16, 2018)...in 61 career Winter League appearances, is 4-3 with a 2.20 ERA (15ER/61.1IP).

NOTES

- Grew up and still lives in Villa Altagracia in the Dominican Republic, which is just north of Santo Domingo...attended and graduated from Colegio José Francisco Peña Gómez in 2008, where he played volleyball, chess and basketball...got into chess playing against his sister in school...also split his free time as a youth working as a rancher.
- Neris now owns his own ranch in Villa Altagracia, where he stables 15 horses and 300 cows...during the season, Neris' mother watches after his horses...Neris also claims to be an expert horse rider.
- Growing up, Neris had many interests outside of baseball and didn't devote himself to the game until a later age...he credits this devotion to a local trainer named Jose Neval, who persistently invited Neris to train...Neris reluctantly began training with Neval at the age of 17 and was eventually seen by a Cleveland scout who was on hand to look at a different player working out with Neval...that interest proved to Neris that this was the direction he wanted to go with his career.
- Did not sign with Cleveland, but less than a year later, he entered into a handshake agreement with the Royals...that deal was voided by MLB when questions about his identity were raised.
- Two years later, he officially signed with the Phillies at the age of 20 on April 29, 2010...signed by Phillies scout Koby Pérez.
- Spent 12 years in the Phillies system (2010-21) before reaching free agency after the 2021 season...signed by the Astros in free agency to a two-year contract on Nov. 30, 2021, which covers the 2022-23 seasons.
 - At the time of his signing with Houston, one of Neris' reasons for signing with the Astros was his desire to pitch in the postseason, which the Phillies had missed in each of his eight seasons (2014-21) in Philadelphia...Neris got his wish in 2022, pitching in eight postseason games for the Astros, including three scoreless appearances against his former club, the Phillies, in the 2022 World Series.

--

ASTROS RONT OFFICE

2022 SFASON

○ HOUSTON * ASTROS

- Went 6-4 with a 3.72 ERA in 65.1 innings in his first season with the Astros...struck out 79 batters while reaching a career high in wins...kept walks per 9.0 innings down to a career-best figure in addition to WHIP and FIP figures...ranked tied for third in the AL in holds.
- Reached career-bests in wins (6), WHIP (1.01) and FIP (2.28) and single-season WAR (1.5).
- Averaged 15.5 pitches per inning thrown, which is a career-best in a season.
- Ranked tied for third in the AL and tied for sixth in the Majors in holds (25)...ranked tied for fifth in the AL with 70 appearances...his 442 appearances since the start of 2016 are the most in MLB in that span... finished the year 12th in the AL in FIP at 2.28.
- Posted a 3.00 ERA and allowed a .161 opponent average at Minute Maid Park.
- Largely a 1.0-inning option, throwing more than 1.0 IP just once (1.1 IP on 8/23 vs. MIN).
- Dominated early in the year, posting a 1.94 ERA through April and May.

- Made sixth OPENING DAY roster and first with club after signing during the offseason.
- Against the Diamondbacks on April 13, the Astros used six pitchers, including five Dominican-born pitchers: LHP Framber Valdez, RHP Ronel Blanco, RHP Cristian Javier, RHP Rafael Montero and Neris... according to Elias Sports, this tied a Major League record, which has been reached only four other times, also by the 2006 D-backs (3x) and the 2009 Royals (once).
- Hurled a scoreless 8th inning in the Astros combined no-hitter on June 25 at NYY.
- recorded two of the Astros 20 strikeouts on July 3 vs. LAA, which tied a Major League record for a 9.0-inning game.
- In his first career POSTSEASON, went 2-0 with three holds, a 1.50 ERA and nine strikeouts in 6.0 innings...allowed just two hits and one earned run... held batters to a .100 batting average...inherited seven runners and allowed none to score...earned his two wins in Game 2 of ALDS vs. SEA and in Game 4 of ALCS at NYY.

2021 SEASON:

- Finished the season with the following all-time ranks among Phillies relievers: first in strikeouts (520), second in OPP AVG (.220), third in WHIP (1.19), fourth in games (405), seventh in innings (407.2) and games finished (197) and eighth in saves (82).
- His final out recorded on Oct. 3 at MIA was the 520th strikeout of his career, passing Ron Reed for most all-time among Phillies relievers.
- Made 70 or more appearances for the third time (also: 2016-17), tied with Ryan Madson and Kent Tekulve for most in club history.
- Became the only pitcher in Phillies history to be used exclusively in relief for eight seasons.
- Had a 1.90 ERA (5ER/23.2IP), 1.01 WHIP (8 BB, 16 H), 29 strikeouts and held opponents to a .186 AVG in his first 25 appearances.

- Made his 200th career appearance at Citizens Bank Park on July 26 vs WSH, joining Ryan Madson (256) as the only two Phillies to have 200 or more appearances at the venue.
- Recorded the 500th strikeout of his career on Sept. 6 at MIL.
- On Sept. 21 vs. BAL, became just the seventh Phillie to make 400 appearances for the team, joining Steve Carlton, Robin Roberts, Ryan Madson, Tug McGraw, Chris Short and Ron Reed.
- Averaged 11.87 SO/9.0 IP (98 SO, 74.1 IP) and had a 31.6 % strikeout rate (98 SO, 310 BF).
- Had five appearances in which he pitched an inning and struck out the side, giving him 30 for his career, more than twice as many as any Phillies reliever since at least 1901.

2020 SEASON:

- Began the season on the IL (June 30-July 22), but still tied for the club lead in appearances (24).
- Retired the first batter 19 times in 24 plate appearances, holding the leadoff batters to a .136/.208/.136 slash line
- In his final 15 apps., was three-for-three in save opps. with a 2.35 ERA (4ER/15.1IP) and 20 strikeouts
- With a season-high four strikeouts in his final appearance on Sept. 27 at TB, moved into fourth on the all-time strikeout list among Phillies relievers (422), behind Ron Reed (519), Ryan Madson (486) and Tug McGraw (483).

2019 SEASON:

- Ranked sixth among NL relievers in games finished (49), tied for seventh in saves (28), eighth in OPP AVG (.186), ninth in save percentage (82.4%), tied for ninth in strikeouts (89) and 10th in WHIP (1.02).
- His 28 saves set a new career high.
- Converted his first career six-out save on May 18 vs. COL.
- Converted 14 straight saves to start the season... posted a 0.55 ERA (1ER/16.1IP) in those games.
- Posted a 1.00 ERA (3ER/27IP) with 10 saves, 13 hits allowed and 34 strikeouts in his final 27 appearances of the season.
- Recorded six saves against the Braves, the most by a Phillie against a single opponent in a season since 2014 (Jonathan Papelbon, seven vs MIA).
- Stranded 80.0% of his inherited runners (16-of-20).
- Following the season, pitched for Este in the Dominican Winter League.

2018 SEASON:

- Among all ML relievers, ranked fifth in SO/9.0 IP (14.35), trailing only Josh Hader (15.82) in the NL.
- · Made his third consecutive OPENING DAY roster.
- Had his saves streak come to an end at 21 on April 11 vs CIN, which at the time was the longest active streak in the majors.
- Optioned to Lehigh Valley (AAA) on June 18 and was recalled for a brief stint with Philadelphia from June 25-30...recalled on Aug. 14 and spent the remainder of the season with the Phillies.
- Made 11 straight scoreless appearances after being recalled, striking out 21 of the 36 batters he faced (58.3%) and allowing five hits in 9.2 IP.
- Was named the Hartford Presents NL Reliever of the Month for August, the first Phillie to win that award and the second Phillie to win a Reliever of the Month Award (Jonathan Papelbon, MLB Delivery Man of Month, April 2012).
- Posted a 2.04 ERA (4ER/17.2IP) with 35 SO and five walks in his final 19 appearances after being recalled on Aug. 14.
- Recorded at least one strikeout in 24 straight appearances from June 17-end of season, the longest streak by a Phillies reliever since at least 1908 and longest active streak in MLB to finish the season.
- Recorded multiple strikeouts in 15 of his final 23 appearances (17.85 SO/9.0 IP, 41 SO, 20.2 IP).

2017 SEASON:

- Appeared in three games for the Dominican Republic in the 2017 World Baseball Classic, pitching to a 2.70 ERA.
- Made his second consecutive OPENING DAY roster
- Among all NL relievers ranked tied for fourth in games finished (56), fifth in games (74), eighth in saves (26) and ninth in save percentage (89.7) and in innings (74.2).
- His 89.7 save percentage was the eighth-highest ever by a Phillies pitcher with at least 20 save opportunities.
- Successfully converted each of his final 20 save opportunities, the longest streak by a Phillie in a single season since Brad Lidge converted all 41 of his saves in 2008.
- Was 15-for-15 in saves against the NL East and posted a 1.64 ERA in 36 games.

2016 SEASON:

- Made his first OPENING DAY roster.
- Among NL relievers, finished third in innings (80.1), tied for third in games (79) and fifth in strikeouts (102)...his 102 strikeouts were the second-most ever by a Phillies reliever, behind only Dick Selma (153 SO in 1970).
- Became the fourth reliever in Phillies history to collect 100 SO in a season.
- Had a career-best 14.2-inning scoreless streak from Sept. 23, 2015-April 22, 2016 (13 G).
- Earned his first career save on May 1 vs CLE.
- Struck out 102 of the 328 batters he faced (31.1%).
 - Following the season, pitched in three games for Este in the DWL.

2015 SEASON:

- Shuttled between Lehigh Valley and the Phillies all season...began the season with Lehigh Valley.
- Pitched at least 2.0 innings in 11 of his 27 appearances with Lehigh Valley and had a 2.01 ERA (5ER/22.1 IP) in those games.
- Averaged 9.15 SO/9.0 IP (41 SO, 40.1 IP) with the Phillies.
- Following the season, pitched in 18 games for Este in the DWL (1-2, 3.00 ERA) and averaged 9.00 SO/9.0 IP (21 SO, 21.0 IP).

2014 SEASON:

- Shuttled between Lehigh Valley and Reading (AA) most of the season.
- Had his contract selected on Aug. 3.
- Made his ML debut and earned the win on Aug. 5 vs HOU (1.0 IP, SO); optioned back to Lehigh Valley following the game.
- Following the season, pitched for Este in the DWL, where he did not allow a run in 18.0 IP (20 G).

MINOR LEAGUE CAREER:

- Spent the 2013 season with Reading...following the season, pitched for Este in the DWL (1-0, 1.93 ERA, 10 G) and Mochis in the Mexican Winter League (0-0, 0.00 ERA, 2 G).
- Spent the entire 2012 season with Clearwater (A)...
 averaged 10.75 SO/9.0 IP...following the season,
 pitched in six games for Este in the DWL.
- Split the 2011 season between Williamsport (A) and Lakewood (A)...averaged 10.98 SO/9.0 IP between both levels (72 SO, 59.0 IP).
- Made his pro debut with the Dominican Summer League Phillies (R) in 2010...held opponents to a .199 AVG (30x151)...also participated in Florida Instructional League.



PLAYER DEVELOPMEN

2022 SEASON IN REVIEW

2023 OPPONENTS

	HECTOR NERIS																			
Year	Team	W	L	ERA	G	GS	CG	SHO	SV	IP	Н	R	ER	HR	НВ	ВВ	SO	WP	ВК	AVG
2010	DSL Phillies (R)	1	1	3.24	16	1	0	0	5	41.2	30	18	15	1	5	13	34	2	1	.199
2011	Lakewood (A)	2	1	3.86	19	0	0	0	0	35.0	34	21	15	6	1	9	43	3	1	.245
	Williamsport (A)	1	1	1.13	15	0	0	0	0	24.0	17	3	3	1	1	8	29	0	0	.198
2012	Clearwater (A)	4	2	3.55	50	0	0	0	6	78.2	64	34	31	7	4	25	94	5	4	.221
2013	Reading (AA)	6	4	4.55	46	8	0	0	0	97.0	89	51	49	14	2	39	93	4	4	.241
2014	Lehigh Valley (AAA)	4	3	4.19	37	1	0	0	2	58.0	50	29	27	5	6	19	58	3	2	.228
	Reading (AA)	2	0	1.86	11	0	0	0	0	19.1	12	4	4	3	0	10	12	0	0	.188
	PHILADELPHIA	1	0	0.00	1	0	0	0	0	1.0	0	0	0	0	0	0	1	0	0	.000
2015	Lehigh Valley (AAA)	1	3	3.62	27	0	0	0	1	37.1	38	16	15	1	0	24	35	2	0	.260
	PHILADELPHIA	2	2	3.79	32	0	0	0	0	40.1	38	19	17	8	4	10	41	3	0	.245
2016	PHILADELPHIA	4	4	2.58	79	0	0	0	2	80.1	59	26	23	9	3	30	102	4	1	.202
2017	PHILADELPHIA	4	5	3.01	74	0	0	0	26	74.2	68	26	25	9	6	26	86	2	1	.239
2018	PHILADELPHIA	1	3	5.10	53	0	0	0	11	47.2	46	27	27	11	1	16	76	5	0	.250
	Lehigh Valley (AAA)	2	0	1.45	19	0	0	0	1	18.2	9	3	3	0	1	7	31	1	1	.138
2019	PHILADELPHIA	3	6	2.93	68	0	0	0	28	67.2	45	24	22	10	6	24	89	2	2	.186
2020	PHILADELPHIA	2	2	4.57	24	0	0	0	5	21.2	24	15	11	0	0	13	27	3	1	.267
2021	PHILADELPHIA	4	7	3.63	74	0	0	0	12	74.1	55	34	30	12	4	32	98	4	1	.202
2022	HOUSTON	6	4	3.72	70	0	0	0	3	65.1	49	29	27	3	6	17	79	6	1_	.205
	R LEAGUE TOTALS	23	15	3.56	240	10	0	0	15	409.2	343	179	162	38		154	429	20	13	.224
MAJO	R LEAGUE TOTALS	27	33	3.46	475	0	0	0	87	473.0	384	200	182	62	30	168	599	29	7	.218
							DIVIS	ION C	EDIEC	RECORE										
Voor	Team/Opp.	w	- 1	ERA	G	GS	CG	SHO		IP	,	R	ER	HR	нв	ВВ	so	WP	вк	AVG
	HOU/SEA	1	0	0.00	2	0	0	0	0	1.1	0	0	0	0	0	0	2	0	0	.000
2022	1100/JE/T	'	Ü	0.00	-		•	•			·			·	·		_		•	.000
										VEC DEC										
V	T(O	147		ED A	_					RIES REC				un	un	DD.		WD	ВИ	A)/C
<u>Year</u> 2022	Team/Opp.		0	3.38	G	GS	CG	SHO	0	2.2	<u>H</u>	R1	ER 1	HR 1	HB	BB	3	WP	BK	AVG
2022	HOU/NYY	1	U	3.38	3	U	U	U	U	2.2	1	1	1	1	U	U	3	U	0	.111
							WOR	I D SE	RIFS	RECORD										
Year	Team/Opp.	w	L	ERA	G	GS	CG	SHO		IP	н	R	ER	HR	нв	ВВ	so	WP	вк	AVG
	HOU/PHI	0	0	0.00	3	0	0	0	0	2.0	1	0	0	0	0	0	4	0	0	.143
		-	-		_	-	-	-	-			-	-	-	-	-		-	-	

NERIS CAREER TRANSACTIONS

- Signed by Philadelphia as a non-drafted free agent on April 29, 2010.
- On Injured List, July 1-23, 2020 (health & safety protocols).
- Signed by Houston as a free agent on Nov. 30, 2021.

⊕ HOUSTON *ASTROS - GOLDEN

NFRIS	GAME	HIGHS
INEINIO		

Longest Winning Streak:	3 (3x) last July 12-31, 2022
Longest Losing Streak:	4 April 23-June 26, 2021
Strikeouts:	6 April 20, 2016 vs. New York (NL)
Walks:	
Innings (starter):	none
Innings (relief):	2.2 April 20, 2016 vs. New York (NL)
Low-Hit Game (CG):	none



™ HOUSTON ★ASTROS

ENOLI PAREDES

SO RHP

R/R 5'11

Born: 9/28/1995 in El Limón, Dominican Republic

Opening Day Age: 27

Contract Status: Signed through 2023

Acquired: Signed as a non-drafted free agent on Oct. 15, 2015.

Resides: El Limón, DR ML Service: 1.103

CAREER HIGHLIGHTS

- Fiery right-handed reliever has pitched parts of three seasons (2020-22) with the Astros, making 37 appearances, while posting a 3.90 ERA (14ER/32.1IP)...has struck out 37 in 32.1 innings, while allowing a .233 opponent batting average.
- Made his Major League debut pitching out of the Astros bullpen in 2020, making 22 electric appearances...mostly pitched in high-leverage situations, posting a 3.05 ERA with 20 strikeouts in his 20.2 innings pitched...also appeared in six POSTSEASON contests in 2020, going scoreless in five of those six appearances.
- Has posted a career 2.57 ERA (92ER/322IP) with 425 strikeouts and a 1.08 WHIP in parts of six years in the Astros minor league system (2016-19, 2021-22).
- Was named a 2017 Midwest League ALL-STAR for Quad Cities...also made the 2019 Carolina League Mid-Season All-Star Team for Fayetteville.

2022 SEASON:

- Had a strong season at Triple A Sugar Land, where he went 5-4 with 12 saves and a 2.63 ERA (16ER/54.2IP)...struck out 81 in 54.2 innings, while allowing a .176 opponent average...named Sugar Land's Reliever of the Year.
- Had a week-long stint in the Majors from June 28-July 4...made three apps. for the Astros, in which he closed out three blowout victories...allowed one run in his 3.0 MLB innings for a 3.00 ERA.

2021 SEASON:

- Split his season between the Majors (12g) and Triple A (26g), while also making a four-game rehab stint at Double A Corpus Christi.
- Made the Astros OPENING DAY roster, his second consecutive...pitched on Opening Day, April 1 at OAK, tossing 1.0 inning, allowing an unearned run... was the first reliever used by the Astros in 2021.
- Struggled with his command at the Major League level, walking 17 in his 8.2 innings pitched...also struck out 15 Major League hitters...allowed just seven hits for a .212 opponent batting average.
- Had huge strikeout numbers at Triple A, fanning 38 in 27.1 innings with the Skeeters...issued 20 walks... posted a 4.28 ERA (13ER/27.1IP) in Triple A action.

NOTES

- Full name is pronounced: eh-NOH-lee puh-RAY-diss.
- Signed by the Astros as a 20-year-old non-drafted free agent on October 15, 2015...signed by Astros scouts Oz Ocampo and Roman Ocumarez.
- Nicknamed "Little Pedro" after Hall of Famer Pedro Martinez...the two share similar statures, upper 90's fastballs and a Dominican descent...while compared to Martinez by others, Paredes idolized another Dominican righty with his stature, former Royals hurler Yordano Ventura, who passed in 2017...Paredes and Ventura are both from the same Dominican province of Samaná.
- Has also earned the nickname "Cannoli" after participating in a minor league promotion while at Class A Fayetteville in 2019...the company behind the promotion, Sweet Martha's, runs a concession stand at Fayetteville's Segra Stadium...in honor of Italian Night, the team asked Enoli to pose with a tray of Sweet Martha's cannolis, creating Enoli's Cannolis...prior to the shoot, Enoli had never heard of a cannoli...while the promotion has stuck with Enoli, he did not stick around for it himself, as he was promoted to Corpus Christi prior to the Woodpeckers game that night.
- A native of the Dominican, Paredes grew up a Spanish speaker and did not begin learning English until signing with the Astros...he looks for opportunities to practice his English and does all his interviews in English.
- Added to the Astros 40-man roster on Nov. 20, 2019... spent the entire 60-game 2020 season in the Majors, accumulating 1.000 full year of service time...used his second of his three option years in 2022.
- Made three appearances for the Astros in April before being sidelined with right side soreness on April 9...rehabbed with the Hooks and was activated on May 16...made another nine appearances before hitting the IL on June 11 with a right shoulder strain...rehabbed at Sugar Land before being activated an optioned to Triple A on July 3...would make the rest of his appearances on the season at Triple A...returned for a three-day stint in the Majors from Sept. 1-3, but did not pitch.
- After the season, pitched for Escogido in the Dominican League, making four appearances with a 1-0 record and a 4.15 ERA (2ER/4.1IP).

PAREDES, ENOLI

ASTROS RONT OFFICE

2020 SEASON

HOUSTON * ASTROS

- Made his MLB debut with the Astros, showcasing his electric stuff in 22 appearances out of the bullpen...struck out 20 batters in 20.2 innings.
- Held left-handed hitters to a .143 (6x42) opponent batting average with just one extra-base hit (triple) and a .408 OPS (.217 OBP/.190 SLG).
- Made his Major League debut on July 24 vs. SEA, tossing a scoreless 9th inning while working around a leadoff single.
- Was the third Dominican pitcher in team history to make his MLB debut on OPENING DAY, joining Julio Solano (1983) and Joaquin Andujar (1976).
- Was scoreless in five of his seven POSTSEASON appearances, posting a 5.14 ERA (4ER/7IP)...gave up just three hits for a .136 opponent batting average (3x22)...threw scoreless outings in all three of Houston's wins in the ALDS against the A's, capturing holds in Games 1 and 2...pitched in four games during the ALCS (4ER/3.1IP).

MINOR LEAGUES:

- Recorded a 2.78 ERA (29ER/94.0IP) with a careerhigh 128 strikeouts and a 0.98 WHIP in 2019...was named a Carolina League Mid-Season All-Star after posting a 1.64 ERA with Fayetteville.
- Posted a 1.43 ERA (11ER/69IP) in 2018 with 90 strikeouts against 29 walks...also recorded pristine 0.91 WHIP and allowed just one homer.
- Named to the Midwest League Midseason All-Star Team in 2017...posted a 2.11 ERA (38.1IP/9ER) with a 0.89 WHIP that season.
- In his debut season of 2016, was named the GCL Astros Player of the Month for August after posting a 1.38 ERA (2ER/13IP) with 21 strikeouts.

PERSONAL:

 Enoli and his wife, Raquel, reside in El Limón, D.R., with their daughter, Emily.

	ENOLI NORVETO PAREDES																			
ENULI NURVETU PAREDES																				
Year	Team	w	L	ERA	G	GS	CG	SHC	sv	IP	н	R	ER	HR	НВ	ВВ	so	WP	вк	AVG
2016	GCL Astros (R)	1	3	3.74	12	3	0	0	3	33.2	25	18	14	0	3	19	46	5	0	.207
2017	Quad Cities (A)	1	3	2.11	8	6	0	0	0	38.1	21	9	9	3	0	13	33	4	0	.163
2018	Quad Cities (A)	2	3	1.46	16	5	0	0	2	55.2	28	14	9	0	1	26	71	8	0	.143
	Buies Creek (A)	4	1	1.35	8	0	0	0	0	13.1	6	3	2	1	2	3	19	1	0	.133
2019	Fayetteville (A)	3	1	1.64	10	6	0	0	0	44.0	21	9	8	3	2	21	59	3	0	.141
	Corpus Christi (AA)	2	3	3.78	12	6	0	0	1	50.0	29	27	27	1	5	21	69	2	2	.155
2020	HOUSTON	3	3	3.05	22	0	0	0	0	20.2	18	9	7	1	1	11	20	0	0	.237
2021	HOUSTON	0	0	6.23	12	0	0	0	0	8.2	7	10	6	0	2	17	15	1	0	.212
	Corpus Christi (AA)#	0	0	0.00	4	0	0	0	0	5.0	1	0	0	0	0	1	9	0	0	.071
	Sugar Land (AAA)	1	0	4.28	26	0	0	0	1	27.1	27	13	13	7	4	20	38	5	0	.255
2022	Sugar Land (AAA)	5	4	2.63	50	0	0	0	12	54.2	34	24	16	4	2	31	81	3	0	.176
	HOUSTON	0	0	3.00	3	0	0	0	0	3.0	3	1	1	0	0	3	2	0	0	.273
MINC	OR LEAGUE TOTALS	19	18	2.57	146	26	0	0	19	322.0	192	111	92	19	19	155	425	31	2	.170
MAJO	OR LEAGUE TOTALS	3	3	3.90	37	0	0	0	0	32.1	28	20	14	- 1	3	31	37	1	0	.233
#Reha	b Appearance																			
							DIVIS	ION S	ERIES	RECOR)									
Year	Team/Opp.	W	L	ERA	G	GS	CG	SHC	SV	IP	н	R	ER	HR	НВ	BB	SO	WP	BK	AVG
2020	HOU/OAK	0	0	0.00	3	0	0	0	0	3.2	0	0	0	0	0	0	4	0	0	.000
						СН	AMPI	ONSH	P SEF	RIES REC	ORD									
Year	Team/Opp.	w	L	ERA	G	GS	CG	SHC		IP	Н	R	ER	HR	НВ	ВВ	so	WP	вк	AVG
2020	HOU/TB	0	0	10.80	4	0	0	0	0	3.1	3	4	4	1	2	4	5	0	0	.273

PAREDES CAREER TRANSACTIONS

- Signed by Houston as a non-drafted free agent on Oct. 15, 2015.
- On Injured List, April 9-May 16, 2021 (right side soreness).
- On Injured List, June 11-July 3, 2021 (right shoulder strain).

PAREDES GAME HIGHS

Longest Winning Streak:	2 Sept. 8-19, 2020
Longest Losing Streak:	
Strikeouts:	
Walks:	
Innings (starter):	none
Innings (relief):	
Low-Hit Game (CG):	none



JEREMY PEÑA

R/R

202

Born: 9/22/97 in Santo Domingo, D.R.

Opening Day Age: 25

Contract Status: Signed through 2023

Acquired: Selected in the third round of the June 2018 draft.

Resides: Providence RI ML Service: 1.000

CAREER HIGHLIGHTS

- Slick-fielding shortstop is entering his second Major League season after an incredible rookie year in 2022, in which he hit 22 homers in the regular season, earned a Gold Glove and powered his way through the postseason en route to a ALCS and World Series MVP.
- Hit .253 (132x521) with 20 doubles and 22 homers in 136 games for the Astros in 2022...tied his predecessor, Carlos Correa, with 22 homers in their rookie seasons, the second-highest total by a rookie in franchise history (Yordan Alvarez, 27 HR in 2019)...finished fifth in Rookie of the Year voting.
- Was great defensively his rookie season, becoming the first rookie shortstop in MLB history to earn a Gold Glove...he was also the first Astros rookie to win a Gold Glove at any position...per FanGraphs, ranked tied for first in the Majors among SS in DRS (15).
- Had an incredible POSTSEASON run in 2022, in which he hit .345 (20x58) with five homers, eight RBI and a 1.005 OPS in 13 games...named MVP of the ALCS and of the World Series, becoming the first rookie position player to win MVP of an LCS and WS in the same season...according to Stats LLC, is the only player to win a Gold Glove, LCS MVP and World Series MVP over an entire career...he did it in a single season.
- Prior to the 2022 season, had a highly productive minor league career, in which he posted a strong .291 (201x690) career batting average with 85 RBI, 73 walks, 29 steals and a .814 OPS (.371 OBP/.443 SLG) in 182 minor league games.
- Played in the Dominican Winter League in th2 2020 and 2021 offseasons with the Estrellas de Oriente... earned the league's Gold Glove Award at shortstop in both seasons...also named the league's Rookie of the Year in 2020-21...over the two year's combined. hit .298 (71x238) with eight doubles, five homers and 24 RBI in 60 regular season games.
- Named the Triple A West Player of the Week for the week of Sept. 20-26, 2021, after hitting .478 (11x23) with three doubles, a triple, five home runs and seven RBI in the week...on Sept. 21 at Albuquerque, hit three home runs, including an inside the parker and a walkoff two-run homer.
- Was an ALL-STAR in each of his first two professional seasons, earning the honors in 2019 in the Class A Midwest League and in 2018 in the Class A Short Season New York-Penn League.

NOTES

- Born in Santo Domingo, DR, Jeremy spent his childhood in the Dominican before moving to Rhode Island with his family at the age of nine...did not speak English when he moved to Rhode Island and credits playing sports as a way to connect with kids his age without knowing the language.
- Played baseball at Classical HS (RI) in Providence, serving as team captain his senior season in 2015...in his high school career, received All-State honors and was a two-time All-Division First Team selection... also participated in Track and Field for four years and was a member of a State Championship team...drafted by Atlanta in the 39th round of the June 2015 draft, but did not sign.
- Was not heavily recruited by colleges until his senior season in high school...the University of Maine, on the other hand, had followed Jeremy the majority of his high school career...Jeremy credits that early interest in his decision to attend Maine, where he played three seasons for the Black Bears...started every game during his collegiate career...in his iunior season of 2018, led Maine in triples and runs scored and was named to the America East Second Team...at the time of the 2018 draft, was rated by ESPN.com as the No. 81 overall draft prospect.
- Drafted by Houston in the third round of the June 2019 draft with the 102nd overall selection...signed by Astros scout Bobby St. Pierre.
- Jeremy is the son of Gerónimo Peña, who played second base in the Major Leagues for seven seasons with St. Louis (1990-95) and Cleveland (1996)... during his seven seasons in the Majors. Gerónimo batted .262 (265x1010) with 124 RBI and 54 steals... despite being the son of a Major Leaguer, Jeremy never saw his dad play since he wasn't born until Gerónimo's playing career ended...in his six seasons with the Cardinals. Gerónimo shared an infield with Ozzie Smith, known as one of the greatest defensive shortstops in MLB history...throughout Jeremy's life, Gerónimo has passed along many of Ozzie's defensive lessons to his son.
- Repopularized heart hands last season, forming his hands in the shape of a heart after big hits...he does this as a shout out to his mother, Carmen Cecilia.
 - Added to the Astros 40-man roster on Nov. 19, 2021... accrued 1.000 full year of MLB service time in 2022.

FRONT OFFICE ASTROS

SCOUTING + PLAYER DEVELOPMENT

VINUTE MAID

2022 SEASON

○ HOUSTON * ASTROS

- Entered the season as a prospect, ranking fourth in the Astros system per MLB.com
- Played his first MLB season, batting .253 (132x521) with 22 home runs, 63 RBI, 20 doubles, two triples, and a .715 OPS (.289 OBP / .426 SLG).
- Among AL rookie position players, ranked second in HR (22), third in WAR (5.0), fourth in hits (132), fourth in runs (72), fourth in extra-base hits (44) and fourth in RBI (63).
- Was named the AL Gold Glove winner at shortstop...
 according to Elias, he's the first rookie shortstop in
 MLB history to earn a Gold Glove...he was also the first
 Astros rookie to win a Gold Glove at any position.
- Per FanGraphs, ranked tied for first in the Majors among SS in DRS (15).
- With 22 homers, tied Carlos Correa (2015) for the second-most home runs by a rookie in Astros franchise history...trailed only Yordan Alvarez (27 HR in 2019) i nthat category.
- Became the sixth Astros rookie to hit 20 homers in a season, joining Yordan Alvarez (2019), Carlos Correa (2015), George Springer (2014), Lance Berkman (2015) and Glenn Davis (1985).
- Made his first career OPENING DAY roster and started at shortstop on Opening Day.
- On April 22, hit first career walk-off home run...
 marked his first career walk-off hit...became the first
 Astros rookie to hit a walk-off home run since Brian
 Bogusevic did so on Aug. 16, 2011 vs. CHC.
- From May 2-18, he recorded a 10-game hitting streak, in which he hit .441 (15x34) with three homers, 11 RBI and a 1.224 OPS in that span.
- Had one IL stint that lasted 10 games due to left thumb discomfort from June 14-26.
- The Astros went 42-7 when he batted 2nd in the lineup...hit 2nd in 24 of the Astros last 31 games (21-3 record)...hit .290 (60x207) with nine doubles, 13 homers, 31 RBI and a .837 OPS while hitting 2nd.

- Had an incredible **POSTSEASON**, in which he hit .345 (20x58) with five doubles, five homers, eight RBI and a 1.005 OPS in 13 games...named MVP of the ALCS and of the WS, becoming the first rookie position player to win MVP of an LCS and WS in the same season.
- According to Stats LLC, is the only player to win a Gold Glove, LCS MVP and World Series MVP over an entire career, though he did it within a single season.
- Finished the ALDS vs. SEA hitting .250 while recording a HR, RBI and BB...hit a solo homer in the 18th inning of Game 3 to give the Astros the lead in their 1-0 win.
- Named the ALCS MVP after hitting .353 with two HR and four RBI in the series...hit a game-tying, three-run homer in Game 4...is one of just five rookies in MLB history to earn MVP honors in an LCS, following Mike Boddicker (1983), Liván Hernández (1997), Michael Wacha (2013) and Randy Arozarena (2020).
- Hit .400 (10x25) with two doubles, one homer and three RBI in the World Series...joined George Springer (2017) as Astros players to win World Series MVP.
- Became the third rookie (first rookie position player) to win World Series MVP, following FLA Livan Hernandez in 1997 and LAD Larry Sherry in 1959...hit safely in all six games this World Series and is the only rookie with a six-game World Series hitting streak.
- Was the 12th foreign-born World Series MVP and second straight (Soler, 2021)...was also the first son of a Major Leaguer to win World Series MVP.
- Is the ninth player (second rookie) to win MVP of the LCS and World Series: LAD Corey Seager in 2020, SF Madison Bumgarner in 2014, STL David Freese in 2011, PHI Cole Hamels in 2008, FLA Livan Hernandez in 1997, LAD Orel Hershiser in 1988, STL Darrell Porter in 1982 and PIT Willie Stargell in 1979.
- Is one of four rookies with two game-winning RBI in a World Series, joining NYY Hideki Matsui in 2003, CIN Hal Morris in 1990 and NYY Gil McDougald in 1951.

MINOR LEAGUES:

- Hit .297 (43x145) with five doubles, three triples, 10 HR, 21 RBI and a .942 OPS in 37 games in the Astros minor league system in 2021...missed the first three months of the season after undergoing left wrist surgery in April...returned to action in August and was eventually promoted to Triple A on Aug. 28...in his last 30 games of the season with the Skeeters, he hit all 10 of his homers, while slugging .598...named the Triple A West Player of the Week for the week of Sept. 20-26 after hitting .478 (11x23) with three doubles, a triple, five home runs and seven RBI in the week...on Sept. 21 at Albuquerque, hit three home runs, including an inside the parker and a walkoff two-run homer...following his minor league season, spent the entire postseason on the Astros Taxi Squad...returned to the Dominican Winter League after the season and earned his second straight Gold Glove Award at shortstop, while hitting .291 (34x117) with six doubles, two homers and 15 RBI in 30 regular season games.
- Appeared in 11 games for the Astros in Spring Training in what was his only affiliated game action of 2020 due to the COVID-19 shutdown...was not on the club's initial 60-man Player Pool, but was added to the group in September and finished his season at the Astros alternate training site...in the offseason, went on to play for the Estrellas in the Dominican Winter League and was named the league's Rookie of the Year and the Gold Glove winner at shortstop...finished his Winter League season hitting .306 (37x121) with seven extra-base hits in 30 regular season games...hit .235 (8x34) with two homers and five RBI in eight Dominican Winter League postseason games.
- Played in 109 games between Quad Cities (66g) and Fayetteville (43g) in 2019...recorded a .303 (124x409) batting average with 54 RBI, seven home runs and a .825 OPS (.3850BP/.440SLG)...was named to the Midwest League Midseason All-Star Team...also received his first Spring Training invite.

JEREMY JOAN PEÑA																				
Year	Team	AVG	G	AB	R	Н	2B	3B	HR	RBI	BB	SO	SB	CS	OBP	SLG	SF	SH	НВ	E
2018	Tri-City (A)	.250	36	136	22	34	5	0	1	10	18	19	3	0	.340	.309	1	0	1	10
2019	Quad Cities (A)	.293	66	242	44	71	8	4	5	41	35	57	17	6	.389	.421	5	0	6	6
	Fayetteville (A)	.317	43	167	28	53	13	3	2	13	12	33	3	4	.378	.467	1	0	5	5
2020					Did n	ot play	; Canc	ellatio	n of m	ninor le	ague	seasor	۱							
2021	GCL Astros (R)	.348	7	23	3	8	1	1	0	2	2	6	1	0	.444	.478	0	0	2	1
	Sugar Land (AAA)	.287	30	122	22	35	4	2	10	19	6	35	5	1	.346	.598	0	0	5	3
2022	HOUSTON	.253	136	521	72	132	20	2	22	63	22	135	11	2	.289	.426	5	1_	6	19
	R LEAGUE TOTALS		182	690	119	201	31	10	18	85	73	150	29	11	.371	.443	7	0	19	25
MAJO	OR LEAGUE TOTALS	.253	136	521	72	132	20	2	22	63	22	135	11	2	.289	.426	5	1	6	19
										CORD										
Year	Team/Opp.	AVG	G	AB	R	H	2B	3B	HR	RBI	BB	SO	SB	CS	OBP	SLG	SF	SH	HB	<u>E</u>
2022	HOU/SEA	.250	3	16	4	4	1	0	1	1	1	4	0	0	.294	.500	0	0	0	0
						CHAM	PION:	SHIP S	ERIES	RECO	RD									
Year	Team/Opp.	AVG	G	AB	R	н	2B	3B	HR	RBI	BB	SO	SB	CS	OBP	SLG	SF	SH	HB	Е
2022	HOU/NYY	.353	4	17	3	-	-	_	2	4	0	- 4	0	_	252	024	0	- 1	0	0
	HUU/INTT	.SSS	4	17	3	6	2	0	2	4	U	4	U	0	.353	.824	U	- 1	U	
	HOU/INTT	.333	4	17	3	6	2	0	2	4	U	4	U	U	.353	.824	U	- 1	U	Ü
	HOO/NTT	.333	4	17	3	-	_	-	_		U	4	U	U	.333	.824	U	1	U	Ü
Voar					_	w	ORLD	SERIE	S REC	ORD	-			-				SH .		
<u>Year</u> 2022	Team/Opp. HOU/PHI	.555 AVG .400	G	AB 25	8 5	-	_	-	_		BB 1	SO	SB	cs	.353 OBP	.824 SLG	SF 0	SH	НВ	<u>Е</u>

PEÑA CAREER TRANSACTIONS

- Selected by Houston in the third round of the June 2018 draft.
- On Injured List, June 15-26, 2022 (left thumb discomfort)

PEÑA GAME HIGHS								
vs. Los Angeles (AL) vs. Los Angeles (AL) , 2022 vs. Tampa Bay ept. 6, 2022 vs. Texas 10 May 2-18, 2022 none								
vs. Los An , 2022 vs. T ept. 6, 2022 10 May 2								

LEAD	OOFF H	R		PINC	H-HIT	HR	WALK-OFF HR							
No. Date	Opp.	Pitcher	No.	Date	Opp.	Pitcher	No.	Date	Opp.	Pitcher				
none			none				1	4/24/22	TOR	Romano				
							2	7/3/22	LAA	Tepera				

		P	Eña car	EER FIEL	DING			
YEAR	POSITION	PCT.	G	РО	Α	Е	TC	DP
2022	Shortstop	.963	134	146	347	19	512	64

ASTROS FRONT OFFICE

PEÑA, JEREMY

SCOUTING + PLAYER DEVELOPMENT

2022 SEASON IN REVIEW



JOE PEREZ

Born: 8/12/99 in Southwest Ranches, FL Opening Day Age: 23

Contract Status: Signed through 2023

Acquired: Selected in the second round of the June 2017 draft.

Resides: Pembroke Pines Fl ML Service: 0.007

CAREER HIGHLIGHTS

- Corner infielder made his MLB debut in 2022. appearing in one game for the Astros in April (0x1).
- Has appeared in 243 career minor league games, hitting .272 (257x946) with 61 doubles, 32 HR and 125 RBI...has appeared in only 243 games in his six years (2017-22) in the Astros system due to a pair of surgeries (Tommy John & shoulder) and the cancellation of the 2020 minor league season.
- Has primarily played third base (174g) in his minor league career, while also playing games at first base (24g), the outfield (19g) and making one appearance at second base.
- Had a breakout 2021, combining to hit .291 (125x430) with 34 doubles, 18 HR, 61 RBI and an .849 OPS in 106 games in the minors...added to the club's 40-man roster after this season.
- While playing for Class A Short-Season Tri-City in 2019, named the New York-Penn League Player of the Week from Aug. 5-11, 2019...had a two-homer game and drove in six on Aug. 6 vs. Lowell.

2022 SEASON:

- After spending Spring Training with the Astros, was optioned to Double A Corpus Christi to begin the regular season...before the Hooks began play, was recalled by the Astros on April 8 and made his MLB debut that night at LAA, going 0x1 as a PH and defensive replacement.
- Had two Major League stints, April 8-10 and from April 15-18, in which he accrued a total of seven days of MLB service.

NOTES

- Graduated from Archbishop McCarthy HS in Southwest Ranches, FL, in 2017, where he starred as a twoway player...hit .526 (40x76) with 14 doubles, nine homers, three triples and a 1.726 OPS (.581 OBP/1.145 SLG) during his senior year...on the mound, he posted a 1.88 ERA and 40 strikeouts in just 18.2 innings over eight appearances...in his high school career, named a 2017 Rawlings-Perfect Game 1st Team All-American, as well as a 2016 Underclass 1st Team and 2015 Underclass 2nd Team selection by Perfect Game.
- Entering the 2017 draft, ranked as the No. 92 prospect available by MLB.com...the Astros selected him in the second round of the draft at 53rd overall...signed by Astros scout Charlie Gonzalez.
- At the time of the draft, it was known that Perez would require Tommy John surgery, which he underwent shortly after his selection...would not return to game action until June of 2018.
- Added to the Astros 40-man roster on Nov. 19, 2021... had one stint in the Majors in 2022, accruing seven days of Major League service.
- Returned to Corpus and ran into injury issues. which sidelined him for May and most of June... returned to action on June 23 on a minor league rehab assignment...returned to health and made it back to Corpus in July...played the next two months with the Hooks before a promotion to Triple A Sugar Land in late September.
- Combined to hit .290 (94x324) with 20 doubles. seven homers and 37 RBI in 83 minor league games in 2022...played primarily third base, but also appeared in games at first base and in the corner outfield positions.

MINOR LEAGUES:

- Had a breakout 2021 season, combining to hit .291 (125x430) with 34 doubles, 18 HR, 61 RBI and an .849 OPS in 106 games in the Astros minor league system...topped out at Double A Corpus Christi, where he hit .267 (75x281) with 19 doubles, eight homers and 27 RBI in 69 games...began the year at Class A Fayetteville, appearing in 12 games before a promotion to Class A Asheville...played in 25 games for the Tourists and was promoted to Corpus Christi, where he finished the season.
- Did not play in an official game in 2020 due to the COVID-19 minor league shutdown.
- Played the entire 2019 season at Class A Short-Season Tri-City, appearing in 50 games...named the New York-Penn League Player of the Week for the week of Aug. 5-11, 2019...hit a two-homer game and drove in six on Aug. 6 vs. Lowell.
- Made his pro debut for the GCL Astros in 2018.... sidelined with a shoulder injury, which eventually required surgery, ending his season.

	JOSEPH PEREZ																			
Year	Team	AVG	G	AB	R	Н	2B	3B	HR	RBI	ВВ	so	SB	cs	ОВР	SLG	SF	SH	НВ	Е
2018	GCL Astros (R)	.364	4	11	1	4	0	0	0	0	3	1	1	0	.500	.364	0	0	0	3
2019	Tri-City (A)	.188	50	181	23	34	7	2	7	27	11	54	3	1	.246	.365	0	0	3	7
2020																				
2021	Fayetteville (A)	.300	12	50	7	15	4	0	2	8	9	13	0	2	.407	.500	0	0	0	4
	Asheville (A)	.354	25	99	24	35	11	0	8	26	10	21	1	1	.413	.707	0	0	0	4
	Corpus Christi (AA)	.267	69	281	34	75	19	0	8	27	24	80	2	1	.322	.420	2	0	0	17
2022	HOUSTON	.000	1	1	0	0	0	0	0	0	0	1	0	0	.000	.000	0	0	0	0
	Corpus Christi (AA)	.265	64	257	30	68	16	0	6	28	26	70	3	0	.335	.397	0	0	1	8
	GCL Astros (R)	.316	11	38	3	12	3	0	0	3	2	9	1	0	.350	.395	0	0	0	3
	Sugar Land (AAA)	.483	8	29	6	14	1	0	1	6	6	6	0	0	.571	.621	0	0	0	2
MINC	OR LEAGUE TOTALS	.272	243	946	128	257	61	2	32	125	91	254	11	5	.337	.442	2	0	4	48
MAJO	OR LEAGUE TOTALS	.000	1	1	0	0	0	0	0	0	0	1	0	0	.000	.000	0	0	0	0

PEREZ CAREER TRANSACTIONS

 \bullet Selected by Houston in the second round of the June 2017 draft.

PEREZ GAME HIGHS

Hits:	
Home Runs:	none
RBI:	none
Stolen Bases:	none
Longest Hitting Streak:	none
Career Grand Slams:	none

PEREZ CAREER FIELDING

YEAR	POSITION	PCT.	G	PO	Α	E	TC	DP
2022	Third hace	1 000	1	٥	1	Λ	1	0

2023 OPPONENTS

ASTROS FRONT OFFICE

ASTROS COACHING STAFF

PEREZ, JOE

SCOUTING + PLAYER DEVELOPMENT

185



RYAN PRESSLY

SS RHP

'R 6'2 21

Born: 12/15/88 in Dallas, TX

Opening Day Age: 34

Contract Status: Signed through 2024

Acquired: From Minnesota in exchange for RHP Jorge Alcala and OF Gilberto Celestino on July 27, 2018.

ML Service: 9.039

CAREER HIGHLIGHTS

- Veteran reliever and 2019 All-Star is entering his fifth season with the Astros after being acquired midseason in 2018...spent his first five-plus seasons with Minnesota (2013-18).
- In his Major League career, Pressly has posted a 29-28 record with 77 saves and a 3.20 ERA (188ER/528IP) in 499 career games...has posted 561 strikeouts in his 528.0 career innings pitched.
- In his Astros career, from July 27, 2018 through the end of the 2022 season, has gone 12-12 with 76 saves, 45 holds, a 2.39 ERA (56ER/211IP) and 279 strikeouts in 218 appearances.
- Moved into the Astros full-time closer role in 2020 and has compiled a total of 76 career saves with the franchise...enters the 2022 season ranking tied for fourth in saves in franchise history along with RHP Fred Gladding...the two immediately trail RHP Brad Lidge (123) in that category.
- Has made 41 career POSTSEASON appearances, going 2-0 with a 2.56 ERA (11ER/38.2IP), while also going 11-for-11 in save opportunities...has been scoreless in 24 of his 26 postseason appearances in the Astros last three playoff runs (2020-22)...is the club's all-time leader in postseason appearances (41) and postseason saves (11).
- Had an incredible 2022 in which he set career highs in saves (33), WHIP (0.89) and opponent average (.181)...set a club record by a reliever by retiring 32 consecutive batters over parts of 10 outings from June 25-July 28...pitched the 9th inning in two combined no-hitters this season, on June 25 at NYY and in Game 4 of the World Series...also had three K's in the Astros MLB record-tying 20-strikeout game on July 3 vs. LAA...followed up his regular season by not allowing an earned run in 11.0 postseason innings, recording 13 strikeouts and converting all six save chances successfully.
- Named to his first career ALL-STAR TEAM in 2019 after posting a career-best 2.32 ERA (14ER/54.1IP).
- Posted the longest scoreless appearance streak in MLB history, a 40-game streak that began on Aug. 15, 2018 and ended on May 24, 2019 vs. BOS.
- Split his 2018 season between the Astros and Twins and combined to lead the AL with 77 appearances... in his 26 games with Houston, posted a 0.77 ERA (2ER/23.1IP) with 32 strikeouts, three walks and just 11 hits allowed (.138 opponent average).

NOTES

Resides: Argyle, TX

- Attended Carrollton American Heritage Academy for his first three years of high school and starred as a pitcher and shortstop, leading the conference in 23 different offensive categories...for his senior year, transferred to Marcus High School, which is in Flower Mound, TX, a suburb of Dallas.
- Played baseball and football (defensive back) at Marcus HS, where he graduated in 2011...was tackled and suffered a torn ACL during his senior season, ending his football career...received a scholarship to play baseball at Texas Tech but elected to play professional baseball after being drafted by Boston in the 11th round of the June 2007 draft...signed by Red Sox scout Jim Robinson.
- Played five seasons (2008-12) in the Red Sox minor league system before being selected by Minnesota in the 2012 Rule 5 Draft...was selected fourth overall, three picks after the Astros selected RHP Josh Fields first overall
- After spending his first five and a half MLB seasons in Minnesota, the Astros traded for Pressly just before the trade deadline in 2018...he immediately improved, crediting this improvement to a change in pitch mix and location...he began throwing his curveball more and throwing his fastball up in the zone...both changes play into his huge spin rate numbers on those pitches... he finished the 2022 season with a spin rate on his curveball in the 100th percentile of all pitchers, while his fastball spin rate checked in at the 97th percentile.
- Ryan is an avid outdoorsman and hunter, making it ironic that he named his daughter, born July 20, 2022, Hunter Lee...Ryan and his wife, Kat, also have an older son, Wyatt, born in August of 2021.
- Made an appearance on Bravo this offseason, serving as a guest bartender for Watch What Happens Live with Andy Cohen...was asked to join the show after was discovered that he and his wife were fans of the Bravo show Real Housewives of Salt Lake City.
- Since being acquired by the Astros, has signed a pair of contract extensions to keep him in Houston...originally signed a two-year deal with a vesting option on March 20, 2019, which covered the 2020-22 seasons...resigned with the club for another two years on April 7, 2022, which covers the 2023-24 campaigns.

2022 SEASON:

HOUSTON*ASTROS

- Served as Astros primary closer, going 3-3 with a career-high 33 saves a 2.98 ERA...worked around two IL stints during productive season, in which he struck out 65 in 48.1 innings...allowed batters to hit just .181 off of him...moved into a tie for fourth alltime among Astros saves leaders with 76...recorded a 130 ERA+.
- His 33 saves were a career-high and ranked fourth in the AL...converted 30-of-34 (88.2%) save opportunities and 12 straight to close the regular season.
- Reached career bests in saves (33), WHIP (0.89), opp. AVG (.181), opp. SLG (.277), opp. OPS (.516), strikeout % (35.7%) and hits allowed per 9 innings (5.59).
- Finished the season with 76 career saves as an Astro, which ranked tied for fourth in franchise history...passed seven former Astros on that alltime list in 2022, most recently former RHP Joe Sambito for 6th place...became one of 10 different pitchers in Astros franchise history to record 30 saves in a single season.
- AL rankings: fourth in saves (33), tied for fourth in save percentage (89.2%), fifth in opponent on-base percentage (.239), fifth in opponent OPS (.516) and 10th in strikeouts per 9 innings (12.10).
- Dominated at home, posting a 2.22 ERA and striking out 41 batters in 24.1 innings...during the day, recorded 14 saves with a 2.21 ERA...in July and September, had a 1.80 ERA and a 2.08 ERA respectively.
- Was placed on IL on April 16 with right knee inflammation, missing 19 games before being activated on May 5...went on paternity list on July 21 and was reactivated on July 24, missing five games... placed on IL again on Aug. 22 with neck spasms, missing 15 games before being activated on Sept. 9... appeared in one game at Triple A while rehabbing from injury, tossing 1.0 hitless inning.
- Made eighth OPENING DAY roster and fourth straight with the Astros...signed to a two-year contract extension, which covers the 2023-24 seasons on Opening Day...the deal also includes an option for the 2025 campaign.

 Worked a scoreless 9th inning on June 25 at NYY as the third and final pitcher in the Astros combined no-hitter...struck out two in the outing to earn the save. ASTROS FRONT OFFICE

PLAYER DEVELOPMEN

2023 OPPONENTS

- Set a club record by a reliever by retiring 32 consecutive batters over parts of 10 outings from June 25 at NYY through July 28 vs. SEA...bested RHP Dave Guisti, who retired 27 consecutive batters in 1965...per Elias, Pressly's 32 straight batters retired ties as the longest such streak in club history, also reached by RHP Justin Verlander (Sept. 1-7, 2019)...totaled 11 innings, striking out 19...earned seven saves and two wins in those appearances.
- Had three K's in the Astros MLB record-tying 20-strikeout game on July 3 vs. LAA.
- Pitched 2.0 innings on July 14 at LAA, the only time he pitched more than 1.0 frame.
- Struck out all three batters in an inning five times.
 - Led the 2022 POSTSEASON with six saves while not allowing a single run over 11.0 innings...struck out 13 batters while allowing a .108 opponent batting average...in Game 5 of World Series, made a 1.2 inning save, allowing no hits...clinched WS victory for Astros in Game 6 with a seven-pitch 9th inning.
- Became one of 14 relievers to toss 11+ innings in a single postseason and not give up an earned run... teammate RHP Byran Abreu also joined Pressly on this list.
- His six saves this postseason tied for the second-most ever with nine other pitchers.
- Is the club's all-time leader in postseason appearances (41) and postseason saves (11)... surpassed RHP Brad Lidge (6) for the most saves in Astros postseason history in 2022.

2021 SEASON:

- Had the best season of his career, recording a 2.25 ERA (16ER/64IP) with 81 strikeouts, 0.97 WHIP, and a .208 opponent batting average in 64 appearances.
- Made his seventh career OPENING DAY roster and his third consecutive with the Astros.
- His saves (26) and ERA (2.25) were his best for a single season, while his 0.97 WHIP was his secondbest (had 0.90 WHIP in 2019).
- His 92.9% save pct. (26 SV, 28 opp.) ranked tied for third all-time in club history for a single season.
- Among AL relievers, ranked second in save perc. (92.9%), fourth in saves (26), eighth in WHIP (0.97) and ninth in ERA (2.25).
- Recorded a dominant POSTSEASON, notching a 0.93 ERA (1ER/9.2IP) with 14 strikeouts and two walks...recorded his only save of the postseason in Game 1 of the ALCS vs. BOS.

__

2020 SEASON

○ HOUSTON * ASTROS

- Stepped into the closer's role and notched a careerhigh 12 saves over 23 games...ranked tied for third in the AL in saves.
- Successfully converted 11 of his last 13 save chances of the season, spanning his final 18 games...posted a 2.08 ERA (4ER/17.1IP) with four walks and 25 strikeouts in that span.
- Made his sixth-career OPENING DAY roster... reached 400.0 career innings on Aug. 16 vs. SEA.
- Earned the save in both games of the doublehleader on Aug. 29 vs. OAK, becoming the third pitcher in franchise history to get a save in both games of a doubleheader (per Elias), joining Todd Jones (Aug. 4, 1995 at PIT) and Fred Gladding (July 20, 1969 vs. SD)...threw 19 pitches between both games, striking out four batters.
- Pitched in seven postseason games, capturing four saves with a 2.45 ERA (2ER/7.1IP)...was scoreless in six of his seven outings.
- Got the save in Game 2 of the Wild Card Series at MIN with two strikeouts in a scoreless 9th inning, clinching a series victory for Houston against his former club...pitched in three games in the ALDS, capturing a save in Game 2...appeared in three ALCS games, earning the win in Game 5 and saves in Games 4 and 6.

2019 SEASON:

- Named to his first career ALL-STAR team...among AL relievers, ranked tied for first in holds (31), sixth in WHIP (0.88) and tied for sixth in K/BB ratio (6.00).
- Posted the longest scoreless appearance streak in MLB history, a 40-game streak that began on Aug. 15, 2018 and ended on May 24, 2019 vs. BOS... overtook Craig Kimbrel's MLB record streak of 38 games that was set in 2011...his scoreless streak was tied for the second-longest by a reliever in terms of innings pitched (39IP) in the Expansion Era (since 1961) with RHP Brad Ziegler (39IP in 2008), trailing only RHP Gregg Olson (41IP from 1989-90)...his 39.0-inning scoreless streak marked a new franchise record...Roy Oswalt previously held the record at 32.1 innings pitched in 2008...also posted a 32-game road scoreless streak, which tied the fifth-longest streak in MLB history.
- Held left-handed hitters to a .124 opponent batting average with a .361 OPS (.165 OBP/.196 SLG)...posted the second-best opponent OPS against lefties in the Majors (min. 90 batters faced)
- Posted a 0.75 ERA (2ER/24IP) with 29 strikeouts in 24 games at home...shut down division opponents, posting a 1.26 ERA (4ER/28.2IP) with 33 strikeouts in 29 games against the AL West.
- Started the year on the Astros OPENING DAY roster in what was his first full season with Houston.
- Appeared in 10 games in the POSTSEASON...went 1-0 with an 11.12 ERA (7ER/5.2IP) in his 10 games, stranding 10-of-11 inherited runners...was scoreless in seven out of 10 postseason games...earned his first career postseason win in Game 4 of the ALCS at NYY, throwing 0.2 scoreless innings while striking out one batter.

2018 SEASON:

- Split his season between the Twins and Astros and combined to lead the AL with 77 appearances, which ranked tied for third in the Majors...ranked fourth among AL relievers in strikeouts (101) and eighth in ERA (2.54).
- Set career highs in appearances and strikeouts... started the season on the Twins OPENING DAY roster...acquired by the Astros on July 27 in exchange for RHP Jorge Alcala and OF Gilberto Celestino.
- In his 26 games with Houston, posted an 0.77 ERA (2ER/23.1IP) with 32 strikeouts, three walks and just 11 hits allowed (.138 opponent batting average)...ended the season on a 21-game scoreless streak (18.0 IP).
- Pitched in five games in the POSTSEASON, posting a 1.80 ERA (1ER/5IP) with seven strikeouts and one hit allowed...marked his first-career postseason appearances...entered the Game 1 of the ALDS vs. CLE in the 6th inning with the bases loaded and one out in what was his first career postseason appearance... threw a wild pitch on his first pitch to allow a run to score...induced a ground ball and fanned Edwin Encarnacion to end the inning...returned to the mound and worked a scoreless 7th inning...recorded holds in each of his first three postseason appearances, Games 1 and 2 of the ALDS vs. CLE, and Game 1 of the ALCS at BOS.

2017 SEASON:

- Had two MLB stints, going 1-2, with a 8.25 ERA (22ER/24IP) in his first 25 Major League appearances from April 5-July 1, but went 1-1 with a 2.41 ERA (10ER/37.1IP) in his final 32 games.
- Made the Twins OPENING DAY roster for the third time in career.
- Held right-handed hitters to a .196 batting average and left-handed hitters to a .281 batting average.

2016 SEASON:

- Made the Twins OPENING DAY roster for the second time in his career and the first time since 2013 and spent the entire season with Twins.
- Led the Twins in games (72) and holds (14) and won a career-high six games...ranked fourth in the AL in relief innings (75.1) and tied for fourth in games.

- Began the season with Triple A Rochester and was recalled by Minnesota on May 1...earned win in his first appearance, tossing a season-high 2.2 scoreless innings on May 3 vs. CWS.
- Did not allow a home run on the season, one of two pitchers in baseball with a minimum of 25.0 innings pitched to not allow a homer, St. Louis' Adam Wainwright being the other.

2014 SEASON:

- Optioned to Triple A Rochester during Spring Training and did not return to the Majors until late July...did not allow a home run in his first 25 Triple A apps. (43IP) from April 6-June 20...converted six of seven save opportunities for the Red Wings.
- Recalled on July 24 and spent rest of the season with Minnesota...eight of his first nine appearances for the Twins were scoreless from July 24-Aug. 15, posting a 0.75 ERA in that span.

2013 SEASON:

- Spent the entire season on the Twins roster, his first with a Major League club.
- Made his Major League debut on April 4 vs. DET, tossing 1.0 scoreless inning with one hit allowed and one strikeout...earned his first Major League win on May 8 at BOS, tossing a career-high 4.0 scoreless innings with two hits allowed.
- Did not allow a home run in his first 23 appearances (34IP) from April 4-June 22.
- Appeared in 49 games, tied for eighth most for a rookie in club history; pitched 76.2 innings, sixth most for a rookie reliever in club history... ranked 10th among AL rookies in innings pitched, first among relievers, and third among all MLB relievers...tied for fifth among AL rookies in appearances.

MINOR LEAGUES:

- In his final year with the Red Sox organization in 2012, started the season with Class A Salem... promoted to Double A Portland on July 15 and converted from starter to reliever upon his promotion...also pitched for the Surprise Saguaros in the Arizona Fall League, going 0-0, with a 3.86 ERA (6ER/14IP) with one save, one walk and 18 strikeouts in 10 games.
- Spent the entire 2011 season with Class A Salem (Boston), tying for first in Carolina League in starts (26)...led Salem in innings pitched (130.0).
- Spent the entire 2009 season with Class A Lowell (Boston) and made one playoff appearance for the club, allowing one run in 3.0 innings pitched.

PERSONAL:

 Ryan and his wife, Kat Rogers, were married on New Years Eve 2020...Kat is a former Dallas Cowboys cheerleader and appeared in eight episodes of the 2015 TV Series Making the Team.

	THOMAS RYAN PRESSLY																			
THUMAS RYAIN PRESSLY																				
Year	Team	w	L	ERA	G	GS	CG	SHC	sv	IP	н	R	ER	HR	НВ	ВВ	so	WP	вк	AVG
2008	GCL Red Sox (R)	1	4	3.79	10	9	0	0	0	40.1	41	18	17	2	3	21	34	4	0	.277
2009	Lowell (A)	6	4	3.17	13	11	0	0	0	59.2	48	22	21	1	2	25	64	7	0	.220
2010	Greenville (A)	5	7	3.72	26	24	0	0	0	113.2	110	55	47	9	5	43	96	5	0	.256
2011	Salem (A)	6	11	4.50	26	26	0	0	0	130.0	125	84	65	9	13	53	72	11	0	.251
2012	Salem (A)	5	3	6.28	20	12	0	0	0	76.0	86	58	53	9	4	26	61	10	0	.287
	Portland (AA)	2	2	2.93	14	0	0	0	0	27.2	23	9	9	2	0	10	21	2	0	.232
2013	MINNESOTA	3	3	3.87	49	0	0	0	0	76.2	71	37	33	5	0	27	49	7	0	.251
2014	Rochester (AAA)	1	4	2.98	35	0	0	0	6	60.1	55	25	20	1	1	21	63	6	0	.238
	MINNESOTA	2	0	2.86	25	0	0	0	0	28.1	30	10	9	3	1	8	14	1	0	.278
2015	Rochester (AAA)	0	2	4.50	7	0	0	0	0	10.0	6	7	5	1	0	6	15	3	0	.176
	MINNESOTA	3	2	2.93	27	0	0	0	0	27.2	27	9	9	0	0	12	22	2	0	.257
2016	MINNESOTA	6	7	3.70	72	0	0	0	1	75.1	79	34	31	8	2	23	67	7	0	.266
2017	MINNESOTA	2	3	4.70	57	0	0	0	0	61.1	52	34	32	10	3	19	61	5	0	.229
	Rochester (AAA)	2	0	0.90	7	0	0	0	4	10.0	5	1	1	0	0	5	15	0	0	.152
2018	MINNESOTA	_1	1	3.40	51	0	0	0	0	47.2	46	19	18	5	2	19	69	6	0	.250
	HOUSTON	1	0	0.77	26	0	0	0	2	23.1	11	2	2	1	1	3	32	2	0	.138
2019	HOUSTON	2	3	2.32	55	0	0	0	3	54.1	37	15	14	6	0	12	72	4	0	.188
	Corpus Christi (AA)#	0	0	0.00	1	1	0	0	0	1.0	1	0	0	0	0	0	2	0	0	.333
2020	HOUSTON	1	3	3.43	23	0	0	0	12	21.0	21	10	8	2	1	7	29	1	0	.253
2021	HOUSTON	5	3	2.25	64	0	0	0	26	64.0	49	19	16	4	0	13	81	3	0	.208
2022		3	3	2.98	50	0	0	0	33	48.1	30	17	16	4	0	13	65	0	0	.181
	Sugar Land (AAA)#	0	0	0.00	1	0	0	0	0	1.0	0	0	0	0	0	0	0	0	0	.000
	OR LEAGUE TOTALS	28	37	4.05	160	83	0	0	10	529.2	500	279	238	34		210	443	48	0	.250
CONTRACTOR OF STREET	OR LEAGUE TOTALS	29	28	3.20	499	0	0	0	77	528.0	453	206	188	48	10	156	561	38	0	.230
#Reh	ab Assignment																			

HOUSTON ASTROS

ASTROS COACHING STAF

ASTROS FRONT OFFIC

PRESSLY, RYAN

PLAYER DEVELOPMEN

2022 SEASON IN REVIEW

PRESSLY IN THE POSTSEASON

U : +: AGMENT THE MINISTER OF THE MENT OF THE HEAD LINE TH																				
										S RECOR	_									
Year	Team/Opp.	W	L	ERA	G	GS	CG	SHO	SV	IP	Н	R	ER	HR	HB	BB	SO	WP	BK	AVG
2020	HOU/MIN	0	0	0.00	1	0	0	0	1	1.0	0	0	0	0	0	0	2	0	0	.000
							DIVIS	ION S	ERIES	RECORD)									
Year	Team/Opp.	W	L	ERA	G	GS	CG	SHO	SV	IP	н	R	ER	HR	HB	BB	SO	WP	BK	AVG
2018	HOU/CLE	0	0	0.00	2	0	0	0	0	2.1	0	0	0	0	0	1	3	1	0	.000
2019	HOU/TB	0	0	18.00	2	0	0	0	0	1.0	4	2	2	0	0	0	0	0	0	.571
2020	HOU/OAK	0	0	6.00	3	0	0	0	1	3.0	4	2	2	0	0	1	2	0	0	.333
2021	HOU/CWS	0	0	0.00	3	0	0	0	0	3.0	3	0	0	0	0	0	4	1	0	.250
2022	HOU/SEA	0	0	0.00	2	0	0	0	1	2.0	2	0	0	0	1	1	2	0	0	.286
TOTA	LS	0	0	3.18	12	0	0	0	2	11.1	13	4	4	0	1	3	11	2	0	.289
LEAGUE CHAMPIONSHIP SERIES RECORD																				
Year	Team/Opp.	W	L	ERA	G	GS	CG	SHO	SV	IP	н	R	ER	HR	НВ	BB	SO	WP	BK	AVG
2018	HOU/BOS	0	0	3.38	3	0	0	0	0	2.2	1	1	1	0	0	2	4	0	0	.100
2019	HOU/NYY	1	0	10.80	4	0	0	0	0	1.2	5	2	2	0	0	1	3	0	0	.500
2020	HOU/TB	1	0	0.00	3	0	0	0	2	3.1	3	0	0	0	0	0	4	2	0	.250
2021	HOU/BOS	0	0	3.00	3	0	0	0	1	3.0	3	1	1	1	0	0	4	0	0	.250
2022	HOU/NYY	0	0	0.00	3	0	0	0	3	3.1	0	0	0	0	0	1	6	0	0	.000
TOTA	LS	2	0	2.57	16	0	0	0	6	14.0	12	4	4	1	0	4	21	2	0	.222
							WOR	RLD SE	RIESI	RECORD										
Year	Team/Opp.	W	L	ERA	G	GS	CG	SHO	SV	IP	Н	R	ER	HR	HB	BB	SO	WP	BK	AVG
2019	HOU/WSH	0	0	9.00	4	0	0	0	0	3.0	3	4	3	0	0	2	3	1	0	.281
2021	HOU/ATL	0	0	0.00	3	0	0	0	0	3.2	0	0	0	0	1	2	6	0	0	.000
	HOU/PHI	0	0	0.00	5	0	0	0	2	5.2	2	1	0	0	1	1	5	0	0	.100
TOTA	LS	0	0	2.19	12	0	0	0	2	12.1	5	5	3	0	2	5	14	1	0	.119

PRESSLY CAREER TRANSACTIONS

- Selected by Boston in the 11th round of the June 2007 draft.
- Selected by Minnesota from Boston in the Major League Rule 5 Draft on Dec. 6, 2012.
- On Injured List, July 6-Nov. 2, 2015 (right lat strain).

⊕ HOUSTON *ASTROS **GOLDEN**

- Acquired by Houston from Minnesota in exchange for RHP Jorge Alcala and OF Gilberto Celestino on July 27, 2018.
- On Injured List, July 27-Aug. 9, 2019 (right knee soreness).
- On Injured List, Aug. 21-Sept. 20, 2019 (right knee arthroscopic surgery).
- On Injured List, April 16-May 5, 2022 (right knee inflammation).
- On Injured List, Aug. 25-Sept. 9, 2022 (neck spasms).

PRESSLY GAME HIGHS

Longest Winning Streak:	4 July 20-Aug. 2, 2016
Longest Losing Streak:	
Strikeouts:	5 May 18, 2017 vs. Colorado
Walks:	3 (2x) last, May 7, 2016 at Chicago (AL)
Innings (starter):	none
Innings (relief):	
Low-Hit Game (CG):	none



JOE RECORD

R/R

Born: 1/12/1995 in Anaheim, CA

Opening Day Age: 28

Contract Status: Signed through 2023

Acquired: Selected in the first round of the 2020 minor league Rule 5 Draft.

Resides: Placentia CA ML Service: 0.000

CAREER HIGHLIGHTS

- The right-handed pitcher enters his third season in the organization....in his minor league career, he's recorded a 3.98 ERA (54ER/122IP) with 117 strikeouts, 69 walks and a 10-3 record in 64 appearances.
- Was named a Rising Star at the 2021 Arizona Fall
- Before joining the Astros organization, he notched a 5.07 ERA in 35 appearances with 68 strikeouts and 16 walks in 2019 in the Twins organization.

MINOR LEAGUE CAREER:

- In 2022, he split the season between Double A Corpus Christi (16g) and Triple A Sugar Land (29g)...recorded a 4.62 ERA (31ER/60.1IP) with 64 strikeouts, 33 walks and four saves.
- In 2021, he recorded a 3.36 ERA (23ER/61.2IP) with 53 strikeouts, five home runs allowed, 36 walks, 1.30 WHIP and a 5-2 record in 19 games including seven starts...competed in the Arizona Fall League, notched a 0.00 ERA (0ER/8.1IP) allowed one hit, one walk and 16 strikeouts...was named a Rising Star for the Arizona Fall League.
- Did not appear in a game in 2020 due to the pandemic-shortened season.

NOTES

- Played collegiately at UC-Santa Barbara for three seasons (2015-17)...worked 177.0 innings in his three-year career, striking out 185 hitters...had his final season cut short due to Tommy John surgery.
- Despite the injury, selected by the Twins in the 28th round of the June 2017 Draft...signed by Twins scout Taylor Cameron.
- Spent four years (2017-20) in the Twins minor league system, but pitched in only one year (2019) due to injuries and the COVID cancellation of the 2020 minor league season.
- Selected by the Houston in the first round of the 2020 minor league Rule 5 Draft and spent the 2021-22 seasons in the Astros minor league system.
- Received his first-career invitation to Major League Spring Training camp in 2023...is signed to a minor league contract for the 2023 season.
- In 2019, he notched a 5.07 ERA (31ER/55IP) with 68 strikeouts, 1.27 WHIP and 16 walks in 35 appearances out of the bullpen.
- Missed the 2017 and 2018 seasons due to Tommy John surgery.

JOSEPH BRYAN RECORD

Year	Team	W	L	ERA	G	GS	CGS	но	SV	IP	H	R	ER	HR	HB	BB	SO	WP	BK	AVG
2017						-	-Did n	ot pla	y (inju	ired)										
2018							-Did n	ot pla	y (inju	ired)										
2019	Cedar Rapids (A)	0	1	0.00	7	0	0	0	5	8.1	1	2	0	0	1	1	16	1	0	.036
	Fort Myers (A)	4	3	5.98	28	0	0	0	3	46.2	53	36	31	1	1	15	52	3	0	.275
2020				1 -	Did no	t play	Cance	ellatio	n of m	ninor leag	ue seas	on								
2021	Corpus Christi (AA)	5	2	3.36	19	7	0	0	0	61.2	44	24	23	5	2	36	53	5	0	.203
2022	Corpus Christi (AA)	1	0	3.22	16	1	0	0	4	22.1	16	8	8	0	4	14	26	4	0	.208
	Sugar Land (AAA)	4	1	5.45	29	0	0	0	0	38.0	44	26	23	3	0	19	38	6	0	.289
MINO	R LEAGUE TOTALS	14	7	4.32	99	8	0	0	12	177.0	158	96	85	9	8	85	185	19	0	.237

RECORD CAREER TRANSACTIONS

- · Selected by Minnesota in the 28th round of the June 2017 MLB Draft.
- Selected by Houston in the first round of the 2020 minor league Rule 5 Draft.

RECORD, JOE

FRONT OFFICE



MATT RUPPENTHAL

Born: 10/21/1995 in Bloomfield Hills, MI

Opening Day Age: 27

Contract Status: Signed through 2023

Acquired: Selected by Houston in the 17th round of the 2017 First Year Player MLB Draft.

Resides: Bloomfield Hills, MI ML Service: 0.000

CAREER HIGHLIGHTS

The right-handed pitcher enters his seventh season in the organization...he's recorded a 4.78 ERA (147ER/277IP) with 325 strikeouts, four saves and a .237 opponent batting average in 108 games, including 36 starts.

MINOR LEAGUE CAREER:

- In 2022, spent the majority season with Double A Corpus Christi (43g), but also made two appearances with Triple A Sugar Land...notched a 4.95 ERA (35ER/63.2IP) with a .216 opponent batting average and 87 strikeouts.
- Made 23 appearances including 12 starts in 2021 between High A Asheville (15g) and Double A Corpus Christi (8g)...for the season, he recorded a 5.60 ERA (51ER/82IP) with 88 strikeouts, 45 walks and one save.
- Did not appear in a game in 2020 due to the pandemic-shortened season.
- Spent the entire 2019 season with High A Quad Cities...went 5-7 while recording a 4.33 ERA along with two saves, a .220 opponent batting average, 111 strikeouts in 24 appearances including 14
- Appeared in eight games in 2018 between Class A Short Season Tri City (6g) and Rookie Level FCL Astros (2g)...posted a 5.63 ERA (5ER/8IP) with 10 strikeouts

NOTES

- Last name is pronounced as "rew-pen-thal".
- Was a three-year team captain and earned All-State honors and All-League honors all four years of high school at Brother Rice HS in Chicago, IL...his teams won three straight Catholic League titles from 2012-14, and were district champs from 2011-13...his 2013 team finished runner-up in state after winning the regional title.
- Played collegiately at Vanderbilt University (2015-17), where he recorded a 2.78 ERA (31ER/100.1IP) with 104 strikeouts and an 8-5 record.
- Selected by Houston in the 17th round of the 2017 First Year Player Draft...signed by Astros scout Nick Venuto.
- Received his first-career invitation to Major League Spring Training camp in 2023...is signed to a minor league contract for the 2023 season.
- In his first professional season in 2017, he made eight appearances with Class A Short Season Tri City...recorded a 3.04 ERA (8ER/23.2IP) with 29 strikeouts.

					MA	TTH	EW	GL	JY F	RUPPI	ENTI	HAL								
Year	Team	w	L	ERA	G	GS	CGS	но	sv	IP	н	R	ER	HR	НВ	ВВ	so	WP	вк	AVG
2017	Tri City (A)	2	1	3.04	8	7	0	0	0	23.2	25	8	8	1	0	8	29	5	0	.281
2018	FCL Astros (R)	0	0	3.86	2	2	0	0	0	2.1	2	1	1	0	1	1	5	0	0	.222
	Tri City (A)	0	0	6.35	6	1	0	0	0	5.2	7	5	4	0	0	3	5	1	0	.304
2019	Quad Cities (A)	5	7	4.33	24	14	0	0	2	99.2	82	52	48	7	3	52	111	10	0	.220
2020				<u> </u>	-Did no	t play	Cance	ellatio	n of m	inor leag	ue seas	on								
2021	Asheville (A)	4	2	5.34	15	9	0	0	1	60.2	60	37	36	7	6	28	71	7	3	.260
	Corpus Christi (AA)	1	1	6.33	8	3	0	0	0	21.1	19	15	15	2	3	17	17	0	0	.244
2022	Corpus Christi (AA)	6	2	4.13	43	0	0	0	1	61.0	42	30	28	3	14	41	84	7	1	.197
	Sugar Land (AAA)	0	1	23.63	2	0	0	0	0	2.2	7	8	7	_1	2	2	3	1	0	.500
MINO	R LEAGUE TOTALS	18	14	4.78	108	36	0	0	4	227.0	244	156	147	21	29	152	325	31	4	.237

RUPPENTHAL CAREER TRANSACTIONS

• Selected by the Houston in the 17th round of the 2017 First Year Player MLB Draft.



CÉSAR SALAZAR

L/R

5'9

185

FRONT OFFICE ASTROS

PLAYER DEVELOPMENT

2022 SEASON IN REVIEW

2023 OPPONENTS

Born: 3/15/1996 in Hermosillo, Mexico

Opening Day Age: 27

Contract Status: Signed through 2023

Acquired: Selected in seventh round of the June 2018 MLB Draft.

Resides: Tucson, AZ ML Service: 0.000

CAREER HIGHLIGHTS

Catcher enters his sixth year in the Astros organization...he has a career .253 average (233x922) with 51 doubles, 33 home runs, and a .747 OPS in 265 minor league games.

MINOR LEAGUE CAREER:

Year Team

2020

Tri-City (A)

2019 Quad Cities (A)

2021 Asheville (A)

Quad Cities (A)

Corpus Christi (AA) .243

Sugar Land (AAA)

2022 Corpus Christi (AA) .277

Sugar Land (AAA)

MINOR LEAGUE TOTALS .253

- During the 2022 season, he split time between Double A Corpus Christi (85g) and Triple A Sugar Land (17g)...notched a .265 batting average (97x366) with 58 runs, 18 doubles, 16 home runs, 60 RBI, eight stolen bases and a .783 OPS (.338 OBP/.445 SLG).
- In 2021, he played in 56 games between High A Asheville, Double A Corpus Christi and Triple A Sugar Land...he batted .251 (48x191) with 11 home runs, 32 RBI, eight walks with an .830 OPS...was a non-roster invite to Major League Spring Training.
- Did not appear in a game in 2020 due to the pandemic-shortened season.
- Spent the entire 2019 season in Low A Quad Cities, where he batted .262 (65x248) with 16 doubles, and 39 RBI in 71 games...was named a Midseason All-Star in the Midwest League.

AVG G AB R

.205 22 73 5

.182

.262 71 248 28

.238 23 80 10

.750

.203

14 44 5

32

85 307 56 85 17 0 16 54 24 58 8 3 .350 .489 14 0 6 8

265

NOTES

- Played collegiately at the University of Arizona, where he hit .339 (65x189) with 25 runs, 11 doubles, one triple, four home runs, 42 RBI and a .903 OPS as a junior in 2018...named to the First-Team All-Pac 12 team that season...recorded a caught stealing in 16of-28 stolen base attempts (57.1%)
- Selected by the Astros in the seventh round of the June 2018 Draft...signed by Astros scout Aaron Tassano.
- Received his second-career invitation to Major League Spring Training camp in 2023...is signed to a minor league contract for the 2023 season.
- After being selected in the 2018 MLB Draft, he appeared in 36 games between Class A Short Season Tri-City and Low A Quad Cities...batted .197 (23x117) with 10 runs, six doubles, three home runs and 17 RBI.

0

4

5

2

0

38 22

CESAR SALAZAR CS н 2B 3B HR RBI BB so SB OBP SLG SF SH HB 10 15 6 0 0 4 15 .284 .288 0 0 4 8 7 0 .280 .386 2 0 0 3 13 0 0 0 17 8 65 16 3 39 41 5 3 .323 .371 6 -Did not play; Cancellation minor league sea 19 0 3 12 9 23 2 0 .344 .400 0 5 5 9 8 19 2 2 4 26 24 1 .320 533 3 2 0 0 0 0 0 0 .750 1.250 0 0 0

13

72 187 0

8 .327 .420 17

SALAZAR CAREER TRANSACTIONS

33

· Selected by Houston in seventh round of the June 2018 MLB Draft.

107

4

59

12

233



SCOTT SCHREIBER

82 IF/OF

R 6'3 23

Born: 10/13/1995 in Appleton, WI

Opening Day Age: 27

Contract Status: Signed through 2023

Acquired: Selected in ninth round of the June 2018 MLB Draft.

Resides: Appleton, WI ML Service: 0.000

CAREER HIGHLIGHTS

- First baseman/outfielder enters his sixth year in the Astros organization...has a career .251 batting average (238x949) with 36 home runs, 130 RBI, 140 runs and a .752 OPS in 264 minor league games.
- Was named High A East Player of the Week for the week of June 14-20, 2021 after he hit .650 (13x20) with four home runs, three doubles, eight RBI and 11 runs scored.

MINOR LEAGUE CAREER:

- In 2022, missed most of the season due to injury...
 in the 23 games appeared in, he batted .260 (19x73)
 with 14 runs, three doubles, one triple three home
 runs, 10 RBI and a .824 OPS...also played in the
 Arizona Fall League, where he hit .340 (17x50) with
 10 runs, three doubles, two triples, one home run,
 12 RBI and a .944 OPS.
- In 2021, he had a breakout season, recorded a .293 batting average (88x300) with 15 doubles, two triples, 17 home runs, 57 RBI and a .882 OPS in 80 games between High A Asheville (41g) and Double A Corpus Christi (39g)...he was named the High A East Player of the Week for the week of June 14-20.
- Did not appear in a game in 2020 due to the pandemic-shortened season.
- In 2019, he split time between Low A Quad Cities (29g) and High A Fayetteville (72g)...he recorded a .232 batting average (83x357) with 50 runs, 24 doubles, 10 home runs and a .698 OPS.

NOTES

- Graduated from Kimberly HS in Wisconsin in 2014...
 named Gatorade Player of the Year and Wisconsin Baseball Coaches Association Player of the Year in his junior season of 2013...ranked as the No. 2 overall player in the state of Wisconsin by Perfect Game after his senior season...went undrafted out of high school.
- Played collegiately at the University of Nebraska for four seasons (2015-18)...drafted by Tampa Bay in the 26th round of the 2017 draft, but elected to return to Nebraska for his senior season...in 2018, he led the Cornhuskers in hits (79), at-bats (214), runs (65), home runs (18), slugging percentage (.692), and on-base percentage (.446) as a senior...his 18 home runs tied a Nebraska single-season record... named a Golden Spikes Award Semifinalist, named to the All-Big Ten Second Team, and named a finalist for the Senior Class Award...ranked 11th in slugging percentage in the NCAA, 15th in home runs and 18th in total bases (148).
- Selected by the Astros in the ninth round of the June 2018 Draft...signed by Astros scout Jim Stevenson.
- Received his second-career invitation to Major League Spring Training camp in 2023...is signed to a minor league contract for the 2023 season.
- After being selected in the 2018 MLB Draft, he appeared in 60 games with Low A Quad Cities...he batted .219 (48x219) with 20 runs, 10 doubles, six home runs, 15 RBI and a .638 OPS.

						SC	OTT	SC	HRE	IBEF	?									
Year	Team	AVG	G	AB	R	н	2B	3B	HR	RBI	ВВ	so	SB	cs	ОВР	SLG	SF	SH	НВ	E
2018	Quad Cities (A)	.219	60	219	20	48	10	1	6	15	15	87	5	2	.282	.356	0	0	4	3
2019	Quad Cities (A)	.290	29	100	20	29	8	0	3	18	20	25	5	0	.410	.460	1	0	1	2
	Fayetteville (A)	.210	72	257	30	54	16	2	7	30	15	87	4	4	.255	.370	1	1	1	2
2020				/ -	-Did no	ot play;	Cance	llation	of mi	nor lea	gue se	ason								
2021	Asheville (A)	.319	41	160	37	51	7	2	10	29	15	41	6	3	.382	.575	1	0	2	3
	Corpus Christi (AA	.264	39	140	19	37	- 8	0	7	28	8	32	2	2	.325	.471	1	0	5	1
2022	FCL Astros Blue (R	.417	4	12	3	5	0	0	0	0	2	1	1	0	.533	.417	0	0	1	0
	FCL Astros Orange (F	R) .421	7	19	5	8	1	0	1	5	5	8	1	1	.542	.632	0	0	0	1
	Corpus Christi (AA	.143	12	42	6	6	2	1_	2	5	3	11	0	0	.234	.381	0	0	2	0
MINC	R LEAGUE TOTALS	.251	264	949	140	238	52	6	36	130	83	292	24	12	.320	.432	4	1	16	12

SCHREIBER CAREER TRANSACTIONS

• Selected by Houston in ninth round of the June 2018 MLB Draft.

SOLIS,

SCOUTING + PLAYER DEVELOPMENT

2022 SEASON IN REVIEW

Born: 12/22/99 in Carabobo, VZ

Opening Day Age: 23

Contract Status: Signed through 2023

Acquired: Signed as a non-drafted free agent on July 2, 2016.

Resides: Carabobo, VZ ML Service: 0.000

CAREER HIGHLIGHTS

- Right-handed starter has not pitched in an official game since the 2018 season...missed the 2019 season due to Tommy John surgery, the 2020 campaign due to the COVID-19 minor league shut down and 2021 and 2022 seasons to a pair of surgeries, including a second Tommy John
- In his minor league career, has combined for a 5-7 record and a 3.05 ERA (38ER/112IP) in 28 career games, including 21 starts...has posted 120 strikeouts in his 112.0 innings.
- Was ranked as the Astros No. 8 prospect heading into the 2021 season, a year that ended up being lost to injury.

NOTES

- Signed by the Astros as a 16-year-old non-drafted free agent out of Venezuela on July 2, 2016...signed by Astros scouts Oz Ocampo, Tom Shafer, Roman Ocumarez and Enrique Brito.
- At the time of his signing, was considered one of the top finds in the Astros 2016 international class, which also featured two others that eventually made the club's 40-man roster, IF Freudis Nova and RHP Nivaldo Rodriguez.
- Added to the Astros 40-man roster on Nov. 20. 2020 and spent one full year on the club's 40-man... outrighted off the 40-man on March 15, 2022.

MINOR LEAGUES:


- Began the 2021 season at Astros Major League Spring Training, making three appearances (4ER/3.2IP)...optioned to minor league camp on March 16...underwent surgery on April 30 to remove loose bodies from his right elbow...later underwent Tommy John surgery on June 28...did not make a regular season appearance for the third straight season.
- Did not play in an official game in 2020 due to the COVID-19 minor league shutdown...pitched at the Astros Instructional Camp in October and impressed enough to be added to the Astros 40man roster that offseason.
- Missed the entire 2019 season while recovering from Tommy John surgery...returned to the mound in October at the Astros complex in the Dominican Republic.
- Had a solid 2018 season at Class A Quad Cities...had allowed one-or-fewer runs in eight of his 11 starts before being shutdown in August.
- In his debut season of 2017, advanced three levels from the DSL to the GCL to Class A Greeneville... combined for a 3-2 record and a 2.64 ERA (18ER/61.1IP) with 69 strikeouts in 61.1 innings pitched across 15 games (10 starts)...made one postseason start for Greeneville (1ER/4IP).

JAIRO JHONKLEIDE SOLIS

Year	Team	W	L	ERA	G	GS	CG S	НО	sv	IP	Н	R	ER	HR	НВ	BB	SO	WP	BK	AVG
2017	DSL Astros Orange (R)	1	1	2.73	6	4	0	0	0	26.1	20	12	8	2	3	8	28	2	0	.220
	GCL Astros (R)	1	0	3.00	5	4	0	0	0	21.0	19	13	7	1	1	7	24	0	0	.229
	Greeneville (R)	1	1	1.93	4	2	0	0	0	14.0	12	4	3	0	0	6	17	0	0	.226
2018	Quad Cities (A)	2	5	3.55	13	11	0	0	0	50.2	49	23	20	1	2	32	51	2	0	.259
2019						C	id no	t play	(inju	red)										
2020				-	Did no	t play	Canc	ellatio	n of m	inor leag	ue seas	on								
2021						C	id no	t play	(inju	red)										
2022			9			C	id no	t play	(inju	red)			1							
MINO	R LEAGUE TOTALS	5	7	3.05	28	21	0	0	0	112.0	100	52	38	4	6	53	120	4	0	.240

SOLIS CAREER TRANSACTIONS

· Signed as a non-drafted free agent on July 2, 2016.



RYNE STANEK

Born: 7/26/91 in St. Louis. MO

Opening Day Age: 31

Contract Status: Signed through 2023

Acquired: Signed as a free agent on Jan. 8, 2021.

Resides: Tampa, FL ML Service: 5.038

CAREER HIGHLIGHTS

- Hard-throwing reliever has compiled a 7-13 record and a 3.34 ERA (110ER/296.1IP) in 283 games across six Major League seasons with Tampa Bay (2017-19), Miami (2019-20) and Houston (2021-22)...was the first pitcher to be used consistently as an opener, making 29 starts for the Rays in 2018 and 27 in 2019.
- Has pitched in 19 career POSTSEASON games, going 2-0 with a 1.69 ERA (3ER/16IP), a 0.69 WHIP and an .098 opponent average with 20 strikeouts in 16.0 innings...did most of his work in the Astros 2021 postseason run, in which he made 11 appearances, earning two wins and a hold...his 13 postseason appearances for the Astros in 2021 set a club record for the most in a single postseason run.
- Posted a 1.15 ERA in 2022, which set the new Astros all-time record for lowest ERA by a reliever for a season...also finished with the best reliever ERA in the AL and second-best in the Majors...posted a 27.1 scoreless inning streak from April 29-July 22...the streak spanned 31 appearances and is the second-longest by an Astros reliever in a single year in club history, trailing only RHP Dave Smith (27.2-inning streak, April 6-June 18, 1987).
- Has a strong first season with Houston in 2021, leading the club with 72 relief appearances, which ranked tied for fourth in the AL...struck out 83 hitters in his 68.1 innings of work.
- Pitched for Team USA in the 2016 Futures Game at Petco Park in San Diego, the same team that also featured 3B Alex Bregman.
- Named a Midwest League ALL-STAR in 2014 while pitching for Class A Bowling Green.

2022 SEASON:

- Went 2-1 with a 1.15 ERA, which set the new Astros all-time record for lowest ERA by a reliever for a season...also finished with the best reliever ERA in the AL and second-best in the Majors...struck out 62 batters in 54.2 innings and held hitters to a .181 average...gave up just two homers on the year.
- Reached career-bests in ERA (1.15), FIP (2.96) opp. SLG (.257), opponent OPS (.556), home run percentage (0.89%), hits per 9 innings allowed (5.93) and in home runs per 9 innings allowed (0.33).
- Averaged 98.3 mph on his fastball this season, his highest average fastball velocity of his MLB career and highest by an Astros pitcher this season.

NOTES

- Born in St. Louis, MO, and raised in Kansas City, KS, Ryne was born into a family of St. Louis Cardinals fans...despite this, Ryne was named after Hall of Famer 2B Ryne Sandberg of the Chicago Cubs...upon his MLB debut, he became just the third player named Ryne in MLB history, following Sandberg and All-Star pitcher Ryne Duren.
- Graduated from Blue Valley HS (KS) in 2010...as a senior, he was named the KC Star's All-Metro Baseball Player of the Year after leading Blue Valley to a Kansas Class 6A State Championship...selected by Seattle in the third round of the 2010 draft, but did not sign.
- Elected to attend the University of Arkansas, where he starred for three years, compiling a 22-8 record with a 2.55 ERA and one save...was one of the best collegiate starting pitchers in 2013, his junior season, posting a 10-2 record and a 1.39 ERA (15ER/97.1IP) in 16 starts
- Selected by the Rays in the first round of the 2013 Draft with the 29th overall selection...signed by Rays scout Rickey Drexler.
- Was the face of the Rays opener strategy in 2018, becoming the first rookie in MLB history with 25 starts and 25 relief apps. in a single season...since joining the Astros, has not made a start in his 131 appearances.
- Split his first four MLB seasons between the Tampa Bay and Miami organizations...non-tendered by the Marlins after the 2020 season and signed an MLB contract with Houston on Jan. 8, 2021...although the deal was for one year, the Astros retained control of Stanek through the arbitration process through the 2023 season...is eligible for free agency after 2023.
- Was the hardest-throwing pitcher on the Astros last season, averaging 98.4 mph on his fastball, which was the hardest he's thrown in his Major League career... allowed just a .168 opponent average on his fourseamer in 2022...also threw a splitter (23%) and slider (18.5%) last season.
- Standing at 6'4" with flowing blonde hair and an eclectic personality. Stanek is one of the Astros most quotable interviews...he can always be found at his locker talking a variety of topics, from baseball strategy to parenthood to fashion, with a particular interest in sneakers and graphic tees.
- Topped out at 101 mph this year on June 26 at NYY, the highest velocity of his career.

- Made his fourth career OPENING DAY roster and second straight with the Astros.
- Posted a 27.1 scoreless inning streak, which was the fifth-longest in MLB this season, from April 29-July 22...streak spanned 31 appearances and is the second-longest by an Astros reliever in a single year in club history, trailing only RHP Dave Smith (27.2-inning streak, April 6-June 18, 1987).
- Went 1.2 innings on July 6 vs. KC, a season-high... had four 1.1 inning outings.
- In his last 14 appearances to close out the regular season, allowed just one earned run and struck out 17 in 13.1 IP...posted a 0.68 ERA during span and held opposing batters to a .152 average.
- Appeared in four POSTSEASON games in 2022, totaling 3.0 innings...did not allow a single hit or run in his outings and struck out six...pitched once in ALDS and ALCS while making appearances in World Series Games 1 and 3...closed out WS G1.

2021 SEASON:

HOUSTON * ASTROS

- Notched one of his best seasons of his career in his first season with the Astros...recorded a 3.42 ERA (26ER/68.1IP) with 83 strikeouts and a career-high two saves...was used mainly in high leverage spots in the 7th and 8th innings for Houston.
- Led the club in relief appearances with 72, which ranked tied for fourth in the AL...72 apps. are a career-high, besting his 63 apps. in 2019.
- Allowed a .186 (46x247) average this season with 83 strikeouts in 68.1 innings pitched...RHH were 22x149 (.148) off him with 53 K's...LHH were 24x98 (.245).
- Made his third career and third consecutive OPENING DAY roster...pitched a scoreless 9th inning on Opening Day, April 1 at OAK, in the Astros 8-1 win.

- Recorded a 1.15 ERA (2ER/15.2IP) in his last 16 apps., allowing just nine hits in 15.2 IP in that span with 17 strikeouts.
- Recorded a 2.45 ERA (3ER/11IP) with two walks, 11 strikeouts and a 0.64 WHIP in 13 games in the POSTSEASON...his 13 appearances in a single postseason is a franchise record...it also ranked tied as the third most in MLB postseason history behind only Brandon Morrow for LAD in 2017 (14g) and Paul Assenmacher for CLE in 1997 (14g).

2020 SEASON:

- Made just nine regular season appearances for the Marlins, posting a 7.20 ERA (8ER/10IP) with 11 strikeouts in 10.0 innings...held right-handed hitters to a .194 (6x31) opponent batting average.
- Made the club's OPENING DAY roster and pitched in one game before being sidelined with COVID-19 from Aug. 4-Sept. 4...returned to make nine appearances in September, tossing 9.0 innings.
- Did not pitch in the Marlins Wild Card Series win over the Cubs...made two appearances in the NLDS vs. ATL, his first career POSTSEASON action... tossed 2.0 scoreless frames, working around three walks with three strikeouts.
- Non-tendered by the Marlins on Dec. 2.

2019 SEASON:

- Made his first OPENING DAY roster and made 41 appearances for the Rays, including 27 as an opener...after a midseason trade, finished the season with 22 appearances out of Miami's bullpen.
- With Tampa, went 0-2 with a 3.40 ERA (21ER/55.2IP) and held opponents to a .214 average, with 61 strikeouts...posted a 2.09 ERA (10ER/43IP), limiting opposing hitters to a .190 average in the 27 starts.
- Traded on July 31 along with minor leaguer OF Jesus Sanchez in exchange for RHP Nick Anderson and RHP Trevor Richards.
- Went 0-1 with 7.82 (12.2/11) ERA in 14 relief outings for Tampa, then went 0-2 with a 5.48 ERA out of the bullpen for Miami.

2018 SEASON:

- Made 59 appearances for the Rays (29 starts as an opener) and became the first pitcher with 25 starts and 25 relief outings in a season since Hugh Mulcahy (26 GS, 30 relief appearances) in 1937.
- Also was the first rookie in MLB history with 25 starts and 25 relief appearances in a single season.
- From June 7 to July 10, made nine consecutive scoreless starts to set an MLB record; though he totaled only 13.2 innings over the span.
- Was the first pitcher to ever make 12 appearances and seven starts within a single calendar month without allowing a run.

2017 SEASON:

- Made 21 appearances over three stints with the Rays, his first career Major League action...made his MLB debut on May 14 at Boston (0ER/0.1IP).
- Spent most of year with Triple A Durham and went 3-0 with a 1.21 ERA (6ER/44.2IP) and 60 strikeouts in 37 games.

STANEK, RYNE

PLAYER DEVELOPMENT

IN REVIEW

2023 OPPONENTS

MINOR LEAGUES:

- A split the 2016 season between Double A and Triple A, appearing in the Futures Game at the MLB All-Star Game...began his season with 11 consecutive starts...was moved to the bullpen and made 23 straight relief appearances between both levels to finish the year...named the Rays Minor League Pitcher of the Month for June.
- Made 13 starts across three levels in 2014...posted a 3-4 record with a 3.63 ERA (18ER/44.2IP) in nine starts with Single A Bowling Green to earn Midwest League Midseason All-Star honors.
- Did not pitch after signing in 2013 due to hip labrum surgery.

Year	Team	W	L	ERA	G	GS	CG :	SHO	sv	IP	н	R	ER	HR	НВ	ВВ	so	WP	вк	AVG
2014	GCL Rays (R)	0	0	0.00	1	1	0	0	0	1.0	0	0	0	0	0	0	0	0	0	.000
	Bowling Green (A)	3	4	3.63	9	9	0	0	0	44.2	47	23	18	2	1	13	46	2	0	.275
	Charlotte (A)	1	1	5.54	3	3	0	0	0	13.0	13	8	8	0	0	5	4	1	0	.277
2015	Charlotte (A)	4	2	1.78	9	9	0	0	0	50.2	33	13	10	2	0	15	38	2	0	.189
	Montgomery (AA)	4	3	4.09	16	8	0	0	1	61.2	52	30	28	7	1	31	41	4	0	.232
2016	Montgomery (AA)	2	6	3.79	18	11	0	0	2	78.1	64	36	33	6	2	35	91	1	0	.227
	Durham (AAA)	2	4	5.92	16	0	0	0	1	24.1	22	17	16	3	2	13	22	4	0	.242
2017	Durham (AAA)	3	0	1.21	37	0	0	0	8	44.2	26	6	6	0	1	16	60	2	0	.167
	TAMPA BAY	0	0	5.85	21	0	0	0	0	20.0	26	13	13	6	0	12	29	4	0	.317
2018	Durham (AAA)	0	1	1.86	10	0	0	0	2	9.2	5	3	2	1	0	6	17	4	0	.152
	TAMPA BAY	2	3	2.98	59	29	0	0	0	66.1	45	23	22	8	- 1	27	81	5	0	.191
2019	TAMPA BAY	0	2	3.40	41	27	0	0	0	55.2	44	24	21	7	0	20	61	2	0	.214
	MIAMI	0	2	5.48	22	0	0	0	1	21.1	17	15	13	4	0	19	28	3	0	.215
2020	MIAMI	0	0	7.20	9	0	0	0	0	10.0	11	8	8	3	0	8	11	0	0	.275
2021	HOUSTON	3	5	3.42	72	0	0	0	2	68.1	46	32	26	8	5	37	83	6	0	.186
2022	HOUSTON	2	_1	1.15	59	0	0	0	1_	54.2	36	8	7	2	0	31	62	4	0	.188
MINO	R LEAGUE TOTALS	19	21	3.32	119	41	0	0	14	328.0	262	136	121	21	7	134	319	20	0	.222
MAJO	OR LEAGUE TOTALS	7	13	3.34	283	56	0	0	4	296.1	225	123	110	38	6	154	355	24	0	.208
										RECOR										
	Team/Opp.	W	L	ERA	G	GS	CG	SHC		IP	н	R	ER	HR	HB	BB	SO		BK	AVG
	MIA/ATL	0	0	0.00	2	0	0	0	0	2.0	0	0	0	0	0	3	3	1	0	.000
	HOU/CWS	1	0	0.00	3	0	0	0	0	2.1	1	0	0	0	0	1	4	0	0	.125
	HOU/SEA	0	0	0.00	1_	0	0	0	0	1.0	0	0	0	0	0	0	1	0	0	.000
TOTA	LS	1	0	0.00	6	0	0	0	0	5.1	1	0	0	0	0	4	8	1	0	.059
					LE	AGUI	CHA	MPIO	NSHIE	SERIES	RECOR	D								
Year	Team/Opp.	W	L	ERA	G	GS	CG	SHC	SV	IP	Н	R	ER	HR	HB	BB	SO	WP	BK	AVG
2021	HOU/BOS	1	0	2.08	5	0	0	0	0	4.1	2	1	1	1	0	0	2	0	0	.143
2022	HOU/NYY	0	0	0.00	1	0	0	0	0	1.0	0	0	0	0	0	0	3	0	0	.000
TOTA	LS	1	0	1.69	6	0	0	0	0	5.1	2	1	1	1	0	0	5	0	0	.118
							WOF	RLD SI	RIES	RECORD										
Year	Team/Opp.	W	L	ERA	G	GS	CG	SHC	SV	IP	Н	R	ER	HR	НВ	BB	SO	WP	BK	AVG
2021	HOU/ATL	0	0	4.15	5	0	0	0	0	4.1	2	2	2	1	0	1	5	0	0	.143
2022	HOU/PHI	0	0	0.00	2	0	0	0	0	1.0	0	0	0	0	0	1	2	0	0	.000
2022				0.00						1.0	- 0	- 0	- 0	- 0						.000

STANEK CAREER TRANSACTIONS

- Selected by Tampa Bay in the first round (29th overall) of the June 2013 draft.
- On Injured List, July 20-Aug. 5, 2019 (right hip soreness).
- Acquired by Miami from Tampa Bay along with OF Jesus Sanchez in exchange for RHP Nick Anderson and RHP Trevor Richards.
- On Injured List, Aug. 4-Sept. 4, 2020 (COVID-19).
- Signed by Houston as a free agent on Jan. 8, 2021.

STANEK GAME HIGHS

Longest Winning Streak:	2 Sept. 7-17, 2021
Longest Losing Streak:	5 May 1, 2019-April 16, 2021
Strikeouts:	
Walks:	4 Aug. 10, 2019 vs. Atlanta
Innings (starter):	2.0 (21x) last, July 16, 2019 at New York (AL)
Innings (relief):	2.0 (6x) last, April 3, 2021 at Oakland
Low-Hit Game (CG):	none



C.J. STUBBS



207

Born: 11/12/1996 in San Diego, CA

Opening Day Age: 26

Contract Status: Signed through 2023

Acquired: Selected by Houston in the 10th round of the 2019 First Year Player MLB Draft.

Resides: San Diego, CA ML Service: 0.000

CAREER HIGHLIGHTS

Catcher enters his fifth season with the Astros organization...for his minor league career, he's batted .224 (178x229) with 126 runs, 35 doubles, six triples, 42 home runs, 130 RBI and a .764 OPS in 229 games.

MINOR LEAGUE CAREER:

Year Team

- In 2022, he split the season between High A Asheville (42g) and Double A Corpus Christi (41g)... batted .214 (58x271) with 51 runs, seven doubles, two triples, 21 home runs, 52 RBI and a .822 OPS in 83 games.
- In his first full season in 2021, he appeared in games with High A Asheville (67g) and Double A Corpus Christi (24g)...recorded a .220 batting average (74x337) with 50 runs, 18 doubles, three triples, 12 home runs and 45 RBI.
- Did not appear in a game in 2020 due to the pandemic-shortened season.
- After being selected in the 2019 First Year Player MLB Draft, he appeared in 55 games between Rookie level Tri City (39g) and Low A Quad Cities, he batted .249 (46x185) with 25 runs, 10 doubles, one triple, nine home runs and a .799 OPS.

NOTES

- Played collegiately at the University of Southern California for three seasons (2016-19)...appeared in 54 games, making 53 starts as a redshirt sophomore for the Trojans in 2019...posted a slash line of .285/.378/.466, with 35 RBI and 38 runs scored that season...notched 11 doubles, three triples, and six home runs on the year.
- Selected by Houston in the 10th round of the 2019 MLB Draft...signed by Astros scout Tim Costic.
- C.J. is the younger brother of former Astros catcher Garrett Stubbs, who played for the team for three seasons (2019-21)...the Astros traded Garrett to Philadelphia in November of 2021 in exchange for minor leaguer OF Logan Cerny...Garrett spent the entire 2022 season on the Phillies Major League roster.
- C.J. received his first-career invitation to Major League Spring Training camp in 2023...is signed to a minor league contract for the 2023 season.

CAMERON JOSEPH STUBBS SO SB CS OBP SLG SF SH HB E

٨	MINC	OR LEAGUE TOTALS	.224	229	793	126	178	35	6	42	130	96	309	29	13	.321	.443	6	0	19	29
_		Corpus Christi (AA)	.211	41	133	22	28	2	2	11	25	17	60	8	1	.323	.504	2	0	6	4
2	2022	Asheville (A)	.217	42	138	29	30	5	0	10	27	24	68	6	1	.347	.471	1	0	4	5
		Corpus Christi (AA)	.190	24	84	10	16	3	0	0	10	10	27	2	2	.299	.226	0	0	3	2
2	2021	Asheville (A)	.229	67	253	40	58	15	3	12	35	23	104	6	4	.296	.455	2	0	2	9
2	2020				ζ -	-Did no	ot play;	Cancel	llation	of mi	nor lea	gue se	eason								
		Quad Cities	.328	16	58	7	19	5	0	4	16	3	15	2	2	.371	.621	0	0	1	1
2	2019	Tri City (A)	.213	39	127	18	27	5	1	5	17	19	35	5	3	.327	.386	1	0	3	8

STUBBS CAREER TRANSACTIONS

Selected by Houston in the 10th round of the 2019 First Year Player MLB Draft.

STUBBS, C.J.

FRONT OFFIC



MISAEL **TAMAREZ**

Born: 1/16/00 in San Pedro de Macoris, D.R.

Opening Day Age: 23

Contract Status: Signed through 2023

Acquired: Signed by Houston as a non-drafted free agent on March 6, 2019.

Resides: San Pedro de Macoris D.R.

ML Service: 0.000

CAREER HIGHLIGHTS

- The right-handed pitcher enters his fifth season with the Astros organization...he's recorded a 13-14 record with a 3.84 ERA (101ER/236.2IP), 289 strikeouts, 1.29 WHIP, and a .203 opponent batting average in 61 games (40 starts).
- In 2022, was listed as the Astros number 18 ranked prospect by MLBPipeline.com

NOTES

- Signed by Houston as an international free agent out of the Dominican Republic on March 6, 2019....signed by Astros scout Roman Ocumarez
- Received his first-career invitation to Major League Spring Training camp in 2023...is signed to a minor league contract for the 2023 season.

MINOR LEAGUE CAREER:

- In 2022, spent the majority season with Double A Corpus Christi (24g) but also made four appearances with Triple A Sugar Land...recorded a 4.30 ERA (58ER/121.1IP) with 142 strikeouts, a .191 opponent batting average, a 1.25 WHIP and a 4-7 record in 28 games including 23 starts...he led the Astros minor league system in strikeouts and starts.
- Made 19 appearances including 13 starts in 2021 between Low A Fayetteville (12g) and High A Asheville (7g)...for the season, he notched a 3.76 ERA (32ER/76.2IP) with 103 strikeouts, a .206 opponent batting average and just 38 walks.
- Did not appear in a game in 2020 due to the pandemic-shortened season.
- In his first professional season in 2019, he split time between the DSL Astros (7g) and FCL Astros (7g) recording a 2.56 ERA (11ER/38.2IP) with 44 strikeouts and a .234 opponent batting average.

						N	AIS <i>P</i>	۱EL	TAI	MARE	Z									
Year	Team	w	L	ERA	G	GS	CGS	но	sv	IP	н	R	ER	HR	НВ	ВВ	so	WP	ВК	AVG
2019	DSL Astros (R)	2	2	2.70	7	4	0	0	0	23.1	20	10	7	0	3	13	26	4	1	.230
	FCL Astros (R)	1	2	2.35	7	0	0	0	0	15.1	14	8	4	1	2	11	18	3	0	.241
2020				S	Did no	t play	; Cance	ellatio	n of m	inor lead	ue seas	son								
2021	Fayetteville (A)	4	2	3.98	12	6	0	0	1	43.0	28	21	19	3	4	28	64	7	1	.181
	Asheville (A)	2	1	3.48	7	7	0	0	0	33.2	20	15	13	4	0	10	39	2	0	.238
2022	Corpus Christi (AA)	3	6	4.62	24	19	0	0	1	103.1	76	55	53	18	3	55	122	4	0	.204
	Sugar Land (AAA)	1	1	2.50	4	4	0	0	0	18.0	6	5	5	2	0	15	20	1	1	.105
MINO	R LEAGUE TOTALS	13	14	3.84	61	40	0	0	2	236.2	174	114	101	28	12	132	289	21	3	.203

TAMAREZ CAREER TRANSACTIONS

• Signed by Houston as a non-drafted free agent on March 6, 2019.



BLAKE TAYLOR

Born: 8/17/95 in Orange, CA

Opening Day Age: 27

Contract Status: Signed through 2023

Acquired: From New York (NL) along with OF Kenedy Corona in exchange for OF Jake Marisnick on Dec. 5, 2019.

ML Service: 3.000

CAREER HIGHLIGHTS

- Left-handed reliever has three seasons of Major League experience (2020-22), all with Houston, posting a 7-6 record with one save and a 3.06 ERA (27ER/79.1IP) in 92 career appearances.
- Has made 12 POSTSEASON appearances in his three-year career, going 1-0 with a 2.00 ERA (2ER/9IP)...this includes four appearances in the 2021 postseason and eight in 2020.
- Has stymied lefties in his MLB career, holding them to a .159 (21x132) average and a .518 OPS.
- In his eight minor league seasons, has gone 12-23 with a 4.12 ERA (154ER/336.1IP) and 304 strikeouts in 121 games (54 starts).
- Became a full-time relief pitcher in 2019 and saw strong results, posting a 2-3 record with a 2.16 ERA (16ER/66.2IP) and 74 strikeouts in 40 games between three levels of the Mets system (Advanced A. Double A. Triple A)...named a Class A Advanced Florida State League Midseason ALL-STAR.
- Played in the Arizona Fall League in 2019, posting an 0-1 record and a 2.00 ERA (2ER/9IP) with 11 strikeouts in seven games for Scottsdale.
- Pitched for Great Britain in the 2016 World Baseball Classic, starting one game with a 4.50 ERA.

2022 SEASON:

- Was 1-1 in 19 MLB games, posting a 3.94 ERA... battled left elbow discomfort throughout season, resulting in a long IL stint beginning on June 4.
- Made his third career **OPENING DAY** roster and his third straight with Astros.
- In Major League action, earned four holds in 19 MLB games with the Astros in the regular season...fared better on the road early in 2022, allowing a 3.60 ERA...held lefty batters to a .219 batting average... with RISP, allowed just a .136 batting average.
- Put on the IL on June 4...transferred to the 60-day IL on July 1...began a rehab assignment with the FCL Astros on Aug. 11...returned on Sept. 13 to Triple A.
- In his 12 minor league games with Rookie-level Astros Blue and Triple-A Sugar Land he allowed a .158 opponent batting average.
- With the Space Cowboys, started one game while relieving in 10, where he had a 5.06 ERA despite holding opposing batters to a .176 average and having a 2-0 record.

NOTES

Resides: Mission Vieio. CA

- Began high school at El Toro HS in Lake Forest, CA... transferred to Dana Hills High School in Dana Point, CA, for his junior and senior seasons, graduating from Dana Point in 2013...went 2-3 with a 2.57 ERA and 59 strikeouts in 11 games as a senior...was a 2013 Rawlings Third-Team All-American and a California All-Region First-Team selection.
- Blake's hometown of Dana Point is considered a mecca for surfers and whale watchers, and hosts an annual Festival of Whales every spring... Taylor grew up SCUBA diving in those waters and dreamed of being a Navy SEAL.
- Blake's father is from England, which allowed him to play for Team Great Britain in the 2016 World Baseball Classic...the family grew up with British traditions and eating British fair, with Blake saving the family drinks a lot of tea and eats a lot of curry.
 - Blake is a huge Marvel fan and a Star Wars fan...for Star Wars Night in 2021, the Astros asked Blake to name as many Star Wars characters as possible in one minutes time for a video board feature...Blake rattled off 26 characters, including lesser known Jedi Ahsoka and Plo Kloon, Rebel fighter Captain Antilles and the droid R4.
- Was committed to play at the University of Hawaii, but opted to play professionally after being selected by the Pirates in the second round of the 2013 MLB Draft... signed by Pirates scout Brian Tracy.
- Spent one season in the Pirates system before being traded to New York (NL) as part of the return for IF Ike Davis...would pitch another six years in the Mets system before being added to their 40-man roster on Nov. 4, 2019.
- Earned that addition after a standout 2019 campaign. in which he transitioned to a relief role...had worked as a starter for his first six minor league seasons (2013-18).
- Traded to the Astros on Dec. 5. 2019...Houston also received 19-year old OF Kenedy Corona in the deal that sent OF Jake Marisnick to the Mets...has accrued a full 3.000 years of service time in his three seasons (2020-22) in Houston.

ASTROS

SCOUTING + PLAYER DEVELOPMENT

2021 SEASON

HOUSTON*ASTROS

- Recorded another solid season for Houston, notching a 3.16 ERA (15ER/42.2IP) with 41 strikeouts and 4-4 record in 51 games.
- Was dominant against lefties on the season, allowing just a .123 (8x65) opponent batting average and a .208 OBP against fellow southpaws.
- Made his second consecutive OPENING DAY roster and pitched on Opening Day, April 1 at OAK... struck out 1B Matt Olson with two on in the 8th inning to preserve the Astros lead in their eventual 8-1 win.
- Posted a 2.30 ERA in his last 21 apps. after Aug. 1 (15.2 IP, 4 ER, 8 BB, 13 SO)...posted a 2.35 ERA in his final 29 apps. after July 18 (23 IP, 6 ER, 11 BB, 20 SO).
- Was not on the Astros ALDS roster but was added for the ALCS and WS rosters...recorded a 2.70 ERA (1ER/3.1IP) with five strikeouts in four POSTSEASON games.

2020 SEASON:

- Made his MLB debut with Houston and became an important member of Houston's bullpen...made his first-career OPENING DAY roster.
- Spent the entire season in the Astros bullpen, aside from a 10-day IL stint (elbow soreness).
- Among AL rookie relievers, ranked ninth in appearances, sixth in ERA and seventh in opponent average (.173)...posted MLB's sixth-best average exit velocity on batted balls (83 mph).
- Was equally effective against both right-handed and left-handed hitters...held lefties to a .532 OPS and a .171 (6x35) batting average...held righties to a .598 OPS and a .175 (7x40) batting average.
- Began his Major League career with six scoreless relief outings, becoming one of seven pitchers in club history to do so.

- Made his MLB debut on July 24 vs. SEA with a perfect 8th inning of relief... became the first Astros pitcher to make his MLB debut on Opening Day since Wesley Wright in 2008 at SD.
- On Aug. 17 vs. COL, earned his first-career save, working around a leadoff walk to Charlie Blackmon with a scoreless 9th inning.
- Was on the Astros POSTSEASON rosters for all three rounds, but only pitched in the ALDS and ALCS, going 1-0 with a 1.59 ERA (1ER/5.2IP) with four strikeouts in eight games...was scoreless over his first five postseason appearances.

MINOR LEAGUES:

- Combined to post a 2-3 record with a 2.16 ERA (16ER/66.2IP), 10 saves 24 walks and 74 strikeouts in 40 games across three levels of the Mets minor league system in 2019...was his first season spent exclusively as a relief pitcher...began the year at Class A Advanced St. Lucie, where he was named a Florida State League Midseason All-Star...was promoted to Double A Binghamton on June 10... received a promotion to Triple A for his final outing of the season on Sept. 1...pitched for Scottsdale in the Arizona Fall League...went 0-1 with a 2.00 ERA (2ER/9IP) and 11 strikeouts in seven games.
- Made 19 appearances in the Mets minor league system in 2018, going 3-8 with a 5.40 ERA (52ER/86.2IP) and 83 strikeouts in 19 games (18 starts)...spent the majority of the season at Class A Advanced 5t. Lucie (17g), but made two starts at Triple A Las Vegas (2-0, 4.09 ERA).

- Spent his entire 2017 season at Class A Columbia.
- Made five apps. at Rookie Level Kingsport in August of 2016 in his return from Tommy John surgery.
- Combined to post a 2.25 ERA (3ER/12IP) in five games (two starts) between Class A Short Season Brooklyn (3g) and the GCL Mets (2g) in 2015...his last appearance of the season was July 21, as he underwent Tommy John surgery.
- Was traded to the Mets along with RHP Zack Thornton and cash considerations in exchange for Ike Davis on April 18, 2014...posted a combined 4-1 record with a 3.95 ERA (18ER/41I) in 11 games (eight starts) between Rookie Level Kingsport (8g) and the GCL Mets (3g).

	WEAD THE			MN111111				177	OEW	ENI			and he	151	MOP		- 51	ın		D111111
	BLAKE MICHAEL TAYLOR																			
	000000000000000000000000000000000000000	19.75			U	LAI	\L I	VIIO	IIAL	LIA	LOI	`			0.11	000	or LLF	90 -		
Year	Team	W	L	ERA	G	GS	CG	SHO	SV	IP	Н	R	ER	HR	HB	BB	SO	WP	BK	AVG
2013	GCL Pirates (R)	0	2	2.57	8	7	0	0	0	21.0	7	8	6	0	1	9	13	0	1	.104
2014	GCL Mets (R)	2	0	0.00	3	1	0	0	0	10.2	1	2	0	0	1	7	10	0	1	.029
	Kingsport (R)	2	1	5.34	8	7	0	0	0	30.1	41	21	18	1	1	23	20	2	0	.342
2015	GCL Mets (R)	0	0	6.00	2	0	0	0	0	3.0	4	3	2	0	1	0	3	0	0	.333
	Brooklyn (A)	0	0	1.00	3	2	0	0	0	9.0	6	1	1	0	0	3	5	0	0	.194
2016	Kingsport (R)	0	0	4.15	5	0	0	0	1	8.2	5	4	4	0	0	8	12	0	0	.167
2017	Columbia (A)	1	9	4.94	18	17	0	0	0	85.2	83	64	47	6	5	49	72	14	1	.253
2018	St. Lucie (A)	1	8	5.59	17	16	0	0	0	75.2	72	49	47	4	5	45	72	9	0	.250
	Las Vegas (AAA)	2	0	4.09	2	2	0	0	0	11.0	11	7	5	0	0	9	11	0	0	.282
2019	St. Lucie (A)	2	2	2.63	21	0	0	0	7	27.1	24	15	8	1	1	12	29	1	0	.233
	Binghamton (AA)	0	1	1.85	18	0	0	0	3	39.0	25	10	8	2	2	12	45	2	0	.179
	Syracuse (AAA)	0	0	0.00	1	0	0	0	0	0.1	0	0	0	0	0	0	0	0	0	.000
2020	HOUSTON	2	1	2.18	22	0	0	0	1	20.2	13	7	5	2	0	12	17	1	1	.173
2021	HOUSTON	4	4	3.16	51	0	0	0	0	42.2	38	19	15	6	0	22	41	5	0	.233
	Sugar Land (AAA)#	0	0	6.00	3	0	0	0	0	3.0	6	2	2	1	0	0	3	0	0	.400
2022	HOUSTON	7	6	3.06	92	0	0	0	0	16.0	15	7	7	1	1	10	9	2	0	.234
	FCL Astros (R)#	0	0	0.00	1	1	0	0	0	1.0	0	0	0	0	0	0	2	0	0	.000
	Sugar Land (AAA)	2	0	5.06	11_	1_	0	0	0	10.2	6	6	6	1_	2	7	7	1_	0	.176
	R LEAGUE TOTALS	12	23	4.12	121	54	0	0	11	336.1	291	192	154	16	19	185	304	29	3	.234
	R LEAGUE TOTALS	7	6	3.06	92	0	0	0	1	79.1	66	33	27	9	1	44	67	8	1	.219
# Reh	ab Assignment																			
							DIVIS	ION S	ERIES	RECOR)									
Year	Team/Opp.	W	L	ERA	G	GS	CG	SHC	SV	IP	Н	R	ER	HR	НВ	BB	so	WP	BK	AVG
2020	HOU/OAK	1	0	0.00	3	0	0	0	0	2.0	1	0	0	0	0	2	0	0	0	.167
					1.6	AGUE	СНА	MDIO	NCHIE	SERIES	RECOR	n a								

3.2 0 0 0 0

ΙP

TOTALS	0	0	1.42	7	0	0	0	0	6.1	6	1	1	1	1	1	8	0	0	.240
						WORL	D SEI	RIES R	ECORD										

Year Team/Opp.	w	L ERA	G	GS	CG	SHO S	SV	IP	н	R	ER	HR	HB	BB	SO	WP	BK	AVG
2021 HOU/ATL	0	0 13.50	2	0	0	0	0	0.2	2	1	1	0	0	1	1	0	0	.500

TAYLOR CAREER TRANSACTIONS

- Selected by Pittsburgh in the second round of the June 2013 draft.
- Acquired by New York (NL) from Pittsburgh along with RHP Zack Thornton and cash considerations in exchange for IF Ike Davis on April 18, 2014.
- · Acquired by Houston from New York (NL) along with OF Kenedy Corona in exchange for OF Jake Marisnick on Dec. 5, 2019.
- On Injured List, Sept. 7-18, 2020 (left elbow soreness).

0 0 2.45

0

0.00

Year Team/Opp

2020 HOU/TB

2021 HOU/BOS

- On Injured List, April 17-May 31, 2021 (sprained right ankle).
- On Injured List, June 4-Sept. 13, 2022 (left elbow discomfort).

TAYLOR GAME HIGHS

Longest Winning Streak:	2 (2x) last, Sept. 3-Oct. 3, 2021
Longest Losing Streak:	
Strikeouts:	3 (3x) last, July 2, 2021 at Cleveland
Walks:	4 July 11, 2021 vs. New York (AL)
Innings (starter):	none
Innings (relief):	
Low-Hit Game (CG):	

FRONT OFFICE ASTROS

TAYLOR, BLAKE

SCOUTING + PLAYER DEVELOPMENT

2022 SEASON IN REVIEW

2023 OPPONENTS

0 0 .267

203



KYLE TUCKER

Born: 1/17/97 in Tampa. FL Opening Day Age: 26

Contract Status: Signed through 2023

Acquired: Selected in the first round (fifth overall) of the June 2015 draft.

Resides: Tampa, FL ML Service: 3.079

CAREER HIGHLIGHTS

- Outfielder has played in the Majors with Houston in each of the last five seasons (2018-22), combining to hit .268 (372x1390) with 85 doubles, 11 triples, 73 homers, 256 RBI and 53 stolen bases in 398 games.
- Has played in 51 career POSTSEASON games. combining to hit .257 (44x171) with five doubles, eight home runs and 27 RBI...had a two-homer game in Game 1 of the 2022 World Series, the first multi-homer game by an Astro in the World Series in club history...accrued 15 RBI in the Astros 2021 postseason run, which ranks as the second-highest total in club history in a single postseason, trailing only Carlos Correa's 17 RBI in the Astros 2020 run.
- Had a banner 2022 season, being named to his first career ALL-STAR Game and taking home the AL Gold Glove for his work in right field...reached career highs in RBI (107) and stolen bases (25)... was the only MLB player with 30+ homers and 25+ steals in 2022...those two totals have only been reached by one other player in the same season in Astros history: 1B Jeff Bagwell (2x, 1997, 1999).
- Had a strong 2021 season in which he ranked third in the AL in SLG (.557), third in OPS (.917) and tied for fifth in doubles (37)...along the way, earned AL Player of the Month for September-October...also named a finalist for the Gold Glove in right field.
- Had a breakout 2020 campaign, leading the Majors in triples (6), while leading the club in hits (56), RBI (42), steals (8), total bases (107) and extra-base hits (27)...also named a finalist among left fielders for the AL Gold Glove Award...tied for the AL lead in DRS by left fielders (3)...batted .306 (15x49) with a home run and six RBI in the postseason.
- Entering the 2019 season, was ranked by MLB.com as the No. 5 prospect in baseball...would go on to have a huge minor league season, becoming the fifth player in the history of the Triple A Pacific Coast League to have a 30-homer, 30-stolen base season, as he notched 34 homers and 30 steals in 125 games with Triple A Round Rock.
- Is a two-time Astros Minor League Player of the Year Award winner (2017, 2018)...in 2018, was named the Baseball America Triple A Player of the Year, leading all Triple A hitters in OPS (.989) while posting a 20-homer, 20-stolen base season (24 HR, 20 SB)...in 2017, was one of 10 minor leaguers to reach at least 20 homers and 20 steals (25 HR, 21 SB).

NOTES

- Graduated from H.B. Plant High School in Tampa, Fla. in 2015...batted .484 with a .581 OBP and 10 home runs as a senior en route to receiving 2015 Florida Gatorade Player of the Year honors, an award that has been won by Derek Jeter, Chipper Jones, David Price, Roy Halladay and Lance McCullers Jr...also in 2015, won the All-USA High School Baseball Player of the Year Award and the Baseball America High School Player of the Year Award...hit 31 home runs in his high school career, breaking his older brother Preston's Plant HS record of 29...Plant HS has a long history of success, which includes graduating HOFer Wade Boggs and the Mets 1B Pete Alonso, who graduated two years before
- Kyle's older brother, Preston, is a former Astros outfielder, having played for the club from 2015-16... after a successful three-year stint (2019-21) in the KBO, in which he starred for the Kia Tigers, Preston returned to MLB affiliated ball in 2022, playing for Triple A Gwinnett in the Braves organization...this offseason, signed a minor league deal with the Padres.
- Kyle was selected by the Astros with the fifth overall pick in the 2015 draft, three picks after the Astros selected 3B Alex Bregman...was committed to the University of Florida, but chose to sign with the Astros and scout John Martin.
- IN THE COMMUNITY: Runs the Kyle Tucker Foundation. which Kyle dedicated to Hospice Care after the passing of his grandfather, Dwayne, in October of 2021... Dwayne was Kyle's biggest fan, and as Kyle put it, he would watch every inning of every game that Kyle played in, sometimes staying up until 3 a.m. ET when the Astros played late games on the West Coast ... Dwayne had to spend the final few months of his life in hospice care, which left a huge impression on the entire Tucker family...hospice is a type of healthcare that focuses on pain and symptom management at the end of one's life...it also provides emotional and spiritual support to patients and their families.
- Added to the Astros 40-man roster on July 7, 2018... played parts of the 2018-19 seasons in Houston before solidifying himself as an everyday player in 2020... was eligible for arbitration the first time this offseason and is under club control through at least the 2025 season.

GOLDE

Has been named an MiLB.com Organizational All-Star three times (2016-18)...was a 2019 Pacific Coast League Midseason and Postseason All-Star, a 2018 Pacific Coast League Midseason All-Star and a 2016 Midwest League Midseason All-Star...received Baseball America Triple A All-Star honors in 2018.

2022 SEASON:

HOUSTON*ASTROS

- Finished the season batting .257 (140x544) with 71 runs, 28 doubles, 30 home runs, a career-high 107 RBI, a career-high 25 stolen bases and an .808 OPS (.330 OBP / .478 SLG.) in a career-high 150 games.
- Was selected to his first career MLB ALL-STAR Game via the player vote.
- Was named the AL Gold Glove Award winner in RF...became just the third Astros outfielder to win a Gold Glove, joining CF Michael Bourn (2009-10) and CF Cesar Cedeño (1972-76).
- In the AL, ranked third in RBI, third in stolen base percentage (86.2%), tied for fifth in stolen bases and 11th in HR.
- Recorded 30 home runs in back-to-back seasons, becoming the first Astros outfielder to do this since Lance Berkman from 2001-02.
- Was the only MLB player with 30+ homers and 25+ steals in 2022...those two totals have only been reached by one other player in the same season in Astros history: 1B Jeff Bagwell (2x, 1997, 1999).
- Became the 18th player in club history to reach 100+ RBI in a single year...is also club's first full-time OF to post a 100-RBI season since LF Carlos Lee did so in each year from 2007-09.

- Made his third career appearance on the **OPENING** DAY roster...in Game 2 of the season at LAA, recorded his first career multi-homer game.
- On May 17 at BOS, went 2x5 with six RBI and hit a pair of homers, including a grand slam...marked his second career multi-homer game and was his second career grand slam.
- Recorded a career-high 17-game hitting streak from Aug. 3-26, batting .371 (26x70) with 17 RBI during the streak...also had a 15-game hitting streak earlier this season (May 28-June 17)...is just the third player in club history to record two hitting streaks of 15+ games in the same season, joining OF Hunter Pence (2011) and SS Miguel Tejada (2009).
- In the POSTSEASON, he batted. 204 (10x49) with four runs, three home runs, six RBI, seven walks with a .706 OPS (.298 OBP/..408 SLG).
- In Game 1 of the WS, became the first player in Houston history with multiple homers in a World Series game...also became the fourth player in MLB history to homer in their first two plate appearances of a World Series and the first since IF Pablo Sandoval in 2012.

2021 SEASON:

- Had the best season of his young career, hitting .294 (149x506) with 30 home runs, 92 RBI, 37 doubles, three triples, 83 runs and a .917 OPS (.557 SLG/.359 OBP) in 140 games.
- Became the third Astros player in club history to record a 30-homer season before turning 25 years old, joining Alex Bregman and Yordan Alvarez.
- In the AL, ranked third in SLG (.557), third in OPS (.917), tied for fifth in doubles (37) and ninth in batting average.
- Made his second career OPENING DAY roster (2020-21), making his first career Opening Day start on April 1 at OAK (0x3, RBI).
- After May 1, led the AL in the following categories; batting average at .320 (132x412), SLG. (.600), OBP (.387) and OPS (.986).
- Was named the American League Player of the Month for September-October...batted (36x104) with eight home runs, 19 RBI and a 1.130 OPS (.692 SLG./.438 OBP) in the month.

- Batted .329 (129x392) with 33 doubles, 25 homers, 76 RBI and a 1.013 OPS in his final 107 games (after May 9)...prior to that date, hit .188 (22x117) with a .651 OPS in his first 34 games of the season.
- Was named a finalist for the Gold Glove at right field, which was awarded to RF Joe Gallo.
- In the postseason, he batted .279 (17x61) with four doubles, four home runs, 15 RBI and an .874 OPS... led all players in RBI this postseason with 15...his RBI total ranked second in club history for a single postseason, trailing only SS Carlos Correa, who posted 17 RBI in 13 postseason games in 2020.
- This postseason, Tucker became the second player in MLB history to post eight extra-base hits, five steals and 15 RBI in a single postseason, joining OF Melvin Upton Jr. (2008 Rays).
- In Games 2 and 3 of the ALDS, became the first player in franchise history to record three-or-more RBI in back-to-back postseason games.

2020 SEASON:

- Made his first career **OPENING DAY** roster and had a breakout 2020 campaign, finishing his season leading the Majors in triples (6), while ranking tied for sixth in the AL in RBI (42).
- Led the Astros in hits (56), triples, RBI, stolen bases, total bases (107) and extra-base hits.
- Was named a finalist among left fielders for the AL Gold Glove Award...tied for the AL lead in Defensive Runs Saved by left fielders with three.
- Hit .309 (42x136) with seven doubles, five triples,

JCKER KYLE

PLAYER DEVELOPMENT

2023 OPPONENTS

- hit his first career walkoff homer off RHP Erik Swanson on Aug. 16 vs. SEA, the first walk-off homer of his career...at 23 years old and 212 days, became the 3rdyoungest Astros player to hit a walk-off home run in club history, behind only Eric Anthony (22 years old, 194 days) and Mark Bailey (22 years old, 256 days).
- Tripled in consecutive games on Aug. 19-20 at COL, totally three in those two contests...became the first Astros player to notch three triples in two games since Omar Moreno from July 14-15, 1983.
- Went 4x5 with two triples, one homer and four RBI on Aug. 19 at COL, tying his career high in hits and RBI...became the first player in Astros history to post two triples and a homer in the same game... at 23 years, 215 days old, became the youngest MLB player with two triples and a homer in a single game since Andruw Jones on June 2, 1998 at MIL.
- Also became one of 24 players in MLB history to post at least two triples, one HR and four RBI in a single game...only two players did so at a younger age: Hall of Famer Bill Dickey (23.089) on Sept. 3, 1930 and Specs Toporcer (23.095) on May 15, 1922.
- Recorded his sixth triple on Aug 29. vs. OAK in the Astros 33rd game of the season, the fastest player in club history to reach that mark.
- Hit .306 (15x49) with a HR and six RBI in the POSTSEASON...hit safely in his first eight postseason games...hit his only homer of the postseason in Game 5 of the ALCS (LHP Shane McLanahan).

2019 SEASON:

HOUSTON * ASTROS

- Had a strong 22-game stint in the Majors as a September call-up after spending the majority of the season at Triple A Round Rock...made 12 starts: seven in left field and five in right.
- Began the season at Triple A Round Rock...was recalled to Houston on Sept. 2 and was with the club through the remainder of the season.
- Hit his first-career homer and hit a game-tying RBIsingle with two outs in the 12th on Sept. 5 vs. SEA.
- Went 4x4 with an RBI and two steals on Sept. 14 at KC, setting a career-high for hits in a game.
- Batted .167 (2x12) with three walks in nine POSTSEASON games, mostly as a pinch-hitter.
- Made his first career postseason start in Game 2 of the ALDS in right field, where he drew a walk.
- In Game 1 of the World Series, became the seventhyoungest player in MLB history to record a hit as a PH in a World Series game (22 years, 278 days).

- In 125 games at Triple A Round Rock, hit .266 with 26 doubles, three triples, 34 homers, 97 RBI, 30 stolen bases and a .909 OPS (.354 OBP/.555 SLG)... became the fifth player in Pacific Coast League history to put together a 30-homer, 30-stolen base season, joining Joc Pederson (2014), Frank Demaree (1934), Lefty O'Doul (1927) and Tony Lazerri (1925)... was named to the Triple A Pacific Coast League Midseason and Postseason ALL-STAR teams.
- Received PCL Player of the Month honors and Astros Player of the Month honors for May...on the season, led the PCL in stolen bases and ranked fifth in homers, tied for seventh in extra-base hits (63) and eighth in RBI.

2018 SEASON:

- Was named the Astros Minor League Player of the Year for the second consecutive season...also named the Baseball America Triple A Player of the Year and a Baseball America First Team Minor League ALL-STAR...earned Pacific Coast League Midseason ALL-STAR honors.
- Had a great Spring Training, hitting .409 (18x44) with five homers and 21 RBI as a non-roster invitee...began the season at Triple A Fresno.
- Was selected to the Major League roster on July 7 and made his MLB debut that night in a start in left field (1x4)...was the youngest active player in the American League when he made his debut (21.171)...became the fifth-youngest player in club history to record a hit and an RBI in his MLB debut, behind Carlos Correa (20 in 2015), Tom Wiedenbauer (20 in 1979), John Paciorek (18 in 1963) and Rusty Staub (19 in 1963).
- Went 2x4 with a double, three runs, a HBP and a steal on July 10 vs. OAK...became the fourth-youngest player in franchise history to have a game with at least three runs, multiple hits and a steal, behind Carlos Correa (2015), Jose Altuve (2011) and Cesar Cedeño (1972).
- Led all Triple A hitters in OPS and ranked third in batting average despite being the second-youngest player at the Triple A level...received two PCL Player of the Week awards (June 18-24; Aug. 20-26)...was named the PCL August Player of the Month and the Astros August Minor League Player of the Month...homered in three consecutive games from Aug. 6-9, and then homered in four consecutive games from Aug. 22-25, tallying six total home runs in that four-game span...also was named the Astros June Minor League Player of the Month.

MINOR LEAGUES

- Named the Astros Minor League Player of the Year in 2017 after hitting .274 (127x464) with 33 doubles, 25 homers, 90 RBI, 21 steals and an .874 OPS (.346 OBP/.528 SLG) in 120 games between the Double A and Class A levels...was one of 10 players in all of minor league baseball to reach 20 homers and 20 steals on the season...at 20 years old, was the fifthyoungest position player in the Carolina League, and the second-youngest position player in the Texas League...began the season at Buies Creek and was named the Astros April Minor League Player of the Month...was promoted to Double A on May 30...represented the Astros at the SiriusXM All-Star Futures Game, starting in right field and going 1x3 with an RBI...was named an MiLB.com Organization All-Star...played for Mesa in the Arizona Fall League and was named an AFL Rising Star.
- Received Midwest League Midseason All-Star honors in 2016, his first full minor league season... hit .285 (123x432) with 25 doubles, seven triples, nine homers, 69 RBI, 32 steals and a .360 on-base percentage in 117 games split between Class A Advanced Lancaster (16g) and Class A Quad Cities (101g)...was an MiLB.com Organization All-Star... began the year at Quad Cities and named the River Bandits May Player of the Month...received Midwest League Player of the Week honors for the week of Aug. 1-7.
- Made his pro debut in 2015, hitting .246 (57x232) in 63 games with the GCL Astros (33g) and Greeneville Astros (30g).

						KYL	E D <i>i</i>	ANIE	L T	UCK	ER									
Year	Team	AVG	G	AB	R	Н	2B	3B	HR	RBI	ВВ	so	SB	CS	OBP	SLG	SF	SH	НВ	E
2015	GCL Astros (R)	.208	33	120	19	25	3	2	2	13	9	14	4	2	.267	.317	1	2	1	0
	Greeneville (A)	.286	30	112	11	32	9	0	1	20	7	15	14	2	.322	.393	2	0	0	1
2016	Quad Cities (A)	.276	101	373	43	103	19	5	6	56	40	75	31	9	.348	.402	9	0	6	3
	Lancaster (A)	.339	16	59	13	20	6	2	3	13	10	6	1	3	.435	.661	0	0	0	0
017	Buies Creek (A)	.288	48	177	31	51	12	4	9	43	24	45	13	5	.379	.554	2	0	3	2
	Corpus Christi (AA	.265	72	287	39	76	21	1	16	47	22	64	8	4	.325	.512	3	0	5	1
018	Fresno (AAA)	.332	100	407	86	135	27	3	24	93	48	84	20	4	.400	.590	6	1	2	1
	HOUSTON	.141	28	64	10	9	2	1	0	4	6	13	1	1	.236	.203	0	0	2	2
019	Round Rock (AAA)	.266	125	463	92	123	26	3	34	97	60	116	30	5	.354	.555	5	0	6	1
	HOUSTON	.269	22	67	15	18	6	0	4	11	4	20	5	0	.319	.537	0	0	1	1
.020	HOUSTON	.268	58	209	33	56	12	6	9	42	18	46	8	1	.325	.512	1	0	0	1
021	HOUSTON	.294	140	506	83	149	37	3	30	92	53	90	14	2	.359	.557	5	0	1	3
022	HOUSTON	.257	150	544	71	140	28	1_	30	107	59	95	25	4	.330	.478	2	0	1_	3
AINC	R LEAGUE TOTAL	5.283	525	1998	334	565	123	20	95	382	220	419	121	34	.356	.507	3	2	1_	9
/AJ	OR LEAGUE TOTAL	S.268	398	1390	212	372	85	11	73	256	140	264	53	8	.335	.502	8	0	5	10
						WIL	D CAF	RD SEI	RIES R	ECOR	D									
ear	Team/Opponent	AVG	G	AB	R	Н	2B	3B	HR	RBI	BB	SO	SB	CS	OBP	SLG	SF	SH	HB	E
020	HOU/MIN	.375	2	8	0	3	0	0	0	2	0	1	0	0	.375	.375	0	0	0	0
						DI	visioi	N SERI	ES RE	CORE)									
/ear	Team/Opponent	AVG	G	AB	R	Н	2B	3B	HR	RBI	BB	SO	SB	CS	OBP	SLG	SF	SH	НВ	E
019	HOU/TB	.000	2	4	0	0	0	0	0	0	1	2	0	0	.200	.000	0	0	0	0
2020	HOU/OAK	.412	4	17	3	7	0	0	0	2	0	0	0	0	.412	.412	0	0	0	0
2021	HOU/CWS	.294	4	17	5	5	1	0	2	7	0	2	2	0	.294	.706	0	0	0	0
2022	HOU/SEA	.267	3	15	1	4	0	0	1_	1_	1_	7	1_	0	.313	.467	0	0	0	0
OTA	LS	.302	13	53	9	16	1	0	3	10	2	11	3	0	.327	.491	0	0	0	0
						СНАМ	PION:	SHIP S	ERIE	S REC	ORD									
	Team/Opponent		G	AB	R	Н	2B	3B	HR	RBI	BB	SO	SB	CS	OBP	SLG	SF	SH	HB	E
	HOU/NYY	.250	2	4	0	1	0	0	0	0	0	2	0	0	.250	.250	0	0	0	0
	HOU/TB	.208	7	24	1	5	0	0	1	2	2	7	0	0	.259	.333	1	0	0	0
	HOU/BOS	.261	6	23	4	6	1	0	2	8	2	7	1	0	.320	.565	0	0	0	0
	HOU/NYY	.154	4	13	1	2	0	0	0	0	3	2	0	0	.313	.154	0	0	0	0
ОТА	LS	.219	19	64	6	14	1	0	3	10	7	18	1	0	.292	.375	1	0	0	0
						w	ORLD	SERIE	S RE	CORD										
/03r	Team/Opponent		G	AB	R	Н	2B	3B	HR	RBI	BB	SO	SB	CS	OBP	SLG	SF	SH	HB	E
	HOU/WSH	.250	5	4	2	1	0	0	0	0	2	3	1	0	.500	.250	0	0	0	0
2019						6	2	0	0	0	3	3	2	0	.375	.381	0	0	0	0
2019 2021	HOU/ATL	.286	6	21	4	-			11/2	-										
2019 2021		.286 .190	6	21 21	2 8	4	1	0	2	5	3	5 11	<u>0</u>	0	.280	.524	1	0	0	0

TUCKER CAREER TRANSACTIONS

- Selected by Houston in the first round (fifth overall) of the June 2015 draft.
- On Injured List, June 16-23, 2021 (health & safety protocols).

O HOUSTON *ASTROS A GOLDEN BOOK TO THE REPORT OF THE PROPERTY OF THE PROPERTY

• On Injured List, Aug. 14-24, 2021 (health & safety protocols).

TUCK	\mathbf{n}	V. I = 1	ш	סוונ
III III II I		V/I = -	=111	1 H N
LUUN	 U/AII	VIL I	ш	טוונ

Hits:	
Home Runs:	
RBI:	6 May 17, 2022 at Boston
Stolen Bases:	
Longest Hitting Streak:	
Career Grand Slams (3):	Aug. 13, 2021 at Los Angeles-AL (Patrick Sandoval)
	May 17, 2022 at Boston (Tyler Danish)
	Aug 12 2022 vs Oakland (Sam Moll)

WALK OFF UP

LEADOFF HR		PINC	I-HIT	HR	WALK-OFF HR						
No. Date Opp. Pitcher none	No. 1	Date 4/28/22		Pitcher M. Bush	No. 1	Date 8/16/20	Opp.	Pitcher Swanson			

	TUCKER CAREER FIELDING										
YEAR	POSITION	PCT.	G	PO	Α	E	TC	DP			
2022	Outfield	.990	147	287	8	3	298	1			
TOTALS	Outfield First Base	.987 .929	371 4	682 12	19 1	9 1	710 14	4 1			



JOSÉ URQUIDY

65 RHP

/R 6'0 2

Born: 5/1/95 in Mazatlán, MEX

Opening Day Age: 27

Contract Status: Signed through 2023

Acquired: Signed as a non-drafted free agent on March 2, 2015.

Resides: Mazatlán, MEX ML Service: 3.049

CAREER HIGHLIGHTS

- Right-hander has pitched in parts of four Major League seasons with Houston, posting a 24-13 record with a 3.74 ERA (142ER/342IP) in 63 appearances (60 starts)...has allowed two or fewer earned runs in 39 of his 60 career starts.
- Has extensive POSTSEASON experience in his career...has pitched in 12 postseason games, making six starts, to a 3-2 record and a 3.72 ERA (15ER/36.1IP)...all three of his wins have come in World Series play, one win in 2019 and two in 2021... is 3-0 with a 1.23 ERA (2ER/14.2IP) in five career appearances in the World Series, including tow starts...shockingly, Urquidy leads all foreign-born players in MLB history with three career wins in the World Series...he's also just the second Mexicanborn starting pitcher to earn a win in the Fall Classic (also, LHP Fernando Valenzuela, 1981).
- Known as an aggressive strike-thrower, since his debut season of 2019, he ranks sixth in the AL in walks per 9.0 (1.89) (min. 325 IP)...in 2022, he ranked ninth in the AL in walks per 9.0 (2.08).
- Is entering his ninth year in the Astros organization...
 in his minor league career, has gone 18-13 with a
 3.27 ERA (123ER/339IP) and 371 strikeouts in 72
 games (59 starts)...missed the 2017 season after
 undergoing Tommy John surgery.

2022 SEASON:

- Won 13 games as an integral member of the Astros starting rotation...reached career highs in most categories, including wins (13), starts (28), innings pitched (164.1) and strikeouts (134).
- The Astros went 17-11 in his 28 starts this season and are 38-24 in his 62 career regular season starts.
- Excelled in day games this season, going 6-1 with a 2.28 ERA (14ER/55.1IP) in nine starts.
- Owned a 44.8% fly ball rate which was the secondhighest in the AL (RHP Triston McKenzie, 48.9%).
- Did an impressive job not issuing walks...posted a 1.17 walks per 9.0 ratio, which ranked 11th in the AL.
- Over his final 16 starts (after June 21) went 8-5 with a 3.21 ERA (36ER/101IP) with 86 strikeouts, a .196 opponent average and a 0.94 WHIP.
- Reached a career high by tossing 8.0 innings on July 8 at OAK.
- Primarily a contact pitcher, had two starts of 10 strikeouts this season, which tied his career high.

NOTES

- Signed by the Astros as a 19-year old, non-drafted free agent out of Mazatlán, Sinaloa, Mexico on March 2, 2015...signed by Astros scouts Oz Ocampo, Carlos Alfonso and Raul Lopez.
- Formerly known as José Luis Hernandez, José began going by the last name of Urquidy, at the start of the 2019 season...Urquidy made the change in honor of his mother, Alma Urquidy, who raised him in Mazatlán, supported his baseball journey and prioritized his school, delaying his professional signing until the age of 19.
- Is one of 11 Mexican-born players to appear in at least one game for the Astros and is one of seven pitchers...
 has pitched more innings (342.0) as an Astro than any other Mexican-born player, besting RHP Aurelio Lopez, who pitched 116.0 innings for the Astros in the 1986-87 seasons.
- In 2019, became just the second Mexican-born pitcher to earn a win as a starter in the World Series joining LHP Fernando Valenzuela, who did so in 1981...that feat earned him a meeting with Mexican president Andres Manuel Lopez Obrador, who hosted him at his office in Mexico City.
- For the first time in his career, is set to play for Team Mexico in the 2023 World Baseball Classic...forms a formidable top three in Mexico's rotation along with LHP Julio Urias and RHP Taijuan Walker.
- José has a pet pig named Josefa, who was named by combining José and his wife's name, Estefania...Josefa is a favorite of Astros sideline reporter Julia Morales, who featured the pig on an Astros broadcast in the 2021 season...Josefa grew too large to be cared for by José and now lives on a comfortable ranch owned by one of José's friends.
- Was added to the 40-man roster on July 2, 2019, the date of his MLB debut...was left unprotected in the 2018 Rule 5 Draft, but went undrafted...has accumulated just over three years of service time across parts of four Major League seasons...was eligible for arbitration for the first time this offseason and settled with the Astros on a one-year deal for the 2023 season.
- Pitched in one game during the POSTSEASON, tossing 3.0 scoreless innings and giving up just one hit in Game 3 of the WS...struck out four.

Ď

ASTROS

SCOUTING + PLAYER DEVELOPMENT

2022 SEASON IN REVIEW

PPONENTS

ORY

Z

INFORA

PARK

2021 SEASON

○ HOUSTON ★ASTROS

- Made 20 starts for the Astros, missing time with two IL stints, both for shoulder issues...allowed two-or-fewer earned runs in 14 of his 20 starts.
- Known as an aggressive strike-thrower, he ranked third in the AL in walks per 9.0 (1.60) and sixth in strikeouts to walk ratio (4.74) (min. 105 IP).
- Was an extreme fly ball pitcher, posting the thirdlowest ground ball percentage (32.2%) and the fifth-lowest ground ball to fly ball ratio (0.76) in the Majors (min. 105 IP).
- Made his first career OPENING DAY roster and started the club's fourth game of the season. Finished the season on a four-game winning streak, spanning his last eight regular season starts.
- Combined to go 2-1 with an 8.22 ERA (7ER/7.2IP) in three POSTSEASON games (two starts).
- Did not pitch in the Division Series, despite being originally scheduled to pitch Game 4, which was delayed due to weather...with the game being pushed back, the Game 4 start went to RHP Lance McCullers Jr. on full rest...instead made his 2021 postseason debut in Game 3 of the LCS at BOS (5ER/1.2IP)...rebounded from his rough LCS start to make two great pitching performances in the World Series, earning wins in both outings.
- In the World Series, started Game 2 vs. ATL (2ER/5IP) to pitch the Astros to a 7-2 victory...came on in relief in Game 5 (0ER/1IP) and picked up the win in relief.
- Is now 3-0 with a 1.54 ERA (2ER/11.2IP) in four career World Series apps. (2 starts)...according to MLB Stats, Urquidy has the most World Series wins by a foreign-born player in MLB history.
- He's also the only Mexican-born pitcher with multiple wins in the Fall Classic.

2020 SEASON:

- Began the season on the IL due to a positive COVID-19 test...was quarantined in his home for over a month before getting the negative tests required to return...built back up strength after the layoff, delaying his return until Sept. 5.
- Upon his return, held the opposition to two runsor-fewer in all five of his starts, which came in September...prior to Urquidy, the last Astros pitcher to begin a season by allowing two runs-or-fewer in each of his first five starts was Gerrit Cole in 2018.
- In September ranked tied for seventh in the American League in ERA and seventh in WHIP (1.01).
- Ended the season with a career-long streak of four consecutive quality starts.
- Made four POSTSEASON appearances (three starts), going 0-1 with a 4.02 ERA (7ER/15.2IP), six walks and 12 strikeouts...started Game 2 of the Wild Card Series at MIN, Game 3 of the ALDS vs. OAK, and Game 3 of the ALCS vs. TB...appeared in relief in Game 7 of the ALCS at TB.

2019 SEASON:

- Had an impressive nine-game showing in the Majors with Houston after making his MLB debut... allowed one run-or-fewer in each of his last four appearances of the season (1.50 ERA, 3ER/18IP).
- Became the first homegrown Mexican-born player to appear in a game for the Astros...became just the second Mexican-born pitcher to start a game for Houston, joining RHP Edgar Gonzalez, who started six games for the 2012 Astros...became the fifth player in MLB history from Mazatlan, Mexico.
- Made his MLB debut on July 2 at COL, throwing 3.2 innings and allowing two runs in a 9-8 Astros win.
- Recorded his first-career Major League win on July 20 vs. TEX...pitched 7.0 innings of one-run ball, striking out nine with no walks and two hits allowed in the Astros 6-1 win over the Rangers.
- Struck out 17 batters while walking just one over his first three MLB starts (13IP)...marked the fewest walks over a player's first three starts in club history...also had the fewest walks over a pitcher's first four starts in club history (3).
- Struck out a career-high 10 batters over 5.0 innings of one-run ball on Sept. 11 vs. OAK...allowed just one hit...became the fourth Mexican-born pitcher in MLB history to record a start with 10+ strikeouts and one hit-or-fewer.

- Made the Astros POSTSEASON roster for all three rounds, appearing in four games...went 1-0 with a 0.90 ERA (1ER/10IP) in four games (one start).
- Threw 1.2 scoreless innings, recording three strikeouts in Game 4 of the ALDS at TB in his postseason debut...earned his first career postseason hold in Game 6 of the ALCS vs. NYY, allowing one earned run over 2.1 innings, while striking out a career postseason-high five batters.
- e Earned his first-career postseason win in Game 4 of the World Series...threw 5.0 scoreless innings, allowing two hits, while striking out four batters... became the third Mexican-born pitcher to earn a World Series win, joining RHP Aurelio Lopez (1984) and LHP Fernando Valenzuela (1981)...became the seventh rookie starter to post a scoreless start in the World Series in a 50-year span, joining RHP Walker Buehler (2018), RHP Yordano Ventura (2014), LHP Madison Bumgarner (2010), RHP Les Straker (1987) and RHP Gary Gentry (1969).
- In 20 combined games between Triple A Round Rock (13g) and Double A Corpus Christi (7g), went 7-5 with a 4.46 ERA (51ER/103IP), 21 walks and 134 strikeouts...at the time of his first MLB stint, was leading the Pacific Coast League in strikeouts per 9.0 innings (13.19) and ranked eighth in the PCL in ERA (min. 40IP).

MINOR LEAGUES

*ASTROS

- Had a strong 2018 season in his return from Tommy John surgery...went a combined 2-2 with a 2.35 ERA (15ER/57.1IP) and 48 strikeouts in 13 games (11 starts) at Class A Advanced Buies Creek (9g) and Class A Short Season Tri-City (4g)...did not begin his season until June 21 on a rehab assignment at Tri-City...moved up to Buies Creek for his final nine starts...ended the season by throwing 15.0 consecutive innings pitched without allowing an earned run...threw a 9.0-inning complete game on Aug. 25...struck out 10 batters over 6.0 shutout innings on Aug. 31, his final start of the season... pitched in two postseason games, allowing one run on four hits over 7.1 innings pitched against Winston-Salem...threw 3.0 relief innings in Buies Creek's 2-1 win over Potomac in the Carolina League Championship game.
- Missed the entire 2017 season while recovering from Tommy John surgery.
- Went 6-5 with a 2.94 ERA (41ER/125.1IP) and 127 strikeouts over 125.1 innings pitched between Class A Advanced Lancaster (7g) and Class A Quad Cities (17g) in 2016...was a two-time Midwest League Pitcher of the Week (July 11-17, June 13-19)... named Quad Cities Pitcher of the Month in June... was promoted to Lancaster on July 25.
 - In his first professional season of 2015, pitched at Greeneville (6g) and Tri-City (5g), combining to go 2-1 with a 3.35 ERA (14ER/37.2IP) and 42 strikeouts in 11 games (5 starts).

						JC	ISÉ	LUI	S U	RQUII	DY									
Year	Team	W	L	ERA	G	GS	CG	SHC	SV	IP	н	R	ER	HR	НВ	ВВ	so	WP	ВК	AVG
2015	Greeneville (R)	1	1	2.11	6	3	0	0	1	21.1	16	5	5	0	0	4	25	3	0	.211
	Tri-City (A)	1	0	4.96	5	2	0	0	0	16.1	18	9	9	1	1	5	17	2	1	.290
2016	Quad Cities (A)	3	2	2.66	17	14	0	0	1	81.1	78	27	24	4	0	15	84	7	3	.248
	Lancaster (A)	3	3	3.48	7	7	2	1	0	44.0	47	19	17	5	0	9	43	3	1	.269
2017						[t play	(injur	ed)										
2018	Tri-City (A)	0	0	2.38	4	4	0	0	0	11.1	15	3	3	0	0	2	10	1	0	.313
	Buies Creek (A)	2	2	2.35	9	7	1	0	0	46.0	40	16	12	2	2	8	38	6	0	.234
2019	Corpus Christi (AA)	2	2	4.09	7	6	0	0	0	33.0	28	18	15	2	0	5	40	1	1	.222
	Round Rock (AAA)	5	3	4.63	13	12	0	0	0	70.0	67	37	36	15	1	16	94	2	0	.245
	HOUSTON	2	1	3.95	9	7	0	0	0	41.0	38	18	18	6	0	7	40	4	0	.241
	HOUSTON	1	1	2.73	5	5	0	0	0	29.2	22	9	9	4	1	8	17	0	0	.206
2021	HOUSTON	8	3	3.62	20	20	0	0	0	107.0	87	43	43	17	2	19	90	2	0	.218
	Corpus Christi (AA)#	0	0	0.00	1	1	0	0	0	3.2	2	0	0	0	0	2	3	0	0	.182
	GCL Astros (R)#	0	0	0.00	1	1	0	0	0	3.0	1	0	0	0	0	0	6	0	0	.091
	Sugar Land (AAA)#	1	0	2.00	2	2	0	0	0	9.0	5	2	2	2	0	0	11	1	0	.156
	HOUSTON	13	8	3.94	29	28	0	0	0		154	74	72	29	7	38	134	5	0	.244
	R LEAGUE TOTALS	18	13	3.27	72	59	3	1	2	339.0	317	136	123	31	4	66	371	4	0	.244
MAJO	OR LEAGUE TOTALS	24	13	3.74	63	60	0	0	0	342.0	301	144	142	56	10	72	281	11	0	.233
# Reh	ab Appearance																			
										ES RECO										
	Team/Opponent	W	L	ERA	G	GS	CG	SHC		<u>IP</u>	<u>H</u>	R	ER		HB	BB		WP	BK	AVG
2020	HOU/MIN	0	0	2.08	1	1	0	0	0	4.1	2	1	1	0	0	2	3	0	0	.125
V	T	w	L	ERA	G	GS		SHC		S RECOF	τυ H	R	FD	un	нв	DD.		WP	ВИ	41/6
	Team/Opponent HOU/TB	0	- 0	0.00	1	0	0	3HC	0	1.2	<u>н</u> 3	R	0	<u>нк</u>	<u>нв</u>	1	30	0	BK	.429
	HOU/OAK	0	0	8.31	1	1	0	0	0	4.1	5	4	4	4	0	1	3	0	0	.429
TOTA		0	0	6.00	2	1	0	0	0	6.0	8	4	4	4	1	2	6	0	0	.320
IOIA		٠	۰	0.00	-		٠	٠	۰	0.0	۰	-	-	-		-	٠	۰	۰	.520
					LEA	GUE	CHAI	иріо	NSHI	P SERIE	S RECO	ORD								
Year	Team/Opponent	w	L	ERA	G	GS	CG	SHC		IP	н	R	ER	HR	НВ	ВВ	so	WP	ВК	AVG
	HOU/NYY	0	0	3.38	1	0	0	0	0	2.2	3	1	1	1	0	1	5	0	0	.273
2020	HOU/TB	0	1	2.57	2	1	0	0	0	7.0	5	3	2	0	0	3	6	0	0	.192
2021	HOU/BOS	0	1	27.00	1	1	0	0	0	1.2	5	6	5	1	0	2	1	0	0	.455
TOTA	LS	0	2	6.35	4	2	0	0	0	11.1	13	10	8	2	0	6	12	0	0	.271
							WOR	LD SE	RIES	RECOR	D									
Year	Team/Opponent	W	L	ERA	G	GS	CG	SHC	SV	IP	Н	R	ER	HR	HB	BB	SO	WP	BK	AVG
	HOU/WSH	1	0	0.00	2	1	0	0	0	5.2	3	0	0	0	0	0	4	0	0	.150
2021	HOU/ATL	2	0	3.00	2	1	0	0	0	6.0	7	2	2	1	0	0	7	1	0	.280
	HOU/PHI	0	0	0.00	1	0	0	0	0	3.0	1	0	0	0	0	1	4	1	0	.100
TOTA	LS	3	0	1.23	5	2	0	0	0	14.2	11	2	2	1	0	1	15	2	0	.200

URQUIDY CAREER TRANSACTIONS

- Signed by the Astros as a non-drafted free agent on March 2, 2015.
- On Injured List, July 12-Sept. 5, 2020 (COVID-19).

™ HOUSTON ★ASTROS

- On Injured List, May 16-31, 2021 (right posterior shoulder discomfort).
- On Injured List, June 30-Sept. 1, 2021 (right shoulder discomfort).

URQUIDY GAME HIGHS

Longest Winning Streak:	5 June 17, 2021-April 10, 2022
Longest Losing Streak:	3 Sept. 10-23, 2022
Strikeouts:	
Walks:	4 June 8, 2022 vs. Seattle
Innings (starter):	8.0 July 8, 2022 at Oakland
Innings (relief):	4.0 Sept. 5, 2019 vs. Seattle
Low-Hit Game (CG):	none



FRAMBER VALDEZ

59 LHP

HEIGHT V

Born: 11/19/93 in Palenque, DR

Opening Day Age: 29

Contract Status: Signed through 2023

Acquired: Signed as a non-drafted free agent on March 18, 2015.

Resides: San Cristobal, DR ML Service: 3.163

CAREER HIGHLIGHTS

- Left-hander has gone 41-23 with a 3.38 ERA (193ER/514.1IP) and 497 strikeouts in 98 games (76 starts) in the Majors with Houston from 2018-22.
- After bouncing between bullpen and rotation his first two seasons (2018-19), has ascended to the top of the Astros rotation over the last three years (2020-22)...has been one of the best pitchers in the AL in that span, going 33-15 with a 3.05 ERA in 64 games (63 starts)...in that time span, he ranks first in the AL in GB% (67.1%), second in wins (33) and fourth in ERA (3.05) and ninth in opponent avg. (.225).
- Has been a groundball machine in his Major League career...owns a career 66.6% groundball percentage, which ranks as the lowest percentage in the Majors from 2018-22 (min. 500 IP)...since ground ball percentage started being tracked in 1987, Valdez's career ground ball percentage is the highest ever posted by a starting pitcher... he edged out RHP Brandon Webb (65.1%) in that category.
- Has held left-handed hitters to a .204 average (78x383) and a .594 OPS in the Majors...has allowed just five homers to left-handed hitters in his career.
- Known as a workhorse, Valdez ranked third in the Majors in innings pitched (226.1IP) in 2022, including the postseason...in 2021, Valdez missed the first two months of the season, but after his return, he led the Majors in innings pitched (172.1)... he also led the Majors in innings in 2020 (94.2IP)... since the start of the 2020 season, Valdez ranks fourth in the Majors in innings (475.1), trailing only RHP Gerrit Cole (493.2), RHP Sandy Alcantara (489) and RHP Aaron Nola (482.2).
- Has combined to go 7-2 with a 3.41 ERA (26ER/68.2IP) in 13 career POSTSEASON appearances (12 starts)...was dominant in the 2020 postseason, going 3-1 with a 1.88 ERA (5ER/24IP) and 26 strikeouts in four games (three starts)... earned wins in each round, Game 1 of the Wild Card Series at MIN, Game 2 of the ALDS vs. OAK and Game 5 of the ALCS vs. TB...had an up and down 2021 postseason, which peaked in Game 5 of the ALCS (1ER/8IP) in a start at Fenway Park...was magnificent in the 2022 postseason, going 3-0 with a 1.44 ERA (4ER/25IP) in four starts, which included two World Series starts.

NOTES

- Was signed by the Astros as a 21-year-old nondrafted free agent out of the Dominican Republic on March 18, 2015...at 21-years old, Valdez was five years older than most amateur free agent signees from the Dominican Republic...according to Valdez, other teams had been skeptical of potential arm issues and didn't want to take a chance on him because of his age.
- Originally a position player, Valdez began pitching at the age of 16 and had interest from scouts within a couple years of his conversion...by the age of 21, Valdez was finally seen by the Astros at a workout staged by an independent trainer in Guayacanes, DR, a small town just west of San Pedro de Macaris...after seeing him throw just a handful of pitches, the Astros invited him to throw at their Dominican Academy and promptly signed him following that tryout...signed by Astros scouts Oz Ocampo, Tom Shafer, Roman Ocumarez and David Brito.
- In 2022, used his curveball 29% of the time, registering most of his K's on the breaker (132 of 194), which checks in with a spin rate in the 90th percentile of all MLB curves...he learned the pitch from fellow Dominican and former Brewers prospect Angel Ventura, who pitched in parts of eight minor league seasons (2011-19) with the Brewers...Ventura's curveball was nicknamed "The Ax".
- At times early in his career, Valdez would struggle with his command and subsequently, his body language... in the 2019 offseason, sought the help of Dr. Andy Nunez, who's part of the Astros mental skills group in the Dominican Republic...Nunez specializes in helping the organization's young Latin American players get in the right frame of mind and prepare them for life in the United States...with this help, Valdez adopting the mantra "attitude above everything"...he credits this thought process in his improvements made to his focus, composure and on-field body language.
- Added to the Astros Major League roster in September of 2018...surpassed three years of service time last season, making him eligible for arbitration...avoided the process by agreeing to a one-year deal with the Astros covering the 2023 season...is under club control through 2015.

A 35

ASTROS FRONT OFFICE

SCOUTING + PLAYER DEVELOPMENT

> 2022 SEASON IN REVIEW

> > ONENTS

RECORDS

INING

RMATION

PARK

Dominican lefty had a banner 2022 season...he was the club's OPENING DAY starter, was the winning pitcher in the ALL-STAR Game and dominated in the 2022 postseason...over nearly a five-month span in 2022, tossed 25 straight quality starts from April 25-Sept. 18, setting the MLB record for the most consecutive quality starts in a single-season... among AL starters in 2022, he ranked first in quality starts (26), first in innings (201.1), first in home runs per 9.0 ratio (0.49), first in GB% (67.3), second in wins (17) and sixth in ERA (2.82).

GOLDE

HOUSTON * ASTROS

- Missed the first 49 games of the 2021 season with a fractured finger, but returned on May 28...after that date, he ranked tied for first in the AL in wins (11), while ranking third in innings pitched (134.2) and fourth in ERA (3.14)...posted the highest ground ball percentage (70.3%) in the Majors, while posting the third-lowest home runs per 9.0 IP ratio (0.80) in the AL.
- Named the Astros 2020 Pitcher of the Year by the Houston Chapter of the BBWAA...among AL pitchers, ranked second in home runs per 9.0 innings (0.64), fifth in walks per 9.0 innings (2.04, 16BB), sixth in innings pitched (70.2), eighth in strikeouts (76), and eighth in strikeouts per 9.0 innings (9.68)...also led the Majors in groundball to flyball ratio (3.56) and groundball rate (60%).

- Made his MLB debut on Aug. 21, 2018 at SEA (0ER/4.1IP), earning the win, and followed that up by winning his first MLB start on Aug. 26, 2018 at LAA (1ER/SIP)...became the fifth pitcher in club history to earn a win in his first two MLB appearances...also Bill Dawley (1983), Mark Lemongello (1976), J.R.
- Richard (1971) and Don Wilson (1966-67).
- Named a Double A Texas League ALL-STAR in 2018 before being promoted midseason...finished the season ranking third in the league in strikeouts, with 120 in his 94.1 innings pitched.
- While he was not a member of Major League Spring Training camp in 2017, he did impress in five Spring Training games with the Astros as a minor league call-up...struck out seven batters in his 7.0 innings with the Major League club in 2017 Spring Training...pitched in the Arizona Fall League in 2017, going 1-1 with a 3.20 ERA (7ER/19.2IP) and 14 strikeouts in six starts for the Mesa Solar Sox.

2022 SEASON:

- Dominican lefty had a banner year as the Astros OPENING DAY starter and ALL-STAR Game winner...won 17 of his 31 starts and topped 200 innings for the first time in his career...led the AL in complete games (3).
- Tossed 25 straight quality starts from April 25
 to Sept. 18, setting the MLB record for the most
 consecutive quality starts in a single-season...the
 streak tied for the second-longest streak in MLB
 history when including multiple seasons...also
 extended the Astros record, which was previously
 held by RHP Mike Scott, who tossed 20 straight
 quality starts in 1986 Cy Young season.
- His 26 quality starts this season were the most in the Majors and the most by an Astro since RHP Justin Verlander and RHP Gerrit Cole both had 26 in 2019.
- Among AL starters this season, he ranked first in quality starts (26), first in innings (201.1), first in home runs per 9.0 ratio (0.49), first in GB% (67.3), second in wins (17), sixth in opponent OPS (.600) and sixth in ERA (2.82).
- Struck out a season high 13 hitters in a start on July 3 vs. LAA...was followed by RHP Hector Neris (2K), RHP Rafael Montero (2K) and RHP Ryan Pressly (3K), who combined to strike out 20 hitters in the game...this tied the MLB record for a 9.0-inning game...the Astros became the eighth team in MLB history to accomplish the feat...the 20 strikeouts in a 9.0-inning game was also a franchise record, besting their previous record of 19.

- Made his first career All-Star roster after being selected to the roster by MLB...was the third pitcher used by the AL squad and pitched a scoreless 3rd inning, earning the win after the AL scored their three runs in the top of the 4th...as expected, got all three of his outs in the 3rd inning on groundouts... induced those from Juan Soto, Manny Machado and Freddie Freeman...made the 39th appearance by an Astros pitcher in the All-Star Game in MLB history and became the first Astros pitcher to earn a win...was also the first Astros pitcher to pitch in the ASG since RHP Justin Verlander tossed 1.0 inning in a start back in 2019...was one of five Astros selected to the 2022 All-Star Game, joining 2B Jose Altuve, DH Yordan Alvarez, RF Kyle Tucker and Verlander.
- Tossed his first career shutout on Sept. 12 at DET...
 Valdez's shutout was the first by an Astros pitcher
 since RHP Justin Verlander tossed his most recent nohitter on Sept. 1, 2019 at TOR.
 - Dominated the 2022 **POSTSEASON**, going 3-0 with a 1.44 ERA...was the only pitcher in the playoffs to record three wins...recorded 33 strikeouts during 25 playoff innings...allowed 5.04 hits per 9 innings in playoffs...the Astros went 4-0 when Valdez pitched in playoffs.
- Finished postseason with back-to-back 6.0IP+, onerun outings in Game 2 and Game 6 of the World Series, including a two-hit performance in Game 6... struck out 18 Phillies in 12.1 WS innings...became the third Astros pitcher ever to make three or more starts of 6.0+ innings while allowing one or fewer runs in a single postseason (others: RHP Charlie Morton, 2017, RHP Gerritt Cole, 2019).

HOUSTON*ASTROS

- Missed the first 49 games of the season due to a fractured finger, but returned to make 22 starts to complete the season...after his return on May 28, he ranked tied for first in the AL in wins (11), while ranking third in innings pitched (134.2) and fourth in ERA (3.14).
- Posted the highest ground ball percentage (70.3%) in the Majors (min. 130IP)...ranked immediately ahead of RHP Logan Webb (61.2).
- Allowed just 12 homers in his 134.2 innings pitched this season for a 0.80 home runs per 9.0 ratio, the third-lowest in the AL (min. 130 IP).
- Had an up and down postseason combining for a 1-1 record and a 7.78 ERA (17ER/19.2IP) in five starts...started Game 2 of the DS vs. CWS (4ER/4.1IP), Game 1 of the LCS vs. BOS (2ER/2.2IP) and Game 5 of the LCS at BOS (1ER/8IP).
- In Game 5 of the ALCS, became just the fourth Astros pitcher since 2000 to toss 8.0-plus innings in a postseason game, joining RHP Gerrit Cole (8IP, 2019 ALDS Game 5), RHP Justin Verlander (9IP, 2017 ALCS Game 2) and RHP Brandon Backe (8IP, 2004 NLCS Game 5).
- Had a couple rough outings in the World Series, starting Game 1 vs. ATL (5ER/2IP) and Game 5 at ATL (5ER/2.2IP).

2020 SEASON:

- Had a breakout season, ranking as one of the top pitchers in the AL...was named the Astros Pitcher of the Year by the Houston Chapter of the BBWAA.
- Among AL pitchers, ranked second in home runs per 9.0 innings (0.64), fifth in walks per 9.0 innings (2.04, 16BB), sixth in innings pitched (70.2), eighth in strikeouts (76), and eighth in strikeouts per 9.0 innings (9.68)...led the Majors in groundball to flyball ratio (3.56) and groundball rate (60%)... generated 114 ground balls, the most in the AL... ranked seventh in MLB and third in the AL in FIP, per Stats Inc. (2.83).
- Was one of baseball's most efficient pitchers, as he ranked fourth in the Majors in fewest pitches per inning (14.8), behind Adam Wainwright (14.2), Kyle Hendricks (14.3), and Kenta Maeda (14.8).
- Averaged 2,982 rpms on his curveball, giving him the 10th-highest spin rate among all MLB curves.
- Over his 10 starts, went 5-3 with a 3.92 ERA (28ER/64.1IP) and 68 strikeouts...tossed 6.1 scoreless innings as a reliever (one outing).
- Posted a career-best 5.6% walk rate, the fifth-best mark in the Majors, as he walked just 16 of 288 batters faced...posted a 15.6% walk rate in his 2018 rookie season, and a 13.4% walk rate in 2019.
- Made the Astros OPENING DAY roster for the second consecutive year...started Houston's fifth game of the season.
- Tossed 6.1 innings of relief, allowing one unearned run in Houston's 6-5 extra innings victory on Aug.
 at LAA...was the longest relief appearance by an Astros pitcher since Shane Reynolds tossed 7.0 innings of relief on July 17, 1994 at PIT.
- On Aug. 24 vs. LAA, recorded his first-career double-digit strikeout game, as he fanned 11 Angels hitters in 7.0 innings of work...finished all 11 of his strikeouts with his curveball, the fifth-most that any pitcher has gotten on curveballs in one game since the 2008 season.
- Was one of the AL's best pitchers in August, posting a 3-1 record with a 1.85 ERA (7ER/34IP) and 38 strikeouts across five games (four starts)...among AL pitchers in August, ranked third in ERA, seventh in strikeouts and tied for sixth in wins.

- On Sept. 17 vs. TEX, struck out 11 batters for the second time on the season...became the sixth lefty in Astros history to have multiple 11-strikeout games in the same season, joining Dallas Keuchel (4g in 2015), Wandy Rodriguez (2g in 2011 and 2009), Randy Johnson (6g in 1998), Denny Lemaster (2g in 1969) and Mike Cuellar (3g in 1967, 2g in 1966).
- Was dominant in the POSTSEASON, going 3-1 with a 1.88 ERA (5ER/24IP), 10 walks and 26 strikeouts in four games (3 starts).
- Made his postseason debut in Game 1 of the Wild Card Series at MIN...earned the win in relief after finishing the game with 5.0 scoreless innings...gave up just two hits and two walks with five strikeouts... became the 13th pitcher in MLB history to finish a postseason game with 5.0+ scoreless relief innings, and the first to do it since Madison Bumgarner ended Game 7 of the 2014 World Series at KC with 5.0 scoreless relief innings...became the first AL pitcher to do this since Pedro Martinez in Game 5 of the 1999 ALDS at CLE...became the fourth pitcher in MLB history finish a game with 5.0+ scoreless frames in his postseason debut, joining Joe Price (1987 NLCS Game 5), George Frazier (1981 ALCS Game 2) and Moe Drabowsky (1966 World Series Game 1).
- Pitched Houston to a 5-2 win in Game 2 of the ALDS at Dodger Stadium in what was his first-career postseason start...tossed 7.0 innings of two-run ball, allowing five hits and one walk with four strikeouts on 103 pitches...became the second Dominican-born pitcher in Astros history to start a postseason game, joining Jose Lima (Game 2 of the 1999 NLDS at ATL).
- Started Game 1 of the ALCS at TB...at 26 years, 327 days old, became the third-youngest pitcher in franchise history to start Game 1 of a postseason series...the only two to do so at a younger age were Wade Miller (25 years, 26 days old) in Game 1 of the 2001 NLDS vs. ATL and Brandon Backe (26 years, 191 days old) in Game 1 of the 2004 NLCS at STL.
- Struck out nine batters in Game 6 of the ALCS at TB, leading Houston to a 7-4 win (1ER/6IP).

SCOUTING + PLAYER DEVELOPMENT

ASTROS FRONT OFFICE

IEW PI

ONENTS

2019 SEASON

HOUSTON * ASTROS

- Began the season on the Astros OPENING DAY roster, but ended up splitting the season between Houston and Triple A Round Rock.
- Made eight starts with Houston, going 2-4 with a 7.07 ERA (28ER/35.2IP)...in his 18 relief outings, went 2-3 with a 4.63 ERA (18ER/35IP).
- In six games in April, posted a 2.89 ERA (3ER/9.1IP) with 10 strikeouts.
- Dominated Triple A hitters, posting a 3.25 ERA (16ER/44.1IP) with 69 strikeouts and a .185 opponent batting average in 10 games (seven starts)...recorded three double-digit strikeout games with Round Rock...struck out a career-high 13 batters in 6.2 innings on Aug. 12 at Albuquerque.

2018 SEASON:

- Made his Major League debut in August and dazzled over the final two months of the season.
- Among MLB rookies with at least 30.0 innings pitched, ranked first in groundball rate, second in ERA and sixth in opponent batting average (175)... generated groundballs at an extremely high rate, posting a 70.3% groundball rate and a 4.27 groundball to flyball ratio.
- Was successful as both a starter and a reliever...
 went 2-1 with a 2.59 ERA (7ER/24.1IP) and 20
 strikeouts in his five starts, and 2-0 with a 1.42 ERA
 (2ER/12.2IP) in three relief appearances
- Left-handed hitters went just 4x32 (.125) with no extra-base hits against him.
- Began the season at Double A Corpus Christi...
 was promoted to Triple A Fresno on Aug. 8...was
 selected to the Major League roster on Aug. 21.
- Made his MLB debut on Aug. 21 at SEA, tossing 4.1 innings of relief...allowed one unearned run on two hits, striking out four while leading the Astros to a 3-2 win...earned his first Major League victory... became the fifth pitcher in club history to throw 4.1+ relief innings in a MLB debut, and just the second to do so while recording a win, joining Don Wilson, who threw 6.0 innings and got the win in his debut on Sept. 29, 1966 at CIN.
- Made his first Major League start on Aug. 26 at LAA and tossed 5.0 innings, allowing one run on two hits with three walks and three strikeouts in the Astros 3-1 win...got his second Major League victory and first as a starter...became the fifth pitcher in franchise history to earn a win in his first two Major League appearances...also Bill Dawley (1983), Mark Lemongello (1976), J.R. Richard (1971) and Don Wilson (1966-67).

- Became the first pitcher in Astros history to go 4.0+ innings pitched while allowing one run or fewer in each of his first four career appearances in the Major Leagues...also became the sixth pitcher in MLB history to start a career like this, joining Fernando Valenzuela (7g in 1981), Cliff Markle (5g from 1915-16), Kenta Maeda (4g in 2016), Cody Anderson (4g in 2015) and Drew Smyly (4g in 2012).
- Became the second pitcher in franchise history to allow two hits or fewer in each of his first two starts in the Majors, joining Taylor Buchholz (2006).
- On Sept. 23 vs. LAA, provided the Astros with 6.0 innings of one-run ball, striking out nine in relief... became the first Astros pitcher to strike out nine batters in a relief appearance since Jerry Reuss fanned 10 batters in 7.1 relief innings on Sept. 22, 1972 vs. CIN...24-year-old also became the youngest left-handed pitcher to strike out nine batters in a relief appearance since a 23-year-old Johan Santana struck out nine batters in 4.1 innings of relief innings on Sept. 2, 2002.
- In 22 combined games (14 starts) between Double A Corpus Christi (20g) and Triple A Fresno (2g), went 6-5 with a 4.11 ERA (47ER/103IP) and 129 strikeouts...prior to his promotion to Triple A, was ranking second in the Texas League in strikeouts with 120...was a Double A Texas League Midseason ALL-STAR...named the Astros Minor League Pitcher of the Month for July.

MINOR LEAGUES:

- Went a combined 7-8 with a 4.16 ERA (51ER/110.1IP) and 126 strikeouts in 25 games (18 starts) between Double A Corpus Christi (12g) and Class A Advanced Buies Creek (13g) in 2017...impressed in five Spring Training games with the Astros as a minor league call-up, striking out seven batters in 7.0 innings... pitched in the Arizona Fall League in 2017, going 1-1 with a 3.20 ERA (7ER/19.2IP) and 14 strikeouts in six starts for the Mesa Solar Sox.
- Pitched at four levels in the Astros system in 2016, combining to go 4-5 with a 3.19 ERA (26ER/73,IIP) and 79 strikeouts...began the year at Rookie Level Greeneville and was named the Appalachian League Pitcher of the Week (June 27-July 3).
- Began his professional career in 2015 with the Dominican Summer League Astros, going 4-1 with a 3.68 ERA (15ER/36.2IP) and 36 strikeouts in 16 games.

THUL	WEAD TOVO THE W	FIDI					لاي	1401	OEN	IEN1 1	1120		- 100 Au	ST	KNÞ		- 15.1	173		HIIII
					FD	ΔМ	RFC	VA	וח ו	EZ PII	NAL	EQ								
					ГK	AIVI	DLF	(VA	LU	LL PII	VAL	LO								
Year	Team	w	L	ERA	G	GS	CG	SHO	SV	IP	н	R	ER	HR	НВ	ВВ	so	WP	ВК	AVG
2015	DSL Astros Blue (R)	4	1	3.68	16	0	0	0	3	36.2	36	19	15	1	2	17	36	9	1	.259
2016	Greeneville (R)	1	0	1.69	2	2	0	0	0	10.2	7	2	2	0	1	3	15	0	1	.179
	Tri-City (A)	2	1	3.74	5	2	0	0	0	21.2	22	10	9	0	2	7	28	1	0	.259
	Quad Cities (A)	1	3	3.06	6	6	1	0	0	35.1	31	15	12	1	1	11	35	2	0	.244
	Lancaster (A)	0	1	4.76	1	1	0	0	0	5.2	8	5	3	0	0	2	1	0	0	.333
2017	Buies Creek (A)	2	3	2.79	13	9	0	0	1	61.1	41	24	19	3	3	29	73	6	1	.185
	Corpus Christi (AA)	5	5	5.88	12	9	0	0	0	49.0	60	33	32	4	5	23	53	3	1	.306
2018	Corpus Christi (AA)	4	5	4.10	20	13	0	0	1	94.1	92	47	43	7	4	29	120	1	2	.256
	Fresno (AAA)	2	0	4.15	2	1	0	0	0	8.2	8	4	4	0	1	3	9	0	0	.250
	HOUSTON	4	1	2.19	8	5	0	0	0	37.0	22	10	9	3	4	24	34	5	0	.175
2019	HOUSTON	4	7	5.86	26	8	0	0	0	70.2	74	51	46	9	4	44	68	4	1	.267
	Round Rock (AAA)	5	2	3.25	10	7	0	0	1	44.1	29	18	16	3	4	17	69	5	2	.185
2020	HOUSTON	5	3	3.57	11	10	0	0	0	70.2	63	32	28	5	5	16	76	6	1	.240
2021	Sugar Land (AAA)#	0	1	1.29	2	2	0	0	0	7.0	9	5	1	0	0	2	5	1	0	.290
	HOUSTON	11	6	3.14	22	22	1	0	0	134.2	110	52	47	12	11	58	125	9	2	.220
2022	HOUSTON	17	6	2.82	31	31	3	_1_	0	201.1	166	71	63	11	11	67	194	11	_1	.223
MINO	OR LEAGUE TOTALS	26	22	3.75	89	52	1	0	6	374.2	343	182	156	19	23	143	444	28	8	.243
MAJ	OR LEAGUE TOTALS	41	23	3.38	98	76	4	1	0	514.1	435	216	193	40	35	209	497	35	5	.228
#Reh	ab Appearance																			
										ES RECO										
	Team/Opponent	W	L	ERA	G	GS	CG	SHO		IP	Н	R	ER		HB	BB		WP	BK	AVG
2020	HOU/MIN	1	0	0.00	1	0	0	0	0	5.0	2	0	0	0	0	2	5	0	0	.125
							NAC.	ON CE	-DIE	S RECOR										
Vanu	Team/Opponent	w		ERA	G	GS	וכועות CG	SHO		IP	H	R	ER	HR	нв	ВВ	50	WP	вк	AVG
<u>Year</u>	HOU/OAK	1	0	2.57	1	1	0	0	0	7.0		<u>n</u>	<u>ER</u> 2	<u>пк</u>	0	1	<u>30</u>	0	0	.217
	HOU/CWS	0	0	8.31	1	1	0	0	0	4.1	7	4	4	0	1	1	6	0	0	.389
	HOU/SEA	0	0	3.18	1	1	0	0	0	5.2	4	2	2	0	0	3	6	0	0	.190
TOTA		1	0	4.24	3	3	0	0	0	17.0	16	8	8	2	1	5	16	0	0	.258
1017		•	٠	7.27	,	,	٠	٠	٠	17.0	10	۰	۰	-		,	10	٠	٠	.230
						СНА	MPIC	NSHI	P SE	RIES REG	CORD									
Year	Team/Opponent	W	L	ERA	G	GS	CG	SHO	SV	IP	Н	R	ER	HR	НВ	BB	SO	WP	BK	AVG
2020	HOU/TB	1	1	2.25	2	2	0	0	0	12.0	7	3	3	1	0	7	17	0	0	.171
2021																			_	.237
	HOU/BOS	1	0	2.53	2	2	0	0	0	10.2	9	4	3	2	1	4	7	0	0	.23/
2022	HOU/BOS HOU/NYY	1 1	0	2.53 0.00	2 1	2 1	0	0	0	7.0	9 4	4 2	0	2 0	1 0	4 0	7 9	0	0	.154
2022 TOTA	HOU/NYY		-				-	-	-		-		_					-	-	
	HOU/NYY	1	0	0.00	1	<u>1</u>	0	0	0	7.0 29.2	20	2	0	0	0	0	9	0	0	.154
TOTA	HOU/NYY LS	3	0	0.00 1.82	5	5	0 0 WOR	0 0 LD SE	0 0 RIES	7.0 29.2 RECORI	20	9	<u>0</u>	<u>0</u>	1	11	33	0	0	.154 .190
TOTA Year	HOU/NYY LS Team/Opponent	3 W	0 1 L	0.00 1.82 ERA	1 5 G	5 GS	0 0 WOR CG	0 0 LD SEI SHO	0 0 RIES SV	7.0 29.2 RECORI	20 D	9 R	0 6 ER	0 3 HR	0 1 HB	0 11 BB	33 SO	0 0 WP	0 0 BK	.154 .190
Year 2021	HOU/NYY LS Team/Opponent HOU/ATL	1 3 w	0 1 L	0.00 1.82 ERA 19.29	1 5 G	1 5 GS 2	0 0 WOR CG 0	0 0 LD SEI SHO 0	0 0 RIES SV 0	7.0 29.2 RECORI IP 4.2	20 D H	2 9 R 10	0 6 ER 10	0 3 HR 4	0 1 HB	0 11 BB	9 33 SO 3	0 0 WP	0 0 BK	.154 .190 AVG .462
Year 2021	HOU/NYY LS Team/Opponent HOU/ATL HOU/PHI	3 W	0 1 L	0.00 1.82 ERA	1 5 G	5 GS	0 0 WOR CG	0 0 LD SEI SHO	0 0 RIES SV	7.0 29.2 RECORI	20 D	9 R	0 6 ER	0 3 HR	0 1 HB	0 11 BB	33 SO	0 0 WP	0 0 BK	.154 .190

VALDEZ CAREER TRANSACTIONS

- Signed as a non-drafted free agent on March 18, 2015.
- On Injured List, April 1-May 28, 2021 (fractured left ring finger).

WAI	DE7	CAL	ᇉᆸ	IGHS
VAL	.UEL	UAIN	IC N	เบทง

Longest Winning Streak:	6 (2x) July 24-Aug. 30, 2022
Longest Losing Streak:	4 June 20-July 15, 2019
Strikeouts:	13 July 3, 2022 vs. Los Angeles (AL)
Walks:	
Innings (starter):	9.0 (2x) last, Sept. 12, 2022 at Detroit
Innings (relief):	
Low-Hit Game (CG):	2 May 30, 2022 at Oakland

217

ASTROS FRONT OFFICE

VALDEZ, FRAMBER

SCOUTING + PLAYER DEVELOPMENT

2022 SEASON IN REVIEW

2023 OPPONENTS



WILL WAGNER



6'n

Born: 7/29/98 in Houston, TX

Opening Day Age: 24

Contract Status: Signed through 2023

Acquired: Selected by Houston in the 18th round of the 2021 First Year Player MLB Draft.

Resides: Crozet VA ML Service: 0.000

CAREER HIGHLIGHTS

- Infielder enters his third season with the Astros organization...for his minor league career, he's batted .269 (143x531) with 27 doubles, four triples, 12 home runs, 67 RBI, 13 stolen bases and a .780
- Named an Arizona Fall League ALL-STAR in 2022 as a designated hitter after he hit .346 with 10 runs, six doubles, two triples, three home runs and a 1.145 OPS in 14 games...in the AFL, he ranked first in slugging percentage (.712), second in OPS, third in extra-base hits (11) and fifth in batting average.

MINOR LEAGUE CAREER:

- In 2022, he split the season between High A Asheville (45g) and Double A Corpus Christi (72g)... recorded a .261 batting average (108x414) with 62 runs, 19 doubles, three triples, 10 home runs, 53 RBI, 67 walks and a .768 OPS....was also named an Arizona Fall League ALL-STAR in 2022 as a designated hitter after he hit .346 with 10 runs, six doubles, two triples, three home runs and a 1.145 OPS in 14 games...in the AFL, he ranked first in slugging percentage (.712), second in OPS, third in extra-base hits (11) and fifth in batting average.
- After being selected in the 2021 First Year Player MLB Draft, he appeared in 31 games for Low A Fayetteville...he batted .299 (35x117) with 22 runs, eight doubles, one triple, two home runs, 14 RBI, 16 walks, five stolen bases and a .824 OPS.

NOTES

- Will is the son of Astros Hall of Famer Billy Wagner, who finished just shy of being elected into the National Baseball Hall of Fame this offseason...Billy played for the Astros for nine seasons (1995-2003)...in Billy's last year in Houston, Will turned five.
- Born in Houston, Will currently resides in Crozet, Virginia...he played collegiately at Liberty University in Virginia, where he batted .333 with 16 doubles, three triples, seven home runs and six stolen bases as a senior in 2021...for his senior year, was named to the Atlantic Sun All Conference First Team as a unanimous selection.
- Selected by Houston in the 18th round of the 2021 Draft...signed by Astros scout Andrew Johnson.
- Received his first-career invitation to Major League Spring Training camp in 2023...is signed to a minor league contract for the 2023 season.

WILLIAM JAMES WAGNER 2B Н RBI SO **OBP** Fayetteville (A) 299 31 35 8 16 33 .388 .436 4 41 2022 Asheville (A) .276 45 ff163 22 45 25 32 392 .405 3 0 2 Corpus Christi (AA) .251 72 152 40 63 28 35 57 361 .386 MINOR LEAGUE TOTALS .269

WAGNER CAREER TRANSACTIONS

Selected by Houston in the 18th round of the 2021 First Year Player MLB Draft.



FORREST WHITLEY



Born: 9/15/97 in San Antonio, TX

Opening Day Age: 25

Contract Status: Signed through 2023

Acquired: Selected in the first round (17th overall) of the June 2016 draft.

Resides: Houston TX ML Service: 0.000

CAREER HIGHLIGHTS

- Right-handed starting pitching prospect entering the 2023 season with a clean bill of health and coming off a normal offseason for the first time in three years...missed the 2020-21 seasons with the minor league shutdown in 2020 and Tommy John surgery in 2021...returned to the mound for Triple A Sugar Land in 2022.
- Enters the 2023 season ranked as the Astros No. 10 overall prospect, per MLB.com, down five spots from his 2022 ranking...prior to the 2021 season, he ranked as one of the top prospects in baseball... MLB.com ranked him third among right-handed pitchers in the game, behind only Casey Mize (DET) and Nate Pearson (TOR), and 17th among all prospects overall...carried high prospect rankings early in his professional career, appearing in MLB. com's top 100 prospect lists entering 2017 (#84), 2018 (#9), 2019 (#7), 2020 (#19) and 2021 (#17).
- Has pitched in parts of five minor league seasons (2016-19, 2022) with the Astros, going 9-17 with a 5.01 ERA (132ER/237IP) in 70 games (58 starts)...has recorded 334 strikeouts in 237.0 career innings.
- Dominated the Arizona Fall League in the 2018 and 2019 offseasons, posting a combined 4-4 record with a 2.65 ERA (15ER/51IP) and 68 strikeouts in 12 starts...went 3-2 with a 2.88 ERA (8ER/25IP) in six starts for Peoria in 2019...went 1-2 with a 2.42 ERA (7ER/26IP) in six starts for Scottsdale in 2018...was named to the 2018 AFL Rising Stars Team.
- Selected to the 2018 SiriusXM ALL-STAR Futures Game, but did not pitch in the contest.
- Was named a 2017 MiLB.com Organizational All-Star after advancing to Double A Corpus Christi in what was his first full minor league season... by doing so, he became just the fifth player in a 20-year span to be drafted out of high school and advance to the Double A level in his first full minor league season, joining Chad Billingsley, Zack Greinke, Clayton Kershaw and Dylan Bundy.

NOTES

- Graduated from Alamo Heights HS in San Antonio in 2016...was pitching for his high school team on the night of the 2016 draft (June 8) when he was selected by Houston...that night, which was the UIL Class 5A Semifinal at Dell Diamond in Round Rock, Whitley fanned 11 in 6.2 innings on 123 pitches to lead his club into the state championship game.
- In regular season action, Whitley posted a 9-1 record and a 0.31 ERA in his senior season at Alamo Heights... struck out 126 batters in his 68.0 innings of work... for his stellar senior season in 2016, he was named to the Rawlings-Perfect Game 1st Team All-America and Texas All-Region 1st Team.
- Also has international experience, having played on the USA Baseball 18U National Team in 2015.
- Selected by Houston with the 17th overall pick in the first round in the 2016 draft...was the only high school player taken by Houston in the top 25 rounds in 2016... officially signed by the Astros on June 22, 2016... signed by Astros scout Noel Gonzales-Luna.
- Added to the Astros 40-man roster prior to the 2021 season and used two option years over the last two seasons...this year will be his third at Major League Spring Training as a 40-man player...was also an NRI at MLB Spring Training in 2019 and 2020.

MINOR LEAGUES:

- Returned to game action in June of 2022, making three rehab starts in the Astros lower levels... promoted to Triple A in July and finished his season with the Space Cowboys...combined to post a 6.53 ERA (29ER/40IP) in 13 games (11 starts) on the season...struck out 45 in his 40.0 innings pitched.
- Reported to Major League Spring Training in 2021, but did not pitch in a game...optioned to minor league camp on March 12...experienced discomfort in his elbow while throwing live batting practice in a Spring Training workout...underwent ulnar collateral ligament reconstructive surgery (Tommy John) on his right elbow on March 17.

2022 SEASON IN REVIEW

SCOUTING + PLAYER DEVELOPMENT

RONTOFFICE ASTROS

- Was a non-roster invite to Major League Spring Training for the second consecutive season in 2020...made four appearances for the Astros (5ER/6IP) before the COVID-19 shutdown...reported to Summer Camp and impressed in live BPs but did not make the Opening Day roster...spent his entire 2020 season on the 60-man player pool at the Astros Alternate Training site...had his season cut short due to a right forearm strain.
- Combined to post a 3-7 record with a 7.99 ERA (53ER/59.2IP) and 86 strikeouts between four levels in the Astros system in 2019...pitched in the Arizona Fall League following the year and went 3-2 with a 2.88 ERA (8ER/25IP) in six starts for Peoria.
- Made eight regular season starts for Double A Corpus Christi in 2018...didn't debut with the Hooks until June 8 following a 50-game suspension handed down by MLB...made six consecutive starts and exited his outing on July 5 with an oblique injury...was an MLB Futures Game selection but was unable to participate in the contest due to injury...returned to the mound in August to make two more starts before re-injuring his oblique... returned for the postseason, making one start on Sept. 7 at San Antonio (1ER/2.2IP)...following the regular season, pitched for Scottsdale in the Arizona Fall League, where he as named an AFL Rising Star...posted a 2.42 ERA (7ER/26IP) with 36 strikeouts in 26.0 innings across six starts...earned AFL Pitcher of the Week on Oct. 13.
- Worked his way up the Astros minor league system in 2017, moving from Class A Quad Cities to Advanced Class A Buies Creek to Double A Corpus Christi...by doing so, he became just the fifth player in a 20-year span to be drafted out of high school and advance to the Double A level in his first full minor league season, joining Chad Billingsley, Zack Greinke, Clayton Kershaw and Dylan Bundy... combined to post a 5-4 record with a 2.83 ERA (29ER/92.1IP) with 143 strikeouts in 23 games (18 starts)...was named an MiLB.com Organizational All-Star following the season.
- Debuted as a professional in 2016, tossing 18.2 innings in eight games between two affiliates... signed his professional contract on June 22 after being drafted on June 8.

					CH	ΔDI	FS	FNE	DDF	ST W	HITI	F۷								
Year	Team	W	L	ERA	G	GS	CG S		SV	IP	Н	R	ER	HR	НВ	BB	SO	WP	ВК	AVG
2016	GCL Astros (R)	1	1	7.36	4	2	0	0	0	7.1	8	6	6	0	0	3	13	0	0	.267
	Greeneville (R)	0	1	3.18	4	4	0	0	0	11.1	11	6	4	0	0	3	13	2	0	.244
2017	Quad Cities (A)	2	3	2.91	12	10	0	0	0	46.1	42	16	15	2	2	21	67	3	1	.247
	Buies Creek (A)	3	1	3.16	7	6	0	0	0	31.1	28	11	11	2	2	9	50	4	0	.237
	Corpus Christi (AA)	0	0	1.84	4	2	0	0	0	14.2	8	3	3	1	1	4	26	0	0	.157
2018	Corpus Christi (AA)	0	2	3.76	8	8	0	0	0	26.1	15	11	11	2	2	11	34	0	0	.160
2019	Round Rock (AAA)	0	3	12.21	8	5	0	0	0	24.1	35	33	33	9	0	15	29	1	1	.343
	GCL Astros (R)	0	2	8.31	2	2	0	0	0	4.1	2	5	4	0	0	9	10	4	0	.125
	Fayetteville (A)	1	0	2.16	2	2	0	0	0	8.1	4	2	2	0	1	1	11	0	0	.138
	Corpus Christi (AA)	2	2	5.56	6	6	0	0	0	22.2	18	14	14	2	3	19	36	7	0	.222
2020				-	-Did no	ot play	y; Can	cellati	on of	minor le	ague se	eason								
2021								Did no	ot play	; Injured-	-									
2022	GCL Astros (R)	0	0	13.50	1	1	0	0	0	2.0	3	3	3	0	0	2	2	0	0	.333
	Fayettteville	0	0	0.00	2	2	0	0	0	5.0	1	0	0	0	0	0	7	0	0	.059
	Sugar Land (AAA)	0	2	7.09	10	8	0	0	0	33.0	32	26	26	2	2	25	36	2	1	.250
MINO	R LEAGUE TOTALS	9	17	5.01	70	58	0	0	0	237.0	207	136	132	20	13	122	334	23	3	.233

WHITLEY CAREER TRANSACTIONS

• Selected by Houston in the first round (17th overall) of the June 2016 draft.

ASTROS ALPHABETICAL ROSTER

J & SEMENT THE DI	CTE
52 Abreu, Bryan	RHP
79 Abreu, José	
91 Adolph, Ross*	OF
27Altuve, Jose	IF
44Alvarez, Yordan	OF
38 Bannon, Rylan	IF
78Berryhill, Luke*	
64Bielak, Brandon	
56Blanco, Ronel	
23Brantley, Michael	OF
2Bregman, Alex	IF
58Brown, Hunter	RHP
51Buttrey, Ty*	RHP
76Conn, Devin*	
83Costes, Marty*	OF
39 Davis, Austin*	LHP
21 Diaz, Yainer	C
84Dirden, Justin*	
75 Dubin, Shawn	
14Dubón, Mauricio	IF/OF
86 Endersby, Jimmy*	
68France, J.P	
,	

92Gage, Matt	
35Garcia, Bryan*	RHP
77Garcia, Luis	RHP
74 Hansen, Austin*	RHP
17Hensley, David	IF
53Javier, Cristian	RHP
87Julks, Corey*	OF
81 Kessinger, Grae*	IF
11Lee, Korey	C
28Machado, Dixon*	IF
66 Madris, Bligh	OF
15 Maldonado, Martín	C
61 Martinez, Seth	RHP
13 Matijevic, J.J	IF/OF
88 Maton, Phil	RHP
20McCormick, Chas	OF
43McCullers Jr., Lance	RHP
73Melendez, Jaime*	RHP
6Meyers, Jake	OF
47 Montero, Rafael	RHP
72 Murray, Jayden*	RHP
67 Mushinski, Parker	LHP

50Neris, Hector	RHP
48Paredes, Enoli	RHP
3Peña, Jeremy	IF
31Perez, Joe	IF
55Pressly, Ryan	RHP
71Record, Joe*	RHP
70Ruppenthal, Matt*	RHP
89 Salazar, César*	C
82Schreiber, Scott*	IF/OF
69Solis, Jairo*	RHP
45 Stanek, Ryne	RHP
80Stubbs, C.J.*	C
63Tamarez, Misael*	RHP
62Taylor, Blake	LHP
30Tucker, Kyle	OF
65Urquidy, José	RHP
59Valdez, Framber	LHP
90Wagner, Will*	IF
60Whitley, Forrest	RHP

* - non-roster invitee

ASTROS FRONT OFFICE

ASTROS COACHING STAFF

HOUSTON ASTROS

SCOUTING + PLAYER DEVELOPMENT

2022 SEASON IN REVIEW

ASTROS NUMERICAL ROSTER

2 Bregman, Alex	
3Pena, Jeremy	l
6Meyers, Jake	O
11Lee, Korey	
13 Matijevic, J.J	IF/O
14Dubón, Mauricio	IF/O
15Maldonado, Martín	
17 Hensley, David	l
20McCormick, Chas	O
21 Diaz, Yainer	
23Brantley, Michael	O
27 Altuve, Jose	l
28Machado, Dixon*	l
30Tucker, Kyle	0
31Perez, Joe	l
35Garcia, Bryan*	RH
38Bannon, Rylan	
39 Davis, Austin*	LH
43McCullers Jr., Lance	RH
44 Alvarez, Yordan	0
45 Stanek, Ryne	
47 Montero, Rafael	RH

48Paredes, Enoli	RHP
50Neris, Hector	RHP
51Buttrey, Ty*	RHP
52 Abreu, Bryan	RHP
53Javier, Cristian	RHP
55Pressly, Ryan	RHP
56Blanco, Ronel	RHP
58 Brown, Hunter	RHP
59Valdez, Framber	LHP
60Whitley, Forrest	RHP
61Martinez, Seth	
62Taylor, Blake	LHP
63Tamarez, Misael*	RHP
64 Bielak, Brandon	RHP
65Urquidy, José	RHP
66Madris, Bligh	OF
67 Mushinski, Parker	LHP
68France, J.P	RHP
69Solis, Jairo*	RHP
70Ruppenthal, Matt*	RHP
71Record, Joe*	RHP
72 Murray, Jayden*	RHP

73Melendez, Jaime*	RHP
74 Hansen, Austin*	RHP
75 Dubin, Shawn	RHP
76Conn, Devin*	RHP
77Garcia, Luis	RHP
78Berryhill, Luke*	C
79Abreu, José	IF
80Stubbs, C.J.*	C
81Kessinger, Grae*	IF
82Schreiber, Scott*	IF/OF
83Costes, Marty*	OF
84Dirden, Justin*	OF
86Endersby, Jimmy*	RHP
87Julks, Corey*	OF
88Maton, Phil	RHP
89Salazar, César*	C
90Wagner, Will*	IF
91Adolph, Ross*	OF
92Gage, Matt	LHP
-	

* - non-roster invitee

BIRTHDAYS FOR PLAYERS AND COACHES

25

29

31

Austin Hansen (26)

Hunter Brown (24)

29 Seth Martinez (28)

Joe Espada (47)

SEPTEMBER

Ronel Blanco (29)

Shawn Dubin (27)

15 Forrest Whitley (25)21 Yainer Diaz (24)

26 Jaime Melendez (21)

22 Jeremy Peña (25)

28 Enoli Paredes (27)

UNITONI	VI CONTRACTOR	AF	KIL	00	HERVING N		•
3 Omai	r Lopez (46)	2	Brandon Bielak (26)	16	Justin Dirden (25)	2	ı
12 Joe R	ecord (28)	3	Devin Conn (25)	18	Michael Collins (38)	13	9
16 Misae	el Tamarez (23)	3	Gary Pettis (64)	19	Mauricio Dubon (28)	16	[
16 Jimm	y Endersby (25)	4	J.P. France (28)	25	Korey Lee (24)	17	F
17 Kyle	Tucker (26)	11	Jayden Murray (25)	26	Ryne Stanek (31)	21	1
29 José	Abreu (36)	19	Bryan Garcia (27)	29	Will Wagner (24)		
		19	Chas McCormick (27)			NC	V
FEBRUA	IRY	22	Rylan Bannon (26)	AU	IGUST	12	(
3 Austi	n Davis (30)	22	Bryan Abreu (25)	12	Joe Perez (23)	13	E
7 Josh	Miller (44)			16	Martín Maldonado (36)	14	ا
11 Matt	Gage (30)	MA	<u>IY</u>	_ 17	Blake Taylor (27)	19	F
22 Dixor	n Machado (31)	1	José Urquidy (27)	20	Jason Kanzler (32)	22	F
	()	_			- 11 1 1-1		
27 Corey	/ Julks (27)	6	Jose Altuve (32)	25	Grae Kessinger (25)		

MARCH

○ HOUSTON * ASTROS

JANUARY

- 15 César Salazar (27)
- 25 Phil Maton (30)

29 Bligh Madris (27)

- 26 Cristian Javier (26)
- 28 David Hensley (27)
- 30 Alex Bregman (29) 31 Ty Buttrey (29)

JUNE

14 Héctor Neris (33)

28 Luke Berryhill (24)

15 Michael Brantley (35)

- 15 Dusty Baker (73)
- 18 Jake Meyers (26)
- 27 Yordan Alvarez (25)

JULY OCTOBER

- (25) 2 Lance McCullers Jr. (29)
 - 13 Scott Schreiber (27)
 - 16 Dan Firova (66)
 - 17 Rafael Montero (32)
 - 21 Matt Ruppenthal (27)

NOVEMBER

- 12 C.J. Stubbs (26)
- 13 Bill Murphy (33)
- 14 J.J. Matijevic (27)
- 19 Framber Valdez (29)
- 22 Parker Mushinski (27)

DECEMBER

- 5 Troy Snitker (34)
- 13 Luis Garcia (26)
- 15 Ryan Pressly (34)
- 17 Ross Adolph (26)
- 17 Alex Cintrón (44)
- 18 Marty Costes (27)
- 22 Jairo Solis (23)

*Number in parentheses indicates age as of Opening Day.

AND PLAYER DEVELOPMENT



READY PREICH

2023 ASTROS AFFILIATE DIRECTORY

SUGAR LAND SPACE COWBOYS

HOUSTON * ASTROS GOLDE

Triple-A West
Constellation Field
1 Stadium Drive
Sugar Land, TX 77498
(281) 240-4487
Owner: Houston Astros Baseball Club
President: Chris Hill
General Manager: Tyler Stamm
Manager: Mickey Storey
Pitching Coach: Erick Abreu
Hitting Coach: Aaron Westlake
Development Coach: Wladimir Sutil

CORPUS CHRISTI HOOKS
Double-A Central
Whataburger Field
734 East Port Avenue
Corpus Christi, TX 78401
(361) 561-4665
(361) 561-4666 (Fax)
Owner: Houston Astros Baseball Club
General Manager: Brady Ballard
Manager: Joe Thon
Pitching Coach: John Kovalik
Hitting Coach: Bobby Bell
Development: Vincent Blue
Trainer: Taeaki Ando
Strength: Matt Jones

ASHEVILLE TOURISTS
High-A East
McCormick Field
30 Buchanan Place
Asheville, NC 28801
(828) 258-0428
er: DeWine Seeds Silver Dolla

(828) 258-0428
Owner: DeWine Seeds Silver Dollar Baseball
Manager: Nate Shaver
Pitching Coach: Sean Buchanan
Hitting Coach: Bryan Muniz
Development: Eric Stamets
Trainer: Max Mahaffey
Strength: Sam Knox

FAYETTEVILLE WOODPECKERS Low-A East

Trainer: Brandon Zumbach

Strength: Zach Reding

Segra Stadium
225 Ray Avenue
Suite 165
Fayetteville, NC 28301
(910) 339-1989
Owner: Houston Astros Baseball Club
Manager: Ricardo Rivera
Pitching Coach: Zach Wilkins
Hitting Coach: Luis Reynoso
Development: Dylan Mazzo
Trainer: Jennifer Bardales
Strendth: Kevin Rivera

FLORIDA COMPLEX LEAGUE
The Ballpark of the Palm Beaches
5454 Haverhill Road
West Palm Beach, FL 33407
Manager: Carlos Lugo
Pitching Coach: Arquimedes Carminero
Hitting Coach: Andrew Cresci
Development: Alfredo Granier
Trainer: Brianna Spence
Strength: Shea Connell
Strength: Nick LaRue

Strength: TBD

FL COMPLEX
The Ballpark of the Palm Beaches
5454 Haverhill Road
West Palm Beach, FL 33407
Hitting Coach: Kyle Brennan
Rehab Pitching Coach: Steven Robles
Florida Complex Dietitian: Amanda Gonzalez
Mental Health & Performance Provider:
Justin McKissick

DOMINICAN COMPLEX

Latin American Home of the Astros Sr. Advisor, LatAm Development: Julio Linares Mental Skills Coach: Andy Nunez Strength Coordinator: Geremias Guzman Dietitian: Melissa Valerio DSL ASTROS BLUE
Latin American Home of the Astros
Manager: Manuel Martinez
Pitching Coach: Rick Aponte
Pitching Coach: Luis Ramirez
Coach/Support Staff: Erik Acevedo
Trainer: Joan Segura
Strength: Faustino Ramirez

DSL ASTROS ORANGE
Latin American Home of the Astros
Manager: Marcelo Alfonsin
Pitching Coach: Starlyng Sanchez
Hitting Coach: Brauly Mejia
Development: Johe Acosta
Coach/Support Staff: Selin Aquino
Trainer: Allan Chase
Strength: Luis Polanco

	ASTROS MINOR LEAGUE STADIUMS	S			
CITY	NAME	LF	CF	RF	CAPACITY
Sugar Land (TX)	Constellation Field	325'	405'	348'	7,500
Corpus Christi (TX)	Whataburger Field	325'	400'	315'	7,500
Asheville (NC)	McCormick Field	326'	373'	297'	4,000
Fayetteville (NC)	Segra Stadium	319'	400'	382'	4,786
West Palm Beach, FL	The Ballpark of the Palm Beaches	336'	408'	335'	7,858
Dominican Republic	Latin American Home of the Houston Astros	330'	390'	330'	n/a

2023 OPPONENTS

WA	
-	ARK

MINUR LEAGUE AFFILIATE HISTORY				
Triple A	Double A	High A	Low A	
Sugar Land (2021-current) Round Rock (2005-10, 2019-20) Fresno (2015-2018) Oklahoma City (2011-14) New Orleans (1997-2004) Tucson (1980-96) Charleston (1977-79) Memphis (1976) Iowa (1975) Denver (1973-74) Oklahoma City (1962-72)	Corpus Christi (2005-current) Round Rock (2000-04) Jackson (1991-99) Columbus (1970-90) Dallas-Fort Worth (1968) Amarillo (1965-67) San Antonio (1963-64)	Asheville (2021-current) Fayetteville (2019-20) Buies Creek (2017-2018) Lancaster (2009-16) Salem (2003-08) Kissimmee (1995-2000) Osceola (1990-94)	Fayetteville (2021-current) Quad Cities (2013-20) Lexington (2001-12) Michigan (1999-2002) Quad Cities (1993-98) Asheville (1982-93) Burlington (1991-92) Osceola (1985-89) Daytona Beach (1978-84) Cocoa (1977) Dubuque (1975-76) Cedar Rapids (1973-74) Cocoa (1965-72) Sumter (1971) Peninsula (1969) Greensboro (1968) Asheville (1967) Salisbury (1965-66) Durham (1963-66) Modesto (1963-64) Moultrie (1963)	
Class A Short Season	Rookie	Gulf Coast League	Academies	
Tri-City (2002-20) Pittsfield (2001) Auburn (1982-2000) Williamsport (1969-70) Bismarck-Mandan (1966)	Greeneville (2004-16) Martinsville (1999-2003) Covington (1967-76) Colts (1964)	GCL Astros (2009-present) GCL Astros (1977-98) FRL Astros (1965)	Dominican (1997-present) Venezuelan (2002-08) Dominican (1991-93)	

O HOUSTON *ASTROS O GOLDEN E G

ORGANIZATIONAL MINOR LEAGUE CHAMPIONS			
Year	Club	League	Level
2018	Buies Creek	Carolina	Class A Advanced
2018	Tri-City	New York-Penn	Class A Short Season
2017	Quad Cities	Midwest	Class A
2015	Fresno	Pacific Coast	Triple A
2015	Greeneville	Appalachian	Rookie
2014	Lancaster	California	Class A Advanced
2013	Quad Cities	Midwest	Class A
2013	Tri-City	New York-Penn	Class A Short Season
2012	Lancaster	California	Class A Advanced
2010	Tri-City	New York-Penn	Class A Short Season
2006	Corpus Christi	Texas	Double A
2004	Greeneville	Appalachian	Rookie
2001*	New Orleans	Pacific Coast	Triple A
2000	Round Rock	Texas	Double A
2000	Michigan	Midwest	Class A
1999	Kissimmee	Florida State	Class A Advanced
1999	Martinsville	Appalachian	Rookie
1998	New Orleans	Pacific Coast	Triple A
1996	Jackson	Texas	Double A
1993	Tucson	Pacific Coast	Triple A
1993	Jackson	Texas	Double A
1991	Tucson	Pacific Coast	Triple A
1986	Columbus	Southern	Double A
1984	Asheville	South Atlantic	Class A
1981	Daytona Beach	Florida State	Class A
1977	Charleston	International	Triple A
1964	San Antonio	Texas	Double A
1963	Oklahoma City	Pacific Coast	Triple A
*indicates co-		N CA	pie /

ASTROS MINOR LEAGUE PLAYERS OF THE YEAR					
Year Player of the Year Pitcher of the Year					
2022	Č Yainer Diaz	RHP Hunter Brown			
2021	C Luke Berryhill	LHP Jonathan Bermudez			
2019	IF Abraham Toro	RHP Cristian Javier			
2018	OF Kyle Tucker	RHP Josh James			
2017	OF Kyle Tucker	RHP Forrest Whitley			
2016	IF Alex Bregman	RHP Brady Rodgers			
2015	IF AJ Reed	RHP Joe Musgrove			
2014	OF Brett Phillips	LHP Josh Hader			
2013	OF George Springer	RHP David Martinez			
2012	IF Delino DeShields	RHP Mike Foltynewicz			
2011	IF Jose Altuve	RHP Jake Buchanan			
2010	OF J.D. Martinez	RHP Jordan Lyles			

THE HEAD PAY THE WEIGHT

CEMENT THE DY GOLDEN ERA 😞 O 🗢 O HO

ASTROS IN THE FUTURES GAME

O HOUSTON * ASTROS - COLDEN & REIGNINGCHAMPS

Year Players	
2022 Hunter Brown (0.2 IP, 2 H, 3 R 0 ER, 2 BB, 1 SO), Yainer Diaz (2x4)	
2021 Pedro Leon (0x1)	
2019 J.B. Bukauskas (DNP)	
2018 Yordan Alvarez (1x3, BB)	
2017 Yordan Alvarez (1x1, RBI), Derek Fisher (1x2, 2RBI, 2B), Kyle Tucker (1x3	RBI)
2016 Alex Bregman (3x5, R), Joe Musgrove (1.0 IP, 0 H, 0 R)	
2015 Tony Kemp (0x1, 2 BB, R), Mark Appel (1.0 IP, 1 H, 0 R)	
2014 Domingo Santana (0x2), Michael Feliz (1.0 IP, 2 H, 2 R, 2 SO)	
2013 George Springer (1x3), Delino DeShields (0x2), Carlos Correa (0x0)	
2012 Jon Singleton (3x4, BB, RBI, 2 R)	
2011 Jose Altuve (2x3, 2B)	
2010 Jordan Lyles (1.0 IP, 1 H, 0 R, 1 SO)	
2009 Jason Castro (1x2, HR, 3 RBI), Chia-Jen Lo (1.0 IP, 0 H, 2 BB, 1 SO)	
2008 Polin Trinidad (1.0 IP, 1 H, 1 SO)	
2007 J.R. Towles (0x1), Jimmy Van Ostrand (1x1, HR, RBI)	
2006 Hunter Pence (1x3, R, RBI), Jason Hirsh (starter, 1.0 IP, 1 H, 0 R, 1 SO)	
2005 Troy Patton (0.2 IP, 0 H, 0 R, 1 SO), Fernando Nieve (0.2 IP, 1 H, 0 R, 1 SC)
2004 Chris Burke (1x2, R), Willy Taveras (0x2)	
2003 Chris Burke (0x2)	
2002 John Buck (0x1)	
2001 Jason Lane (0x2), Carlos Hernandez (1.0 IP, 3 H, 2 R, 3 SO)	
2000 Carlos Hernandez, Wilfredo Rodriguez	
1999 Lance Berkman	

2023 ASTROS MINOR LEAGUE COORDINATORS

Jason Bell	Assistant Director, Player Development/Field Coordinator
Rafael Pena	Hitting Coordinator
Eric Niesen	Pitching Coordinator
	Catching/Outfield Coordinator
Mike Ramazzotti	Infield/Baserunning CoordinatorAssistant Hitting Coordinator
Rene Rojas	Assistant Hitting Coordinator
Thomas Whitsett	
John Gregorich	Medical Coordinator
Brian Faller	Rehabilitation Medical Coordinator
Taylor Lile	Head DietitanHead of Strength and Conditioning
Nick Shedd	Head of Strength and Conditioning
Chris Martin	Strength & Conditioning Rehab Coordinator
Eric Pimentel	Dominican Medical Coordinator
Laura Ramos	Mental Health and Performance Coordinator

2023 ASTROS AMATEUR & INTERNATIONAL SCOUTING STAFF

Amateur Scouting Director

O HOUSTON *ASTROS - COLDEN E OF HOUSTON *ASTROS - COLDEN E OF HOUSTON *ASTROS - COLDEN E

Kris Gross

Assistant Scouting Director

Evan Brannon

Special Assistant Scouts

Gavin Dickey Charlie Gonzalez

Manager, Amateur Scouting

Ryan Courville

National Crosschecker

...West Coast Ryan Leake

Domestic Scouts

Tim Costic	Los Angeles, CA
Brian Sheffler	Houston, TX
Steven DiPuglia	Bradenton, FL
Joe Dunigan	Phoenix, AZ
Andrew Johnson	Raleigh, NC
Kevin Mello	Richmond, CA
Scott Oberhelman	Columbus, OH
Steve Payne	Barrington, RI
Drew Pearson	Milwaukee, WI
Freddy Perez	Nashville, TN
Bobby St. Pierre	Atlanta, GA
Jim Stevenson	Tulsa, OK
Landon Townsley	Baton Rouge, LA
Eli Tupuola	San Diego, CA

Amateur Scouting Analysts

Cam Pendino

Amateur Scouting Coordinator

Coordinator, Scouting Information

Kyle Connell

International Scouting Director

Brian Rodgers

Assitant Director, International Scouting

Raymon Sanchez

International Scouting Supervisors

Venezuela	Jose Palacios
Dominican Republic	Alfredo Ulloa
	Miguel Pintor

International Scouts

Enrique Brito	Venezuela
Leocadio Guevara	Dominican Republic
Jose Lima	Dominican Republic
Hassan Wessin	Dominican Republic
Jose Torres	Dominican Republic
Alfred Ramirez	Dominican Republic

Scouting Assistants

Scouting Assistants	
Omar Frias	Dominican Republic
Oriana Gonzalez	Dominican Republic

International Scouting Analyst

Camron Shipley

International Scouting Coordinator

Ricardo Lizarraga

Coordinator, Dominican Republic Scouting

Francisco Navarro

Coordinator, Venezuela Scouting

Carlos Freites

ASTROS MINOR LEAGUE OVERVIEW

Y IS THE HEAD THE WEIGHT

Adolph, RossOF
Adolphi, RossOr
Almonte, DawilRHSP
Andujar, Rafael GRHS
Arcila, Carlos EC
Ariac Pryan D
A:: I C
Alias, Jose GOr
Arrignetti, Spencer ZRHP
Arias, Jose G
Balogh Ricardo IE
Balogh, RicardoIF Barber, Colin AOF
Barefoot, Matthew SOF
Bareroot, Mattnew SOF
Barry, Shea MRHP
Batista, Edinson JRHP
Bellozo, ValenteRHP
Bellozo, Valente RHP Beltre, Reimy E RHP Berryhill, Luke D CC
Pornulail Luka D
Berryniii, Luke DC
Betances, Jose DRHP
Bibieca, Henry ARHP
Betances, Jose D. RHP Bibieca, Henry A. RHP Blubaugh, AJ J. RHP Bojorquez, Gerardo A. RHP
Bojorquez Gerardo A RHP
Pordon Tim P
Borden, Tim RIF Brewer, Jordan AOF
Brewer, Jordan AOF
Brockhouse, Walker RRHP
Brown, Aaron WRHP
Brown, Ty DRHP Cabrera, Geraldo DRHP
Cabrera, Geraldo D RHP
Caldera, Fernando JC
Caldoron Carlos D
Calueron, Carlos DKHP
Capellan, SamuelIF
Calderon, Carlos DRHP Capellan, SamuelIF Carrasco, Deury LIF
Carrillo Yetri A RHP
Castellar Ionaiker I RHP
Castellar, Jonaiker JRHP Castro, Daniel AC
Castro, Darrier A
Cauro, Carlos DC Cerny, Logan JOF
Cerny, Logan JOF
Chaidez, AdrianRHP
Chirinos, Amilcar JRHP
Chirinos, Amilcar JRHP Clifford, Ryan AOF
Coats, Jacob MRHP
Colo, Jacob W
Cobos, FrannyRHP Cole, Zach ROF
Cole, Zach KOF
Collado, Willy ARHP
Colon, AndyOF
Collado, Willy A
Colon Rahel OF
Conine, Brett MRHP
Conn, DevinRHP
Corona, Kenedy JOF
Coronel, Enrique YRHP
Colonel, Linique I
Correa, JC CIF
Costes, Marty DOF
Costes, Marty DOF Cruz, AnthonyRHP Cruz, Narbe YIF
Cruz, Narbe YIF
Cuevas, Hector MRHP
Daniels, Zach AOF
Davis, Austin RLHP
Davis, Austili N
De La Cruz, Luis MRHP
De Leon, Darwin JIF
De Paula, Axell FOF
De Paula, BravanLHP
De Paula, Brayan LHP Deason, Cody M RHP DeJuneas, Tommy A RHP
De luneas Tommy A DUD
Del Desario Dishal E
Del Rosario, Richél EOF
Delabio, Jacob SRHP
DeVos, NolanRHP
Dezenzo, ZachIF
Diaz, Omar AOF
Diaz, Victor YC
Dickey, Kevin RLHP
Dirdon Justin L
Dirden, Justin LOF
Dombroski, Trey JLHP Encarnacion, Luis DIF Encarnacion, Yamal Y
Encarnacion, Luis DIF
Encarnacion, Yamal YIF
Endersby, Jimmy R. RHP Espinosa, Carlos L. RHP Espinosa, Rolando J. IF Familia, Daniel G. IF
Espinosa, Carlos LRHP
Espinosa, Rolando J IF
Familia Daniel G
ruma, Damer GIF
Fornandoz locus D
Fernandez, Jesus DIF
Figuereo Johan M RHP
Figuereo Johan M RHP
Figuereo Johan M RHP
Fernandez, Jesus D
Fernandez, Jesus D
Hernandez, Jesus D
Hernandez, Jesus D
Hernandez, Jesus D
Fernandez, Jesus D

O HOUSTON*ASTROS OF GOLDEN S REIGNINGCHAMPS

ASTRUS MINUK	LEAGUE UVERV	IEV	ľ
Gaston, Sandro	D	0	c
Geraldo, Jorge M		RHI	Ρ
Gil, Franklin D		RHI	2
Gilbert, Drew C		0	F
GIIIIS, Brett E		KHI	D
Gomez Kenni A		NI II	F
Gonzalez, Cristian	D	I	F
Gonzalez, Edwin J.		RHI	Ρ
Gonzalez, Richi		0	F
Gordon, Colton Z		LHI	2
Guedez, Jose G		KHI	יי
Guerrero, Geremy	G	LHI	F
Guilamo, Freddy A		(Ċ
Guilfoil, Tyler H		RHI	P
Gusto, Ryan C		RHI	Ρ
Guzman, Danyuri S	š	RHI	P
Hamilton, Quincy	₹	0	F
Hansen, Austin C		KHI	ח
Hernandez Albert		VUI	F
Horrell, Michael D.	O / C	RHI	P
Hunt, Marshall R		RHI	Ρ
Hurtado, Carlos J		0	C
Jimenez, Alfredi W		RHI	2
Jorge, Roger		KHI	,
Julks, Corey C		ان	_
Kessinger Grae C		!! 	F
King, Bryan		LHI	P
Knorr, Michael		RHI	Ρ
Kouba, Rhett O		RHI	Ρ
Landeta, David M		RHI	Ρ
Lara, Wilton O		الا	F
Leon, Pedro M		0	۲
Lorun, Jackson J		اا	_
Loper lairo F		RHI	P
Lopez, Juan Pablo	P	LHI	P
Lorenzo, Dauri			F
Luciano, Waner D		ا	F
Machado, Dixon J.		الا	F
Machandy, Roilan	G	0	F
Macuare, Angel Y		KHI	D
Mancini Joseph A		RHI	P
Marcelino, Marco	4	0	F
Marquez, Pedro B .		RHI	Ρ
Marte, Julio		RHI	P
Martich, Eurys V		RHI	2
Martinez, Angelo	\	RHI	2
Martinez, Jeremy V	V	KHI	ח
Mateo Carlos A		RHI	D
Matthews 7ack I		RHI	P
McDonald, Cole C.		RHI	Ρ
McGowan, Garrett	G		F
McKenna, Alex J		0	F
Mejia, Sandy A		RHI	P
Melendez, Jaime		KHI	,
Mondoz Abol		UI	D
Mercedes Abel I		RHI	P
Mezguita, Cristofe	r E	LHI	P
Miley, Deylen A		RHI	Ρ
Molero, Jeremy A		RHI	Ρ
Molina, Leosdany.		ll	F
Montes, Carlos J		RHI	2
Morales, Christoph	ier A	0	h
Murray Jaydon A		KHI	D
Nieves Hector G (NI II	F
Nodal, Jose Y		LHI	P
Nova, Freudis			F
Nunez, Alejandro I			F
Nunez, Juan F		RHI	2
Palma, Miguel F		(_
Pena Alain A		KHI	þ
Peralta Fonel D		RHI	P
Perez, Bryan M		RHI	Р
Perez, Frank		0	F
Perez, Luis C		0	F
Perez, Michael E		RHI	0
Plumlee, Peyton R.		KHI	۲
rratt, Karniei L		U	г

Price, Collin M		C
Quintana, Roiner E	C	F
Ramirez, Johangel E	RH	IF
Ramirez, Rafael N		IF
Record, Joe B	RH	IF
Rivera, Jose A	RH	IF
Robaina, Julio C	LH	IF
Roberts, Max	LH	IF
Robledo, Jose L		
Rodriguez, Luis A	LH	IF
Rodriguez, Luis S	RH	IF
Rodriguez, Mauricio L	RH	IF
Rodriguez, Nerio C		C
Rodriguez, Raimy Rojas, Cesar S Rosario, Darwin M	RH	IF
Rojas, Cesar S	RH	IF
Rosario, Darwin M	RH	IF
Rosario, Leomar	RH	IF
Rosario, LeomarRuppenthal, Matthew G	RH	IF
Sacco, Tommy M		IF
Salazar, Cesar Salgado, Bryant O		C
Salgado, Bryant O	RH	IF
Sanchez, Anderson	C)F
Sanchez, Brayan A		C
Sanchez, Liz M	LH	IF
Sanchez, Wilmy D	RH	IF
Sanchez, Liz M	LH	IF
Sandle, Michael T	С)F
Santa, Alimber D	RH	IF
Santana, Luis M		IF
Santander, Juan V Santos, Alex Z		C
Santos, Alex Z	RH	IF
Santos, Yeriel	КH	lŀ
Schreiber, Scott Serrano, Jose M		IF
Serrano, Jose M	RH	IF
Severino, Wander	RH	IF
Silvera, Fernando	LH	IF
Solis, Jairo J	RH	IF
Sosa, Andrews ASoto, Juan R		C
Soto, Juan R	RH	IF
Sprinkle, Jonathan E	RH	IF
Stevens, Chad D		IF
Stubbs, CJ JSubero, Danny J		C
Subero, Danny J	RH	IF
Swanson, Nic R	RH	IF
Tamarez, Misael	RH	IF
Taveras, Diosmerky M Taylor, Andrew P Temple, Austin C	RH	IF
Taylor, Andrew P	RH	IF
Temple, Austin C	RH	IF
lokar, Heitor V	KH	l۲
Toro, Ricardo R		C
Torres, JojanseTrujillo, Keduar Y	RH	IF
Trujillo, Keduar Y		C
Ullóla, Miguel D	RH	IF
Urias, Manuel	RH	IF
VanWey, Logan C	RH	IF
Varela, Jose L	RH	IF
Vasquez, Euris Y	RH	IF
Vega, Luis J	RH	IF
Vega, Luis J	RH	IF
Villarroel, Jancel A		C
Villega, Elvin A	RH	IF
Wagner, Will J		IF
Wagner, Will J West, Derek J	RH	IF
Whitaker, Tyler J	C	F
Whitaker, Tyler J Whitcomb, Shay L		IF
Williams, Justin M		IF
Wrobleski, Ryan T		C

COLDEN ERA © 00 © 00 HO

.202

ASTROS MINOR LEAGUE PLAYERS

ROSS ADOLPH - OUTFIELDER

See non-roster bio

TON * ASTROS

DAWILL ALMONTE - RIGHT-HANDED PITCHER

Height: 5-9 Weight: 168 Bats: R Throws: R
Born: 10/19/2001- Puerta Plata DR Hometown: Puerta Plata DR

Recommended/Signed By: Alfedo Ulloa/Hassan Wessin

How Obtained: Signed by the Astros as a non-drafted free agent on April 9, 2022. W ERA G GS CG SHO SV IΡ ER HR HB BB SO WP AVG DSL Astros Orange (R) 0 0 0.00 0 0 0 1.1 0 0 0 0 0 3 0 .000 DSI Astros Blue (R) 2 77 0 n 390 215 0 31 0 10 38 0 14 MINOR LEAGUE TOTALS 0 2.68 13 5 0 0 2 40.1 31 14 12 2 0 10 41 7 0 .209

JOSE ANDUJAR - RIGHT-HANDED PITCHER

4

Height: 5-10 Weight: 158

Bats: R Throws: R

Born: Feb. 10, 2002 - Azua, DR **Hometown:** Azua, DR **Recommended/Signed By:** Hassan Wessin

 How Obtained: Signed by the Astros as a non-drafted free agent on Sept. 2, 2020.

 Year
 Team
 W
 L
 ERA
 G
 GS
 CG SHO
 SV
 IP
 H
 R
 ER
 HR
 HB
 BB
 SO

 2022
 FCI. Astros Orange (R)
 13
 3
 0
 2
 28.0
 20
 25
 21
 3
 1
 35
 30

CARLOS ARCILA - CATCHER

MINOR LEAGUE TOTALS

Height: 5-11 Weight: 155

Bats: R Throws: R

Born: Jan. 2, 2004 - Maracay, VZ Recommended/Signed By: José Palacios/Enrique Brito

5.98 26 10

How Obtained: Signed by the Astros as a non-drafted free agent on Jan. 15, 2021.

Year Team AVG G AB R н 2B 3B HR RBI BB SO SB CS OBP SLG SF HB 2022 DSL Astros Orange (R).229 47 131 25 30 24 36 .383 .321 0 10 4 22 12 6 MINOR LEAGUE TOTALS .212 88 236 32 50 39 33 57 14 .329 .305 0 10

58.2 45

BRYAN ARIAS - INFIELDER

Height: 6-0 Weight: 205 Bats: R Throws: R
Born: June 6, 1997 - San Antonio, TX
School: University of Texas-San Antonio
Recommended/Signed By: Ryan Leake

How Obtained: Selected by the Astros in the 28th round of the June 2019 draft.

so AB 2B RBI Year Team AVG G R н 3B HR SB OBP 2022 Corpus Christi (AA) .220 92 291 45 .340 64 17 MINOR LEAGUE TOTALS .220 181 578 74 127 26 18 85 75 183 .318 .362

Jose Arias – Outfielder

Height: 5-10 **Weight:** 170 **Born:** Nov. 3, 2004 in Sabana Grande de Palenque, DR

Bats: R Throws: R

Hometown: Sabana Grande de Palenque, DR

Recommended/Signed By: Leocadio Guevara

How Obtained: Signed by the Astros as a non-drafted free agent on Jan. 15, 2022.

Year Team AVG 3B HR RBI CS OBP G AB н BB SO SB SLG DSL Astros Orange (R).226 62 11 14 0 5 31 .304 .323 0 0 24 6 4 2 2 3 DSL Astros Blue (R) .115 33 78 9 45 10 216 .205 MINOR LEAGUE TOTALS .164 57 140 18 23 2 12 10 76 14 5 .255 .257 7

SPENCER ARRIGHETTI – RIGHT-HANDED PITCHER

Height: 6-2 **Weight:** 186 **Born:** Jan. 1, 2000 - Albuquerque, NM

Bats: R Throws: R

Hometown: Katy, TX

Recommended/Signed By: Landon Townsley
How Obtained: Selected by the Astros in the

How Obtained: Selected by the Astros in the 6th round of the 2021 First Year Player MLB draft.

Year Team W ERA G GS CG SHO SV IP Н ER HR HB BB SO WP BK AVG 2022 Asheville (A) 6 5 5.04 22 13 0 0 2 85.2 88 55 48 6 7 46 124 9 2 .259 Corpus Christi (AA) 3.43 4 13 8 9 28 181 MINOR LEAGUE TOTALS 8 19 9 120.1 .239

ANGEL AYBAR - RIGHT-HANDED PITCHER

Height: 6-3 **Weight:** 162 **Bats:** R **Throws:** R Born: April 28, 2004 Hometown: Santaigo de los Caballeros, DR

Recommended/Signed By: Raymon Sanchez/Alfredo Ulloa/Hassan Wessin

How Obtained: Signed by the Astros as a non-drafted free agent on July 21, 2022

Year Team W L ERA G GS CG SHO SV IP H R ER HR HB BB SO WP BK AVG

did not make an appearance in 2022.

LUIS BAEZ - OUTFIELDER

® HOUSTON★ASTROS **GOLDEN**

Height: 6-1 Weight: 205 Bats: R Throws: R

Born: Jan 11, 2004 - Bani, DR Hometown: Bani, DR

Recommended/Signed By: Jose Lima

How Obtained: Signed by the Astros as a non-drafted free agent on Jan. 15, 2022 AVG G AB R н 2B 3B HR RBI CS OBP SLG Year Team 2022 DSL Astros Orange (R) .305 58 203 40 62 19 43 14 56 10 351 552 MINOR LEAGUE TOTALS .305 58 203 40 62 19 2 9 43 14 56 10 .351 .552

THE HEAD THE WEIGH

RICARDO BALOGH- INFIELDER

Height: 6-3 Weight: 175 Bats: S Throws: R Born: July 9, 2002 - Santo Domingo, DR Hometown: Santo Domingo, DR Recommended/Signed By: Roman Ocumarez/Francis Mojica

How Obtained: Signed by the Astros as a non-drafted free agent on July 9, 2018. ÁVG AB R 2B 3B HŔ RBI RR OBP Year Team G н 2022 FCL Astros (R) 277 177 14 49 50 .314 .339 MINOR LEAGUE TOTALS .225 145 41 93

COLIN BARBER – OUTFIELDER

Height: 6-0 Weight: 200 Bats: L Throws: L Born: Dec. 4, 2000 - Paradise, CA Hometown: Chico, CA

Recommended/Signed By: Tim Costic School: Pleasant Valley HS How Obtained: Selected by the Astros in the fourth round of the June 2019 draft.

CS OBP Year Team AVG AB HR SB FCL Astros Blue (R) 0 0 0 0 0 0 0 0 0 .000 .000 0 .000 3 0 0 0 0 FCL Astros Orange (R) .286 2 7 0 2 0 0 0 0 0 1 0 0 .286 .286 0 0 0 0 .298 10 Asheville (A) 218 65 33 30 .408 .450 11 MINOR LEAGUE TOTALS .276 110 369 102 16 12 109 10 .392 .428

MATTHEW BAREFOOT – OUTFIELDER

Weight: 205 Bats: R Throws: L Born: Sept. 20, 1997 - Dunn, NC Hometown: Newton Grove, NC School: Midway HS Recommended/Signed By: Charles Cook

How Obtained: Selected by the Astros in the sixth round of the June 2019 draft.

AVG AB 2R 3B HR RBI BB SO SB CS OBP SLG SF HR 2022 Corpus Christi (AA) .000 0 0 0 0 0 0 0 0 0 .000 .000 0 0 0 58 113 MINOR LEAGUE TOTALS .240 125 471 24 2 20 70 34 153 5 .298 .427

SHEA BARRY - RIGHT-HANDED PITCHER

Height: 6-2 Weight: 195 Bats: R Throws: R Born: Dec. 22, 1997 - Tarzana, CA Hometown: Tarzana, CA

School: UC Santa Barbara Recommended/Signed By: Tim Costic How Obtained: Selected by the Astros in the 22nd round of the June 2019 draft.

Year Team W L ERA G GS CG SHO SV ΙP R ER HR HB BB SO WP BK AVG MINOR LEAGUE TOTALS 4 7.15 43 15 0 0 3 102.0 101 10 20 92 26 .279 113

EDINSON BATISTA - RIGHT-HANDED PITCHER

Height: 6-2 Weight: 185 Bats: R Throws: R Born: May 19, 2002 - Santiago, DR Hometown: Santiago, DR Recommended/Signed By: Roman Ocumarez/Alfredo Ulloa

How Obtained: Signed by the Astros as a non-drafted free agent on March 2, 2019.

w GS CG SHO Year Team **ERA** G SV ΙP н R ER HR HB BB SO WP BK AVG Fayetteville (A) 8 3 2.60 21 8 0 0 0 93.1 59 30 27 3 6 43 113 12 2 .177 Asheville (A) 3.14 14.1 14 180 MINOR LEAGUE TOTALS 12 5 3.67 51 10 0 3 169.0 133 75 15 204 .213

VALENTE BELLOZO – RIGHT-HANDED PITCHER

Height: 5-10 Weight: 170 Bats: R Born: Jan. 4, 2000 - Baja California, MEX Hometown: Mexicali, MEX Recommended/Signed By: Oz Ocampo/Raúl López

How Obtained: Signed by the Astros as a non-drafted free agent on July 3, 2017.

Career Highlights: 2019: Baseball America Short Season All-Star.

Year Team W ERA G GS CG SHO IP HR HB BB SO WP BK AVG FCL Astros Blue (R) 0 1 18.00 1 0 0 0 10 4 2 2 0 0 0 0 571 FCL Astros Orange (R) 0 1 6.00 4 1 0 0 0 6.0 7 1 4 0 1 1 9 9 .304 Favetteville (A) 1.73 10 0 0 0 41.2 28 10 0 43 0 .193 MINOR LEAGUE TOTALS 11 6 1.99 43 23 9 9 2 158.2 103 38 35 1 8 46 165 10 .187

LUKE BERRYHILL - CATCHER

Born: Dec. 12, 2000 - Bonao, DR

FCL Astros Blue (R)

FCL Astros Orange (R)

See non-roster bio

MINOR LEAGUE TOTALS

HOUSTON * ASTROS - COLDEN

Height: 6-3

Year Team

2022

REIMY BELTRE - RIGHT-HANDED PITCHER

Recommended/Signed By: Roman Ocumarez

Weight: 170

W

3

Bats: R Height: 6-0 Weight: 170 Throws: R Born: Oct. 17, 1999 - Salcedo, DR Hometown: Salcedo, DR Recommended/Signed By: Oz Ocampo/Roman Ocumarez How Obtained: Signed by the Astros as a non-drafted free agent on July 2, 2017.

How Obtained: Signed by the Astros as a non-drafted free agent on July 2, 2018.

ERA G GS CG SHO

2 43 10 4 0 0 1

5.14

2.30

1

Bats: R

10 0

Hometown: Bonao, DR

0

2 78.1 40 24 20

w L ERA CG SHO BK Year Team G GS SV IΡ н ER HR HB BB SO WP AVG 2022 Favetteville (A) 0 2.38 0 0 3 11.1 4 3 3 0 3 10 22 1 0 .108 Asheville (A) 3 3 6.49 29 0 0 0 3 34.2 25 26 25 2 17 34 44 14 0 .191 Corpus Christi (AA) 9.00 Λ 0 Λ 2.0 Λ 0 143 93 MINOR LEAGUE TOTALS 10 7.01 0 119.1 43 138 55 .219 0 11 109

Throws: R

37.0 21

7.0

10

10 54 101 14

11

HENRY BIBIECA - RIGHT-HANDED PITCHER

Height: 6-1 Weight: 176 Throws: R Bats: R Born: Dec. 15, 2002 - San Cristobal, DR Hometown: San Cristobal, DR Recommended/Signed By: Leocadio Guevara How Obtained: Signed by the Astros as a non-drafted free agent on Jan. 15, 2022

Year Team W ERA G GS CG SHO sv IΡ н HB BB SO WP AVG 2022 DSL Astros Blue (R) 0 4 14.09 0 0 0 7.2 11 20 12 MINOR LEAGUE TOTALS 0 4 14.09 7.2 .297

A.J. BLUBAUGH - RIGHT-HANDED PITCHER

Weight: 180 Height: 6-2 Bats: R Throws: R Born: July 4, 2000 in Mansfield, OH Hometown: Mansfield, OH School: Univeristy of Wisconsin-Milwaukee Recommended/Signed By: Drew Pearson How Obtained: Selected by the Astros in the seventh round of the 2022 First Year Player MLB draft. GS CG SHO SV FR HΒ Year Team w **ERA** G ΙP н HR RR SO WP

RK AVG 2022 FCL Astros (R) 0 0 3.18 3 2 0 0 0 5.2 3 2 0 0 3 3 4 1 0 .167 4.85 13.0 224 Favetteville (A) 0 0 0 Λ 20 Λ MINOR LEAGUE TOTALS 4.34 3 0 0 0 18.2 14 24 .209

GERARDO BOJORQUEZ - RIGHT-HANDED PITCHER

Weight: 210 Bats: R Born: Oct. 23, 1997 - Nogales, MEX Hometown: Magdalena de Kino, MEX Recommended/Signed By: Oz Ocampo/Carlos Alfonso/Raul Lopez How Obtained: Signed by the Astros as a non-drafted free agent on Dec. 18, 2015.

W ERA G GS CG SHO SV IΡ HR HB BB SO WP BK AVG FCL Astros Blue (R) 27.00 0.2 0 0 0 0 500 MINOR I FAGUE TOTALS 4.99 104.2 114 75 40 18 9 30 15 0 0 O 58 13 .273

TIM BORDEN II – INFIELDER

Height: 6-2 Weight: 200 Bats: R Throws: R Born: Sept. 1, 1999 in Jeffersonville, IN Hometown: Clarksville, IN Recommended/Signed By: Bobby St. Pierre School: Georgia Tech How Obtained: Selected by the Astros in the 16th round of the 2022 First Year Player MLB draft.

2R 3B RBI RR ORP Year Team AVG G AB R н HR SO CS SH HB 2022 FCL Astros Blue (R) .259 27 9 0 0 4 0 .432 11 7 8 3 .296 0 2 Favetteville (A) 298 15 57 10 q 28 Λ 385 632 MINOR LEAGUE TOTALS .286 26 84 19 24 2 0 6 21 11 37 .402 .524

JORDAN BREWER - OUTFIELDER

Weight: 204 Bats: R Throws: R Born: Aug. 1, 1997 - St. Joseph, MI Hometown: St. Joseph, MI

School: University of Michigan Recommended/Signed By: Scott Oberhelman

How Obtained: Selected by the Astros in the third round of the June 2019 draft.

Year Team AVG G AB R H 2B **3B** HR RBI BB SO CS OBP HB Asheville (A) .247 24 81 20 20 3 5 16 15 25 5 .398 .494 0 6 Corpus Christi (AA) .193 109 39 MINOR LEAGUE TOTALS .236 136 495 117 13 150 .337 .370

.149

1

WALKER BROCKHOUSE - RIGHT-HANDED PITCHER

Height: 6-4 Weight: 197 Bats: R Throws: R
Born: Feb. 22, 1999 - Chesterfield, MO Hometown: Mt. Vernon, III

Recommended/Signed By: Landon Townsley

® HOUSTON ★ASTROS ◀ GOLDEN

How Obtained: Signed by the Astros as a non-drafted free agent on July 17, 2021 Year Team ERA G GS CG SHO Fayetteville (A) 2 57 0 7.0 0 240 2022 0 0 0 0 6 3 2 0 1 3 4 0 Asheville (A) 0 10.50 0 0 0 6.0 304 MINOR LEAGUE TOTALS 3 5 4.04 3 0 0 69.0 .241 62

AARON BROWN - RIGHT-HANDED PITCHER

Height: 6-4 Weight: 220 Bats: R Throws: R
Born: March 19, 1999 - Nashville, TN Hometown: Mt. Juliet, TN

School: Middle Tennesse State Recommended/Signed By: Landon Townsley How Obtained: Selected by the Astros in the ninth round of the 2021 First Year Player MLB draft.

W L ERA G GS CG SHO SV ΙP Ĥ R ER HR HB BB SO WP BK 109.9 2022 Asheville (A) q 5.28 25 14 0 0 129 73 64 21 95 MINOR LEAGUE TOTALS 12 5.30 31 18 O 0 2 130.2 150 89

TY BROWN - RIGHT-HANDED PITCHER

Height: 6-4 Weight: 242 Bats: R Throws: R Born: Oct. 2, 1998 - Mansfield, OH Hometown: Mansfield, OH

School: Vanderbilt Recommended/Signed By: Landon Townsley How Obtained: Selected by the Astros in the third round of the June 2020 draft.

42

26 0

W L ERA G GS CG SHO SV HR HB SO BK AVG Year Team FCL Astros Orange (R) 556 0 0 5.40 0 0 0 12 5 2 1 0 0 0 1 0 0 FCL Astros Blue (R) n 0 0.00 n n 0 0 3.0 2 0 n n 0 1 3 2 0 200 Corpus Christi (AA) 8 6.78 17 10 0 0 65.0 77 51 49 16 28 71 289

0 2

160.1

125 120

34

85 182

181

.281

TY BUTTREY - RIGHT-HANDED PITCHER

See non-roster bio

MINOR LEAGUE TOTALS

GERALDO CABRERA - RIGHT-HANDED PITCHER

16 6.74

Height: 6-1 Weight: 176 Bats: R Throws: R

Born: Oct. 7, 2004 - El Tigre, VZ Hometown: El Tigre, VZ

Recommended/Signed By: Jose Palacios/Daniel Gamboa
How Obtained: Signed by the Astros as a non-drafted free agent on April 2, 2022.

Year Team W L ERA G GS CG SHO SV IP H R ER HR HB BB SO WP BK AVG

did not pitch in 2022

FERNANDO CALDERA - CATCHER

Height: 5-11 Weight: 170 Bats: R Throws: R

Born: Oct. 10, 2002 - Coro, VZ Hometown: Coro, VZ

Recommended/Signed By: Roman Ocumarez/Jose Palacios

How Obtained: Signed by the Astros as a non-drafted free agent on July 2, 2019.

2B RR SO CS ORP Year Team AVG G AB R 3B HR RBI SB SLG SF SH HR FCL Astros Blue (R) 4 0 0 .143 7 1 1 0 3 0 .250 .286 0 0 FCL Astros Orange (R).287 494 36 87 10 381 MINOR LEAGUE TOTALS .227 82 172 25 39 30 22 .323 .395 15 6

CARLOS CALDERON - RIGHT-HANDED PITCHER

Height: 6-0 Weight: 175 Bats: R Throws: R Born: Oct. 4, 2001 - San Cristobal, DR Hometown: San Cristobal, DR Recommended/Signed By: Roman Ocumarez/Alfredo Ulloa/Francis Mojica How Obtained: Signed by the Astros as a non-drafted free agent on July 2, 2018.

L ERA G GS CG SHO SV W IP ER HR HB 2022 Favetteville 104.2 4.13 26 14 0 0 86 57 48 9 113 10 60 MINOR LEAGUE TOTALS 11 10 4.30 54 25 0 0 1 198.2 170 113 95 14 22 115 231 .229

SAMUEL CAPELLAN - INFIELDER

 Height: 5-11
 Weight: 155
 Bats: R
 Throws: R

 Born: Jan. 5, 2005 - Santo Domingo, DR
 Hometown: Santo Domingo, DR

 Recommended/Signed By: Leocadio Guevara

How Obtained: Signed by the Astros as a non-drafted free agent on Jan. 15, 2022.

SB CS OBP SLG AVG G AB R Н 2B 3B HR RBI BB 2022 DSL Astros Orange (R) .265 29 68 11 18 0 23 .370 .353 MINOR LEAGUE TOTALS .265 29 68 11 18 3 0 11 23 2 .370 .353 1

AMILCAR CHIRINOS - RIGHT-HANDED PITCHER

Weight: 180 Bats: R Throws: R Born: June 10, 1999 - Downey, CA Hometown: South Gate, CA

Recommended/Signed By: Tim Costic

® HOUSTON ★ASTROS ◀ GOLDEN

How Obtained: Selected by the Astros in the 15th round of the 2021 First Year Player MLB draft. ERA G GS CG SHO SV IΡ н HB BB Year Team DSL Astros Orange (R) 1 44 0 0 0 311 0 12 46 0 209 MINOR LEAGUE TOTALS 3 0 1.73 18 0 0 1 41.2 26 2 15 59 0 .181

RYAN CLIFFORD - OUTFIELDER

Heiaht: 6-3 Weight: 200 Bats: L Throws: L Born: July, 20, 2003 in Raleigh, NC Hometown: Raleigh, NC

Recommended/Signed By: Andrew Johnson

How Obtained: Selected by the Astros in the 11th round of the 2022 First Year Player MLB draft. AVG ΑB 2B 3B HR RBI BB SO SB OBP G R Н CS FCL Astros Orange (R) .222 13 36 8 8 3 0 5 12 16 2 0 .440 .389 0 0 2 0 2022 10 .268 .412 390 MINOR LEAGUE TOTALS .247 113 19 5 O 2 10 22 31 .426 .390 O

JACOB COATS - RIGHT-HANDED PITCHER

Height: 6-6 Weight: 235 Bats: R Throws: R Born: June 4, 1998 - Schertz, TX Hometown: Schertz, TX

School: Houston Baptist University Recommended/Signed By: Ryan Courville How Obtained: Signed by the Astros as a non-drafted free agent on Jan. 11, 2022.

W ERA G GS CG SHO HR HB SO WP BK Team L SV IΡ ER BB AVG Fayetteville (A) 2 1.84 7 0 0 0 0 14.2 10 7 3 0 11 21 0 .185 2022 1 1 7.34 34.1 .274 Asheville (A) 0 0 0 0 37 30 28 43 0 28 MINOR LEAGUE TOTALS 2 2 5.69 0 O 49.0 47 37 31 2 39 0 .249

FRANNY COBOS - RIGHT-HANDED PITCHER

Height: 5-9 Weight: 182 Bats: R Throws: R Born: Feb. 1, 2001 - La Habana, Cuba Hometown: Dominican Republic Recommended/Signed By: Charlie Gonzalez

How Obtained: Signed by the Astros as a non-drafted free agent on Aug. 24, 2017.

CG SHO Year Team W **ERA** G GS IΡ FR HR HB RR SO WP BK AVG Fayetteville (A) 1.98 4 0 0 0 13.2 5 3 3 0 0 5 18 0 0 .109 1 7.39 Asheville (A) 2 13 0 0 0 28.0 29 25 23 5 2 19 28 1 7 .274 Corpus Christi (AA) 358 8.31 13.0 19 16 MINOR LEAGUE TOTALS 3.17 10 139.0 133 .224 111

ZACH COLE - OUTFIELDER

MINOR LEAGUE TOTALS

Height: 6-2 Weight: 190 Bats: L Throws: R Born: Aug. 4, 2000 in Ozark, MO Hometown: Ozark, MO School: Ball State Recommended/Signed By: Scott Oberhelman How Obtained: Selected by the Astros in the 10th round of the 2022 First Year Player MLB Draft. Year Team AR н 2R 3R HR RBI BB SO SB ORP AVG G SF SH HR FCL Astros Orange (R) .150 5 20 3 3 0 0 1 0 6 2 0 .150 200 0 0 0 Favetteville (A) .211 95 10 20 0 16 31 .359 .326 28 6

0

0

.304

O

3 .328

.200 WILLY COLLADO - RIGHT-HANDED PITCHER

33 115 13 23 6 0 2 12 16 37 17

Height: 6-2 Weight: 168 Bats: R Throws: R Born: March 30, 1998 - Altamira, DR Hometown: Altamira, DR Recommended/Signed By: Oz Ocampo/Roman Ocumarez/Francis Mojica How Obtained: Signed by the Astros as a non-drafted free agent on April 27, 2016.

G w ERA GS CG SHO S۷ IP ER HR HB BB SO WP BK AVG FCL Astros Blue (R) 0 0.00 0 0.1 0 .000 MINOR LEAGUE TOTALS 13 3.05 153.2 129 .226 89 0 16 64 52 10 58 181 13 0

ANDY COLON - OUTFIELDER

Height: 6-1 Weight: 176 Bats: R Throws: R Born: Jan. 5, 2004 - Bronx, NY Hometown: Santo Domingo Norte, DR Recommended/Signed By: Roman Ocumarez/Alfredo Ulloa/Leocadio Guevara

How Obtained: Signed by the Astros as a non-drafted free agent on Oct. 21, 2021

ORP Year Team AVG G AB R н 2R HR RBI RR SO SB CS SLG 2022 DSL Astros Blue (R) 142 85 10 16 .239 .190 0 MINOR LEAGUE TOTALS .127 55 142 10 18 16 85 3 .239 .190

RABEL COLON - OUTFIELDER

LUIS COLON - INFIELDER

DSL Astros Blue (R)

MINOR LEAGUE TOTALS .135

GOLDEN

Weight: 160

AVG G AB

135 19

> 19 37

TON*ASTROS

Year Team

Height: 6-0 Weight: 175 Bats: L Throws: R Born: Aug. 29, 2003 - Santiago, DR Hometown: Santiago, DR Recommended/Signed By: Raymon Sanchez/Alfredo Ulloa/Jose Torres

How Obtained: Signed by the Astros as a non-drafted free agent on May 20, 2022.

AB 2B RBI BB Year Team AVG н 3B HR DSL Astros Blue (R) 47 .280 168 32 8 18 23 53 20 4 .378 .429 6 MINOR LEAGUE TOTALS .280 53 168 32 47 18 23 53 20 .378 .429

BRETT CONINE - RIGHT-HANDED PITCHER

Weight: 218 Born: Oct. 16, 1996 in Orange, CA Hometown: Orange, CA School: Cal State Fullerton Recommended/Signed By: Ryan Leake

How Obtained: Selected by the Astros in the 11th round of the June 2018 draft.

CG SHO S۷ ER_ Year Team w ERA G GS IP R HR HR RR SO WP RK AVG Sugar Land (AAA) 6.86 29 14 0 0 106.1 142 88 81 19 12 55 87 10 0 .316 MINOR LEAGUE TOTALS 12 4.56 351.0 361 204 .261 23 50 0 0 1 178 38 138 2

DEVIN CONN - RIGHT-HANDED PITCHER

See non-roster bio

KENEDY CORONA - OUTFIELDER

Height: 5-11 Weight: 184 Bats: R Throws: R Born: March 21, 2000 - Maracaibo, VZ Hometown: Maracaibo, VZ

Recommended/Signed By: Wilson Peralta (NYM)

How Obtained: Acquired by the Astros along with LHP Blake Taylor in exchange for OF Jake Marisnick on Dec. 5, 2019...originally signed by the Mets as a non-drafted free agent on April 6, 2019.

AVG G AB R Н HR RRI ORP Year Team 2022 Fayetteville (A) .261 45 165 32 43 9 q 30 21 43 8 .346 .491 0 1 2 Asheville (A) 290 245 56 71 10 498 MINOR I FAGUE TOTALS 276 227 229 830 163 50 26 118 20 19 14 92 195 .359 .452

ENRIQUE CORONEL - RIGHT-HANDED PITCHER

Height: 6-0 Weight: 175 Bats: R Throws: R Born: Aug. 25, 2000 - Valencia, VZ Hometown: Valencia, VZ

Recommended/Signed By: Jose Palacios/Enrique Brito

How Obtained: Signed by the Astros as a non-drafted free agent on April 22, 2022.

W ERA GS CG SHO SV ΙP AVG 2022 DSL Astros Orange (R) 5.30 MINOR LEAGUE TOTALS 5.30 .264 0 18.2 19

JC CORREA – CATCHER

Height: 6-0 Weight: 200 Bats: R Throws: R Born: Sept. 15, 1998 - Ponce, PR Hometown: Ponce, PR

School: Lamar University Recommended/Signed By: Roman Ocumarez

How Obtained: Signed by the Astros as an undrafted free agent on June 19, 2020...originally drafted by the Astros in the 38th round of the June 2019 draft

Year Team RBI 105 2022 Asheville (A) .309 404 59 125 64 .446 MINOR LEAGUE TOTALS .309 206 811 136 251 121 72 95 11 11 .366 .455 11

MARTY COSTES - OUTFIELDER

See non-roster bio

ANTHONY CRUZ - RIGHT-HANDED PITCHER

Throws: R Height: 5-11 Weight: 179 Bats: R Born: Aug. 19, 2002 - Santiago, DR Hometown: Santiago, DR Recommended/Signed By: Raymon Sanchez/Alfredo Ulloa/Jose Torres How Obtained: Signed by the Astros as an undrafted free agent on June 10, 2022.

Year Team W **ERA** G GS CG SHO SV IP ER HR HB BB SO WP BK AVG 2022 DSL Astros Blue (R) 4.79 20.2 24 195 16 MINOR LEAGUE TOTALS 0 20.2 16 3 13

NARBE CRUZ - INFIELDER

® HOUSTON★ASTROS **GOLDEN**

Height: 6-3 Weight: 181 Bats: R Throws: R Born: Oct. 1, 200 - Havana, Cuba Hometown: Havana, Cuba

Recommended/Signed By: Charlie Gonzalez

How Obtained: Signed by the Astros as an undrafted free agent on Sept. 16, 2020. Year Team AVG G AB R н 2B 3B HR RBI CS OBP FCL Astros Blue (R) 97 22 9 286 309 2022 227 30 8 5 0 1 16 1 3 0 0 1 4 FCL Astros Orange (R) .322 19 59 19 0 12 365 .508 MINOR LEAGUE TOTALS .248 83 242 33 60 16 0 3 28 24 52 .333 .351 2

HECTOR CUEVAS - RIGHT-HANDED PITCHER

Weight: 223 Throws: R Born: Aug. 24, 2001 - San Cristobal, DR Hometown: San Cristobal, DR Recommended/Signed By: Roman Ocumarez/Alfredo Ulloa/ Jose Lima How Obtained: Selected by the Astros in the 31st round of the June 2018 draft.

W L ERA G GS CG SHO SV ΙP R ER HR HB BB SO WP BK 2022 DSL Astros Orange (R) 2 10.95 12 0 0 242 27 18 33 MINOR LEAGUE TOTALS 1 2 10.00 14 27.0 32 35 .267

ZACH DANIELS – OUTFIELDER

Height: 6-1 Weight: 220 Bats: R Throws: R Born: Jan. 23, 1999 - Stockbridge, GA Hometown: Stockbridge, GA

School: University of Tennessee Recommended/Signed By: Landon Townsley How Obtained: Selected by the Astros in the fourth round of the June 2020 draft.

AVG G AB R Н 2B 3B HR RBI BB SO SB CS OBP SLG SH HB Year Team Asheville (A) 95 358 76 101 15 64 48 127 MINOR LEAGUE TOTALS .255 180 671 129 171 28 2 32 112 97 256 44 11 .358 .446 12

AUSTIN DAVIS - LEFT-HANDED PITCHER

See non-roster bio

LUIS DE LA CRUZ - RIGHT-HANDED PITCHER

Height: 6-0 Weight: 182 Bats: R Throws: R Born: Aug. 4, 2002 in La Vega, DR Hometown: La Vega, DR Recommended/Signed By: Raymon Sanchez/Alfredo Ulloa/Jose Torres

How Obtained: Signed by the Astros as an Astros undrafted free agent on Sept. 5, 2022

W L ERA G GS CG SHO SV IP H ER HR HB BB SO WP BK AVG R 2023 will be his first professional season.

DARWIN DE LEON - INFIELDER

Weight: 156 Bats: R Born: Oct. 31, 2003 - Monte Plata, DR Hometown: Monte Plata, DR Recommended/Signed By: Raymon Sanchez/Alfredo Ulloa/Leocadio Guevara How Obtained: Signed by the Astros as a non-drafted free agent on June 28, 2022.

Year Team AVG G AB R Н 2B 3B HR RBI BB SB CS OBP SLG SH 2022 DSL Astros Orange (R) .274 31 95 19 26 MINOR LEAGUE TOTALS .274 31 95 19 26 2 0 5 18 13 17 .360 .453 2 3

AXELL DE PAULA - OUTFIELDER

Height: 5-10 Weight: 178 Bats: R Throws: R Born: Oct. 18, 2004 - Yamasa, DR Hometown: Yamasa, DR Recommended/Signed By: Leocadio Guevara

How Obtained: Signed by the Astros as a non-drafted free agent on Jan. 15, 2022.

BB AVG G AB R Н 2B 3B HR RBI OBP 2022 DSL Astros Orange (R) .224 55 143 0 66 .323 .357 14 12 12 MINOR LEAGUE TOTALS .224 55 143 17 32 7 0 14 12 12 .323 .357

BRAYAN DE PAULA - LEFT-HANDED PITCHER

Weight: 175 Born: June 25, 1999 - Pedro Brand, DR Hometown: Pedro Brand DR Recommended/Signed By: Albert Gonzalez/Sandy Nin/Domingo Ortega (MIA)

How Obtained: Acquired from the Marlins along with OF Adonis Giron in exchange for international slot money...originally signed by the Marlins as a non-drafted free agent on April 27, 2017. SV

ERA Year Team G GS

2022 did not appear in a game MINOR I FAGUE TOTALS 7 4.11 52 17 O 0 2 151.0 138 84 13 25 70 170 21

CG SHO

CODY DEASON - RIGHT-HANDED PITCHER

GOLDE

Height: 6-4 Weight: 224 Born: Dec. 26, 1996 - Ojai, CA

USTON * ASTROS

Throws: R

Hometown: Ojai, CA

School: University of Arizona Recommended/Signed By: Aaron Tassano How Obtained: Selected by the Astros in the fifth round of the June 2018 draft.

Career Highlights: 2019: Midwest League Pitcher of the Week, June 3-9.

Year	Team	W	L	ERA	G	GS	CG S	но	SV	IP	Н	R	ER	HR	НВ	BB	SO	WP	BK	AVG
2022	Corpus Christi (AA)	5	5	6.14	21	14	0	0	0	77.2	91	66	53	5	4	46	72	7	3	.297
MINC	OR LEAGUE TOTALS	15	12	4.42	59	39	0	0	1	213.2	199	128	105	9	18	116	237	15	4	.248

TOMMY DEJUNEAS - RIGHT-HANDED PITCHER

Weight: 210 Throws: R Born: Oct. 24, 1995 - Charlotte, NC Hometown: Charlotte, NC

Recommended/Signed By: Gary Randall (CLE) School: North Carolina State University

How Obtained: Acquired from Cleveland in exchange for RHP James Hoyt on July 6, 2018...riginally selected by the Indians in the 26th round of the June 2017 draft.

Career Highlights: 2018: Midwest League Midseason All-Star.

Year	Team	W	L	ERA	G	GS	CG S	НО	SV	IP	Н	R	ER	HR	HB	BB	SO	WP	BK	AVG
2022	Asheville (A)	0	0	3.38	2	0	0	0	0	2.2	0	1	1	0	0	5	1	2	0	.000
MINC	R LEAGUE TOTALS	9	17	4.94	122	0	0	0	6	180.1	169	130	99	17	19	127	203	43	0	.247

RICHEL DEL ROSARIO - OUTFIELDER

Weight: 191 Bats: R Throws: R Born: Feb. 27, 2004 - Santo Domingo, DR Hometown: Santo Domingo, DR

Recommended/Signed By: Roman Ocumarez/Leocadio Guevara

How Obtained: Selected by the Astros in the 20th round of the June 2018 draft

Year	Team	AVG	G	AB	R	н	2B	3B	HR	RBI	BB	SO	SB	CS	OBP	SLG	SF	SH	HB	E
2022	FCL Astros Blue (R)	.245	38	98	18	24	5	1	9	8	14	27	6	4	.385	.316	1	0	9	2
MINC	D I EAGUE TOTAL S	220	83	205	36	45	7	2	0	15	28	53	20	6	353	272	1	2	15	7

JACOB DELABIO - RIGHT-HANDED PITCHER

Weight: 205 Born: Sept. 19, 1997 - Kenosha, WI Hometown: Kenosha, WI

School: Carthage College Recommended/Signed By: Drew Pearson

поw	Obtained: Signed by	the F	45110	5 a5 a11	unun	anteu	iree a	gent	On Jul	y 17, 20	Z I										
Year	Team	W	L	ERA	G	GS	CG S	НО	SV	IP	Н	R	ER	HR	HB	BB	SO	WP	BK	AVG	_
2022	FCL Astros Blue (R)	0	0	0.00	1	1	0	0	0	1.0	0	0	0	0	0	0	1	0	0	.000	
	FCL Astros Orange (R)	0	0	0.00	1	0	0	0	0	2.0	0	0	0	0	0	0	4	0	0	.000	
	Fayetteville (A)	1	3	2.45	16	0	0	0	2	22.0	20	9	6	1	1	11	26	4	0	.241	
	Asheville (A)	0	0	0.00	5	0	0	0	2	5.1	5	0	0	0	0	4	4	0	0	.263	
MINO	DIENGHETOTALS	1	2	1 56	22	1	^	^	-	40.1	20	10	7	1	1	24	E4	0	^	205	

NOLAN DEVOS - RIGHT-HANDED PITCHER

Height: 6-0 Weight: 185 Bats: R Throws: R Born: Aug. 11, 2000 - Harrisburg, NC Hometown: Harrisburg, NC School: Davidson Recommended/Signed By: Andrew Johnson

How Obtained: Selected by the Astros in the fifth round of the 2022 First Year Player MLB draft.

Year	Team	Ŵ	L	ERA	G	GS	CG S	но	SV	IP	Ĥ	R	ER	HR	HB	BB	SO	WP	BK	AVG
2022	FCL Astros Blue (R)	0	0	3.86	2	1	0	0	0	2.1	2	1	1	0	0	3	1	0	0	.250
	Fayetteville (R)	2	0	1.50	4	1	0	0	0	12.0	7	2	2	0	1	6	21	0	0	.167
MINC	R LEAGUE TOTALS	2	0	1.88	6	2	0	0	0	14.1	9	3	3	0	1	9	22	0	0	.180

ZACH DEZENZO - INFIELDER

Height: 6-4 Weight: 220 Bats: R Throws: R Born: May 11, 2000 - Canton, OH Hometown: Canton, OH

Recommended/Signed By: Scott Oberhelman

How Obtained: Selected by the Astros in the 12th round of the 2022 First Year Player MLB draft.

Year	leam	AVG	G	AB	K/	Н_	28	3B	HK	KBI	RR	50	28	CS	ORL	SLG	>r	SH	HR		
2022	Fayetteville (A)	.255	27	102	13	26	3	0	4	15	12	37	4	0	.342	.402	1	0	2	2	
MINC	OR LEAGUE TOTALS	.255	27	102	13	26	3	0	4	15	12	37	4	0	.342	.402	1	0	2	2	

VICTOR DIAZ - CATCHER

Height: 5-10	Weight: 175	Bats: R	Throws:
Born: Nov. 25, 200	01- Azua, DR	Hometown: A	Izua, DR
Recommended/S	Signed By:		

How Obtained: Acquired by the Astros as a minor league free agent on July 5, 2022.

Ieai	realli	AVG	u	AD	n	- 0	20	30	- nn	nDI	DD	30	30	-	ODF	JLU	<u> </u>	311	пр	
2022	DSL Astros Blue (R)	.000	1	2	1	0	0	0	0	0	1	1	0	0	.333	.000	0	0	0	0
	DSL Astros Orange (F	3).277	34	83	15	23	4	0	3	13	12	18	6	1	.368	.434	0	0	0	5
MINO	R LEAGUE TOTALS	.287	100	328	58	94	21	3	6	50	32	68	12	6	.351	.424	5	0	3	12

KEVIN DICKEY - LEFT-HANDED PITCHER

Height: 6-4 Weight: 194 Bats: S Throws: L
Born: March 31, 1998 - Brookston, TX Hometown: Brookston, TX

School: Seminole State College Recommended/Signed By: Jim Stevenson How Obtained: Selected by the Astros in the 27th round of the June 2019 draft.

L ERA G GS CG SHO SV HR HB Year Team FCL Astros Orange (R) 0.00 0 1 0 2022 0 0 0 0 1 0 0 n 0 0 1 0 0 333 FCL Astros Blue (R) 0.00 0 3.0 .100 MINOR LEAGUE TOTALS 2.35 01 30.2 20 2 21 .185 14

JUSTIN DIRDEN - OUTFIELDER

See non-roster bio

® HOUSTON ★ASTROS ◀ GOLDEN

TREY DOMBROSKI – LEFT-HANDED PITCHER

Height: 6-5 Weight: 235 Born: March 13, 2001 - Manasquan, NJ Bats: R Throws: L Hometown: Manasquan, NJ

Born: March 13, 2001 - Manasquan, NJ School: Monmouth

Recommended/Signed By: Steve Payne

How Obtained: Selected by Year Team

How Obtained: Selected by the Astros in the fourth round of the 2022 First Year Player MLB Draft.

R

ER HR HB BB

W L ERA G GS CG SHO SV IP H did not make an appearance in 2022.

LUIS ENCARNACION - INFIELDER

Height: 5-8 **Weight:** 170 **Born:** Sept. 25, 2002 - Santo Domingo, DR

Bats: R Throws: R Hometown: Santo Domingo, DR

Recommended/Signed By: Roman Ocumarez/Leocadio Guevara **How Obtained:** Signed by the Astros as a non-drafted free agent on July 2, 2019.

AVG G AB н CS OBP SLG 2022 FCL Astros Orange (R) 264 40 140 14 19 342 436 MINOR LEAGUE TOTALS .294 95 309 55 91 20 2 54 33 41 16 4 .374 .430

YAMAL ENCARNACION - INFIELDER

Height: 5-8 **Weight:** 150 **Born:** Sept. 8, 2003 - Villa Mella, DR

Bats: S Throws: R Hometown: Villa Mella, DR

Recommended/Signed By: Roman Ocumarez/Alfredo Ulloa/Leocadio Guevara

How Obtained: Signed by the Astros as a non-drafted free agent on Jan. 15, 2021.

AVG G AB Н 2B HR RBI BB 2022 FCL Astros Blue (R) .273 176 21 48 9 .363 .352 52 13 32 9 MINOR LEAGUE TOTALS .262 108 328 52 86 15 2 30 45 60 21 13 358 .351 24

JIMMY ENDERSBY - RIGHT-HANDED PITCHER

See non-roster bio

CARLOS ESPINOSA - RIGHT-HANDED PITCHER

Height: 6-2Weight: 188Bats: RThrows:Born: Aug. 8, 2001 - Najasa, CubaHometown: Najasa, Cuba

Recommended/Signed By: Charlie Gonzalez

How Obtained: Signed by the Astros as an undrafted free agent on Jan. 15, 2022.

Year Team W ERA G GS CG SHO SV IΡ HR HB BB SO WP BK AVG 2022 FCL Astros Orange (R) 2.60 20 10 28 MINOR LEAGUE TOTALS 1 2 2.60 11 4 0 0 2 27.2 20 0 10 28 .200 3

ROLANDO ESPINOSA - INFIELDER

Height: 6-0 Weight: 177 Born: Jan. 5, 2001 - Ciego de Avila, Cuba Recommended/Signed By: Charlie Gonzalez Bats: R Throws: R

Hometown: Ciego de Avila, Cuba

How Obtained: Signed by the Astros as a non-drafted free agent on Aug. 21, 2017.

Year Team AVG G AB R Н HR RBI BB SO SB CS OBP SLG SH HB FCL Astros Orange (R) 2022 243 45 140 31 34 3 1 6 32 29 50 32 5 377 407 3 0 3 Fayetteville (A) .143 8 21 1 3 1 0 0 0 2 10 4 1 .280 190 0 0 1 0 Corpus Christi (AA) .000 3 4 0 0 0 0 0 0 0 2 0 0 .000 .000 0 0 0 0 Sugar Land (AAA) .056 .150 .056 MINOR LEAGUE TOTALS .183 101 317 32 58 13 24 19 .273 .268 6

Daniel Familia – Outfielder

Height: 6-0 Weight: 203 Bats: R Throws: R
Born: Sept. 5, 2002 - Boca Chica, DR Hometown: Boca Chica, DR

Recommended/Signed By: Charles Cook/Roman Ocumarez/ Hassan Wessin How Obtained: Signed by the Astros as a non-drafted free agent on June 18, 2021

Year Team AVG G AB R H 2B 3B HR RBI BB SB CS OBP SH HB 2022 DSL Astros Blue (R) .000 0 0 0 0 .200 .000 0 MINOR LEAGUE TOTALS .310

JEUUU I E	RNANDE	T = INF	SHT IFIT	nFD			弱			ENT T			ON×		205 Y		MI	PS	
Height: 6-0		Veight:		JER	TIII -	Bats	• D	aEN !	Т	hrows:	D T	TIPE	H.T.	HAT	U	4117	engg U	SEE UT	WII.
Born: Aug.		-						n: Mara			RE								
Recommer	ded/Signe	d By: Ro	oman	Ocuma				199											
How Obtai	1ed: Signed							-	-	-		so	CD	~	ADD 1	cie i	re c	., пр	_
Year Team 2022 DSL A	stros Blue (R)	AVG) .139	G 58	151	<u>R</u> 22		2B	3B 1	HR 1	R RBI 1 13	31	SO 45	13			SLG : .205	<u>SF S</u>	0 3	
MINOR LEAG			107	259	34			1	1		46	72	21			232		0 6	_
		-141				~	_												
<u>Johan Fi</u>	<u>Guereo</u>	<u>- Righ</u>	<u>Т-Н</u>	ANDE	<u>.D PI</u>	<u> </u>	<u>:R</u>												
Height: 6-0		Weight:				Bats		_		hrows:									
Born: June Recommer					2r07//					obal, DF Vessin	₹								
Recommer How Obtai											021								
Year Team		W	L	ERA	G			10 S	V	IP	Н	R		HR F	IB BB	so			AVG
2022 FCL A			0	0.00	1	0	0		1	1.0	0	0	0	0	0 0				.000
FCL A	tros Orange	e(R) 2	3 6	8.24 5.97	12 25	2 	0			31.2 69.1	40 73	34 61	29 46	7 9	3 18 6 43	22 54		1 1	.305 .267
MINUK LEA	UE IUIALS	*	0	5.57	25	9	U	U	1	69.1	/3	01	46	y	6 43	34	15	'	.207
JOSE FLE	IDV _ DI	GHT_H	ΔΝΓ	IFN PI	TCH	FD													
Heiaht: 6-0		Veight: 1		LUII	Tom	Bats:	• D		т	hrows:	D								
Born: Marc		_						n: La Ve			n								
Recommer	ded/Signe	ed By: Ro	oman			Alfredo	o Ulloa	a / Jose	Torre	es									
How Obtai		,	Astro										-D		םם כי		WD.	DI/	41/
Year Team 2022 DSL A	stros Orange	- (R) 2		1.42	<u>G</u> 10	GS 4	CG SH		0	IP 38.0	<u>H</u> 27	<u>K</u> 8	<u>EK</u>	<u>НК г</u> 1	1 4	50 60	<u>WP</u>	BK 1	.193
MINOR LEAG			Ō	1.42	10	4	Ö			38.0	27	8	6	1	1 4	60	3	1	.193
5004	- 5101			- DIT		_													
IAN FOGO	<u>0 - Righ</u>	IT-HAP	1DFI	<u>) PIIL</u>	<u> </u>	<u> </u>													
Height: 6-1		Weight: 2				Bats				hrows:	R								
Born: June								n: Hilto			^ ndrai	Johr	ccon						
School: Ler How Obtai				ıs as an	undra					ed By: A		N JUIII	ISOH						
Year Team		W	L	ERA	G		CG SH		V	IP	. н	R	ER	HR F	IB BB	so	WP	ВК	AVG
2022 FCL A			3	1.98	19	0	0		6	27.1	17	11	6	0	1 25				.175
Fayet MINOR LEAG	eville (A)	<u>0</u>	<u>0</u>	3.60 1.83	4 29	0	0	0	1 9	5.0 39.1	3 23	3 15	1 8	0	1 11 1 40	14 65		0	.167 .165
WIINON LLAN	OF IOINES	-	,	1.05	25	·	U	U	9	37.1	25	15	U	U	1 70	05	٠.	U	.105
KASEY F	IRD - RIC	GHT-H	AND	ED PI	TCH	ER													
Height: 6-6		Veight: 2				Bats	: L		T'	hrows:	R								
Born: Jan. 1	0, 1998 - Lo	ogan, UT				Hom	netowr	n: Bella	a Vista	a, AR									
School: Kar										ed By: J		evenso	n						
How Obtai <u>Year Team</u>	ied: Signed	d by the . W	Astro	os as an ERA	undra G		free ag CG SH		July V	20, 202 IP	21 H	R	ER	HR F	ІВ ВВ	so	WP	вк	AVG
2022 Fayet	eville (A)	2	2	5.73	22	0	0 0		2	33.0	30	22	21	<u>нк г</u> 4	6 19				.236
Ashev	ille (A)	2	1_	3.24	5	0	0	0	1	8.1	7	4	3	0	0 7	10	3	0	.241
MINOR LEAG	UETOTALS	5	5	5.09	40	0	0	0	4	58.1	52	36	33	6	8 35	75	15	0	.237
DAV CAIT	ייבים חו	OUT I	ı a kir	חבח ה	יוחדי	יבח													
RAY GAIT				JEU P	HUH														
Height: 6-4		Weight: 2				Bats		Con		hrows:	R								
								n: Copp nded/S		ıx ed By: J	lim Ste	evenso	n						
Born: Marc			,	s as a r	non-dr														
Born: Marc School: Da		W	L	ERA	G	GS	CG SH	10 S	V	IP	Н	R		HR F	IB BB	SO	WP	BK	AVG
Born: Marc School: Da How Obtai Year Team		(0)								2.0				0	0 0	3	0	0	.250
Born: Marc School: Da How Obtai Year Team 2022 FCL A	stros Orange		(1	6.75	13	2	0	0	0	4.0	3	3 23	3 18	1 5	1 1			0	.214
Born: Marc School: Da How Obtai Year Team 2022 FCL A FCL A	stros Orange stros Blue (R)) 1	2	2 02	15	0			3	41.1 61.0	38 56	23 33	18 27	5 7	1 21 4 28	52 75			.236 .239
Born: Marc School: Da How Obtai Year Team 2022 FCL A FCL A Ashev	stros Orange stros Blue (R) ille (A)	1 0	2	3.92 3.98	27	11	.,	0		01.0				•	-			-	
Born: Marc School: Da How Obtai Year Team 2022 FCL A FCL A Ashev MINOR LEAG	stros Orange stros Blue (R) ille (A) iUE TOTALS	0 3	3	3.98	27														
Born: Marc School: Da How Obtai Year Team 2022 FCL A FCL A Ashev MINOR LEAG	stros Orange stros Blue (R) ille (A) iUE TOTALS	0 3	3	3.98	27														
Born: Marc School: Da How Obtai Year Team 2022 FCL A FCL A Ashev	stros Orange stros Blue (R) ille (A) SUETOTALS	0 3	3	3.98	27					A		1							
Born: Marc School: Da How Obtai Year Team 2022 FCL A Ashev MINOR LEAG BRYAN G	stros Orange stros Blue (R) iille (A) SUETOTALS ARCIA – ster bio	n I I I I I I I I I I I I I I I I I I I	2 3 -HAI	3.98 NDED	PITO	CHER				A	- 140	1							
Born: Marc School: Da How Obtai Year Team 2022 FCL A Ashev MINOR LEAG BRYAN G	stros Orange stros Blue (R) iille (A) SUETOTALS ARCIA – ster bio	n I I I I I I I I I I I I I I I I I I I	2 3 -HAI	3.98 NDED	PITO	CHER					C	1							
Born: Marc School: Da How Obtai Year Team 2022 FCL A FCL A Ashev MINOR LEAC BRYAN G	stros Orange stros Blue (R) ille (A) SUE TOTALS ARCIA – ster bio	n I I I I I I I I I I I I I I I I I I I	2 3 -HAI	3.98 NDED	PITO	CHER			TI	hrows:	R								
Born: Marc School: Da How Obtai Year Team 2022 FCL A Ashev MINOR LEAG BRYAN G See non-ro ELVIS GA Height: 6-0 Born: Sept.	stros Orange stros Blue (R) ille (A) IUE TOTALS ARCIA – ster bio RCIA – R V 24, 2002 - C	RIGHT-I Weight: 1	2 3 -HAI HANI 165 Ia, VZ	3.98 NDED DED P	PITCH	HER Bats:	: R	n: Cauc			R								
Born: Marc School: Da How Obtai Year Team 2022 FCL A FCL A Ashen MINOR LEAC BRYAN G See non-ro ELVIS GA Height: 6-0 Born: Sept. Recommer	stros Orange stros Blue (R) ille (A) SUE TOTALS ARCIA – ster bio RCIA – R V 24, 2002 - C ded/Signe	1 0 3 RIGHT-	2 3 -HAI HANI 165 Ia, VZ	3.98 NDED DED P	PITCH	HER Bats: Hom	: R netowr		cagua	a, VZ									
Born: Marc School: Da How Obtai Year Team 2022 FCL A School: Ashe MINOR LEAG BRYAN G See non-ro ELVIS GA Height: 6-0 Born: Sept. Recommer How Obtai	stros Orange stros Blue (R) ille (A) SUE TOTALS ARCIA – ster bio RCIA – R 24, 2002 – C ded/Signed	RIGHT-H Weight: Caucagued By: Rod	2 3 -HAI HANI 165 Ia, VZ Dman Astro	NDED P Ocuma os as a n	PITCH arez/Jonon-dr	HER Bats: Hom lose Pa	: R netowr alacios free ag	gent or	cagua n July	a, VZ y 2, 201	9.		EQ	UD L	in RR	so	WD	DΙζ	AVG
Born: Marc School: Da How Obtai Year Team 2022 FCL A FCL A Ashen MINOR LEAC BRYAN G See non-ro ELVIS GA Height: 6-0 Born: Sept. Recommer	stros Orange stros Blue (R) ille (A) SUE TOTALS ARCIA – ster bio RCIA – R v 24, 2002 - C ded/Signe ned: Signed	RIGHT-H Weight: Caucagued By: Rod d by the	2 3 -HAI HANI 165 Ia, VZ Dman Astro	3.98 NDED DED P	PITCH arez/Jonon-dr	HER Bats: Hom lose Pa	: R netowr alacios free ag	gent or	cagua n July	a, VZ		R 16	ER 12	<u>HR F</u>	IB BB 0 10		WP 0	BK 2	<u>AVG</u> .232

JOHN GARCIA - CATCHER

® HOUSTON ★ASTROS ◀ GOLDEN

Height: 6-0 Weight: 190 Bats: R Throws: R Born: Sept. 25, 2000 - Santiago, DR Hometown: Santiago, DR

School: Grambling State University Recommended/Signed By: Landon Townsley

How Obtained: Selected in the 19th round of the 2022 First Year Player MLB Draft. Year Team AVG G AB R н 2B 3B HR RBI CS OBP SLG FCL Astros Blue (R) 0 0 185 000 2022 000 8 22 0 0 0 3 0 1 0 0 2 Fayetteville (A) .174 23 0 0 .269 .304 MINOR LEAGUE TOTALS .235 106 371 59 87 12 4 5 107 .303 .329 48 33 15

RONNY GARCIA - RIGHT-HANDED PITCHER

Weight: 170 Throws: R Born: Dec. 2, 1999 - Samana, DR Hometown: Samana, DR Recommended/Signed By: Oz Ocampo/Roman Ocumarez/David Brito How Obtained: Signed by the Astros as a non-drafted free agent on July 2, 2016.

W ERA G GS CG SHO SV ΙP FR HR HB RR SO WP BK AVG L 2022 FCL Astros Blue (R) 4 3.29 10 6 0 0 0 38.1 39 18 14 2 12 52 5 0 .262 Fayetteville (A) 0 0.49 10 0 56.2 47 19 64 223 0 0 15 21 MINOR LEAGUE TOTALS 6 13 3.47 92 7 O 0 12 150.1 135 84 58 4 13 80 158 30 3 .241

SANDRO GASTON - CATCHER

Weight: 216 Height: 6-3 Bats: R Throws: R Born: Dec. 16, 2002 - Santo Domingo Este, DR Hometown: Jovellanos, Cuba Recommended/Signed By: Charlie Gonzalez

How Obtained: Signed by the Astros as a non-drafted free agent on Nov. 3, 2021

OBP Year Team AVG G AB R н 2R 3B HR RBI BB HB 2022 DSL Astros Blue (R) .319 141 12 37 22 41 .420 .688 0 4 10 MINOR LEAGUE TOTALS .319 47 141 31 45 14 12 37 22 .420 10

JORGE GERALDO – RIGHT-HANDED PITCHER

Height: 6-6 Weight: 197 Bats: R Throws: R

Born: Dec. 7, 2001 - Azua, DR Hometown: Azua, DR Recommended/Signed By: Roman Ocumarez/Leocadio Guevara

How Obtained: Signed by the Astros as a non-drafted free agent on July 22, 2021

G GS CG SHO SV ER HR HB BB SO WP BK ERA IΡ

did not make an appearance in 2022

FRANKLIN GIL - RIGHT-HANDED PITCHER

Weight: 155 Height: 5-11 Bats: R Throws: R Born: Jan. 6, 2003 - Barcelona, VZ Hometown: Barcelona, VZ

Recommended/Signed By: Jose Palacios/Daniel Gomboa

How Obtained: Signed by the Astros as a non-drafted free agent on May 23, 2022.

Year Team W **ERA** G GS CG SHO SV IP SO WP RK AVG 14.1 2022 DSL Astros Blue (R) 1.88 12 0 0 18 .264 MINOR LEAGUE TOTALS 1.88 12 0 14.1 14 .264

DREW GILBERT - OUTFIELDER

Height: 5-9 Weight: 185 Throws: | Bats: | Born: Sept. 27, 2000 - St. Paul, MIN Hometown: St. Paul, MIN

School: University of Tennessee Recommended/Signed By: Freddy Perez How Obtained: Selected by the Astros in the first round of the 2022 First Year Player MLB Draft.

SO Year Team AB н 2B 3B HR RBI BB SB OBP AVG G R CS HB Ε 2022 FCL Astros Orange (R) .455 0 4 3 0 .600 .818 0 0 4 11 5 5 3 2 0 Fayetteville (A) .238 21 381 MINOR LEAGUE TOTALS .313 10 32 10 1 0 2 6 2 .405 .531 0

BRETT GILLIS - RIGHT-HANDED PITCHER

Height: 6-2 Weight: 215 Born: Sept. 29, 1999 - Everett, WA Hometown: Everett, WA School: Portland Recommended/Signed By: Tim Costic

How Obtained: Selected by the Astros in the ninth round of the 2022 First Year Player MLB Draft.

W **ERA** G GS CG SHO SV IP н R ER HR HB BB SO WP BK AVG Year Team 2022 FCL Astros Blue (R) 0 0 3.38 0 0 0 2.2 2 2 0 0 .200 2.2 .000 Fayetteville (A) 0 0.00 0 0 0 0 0 0 MINOR LEAGUE TOTALS 1.69 1 0 5.1

CESAR GOMEZ - RIGHT-HANDED PITCHER

Height: 6-3 Weight: 195 Born: July 9, 1998 - Ontario, Canada

GOLDEN

TON*ASTROS

Throws: R Hometown: Ontario, Canada

School: University of Texas-Arlington Recommended/Signed By: Jim Stevenson How Obtained: Signed by the Astros as an undrafted free agent on June 19, 2020. Year Team w ERA G GS CG SHO SV

BB Asheville (A) 77 O 76 263 2022 7 4 4 56 21 11 0 0 2 79 43 39 11 2 22 8 1 Corpus Christi (AA) 0 2 5.82 5 0 0 21.2 26 19 14 6 19 0 286 MINOR LEAGUE TOTALS 5.29 27 0 218 109 11 5 10 14 0 4 185.1 132 59 171

KENNI GOMEZ – OUTFIELDER

Weight: 185 Height: 5-11 Bats: Throws: R Born: May 14, 2005 - Bayamo, Cuba Hometown: Bayamo, Cuba Recommended/Signed By: Charlie Gonzalez How Obtained: Signed by the Astros as an undrafted free agent on Jan. 15, 2022.

ÁVG 2B 3B HR RBI BB SO SB CS ORP Year Team G AB R н 2022 FCL Astros Orange (R) .455 11 5 5 0 3 2 3 0 .600 .818 0 0 1 0 4 4 Fayetteville (A) 238 n 273 381 0 0 MINOR LEAGUE TOTALS .313 10 32 9 10 1 0 2 2 .405 .531 O

CRISTIAN GONZALEZ - INFIELDER

Height: 6-4 Weight: 210 Bats: R Throws: R Born: Oct. 22, 2001 - Azua, DR Hometown: Azua. DR

Recommended/Signed By: Roman Ocumarez/Alfredo Ulloa/Jose Lima How Obtained: Signed by the Astros as a non-drafted free agent on July 2, 2018.

AB RBI Year Team AVG G R н 2B 3B HR RR OBP HB 2022 Asheville .227 409 93 18 10 48 29 127 .283 .350 0 15 MINOR LEAGUE TOTALS .231 180 210 780 112 30 15 234 .293 .340

EDWIN GONZALEZ – RIGHT-HANDED PITCHER

Weight: 153 Height: 6-2 Bats: R Throws: R

Born: July 19, 2004 - San Francisco de Macoris, DR Hometown: San Francisco de Macoris, DR

Recommended/Signed By: Hassan Wessin

How Obtained: Signed by the Astros as a non-drafted free agent on Jan. 15, 2022.

Year Team W ERA G GS CG SHO sv IP HR НВ BB SO WP BK AVG 2022 DSL Astros Blue (R) 0 5.40 0 Ω 112 13 0 12 MINOR LEAGUE TOTALS 11.2 .271 0 O

RICHI GONZALEZ – OUTFIELDER

Height: 6-2 Weight: 185 Bats: R Throws: R Born: Dec. 29, 2002 - Santo Domingo Este, DR Hometown: Santo Domingo Este, DR Recommended/Signed By: Roman Ocumarez

How Obtained: Signed by the Astros as a non-drafted free agent on July 2, 2019.

AVG Н 3B CS OBP G AB SLG SF 2022 FCL Astros Orange (R) .250 50 136 24 34 47 .346 0 18 .344 MINOR LEAGUE TOTALS .206 92 267 41 55 11 0 5 30 31 115 .306 .303

COLTON GORDON - LEFT-HANDED PITCHER

Weight: 225 Throws: L Born: Dec. 20, 1998 - St. Petersburg, FL Hometown: Bradenton, FL

School: University of Central Florida Recommended/Signed By: Charlie Gonzalez How Obtained: Selected by the Astros in the eighth round of the 2021 First Year Player MLB Draft.

Year Team W **ERA** G GS CG SHO SV IP Н ER HR HB BK AVG 2022 FCL Astros Blue (R) 0 0.00 4 0 0 0 7.0 3 0 0 0 11 0 0 .120 ٥ Λ Λ Λ Λ 4.50 2 Λ 6.0 6 3 3 1 Λ 11 0 .261 FCL Astros Orange (R) 1 0 5 0 20.1 5 5 0 27 0 Fayetteville (A) 0 2.21 3 0 0 13 1 3 0 .183 188 Asheville (A) 2.66 20 1 13 6 6 MINOR LEAGUE TOTALS 2.35 11 n 0 53.2 35 15 14 .182

JOSE GUEDEZ - RIGHT-HANDED PITCHER

Height: 6-0 Weight: 169 Bats: R Throws: R Born: Sept. 27, 2001 - Valencia, VZ Hometown: Valencia, VZ

Recommended/Signed By: Jose Palacios/Enrique Brito

How Obtained: Signed by the Astros as an undrafted free agent on June 19, 2020.

W ERA G GS CG SHO SV IP ER HR HB RR SO WP BK AVG 0.69 DSL Astros Orange (R) 0 0 26.0 15 0 8 36 .165 MINOR LEAGUE TOTALS 0 0.69 2 26.0

GEREMY GUERRERO - LEFT-HANDED PITCHER

Weight: 225 Bats: Throws: I Born: Oct. 29, 1997 - Peoria, IL Hometown: Peoria, IL

Recommended/Signed By: Matt Hogan

HOUSTON * ASTROS - COLUEN

How Obtained: Signed by the Astros as an undrafted free agent on May 19, 2022

w L ERA G GS CG SHO SV ER HR HB BB SO WP BK

2023 will be first professional season.

Luis Guerrero – Outfielder

Height: 5-11 Weight: 195 Bats: R Throws: R

Born: Nov. 9, 1998 - Bronx, NY Hometown: Bronx, NY

Recommended/Signed By: Charlie Gonzalez School: Miami Dade CC How Obtained: Selected by the Astros in the eighth round of the June 2019 draft.

Year Team AVG G AB R н 2B 3B HR RBI BB SB CS OBP SLG SH HB SO 223 65 242 46 54 29 27 100 14 .304 .368 0 Asheville (A) 6 4 3 0 Corpus Christi (AA) .080 20 50 0 31 .254 .140 0 0 MINOR LEAGUE TOTALS .215 181 600 103 129 18 5 13 63 22 222 .320 .327 12

FREDDY GUILAMO - CATCHER

Height: 5-11 Weight: 160 Bats: R Born: Dec. 10, 2000 - La Romana, DR Hometown: La Romana, DR

Recommended/Signed By: Roman Ocumarez

How Obtained: Signed by the Astros as a non-drafted free agent on Sept. 13, 2018.

AVG 2B RR CS ORP Year Team G AR н 3R HR RRI SO SLG SF HR FCL Astros Orange (R) .211 9 19 3 4 0 0 2 8 .348 .368 0 0 .186 Favetteville (A) .120 183 84 .230 MINOR LEAGUE TOTALS .178 132 360 46 64 14 12 43 51 140 5 .285 .322 4 26

TYLER GUILFOIL - RIGHT-HANDED PITCHER

Height: 6-4 Weight: 215 Throws: R Born: Jan. 19, 2000 - Lexington, KY Hometown: Lexington, KY

Recommended/Signed By: Scott Oberhelman School: Kentucky

How Obtained: Selected by the Astros in the eighth round of the 2022 First Year Player MLB Draft.

ERA CG SHO S۷ IΡ Year Team GS FCL Astros Orange (R) 0 0.00 0 0 0 0 2.0 0 0 0 0 0 0 4 0 0 .000 FCL Astros Blue (R) 1 0 2.45 2 0 0 0 0 3.2 1 1 1 1 0 2 6 0 0 .083 0.00 11.2 Favetteville (A) 0 0 0 0 .108 MINOR LEAGUE TOTALS 0.52 17.1 .091

RYAN GUSTO - RIGHT-HANDED PITCHER

Weight: 213 Bats: R Throws: R Born: March 11, 1999 - Charlotte, NC Hometown: Charlotte NC

School: Florida Southwestern State JC Recommended/Signed By: Charlie Gonzalez

How Obtained: Selected by the Astros in the 11th round of the June 2019 draft.

Year Team CG SHO W **ERA** G GS SV IΡ HR HB BB SO WP BK AVG 2.63 Favetteville (A) 2 0 4 0 0 0 24.0 15 9 2 8 24 1 0 .169 6.55 9 66.0 72 Asheville (A) 4 18 0 0 73 48 48 28 0 .275 MINOR LEAGUE TOTALS 4.99 16 104.2 .233

DANYURI GUZMAN - RIGHT-HANDED PITCHER

Height: 6-0 Weight: 154 Bats: R Throws: R Born: Feb. 11, 2003 - Montecristi, DR Hometown: Montecristi, DR Recommended/Signed By: Roman Ocumarez/Alfredo Ulloa

How Obtained: Signed by the Astros as a non-drafted free agent on July 2, 2019. IP

G GS CG SHO SV ERA R ER HR HB BB SO WP BK AVG Year Team did not make an appearance in 2022

MINOR LEAGUE TOTALS 0.00 1.0 .250

QUINCY HAMILTON - OUTFIELDER

Height: 5-10 Weight: 190 Bats: Throws: L Born: June 12, 1998 - Centerville, OH Hometown: Centerville, OH College: Wright State University

Recommended/Signed By: Scott Oberhelman How Obtained: Selected by the Astros in the fifth round of the 2021 First Year Player MLB Draft.

Year Team AVG AB R Н 2R 3R HR RRI BB SO OBP SH HB G Favetteville (A) 2022 291 36 134 22 39 8 0 6 19 20 27 8 0 400 485 1 0 5 Asheville (A) .321 49 187 44 60 15 7 30 37 39 .442 .524 3 0 6 1 12 2 Corpus Christi (AA) 206 126 26 19 19 320 341 MINOR LEAGUE TOTALS .276 152 155 33 19 88 94 128 36 .390 440

AUSTIN HANSEN - RIGHT-HANDED PITCHER

See non-roster bio

KOBE KATO - INFIELDER

® HOUSTON★ASTROS **GOLDEN**

Height: 6-1 Weight: 170 Bats: L Throws: R

Born: March 19, 1999 - Honolulu, HI Hometown: Aiea, HI

School: University of Arizona Recommended/Signed By: Kyle Connell How Obtained: Selected by the Astros in the 13th round of the June 2021 draft.

Year Team AVG G AB R H 2B 3B HR RBI BB SO SB CS OBP SLG SF SH HB E

THE WEIGH

 did not make an appearance in 2022.

 MINOR LEAGUE TOTALS .242
 31
 91
 15
 22
 3
 0
 2
 14
 24
 16
 3
 3
 .405
 .341
 0
 0
 1

GRAE KESSINGER - INFIELDER

See non-roster bio

BRYAN KING - LEFT-HANDED PITCHER

Height: 6-1Weight: 184Bats: RThrows:Born: Nov. 5, 1996 - Littleton, COHometown: Littleton, CO

School: McNeese State Recommended/Signed By: Trey Forkerway (CHC)

How Obtained: Selected in the minor league phase of the 2022 Rule 5 Draft.

Year Team W ERA G GS CG SHO SV IΡ ER HR HB BB SO WP BK AVG Myrtle Beach (A) 0 0 0.00 0 0 0 0 8.0 0 0 0 0 1 0 .172 2 5 1 Tennessee (AA) Λ 141 268 MINOR LEAGUE TOTALS 3.10 90.0 80 51 10 .244

MICHAEL KNORR - RIGHT-HANDED PITCHER

Height: 6-5Weight: 245Bats: RThrows: RBorn: May 12, 2000 - Princeton, NJHometown: Princeton, NJ

School: Coastal Carolina Recommended/Signed By: Andrew Johnson

How Obtained: Selected by the Astros in the third on the 2022 First Year Player MLB Draft.

Year Team W L ERA G GS CG SHO SV IP H R ER HR HB BB SO WP BK AVG did not make an appearance in 2022.

RHETT KOUBA - RIGHT-HANDED PITCHER

Height: 6-0 Weight: 180 Bats: R Throws: R
Born: Sept. 3, 1999 - Woodward, OK Hometown: El Reno, OK

School: Dallas Baptist University Recommended/Signed By: Jim Stevenson

How Obtained: Selected by the Astros in the 12th round of the 2021 First Year Player MLB Draft.

Year Team W L ERA G GS CG SHO SV IP H R ER

SO WP HR HB BB BK AVG 2022 Fayetteville (A) .200 0 2 40 4 3 0 0 0 150 11 4 4 1 0 5 20 1 0 1 4.53 55.2 Asheville (A) 0 0 0 38 22 65 .250 MINOR LEAGUE TOTALS 6 3 3.74 24 13 0 0 89.0 37 2 29 105 13 .241 0 83 47 11 0

DAVID LANDETA - RIGHT-HANDED PITCHER

 Height: 6-2
 Weight: 244
 Bats: R
 Throws:

 Born: March 28, 2003 - Santiago, DR
 Hometown: Santiago, DR

Recommended/Signed By: Raymon Sanchez/Alfredo Ullola/Jose Torres

How Obtained: Signed by the Astros as a non-drafted free agent on June 4, 2022.

W L ERA G GS CG SHO SV IΡ ER HR HB BB SO WP BK AVG 2022 DSL Astros Orange (R) 6.64 10 0 0 20.1 16 15 26 .298 MINOR LEAGUE TOTALS 20.1 2 6.64 10 0 0 15 26 .298 1 25 16

WILTON LARA - INFIELDER

Height: 5-11 Weight: 175 Bats: R Throws: R
Born: Jan. 21, 2004 - Bani, DR Hometown: Bani, DR

Recommended/Signed By: Roman Ocumarez/Alfredo Ulloa/Jose Lima

How Obtained: Signed by the Astros as a non-drafted free agent on Nov. 3, 2021

AVG Year Team G AB R Н 2B 3B HR RBI BB SO SB CS OBP SLG SF SH HB 2022 DSL Astros Orange (R).227 50 132 30 0 14 11 36 14 .311 .348 0 0 MINOR LEAGUE TOTALS .227 23 .311 .348 50 132 30 7 0 14 36 3 11 14 0

PEDRO LEON - OUTFIELDER

Height: 5-10Weight: 186Bats: RThrows: RBorn: May 28, 1998 - Havana, CubaHometown: Santo Domingo, DR

Recommended/Signed By: Charlie Gonzalez

How Obtained: Signed by the Astros as a non-drafted free agent on Jan. 15, 2021

Year Team AVG G AB н 2R HR RBI RR SO SB CS ORP SLG 2022 Sugar Land (AAA) .228 413 94 145 .365 .431 19 11 MINOR LEAGUE TOTALS .225 187 668 150 36 26 99 110 237 56 28 .355 .407 26 111

JACK	KSON LOFTIN -		GHT ELDEI	2				7.1												
Heig Born	The same and the s	Veight: oring, T	195 X	AST	ROS		etown	: Sprin	g, TX	ows: I		evenso	on	HE H	END	ינייני	THE	MEI	SHT	
	Obtained: Selected														000					_
	Team FCL Astros Blue (R)	.250	G	16	<u>R_</u> 1	<u>H</u> 4	2B 0	3B 0	HR 0	RBI 2		SO	SB 1	<u>cs</u> 0	.333	.250	SF 0	<u>эн</u> 0	<u>HB</u>	1
	Fayetteville (A)	.179	23	78	9	14	3	1	2	9	9	26	6	1	.297	.321	0	0	4	0
	R LEAGUE TOTALS / LOPERFIDO –		27 FIELDI	94 ER	10	18	3	1	2	11	10	31	7	1	.303	.309	0	0	5	1
Heig Born	ht: 6-4 W : May 11, 1999 - Ph	Veight: hiladelp	195				etown	: Hadd	lonfiel											
	ge: Duke Universi Obtained: Selecte		ne Astr	os in th	e seve			nded/S of the 2						ft.						
Year	Team	AVG	G	AB	R	Н	2B	3B	HR	RBI	BB	SO	SB	CS	OBP	SLG	SF	SH	НВ	E
2022	Fayetteville (A) Asheville (A)	.304 .354	82 26	296 96	51 19	90 34	17 8	3 1	9	45 24	40 13	76 25	30 2	9	.399 .434	.473 .552	3	0	9	7
	R LEAGUE TOTALS	.286	127	461	80	132	29	4	14	75	61	132	33	11	.387	.458	7	0	19	9
	<u> O LOPEZ – RIG</u>			D PII	CHE															
	ht: 5-11 W : Nov. 21, 2000	Veight:	220			Bats:		: Cuma		r ows: I a. VZ	Κ.									
	mmended/Signe					Ocum	arez/D	avid B	rito											
	Obtained: Signed Team	d by the W		as a no			free ag CG SH(,	2, 2017 IP	7. H	R	ER	HR	нв в	3B S	o w	/P B	К А	VG
				2.07				ke an ar					-"				- 11			
MINO	R LEAGUE TOTALS	6	8	3.02	36	16	0	0 (0 119	9.1	93	58	40	5	9 4	45 13	30 1	14	2 .2	209
IIIAI	N PABLO LOPE	7 – 11	FT-H	IANDI	EN PI	TCH	FR													
		Veight:		.,		Bats:			Thr	ows:										
	: Feb. 17, 1999 - Si	naloa, I	MEX					: Sinal	oa, ME	X										
	mmended/Signe		ız Ocan	npo/To	m Sha	afer/Ra	aul Lop	oez												
		1 by the	Actros	2020	on dr	ofted f	fron aa		July 3	2016										
	Obtained: Signed Team	d by the W		as a no	on-dra G		free ag CG SH	ent on		2, 2016 IP	Б. Н	R	ER	HR	нв в	BB S	0 W	/P B	K A	VG
<u>Year</u> 2022	Team Asheville (A)		1 L	ERA 10.61	G 12	GS 5	CG SHO	ent on O S \	0 2	IP 8.0	H 48	38	33	1	2 :	20 2	29	7	1 .:	372
<u>Year</u> 2022	Team		1 L	ERA	G	GS	CG SHO	ent on O S \	<i>_</i>	IP 8.0	Н			HR 1 20		20 2	29	7	1 .:	
Year 2022 MINO	Asheville (A) PR LEAGUE TOTALS	1 14	1 12	ERA 10.61	G 12	GS 5	CG SHO	ent on O S \	0 2	IP 8.0	H 48	38	33	1	2 :	20 2	29	7	1 .:	372
Year 2022 MINO	Team Asheville (A) R LEAGUE TOTALS RI LORENZO -	14 INFIE	L 12 LDER	ERA 10.61	G 12	GS 5	0 0	ent on O S \	0 2 4 214	IP 8.0	H 48 244	38	33	1	2 :	20 2	29	7	1 .:	372
Year 2022 MINO DAU Heigh Born	Team Asheville (A) R LEAGUE TOTALS RI LORENZO - ht: 5-9 W: Oct. 29, 2002 - Ha	1 14 INFIE Veight:	1 12 LDER 186 yor del	ERA 10.61 5.70 Rey, DF	69 R	5 30 Bats:	CG SHO	o sylvania de la composition della composition d	7 0 2 4 214 Thr Mayo	8.0 4.2 ows: I	H 48 244	38 166	33	1	2 :	20 2	29	7	1 .:	372
Year 2022 MINO DAU Heigh Born Reco	Team Asheville (A) R LEAGUE TOTALS RI LORENZO - ht: 5-9 W : Oct. 29, 2002 - Hammended/Signe	W 14 INFIE Veight: ato May d By: R	L 12 LDER 186 yor del oman (ERA 10.61 5.70 Rey, DF Ocuma	6 12 69	5 30 Bats: Home	O O S etown	o SV 0 0 0 4 1: Hato Leocad	0 2 4 214 Thr Mayo	8.0 4.2 rows: I	H 48 244 R key, DI	38 166	33	1	2 :	20 2	29	7	1 .:	372
Year 2022 MINO DAU Heigh Born Reco How	Team Asheville (A) R LEAGUE TOTALS RI LORENZO - ht: 5-9 W: Oct. 29, 2002 - Ha	W 14 INFIE Veight: ato May d By: R	L 12 LDER 186 yor del oman (ERA 10.61 5.70 Rey, DF Ocuma	6 12 69	5 30 Bats: Home	O O S etown	o SV 0 0 0 4 1: Hato Leocad	0 2 4 214 Thr Mayo	8.0 4.2 rows: I	H 48 244 R key, DI	38 166	33	1	2 :	20 2	29	7	1 .:	372
Year 2022 MINO DAU Heigh Born Reco How Year	Team Asheville (A) R LEAGUE TOTALS RI LORENZO – ht: 5-9 Cot. 29, 2002 - Hammended/Signeo Obtained: Signed Team FCL Astros Orange (i	W 1 14 INFIE Veight: ato May d By: R d by the AVG R) .429	L 12 12 186 yor del oman (2 Astros G 5	Rey, DF Ocuma s as a no AB 14	G 12 69 R rez/Al on-dra R 6	Bats: Home fredo afted f	S etown Ulloa/I free ag 2B	ent on O SY O (O O 4 E: Hato (Leocac gent on 3B	Thr Mayo dio Gu	r del Rievara 2, 2019 RBI	H 48 244 Rey, DI 9. BB	38 166	33 136 SB 0	1 20 CS 0	2 7 11 10 OBP	20 2 01 20 SLG .643	29 SF 0	7 28 SH 0	1 3 .2 HB 0	372 2 79 <u>E</u> 1
Pear 2022 MINO DAU Heigi Born Reco How Year 2022	Team Asheville (A) REAGUETOTALS RI LORENZO – ht: 5-9 W: Oct. 29, 2002 - He mmended/Signed Obtained: Signed Team	W 1 14 INFIE Veight: ato May d By: R d by the AVG R) .429 .250	L 12 12 186 yor del oman (Rey, DF Ocuma as as a no	G 12 69 R rez/Al on-dra	GS 5 30 Bats: Home fredo	S etown Ulloa/l free ag 2B	O SNO (100 A) Hato Leocac pent on 3B	Thr Mayo dio Gu	8.0 4.2 rows: I r del R evara 2, 2019 RBI	H 48 244 R Rey, DI	38 166	33 136 SB	1 20 CS	2 7 11 10 OBP .556 .350	20 2 01 20 SLG	29 D3 2	7 28 SH	1 3 .2	372 2 79
Pear 2022 MINO DAU Heigi Born Reco How Year 2022	Team Asheville (A) RIEAGUETOTALS RI LORENZO — ht: 5-9 W: Oct. 29, 2002 – Hi mmended/Signeo Obtained: Signeo Team FCL Astros Orange (I FCL Astros Blue (R)	W 1 14 INFIE Veight: ato May d By: R d by the AVG R) .429 .250	L 12 12 186 Yor del oman (e Astros G 5 34	Rey, Df Ocuma s as a no AB 14 100	12 69 R rez/Al on-dra R 6 14	Bats: Homelifredo afted f 6 25	S etown Ulloa/I free ag 2B 1 4	ent on O SY O (O (Leocac ent on 3B 1	Thr Mayo dio Gu July 2 HR 0	rows: If r del R evara 2, 2019 RBI 3 12	H 48 244 Rey, DI 9. BB 4 17	38 166 R SO 1 21	33 136 SB 0 0	1 20 CS 0 4	2 7 11 10 OBP	20 2 01 20 SLG .643 .320	29 SF 0 3	7 28 SH 0 0	1 3 .2 HB 0	372 279 E 1 12
Year 2022 MINO DAU Heigl Born Reco How Year 2022 MINO	Team Asheville (A) RIEAGUETOTALS RI LORENZO — ht: 5-9 W: Oct. 29, 2002 – Hi mmended/Signeo Obtained: Signeo Team FCL Astros Orange (I FCL Astros Blue (R)	Weight: ato May d By: R d by the AVG R) .429 .250	L 1 12 186 yor del oman (e Astros G 5 34 80	Rey, DF Ocuma s as a no AB 14 100 255	12 69 R rez/Al on-dra R 6 14	Bats: Homelifredo afted f 6 25	S etown Ulloa/I free ag 2B 1 4	ent on O SY O (O (Leocac ent on 3B 1	Thr Mayo dio Gu July 2 HR 0	rows: If r del R evara 2, 2019 RBI 3 12	H 48 244 Rey, DI 9. BB 4 17	38 166 R SO 1 21	33 136 SB 0 0	1 20 CS 0 4	2 7 11 10 OBP .556 .350	20 2 01 20 SLG .643 .320	29 SF 0 3	7 28 SH 0 0	1 3 .2 HB 0	372 279 E 1 12
Year 2022 MINO Heigh Born Reco How Year 2022 MINO	Team Asheville (A) RI LORENZO — ht: 5-9 Cot. 29, 2002 - Ha mmended/Signer Obtained: Signed Team FCL Astros Orange (I FCL Astros Blue (R) RI LEAGUE TOTALS WER LUCIANO ht: 6-1 W	W 11 14 INFIE Veight: ato May d By: R d by the AVG R) .429 .250 .259 - INFI	L 12 186 yor del oman (Astros G 5 34 80 ELDE	Rey, DF Ocuma as as a no AB 14 100 255	12 69 R rez/Al on-dra R 6 14	65 30 Bats: Homelfredo afted f 4 6 25 66	S etown Ulloa/I free ag 2B 1 4 11	ent on O SV 0 0 0 0 0 0 0 0 0 0 0 0 0 0 0 0 0 0	Thr Mayo dio Gu July 2 HR 0 1	rows: I r del R evara 2, 2019 RBI 3 12 27	H 48 244 Rey, DI 3. BB 4 17 35	38 166 R SO 1 21	33 136 SB 0 0	1 20 CS 0 4	2 7 11 10 OBP .556 .350	20 2 01 20 SLG .643 .320	29 SF 0 3	7 28 SH 0 0	1 3 .2 HB 0	372 279 E 1 12
Year 2022 MINO DAU Heigh Born Reco How Year 2022 MINO WAI Heigh Born	Team Asheville (A) RIEAGUETOTALS RI LORENZO — ht: 5-9 M: Oct. 29, 2002 - Hi mmended/Signeo Obtained: Signeo Team FCL Astros Orange (I FCL Astros Blue (R) RIEAGUETOTALS NER LUCIANO ht: 6-1 M: Jan. 13, 2005 - Sa	Weight: ato May d By: R by the AVG R) .429 .250 .259 - INFI	L 1 1 1 1 1 1 1 1 1 1 1 1 1 1 1 1 1 1 1	Rey, DF Ocuma as as a no AB 14 100 255	12 69 R rez/Al on-dra R 6 14	65 30 Bats: Homelfredo afted f 4 6 25 66	S etown Ulloa/I free ag 2B 1 4 11	ent on O SY O (O (Leocac ent on 3B 1	Thr Mayo dio Gu July 2 HR 0 1	rows: I r del R evara 2, 2019 RBI 3 12 27	H 48 244 Rey, DI 3. BB 4 17 35	38 166 R SO 1 21	33 136 SB 0 0	1 20 CS 0 4	2 7 11 10 OBP .556 .350	20 2 01 20 SLG .643 .320	29 SF 0 3	7 28 SH 0 0	1 3 .2 HB 0	372 279 E 1 12
Year 2022 MINO DAU Heigl Born Reco How Year 2022 MINO WAI Heigl Born Reco	Team Asheville (A) RI LORENZO — ht: 5-9 Cot. 29, 2002 - Ha mmended/Signer Obtained: Signed Team FCL Astros Orange (I FCL Astros Blue (R) RI LEAGUE TOTALS WER LUCIANO ht: 6-1 W	Weight: ato May d By: R d by the AVG .250 .259 - INFI Weight: anto Do d By: H	L 12 186 yor del oman (e Astros G 5 34 80 ELDE 170 mingo, lassan (Rey, DF Ocuma s as a no AB 14 100 255 R . DR Wessin	G 12 69 R rez/Al 00n-dra R 6 14 35	GS 5 30 Bats: Homefredo afted f H 6 25 66 Bats: Homefredo	S etown Ulloa/l free ag 2B 1 4 11 R etown	i: Hato Cleocac gent on 3B 1 0 1	Thr Mayo dio Gu July 2 HR 0 1 2 Thr 2 Dom	P 8.0	H 48 244 R Reey, DI 0. BB 4 17 35	38 166 R SO 1 21	33 136 SB 0 0	1 20 CS 0 4	2 7 11 10 OBP .556 .350	20 2 01 20 SLG .643 .320	29 SF 0 3	7 28 SH 0 0	1 3 .2 HB 0	372 279 E 1 12
Year 2022 MINO DAU Heigl Born Reco How Year 2022 MINO WAI Heigl Born Reco How Year	Team Asheville (A) RI LORENZO — ht: 5-9 W: Oct. 29, 2002 - Hi mmended/Signeo Obtained: Signeo Team FCL Astros Blue (R) RI LEAGUE TOTALS NER LUCIANO ht: 6-1 U: Jan. 13, 2005 - Sa mmended/Signeo Obtained: Signeo Team	Weight: ato May d By: R d by the AVG R) .429 .250 .259 - INFI Weight: ato May d By: RI d by the AVG	L 1 12 12 186 yor del oman (2 Astros G 5 34 80 ELDE 170 assan (2 Astros G 6 Astros G 7 A	Rey, DFOCUMAGE as a new AB 14 100 255 R Wessin as a new AB Wessin as a new AB AB AB AB AB	G 12 69 Rrez/Al on-dra R 6 14 35	65 5 30 Bats: Home 6 25 66 Bats: Home	CG SHC 0 0 S S etown Ulloa/i free ag 2B 1 4 11 R R etown	is Hato Cleocac ent on 1 1 1 1 1 1 1 1 1 1 1 1 1	Thr Mayo dio Gu July 2 HR 0 1 2 Dom Dom July 1 July 2 HR 1 HR	IP 8.0 44.2 19 19 19 19 19 19 1	H 48 2244 R Reley, DI 17 35 R DR	38 166 R SO 1 21 57	33 136 SB 0 0 5	1 20 CS 0 4 5	OBP OBP	20 2 01 20 SLG .643 .320	SF 0 3 3 3	7 28 SH 0 0	1 .: 3 .2 <u>HB</u> 0 0	372 279 E 1 12
Year 2022 MINO DAU Heigl Born Reco How Year 2022 MINO WAI Heigl Born Reco How Year 2022	Team Asheville (A) RI LAGUE TOTALS RI LORENZO — ht: 5-9 th: 5-9 Coct. 29, 2002 - Hz mmended/Signer Obtained: Signed Team FCL Astros Blue (R) RI LEAGUE TOTALS NER LUCIANO ht: 6-1 Li Jan. 13, 2005 - Sa mmended/Signer Obtained: Signed Team DSL Astros Orange (I)	W 1 14 INFIE Veight: ato May d By: R 1 by the AVG 2.250 - INFI Veight: into Do d By: H 1 by the AVG (R) .229	L 1 12 186 (or del oman 0 5 3 4 80 ELDE 170 mingo, la Asstros G G 5 5 6 5 6 5 6	Rey, DF Ocuma as as a na 14 100 255 R , DR Wessin as as a na as a na AB 170	G 12 69 R rez/Al Onn-dra R 35	S S S S S S S S S S	CG SHC 0 0 0 S S eetown Ulloa/free ag 2B 1 4 11 R eetown gree ag 2B 11	i: Hato O S O O C Leocac ent on 3B 1 0 1	Thr Mayo dio Gu July 2 HR 0 1 2 Dom Dom July 1 Jan. 1 HR 6	IP 8.0 44.2 19 19 19 19 19 19 1	H 48 2244 R Reley, DI 17 35 R DR 22. BB 34	38 166 R SO 1 21 57	33 136 SB 0 0 5 5	1 20 CS 0 4 5	OBP OBP .383	SLG 643 .320 .333	29 29 29 29 3 3 3 3	7 28 SH 0 0	1 .: 3 .2 <u>HB</u> 0 0	372 279 E 1 12
Year 2022 MINO DAU Heigl Born Reco How Year 2022 MINO WAI Heigl Born Reco How Year 2022	RILORENZO – ht: 5-9 clot:	W 1 14 14 14 14 14 15 14 14 15 14 15 16 16 16 16 16 16 16 16 16 16 16 16 16	L 12 186 yor del oman G 5 34 80 ELDE 170 mingo, assan V Astross G 5 5 34 80	Rey, DF Occuma as a na na 100 255 R DR Wessin as a na (AB 170 170 170 170 170 170 170 170 170 170	G 12 69 Rrez/Al on-dra R 6 14 35	65 5 30 Bats: Home 6 25 66 Bats: Home	CG SHC 0 0 S S etown Ulloa/i free ag 2B 1 4 11 R R etown	is Hato Cleocac ent on 1 1 1 1 1 1 1 1 1 1 1 1 1	Thr Mayo dio Gu July 2 HR 0 1 2 Dom Dom July 1 July 2 HR 1 HR	IP 8.0 44.2 19 19 19 19 19 19 1	H 48 2244 R Reley, DI 17 35 R DR	38 166 R SO 1 21 57	33 136 SB 0 0 5	1 20 CS 0 4 5	OBP OBP	SLG 643 .320 .333	SF 0 3 3 3	7 288 SH 0 0 0	1 .: 3 .2 <u>HB</u> 0 0	E 1 12 21 E 5
Year 2022 MINO DAU Heigl Born Reco How Year 2022 MINO WAI Heigl Born Reco How Year 2022	Team Asheville (A) RI LAGUE TOTALS RI LORENZO — ht: 5-9 th: 5-9 Coct. 29, 2002 - Hz mmended/Signer Obtained: Signed Team FCL Astros Blue (R) RI LEAGUE TOTALS NER LUCIANO ht: 6-1 Li Jan. 13, 2005 - Sa mmended/Signer Obtained: Signed Team DSL Astros Orange (I)	W 1 14 14 14 14 14 15 14 14 15 14 15 16 16 16 16 16 16 16 16 16 16 16 16 16	L 12 186 yor del oman G 5 34 80 ELDE 170 mingo, assan V Astross G 5 5 34 80	Rey, DF Occuma as a na na 100 255 R DR Wessin as a na (AB 170 170 170 170 170 170 170 170 170 170	G 12 69 R rez/Al Onn-dra R 35	S S S S S S S S S S	CG SHC 0 0 0 S S eetown Ulloa/free ag 2B 1 4 11 R eetown gree ag 2B 11	i: Hato O S O O C Leocac ent on 3B 1 0 1	Thr Mayo dio Gu July 2 HR 0 1 2 Dom Dom July 1 Jan. 1 HR 6	IP 8.0 44.2 19 19 19 19 19 19 1	H 48 2244 R Reley, DI 17 35 R DR 22. BB 34	38 166 R SO 1 21 57	33 136 SB 0 0 5 5	1 20 CS 0 4 5	OBP OBP .383	SLG 643 .320 .333	29 29 29 29 3 3 3 3	7 288 SH 0 0 0	1 .: 3 .2 <u>HB</u> 0 0	E 1 12 21 E 5
Year 2022 MINO DAU Heigl Born Recoo How Year 2022 MINO WAI Heigl Born Recoo WAI Heigl Born Recoo Year 2022 MINO	RILORENZO – ht: 5-9 clot:	W 1 14 14 14 14 14 15 14 14 15 14 15 16 16 16 16 16 16 16 16 16 16 16 16 16	L 12 186 yor del oman G 5 34 80 ELDE 170 mingo, assan V Astross G 5 5 34 80	Rey, DF Occuma as a na na 100 255 R DR Wessin as a na (AB 170 170 170 170 170 170 170 170 170 170	G 12 69 R rez/Al Onn-dra R 35	S S S S S S S S S S	CG SHC 0 0 0 S S eetown Ulloa/free ag 2B 1 4 11 R eetown gree ag 2B 11	i: Hato O S O O C Leocac ent on 3B 1 0 1	Thr Mayo dio Gu July 2 HR 0 1 2 Dom Dom July 1 Jan. 1 HR 6	IP 8.0 44.2 19 19 19 19 19 19 1	H 48 2244 R Reley, DI 17 35 R DR 22. BB 34	38 166 R SO 1 21 57	33 136 SB 0 0 5 5	1 20 CS 0 4 5	OBP OBP .383	SLG 643 .320 .333	29 29 29 29 3 3 3 3	7 288 SH 0 0 0	1 .: 3 .2 <u>HB</u> 0 0	E 1 12 21 E 5
Year 2022 MINO DAU Heigl Born Reco How Year 2022 MINO WAI Heigl Born Reco How Year 2022 MINO See n	Team Asheville (A) RI LORENZO — htt: 5-9 K: Oct. 29, 2002 - Ha mmended/Signer Obtained: Signed Team FCL Astros Orange (I FCL Astros Blue (R) RI LEAGUE TOTALS NER LUCIANO htt: 6-1 K: Jan. 13, 2005 - 5a mmended/Signer Obtained: Signed Team DSL Astros Orange (I RI LEAGUE TOTALS NER LUCIANO htt: 6-1 M: Jan. 13, 2005 - 5a mmended/Signer Obtained: Signed Team DSL Astros Orange (I RI LEAGUE TOTALS	W 1 14 14 14 14 14 14 14 14 14 14 14 14 1	L 12 186 yor del oman (6 5 34 80 ELDE 170 mingo, assan V. e Astross G 5 5 6 5 5 34 80 ELDE 5 170 170 170 170 170 170 170 170 170 170	Rey, DF Ocuma as AB 14 100 255 R DR Nessin AB 170 170 PR	G 12 69 Rrez/Al on-dra R 6 14 35	S S S S S S S S S S	CG SHC 0 0 0 S S eetown Ulloa/free ag 2B 1 4 11 R eetown gree ag 2B 11	i: Hato O S O O C Leocac ent on 3B 1 0 1	Thr Mayo dio Gu July 2 HR 0 1 2 Dom Dom July 1 Jan. 1 HR 6	IP 8.0 44.2 19 19 19 19 19 19 1	H 48 2244 R Reley, DI 17 35 R DR 22. BB 34	38 166 R SO 1 21 57	33 136 SB 0 0 5 5	1 20 CS 0 4 5	OBP OBP .383	SLG 643 .320 .333	29 29 29 29 3 3 3 3	7 288 SH 0 0 0	1 .: 3 .2 <u>HB</u> 0 0	E 1 12 21 E 5
Year 2022 MINO DAU Heigl Born Reco How Year 2022 MINO WAI Heigl Born Reco How Year 2022 MINO DIXC See n	Team Asheville (A) RI LORENZO — ht: 5-9 ht: 5-9 will continue the signed of the signed	William I I I I I I I I I I I I I I I I I I I	L 12 IDER 186 oor del oman (1 e Astrose 6 5 34 80 ELDEI 170 mingo, lassan (1 6 56 56 56 ELDE	Rey, DF Ocuma as AB 14 100 255 R DR Nessin AB 170 170 PR	G 12 69 Rrez/Al on-dra R 6 14 35	65 5 30 Bats: Hom- fredo 25 66 Bats: Hom- afted f H H 39 39	S S etown Ulloa/free ag 2B 11 11	i: Hato O S O O C Leocac ent on 3B 1 0 1	Thr Mayo dio Gu July 2 HR 0 1 2 Dom	www.ip. www	H 48 244 R Reey, DI D. BB 4 17 35 DR 22. BB 34 34	38 166 R SO 1 21 57	33 136 SB 0 0 5 5	1 20 CS 0 4 5	OBP OBP .383	SLG 643 .320 .333	29 29 29 29 3 3 3 3	7 288 SH 0 0 0	1 .: 3 .2 <u>HB</u> 0 0	E 1 12 21 E 5
Year 2022 MINO DAU Heigl Born Reco WAI Heigl Born Reco How Year 2022 MINO DIXC See n	Team Asheville (A) RI LORENZO — ht: 5-9 K: Oct. 29, 2002 - Ha mmended/Signer Obtained: Signer Team FCL Astros Orange (I FCL Astros Blue (R) RI LEAGUE TOTALS NER LUCIANO ht: 6-1 Li Jan. 13, 2005 - Sa mmended/Signer Obtained: Signer Obtained: Si	W 14 14 14 14 15 15 16 16 16 16 16 16	L 1 12 12 186 186 187 186 187 187 187 187 187 187 187 187 187 187	Rey, Df Ocuma as a na n	G 12 69 Rrez/Al on-dra R 6 14 35	S S S S S S S S S S	S S etown Ulloa// Ulloa// R R etown free ag 2B 11 11 11 11 R	i: Hato Si O Si II: Hato Cleocac Leocac II: Santc III: Santc III: Santc	Thr Mayo dio Gu July 2 HR 0 1 2 Dom Jan. 1 HR 6 6 6	P 8.0 8.0 1.0	H 48 2244 R Reley, DI 20. BB 4 17 35 R DR 22. BB 34 34	38 166 R SO 1 21 57	33 136 SB 0 0 5 5	1 20 CS 0 4 5	OBP OBP .383	SLG 643 .320 .333	29 29 29 29 3 3 3 3	7 288 SH 0 0 0	1 .: 3 .2 <u>HB</u> 0 0	E 1 12 21 E 5
Year 2022 MINO DAU Heigil Born Recoo How Year 2022 MINO WAI Heigil Born Recoo How Year 2022 MINO DIXC See n ROLL Heigil Born Recoo	Team Asheville (A) RI LORENZO — ht: 5-9 ht: 5-9 ht: 5-9 MENEMENT OF A STEAM O	WinField In	L 12 12 186 oman (a Astroso G G 5 34 80 ELDE 170 assan (a Astroso G G 5 56 56 ELDE	Rey, DF Ocuma as as an in 14 100 255 R , DR Wessin as as a nor AB 170 170 R Cuba Gonzala	G 12 69 Rrez/Al on-dra R 6 14 35	Bats: Hommafted file H 39 39 Bats: Home	S S eetown Ulloa/loan R R eetown R R R eetown	i: Hato O SI i: Hato I-Leocace lent on 1 0 1: Santo gent on 3B 2 2	Thr Mayo dio Gu July 2 HR 0 1 2 Thr 6 6 6	IP 8.0 8.0 4.2 1.0	H 48 2244 R Reley, DI 35 BB 4 17 35 DR 22. BB 34 34	38 166 R SO 1 21 57	33 136 SB 0 0 5 5	1 20 CS 0 4 5	OBP OBP .383	SLG 643 .320 .333	29 29 29 29 3 3 3 3	7 288 SH 0 0 0	1 .: 3 .2 <u>HB</u> 0 0	E 1 12 21 E 5
Year 2022 MINO DAU Heigi Born Reco How Year 2022 MINO DIXC See r. ROLL Heigi Born Reco How How How How How How How How How Ho	Team Asheville (A) RI LORENZO — htt: 5-9 K: Oct. 29, 2002 - Hammended/Signer Obtained: Signed Team FCL Astros Orange (I FCL Astros Blue (R) RI LEAGUE TOTALS NER LUCIANO htt: 6-1 Signed Signer Obtained: Signed Team DSL Astros Orange (I RI LEAGUE TOTALS NER LUCIANO htt: 6-1 Signed Team DSL Astros Orange (I RI LEAGUE TOTALS NER LUCIANO Obtained: Signed Team DSL Astros Orange (I RI LEAGUE TOTALS NACHADO Ion-roster bio AN MACHANI htt: 6-0 Signed	W 14 14 14 14 14 15 15 16 16 16 16 16 16	L 12 12 186 186 6 Astros G 5 34 80 ELDE 170 mingo, A Astros G 5 56 56 56 170 A Astros G A Astros	Rey, DF Ocuma as as an	G 12 69 R rez/Al 00n-dra 6 14 35	Bats: Homeles Bats:	S Setown Ulloa/ifree ag 2B 4 11 11 R R etown 111 R R R R R Etown 111 R R R Etown 111 R R R R R R Etown 111 R R R R R R R R R R R R R R R R R	i: Hato Si O Si II: Hato Cleocac II: Santo II: Santo II: Survey II: Nuev II: Nuev III: Nuev III: Nuev III: Nuev IIII IIII IIII IIII IIII IIII IIII IIII IIII IIII IIII IIII IIII IIII IIII IIII IIII IIII IIII IIII IIII IIII IIII IIII IIII IIII IIII IIII IIII IIII IIII IIII	Thr Mayoo July 2 HR 0 1 2 Thr D Dom 1 Jan. 1 HR 6 6	IP 8.0 8.0 8.1 8.1 8.2 8.2 8.2 8.2 8.3 8.3 8.3 8.3 8.3 8.3 8.3 8.3 8.3 8.3	H 48 2244 R R 2244 35 BB 4 17 35 BB 4 17 35 BB 4 17 35 BB 4 17 35 BB 4 17 35 BB 4 34 34 34 34 34 34 34 34 34 34 34 34 3	38 166 8 50 1 21 57	33 136 SB 0 0 5 5	CS 0 4 5 5	OBP 383 383	SLG .643 .320 .333	SF 0 3 3 3 SF 1 1	SH 0 0 0 SH 0 0	HB 0 0 0 0 P 9 9	E 1 12 21 5 5 5
Year 2022 MINO DAU Heigil Bornn Recoo How Year 2022 MINO WAI Heigil Born Recoo How Year 2022 MINO DIXC See r	Team Asheville (A) RI LAGUE TOTALS RI LORENZO — ht: 5-9 ht: 5-9 Coct. 29, 2002 - Hz mmended/Signer Obtained: Signed Team FCL Astros Blue (R) RI LEAGUE TOTALS NER LUCIANO ht: 6-1 Lyan. 13, 2005 - Sa mmended/Signer Obtained: Signed Team DSL Astros Orange (IR LEAGUE TOTALS DN MACHADO hon-roster bio AN MACHADO ht: 6-0 Lyan Lague Lag	W 1 1 1 1 1 1 1 1 1 1 1 1 1 1 1 1 1 1 1	L 11 186 186 Ornal (186 S 4 Astroso 5 34 80 ELDE 170 G G G G G G S S S G G G G G G S S G	Rey, Df Occuma as as an Indiana	G 12 69 R Rrez/Al on-dra 8 6 14 35 32 32	S S S S S S S S S S	S setown Ulloa// Ulloa// 11 R etown R 2B 11 11 R Retown R 2B 2B 11 11	i: Hato Leocaco 1 ti: Hato Leocaco 1 ti: Santo 2 ti: Nueve	Thr Thr D Dom 1 Jan. 1 HR 6 6 Thr S Gero	IP 8.0 8.0 8.0 8.0 8.0 8.0 8.0 8.0 8.0 8.0	H 48 244 R R R R R R R R R R R R R R R R R R	38 166 R SO 1 21 57	33 136 SB 0 0 5 SB 9 9	CS 0 4 5 5	OBP .556 .350 .345	SLG .424 .424	SF 1 1 SF	7 288 SH 0 0 0	1 .: 3 .2 <u>HB</u> 0 0	E 1 12 21 E 5 5
Year 2022 MINO DAU Heigil Bornn Recoo How Year 2022 MINO WAI Heigil Born Recoo How Year 2022 MINO DIXC See r	Team Asheville (A) RI LORENZO — htt: 5-9 K: Oct. 29, 2002 - Hammended/Signer Obtained: Signed Team FCL Astros Orange (I FCL Astros Blue (R) RI LEAGUE TOTALS NER LUCIANO htt: 6-1 Signed Signer Obtained: Signed Team DSL Astros Orange (I RI LEAGUE TOTALS NER LUCIANO htt: 6-1 Signed Team DSL Astros Orange (I RI LEAGUE TOTALS NER LUCIANO Obtained: Signed Team DSL Astros Orange (I RI LEAGUE TOTALS NACHADO Ion-roster bio AN MACHANI htt: 6-0 Signed	WinField Win	L 12 12 186 186 6 Astros G 5 34 80 ELDE 170 mingo, A Astros G 5 56 56 56 170 A Astros G A Astros	Rey, DF Ocuma as as an	G 12 69 R rez/Al 00n-dra 6 14 35	Bats: Homeles Bats:	S Setown Ulloa/ifree ag 2B 4 11 11 R R etown 111 R R R R R Etown 111 R R R Etown 111 R R R R R R Etown 111 R R R R R R R R R R R R R R R R R	i: Hato Si O Si II: Hato Cleocac II: Santo II: Santo II: Survey II: Nuev II: Nuev III: Nuev III: Nuev III: Nuev IIII IIII IIII IIII IIII IIII IIII IIII IIII IIII IIII IIII IIII IIII IIII IIII IIII IIII IIII IIII IIII IIII IIII IIII IIII IIII IIII IIII IIII IIII IIII IIII	Thr Mayoo July 2 HR 0 1 2 Thr D Dom 1 Jan. 1 HR 6 6	IP 8.0 8.0 8.1 8.1 8.2 8.2 8.2 8.2 8.3 8.3 8.3 8.3 8.3 8.3 8.3 8.3 8.3 8.3	H 48 2244 R R 2244 35 BB 4 17 35 BB 4 17 35 BB 4 17 35 BB 4 17 35 BB 4 17 35 BB 4 34 34 34 34 34 34 34 34 34 34 34 34 3	38 166 R SO 1 21 57	33 136 SB 0 0 5 5	CS	OBP 383 383	SLG .643 .320 .333	SF 0 3 3 3 SF 1 1	SH 0 0 0 0 SH SH	1 3 .2 HB 0 0 0 P 9 P P P P P P P P P P P P P P P	E 1 12 21 5 5 5
Year 2022 MINO DAU Heigi Born Recoo MINO WAI Heigi Born Reco Plant WAI Heigi Born Reco Plant MINO DIXC See r ROUL Heigi Born Recoo How Year 2022	Team Asheville (A) RI LAGUE TOTALS RI LORENZO — ht: 5-9 ht: 5-9 in control of the second of the seco	W 1 1 1 1 1 1 1 1 1 1 1 1 1 1 1 1 1 1 1	L 12 12 186 oman (a Astroso	Rey, DF Ocuma as a ni 14 100 255 R , DR Wessin s as a ni AB 170 170 R Cuba Gonzala as a ni AB 3	G 12 69 R rez/Al on-dra R 6 14 35	Bats: Hommon Bats: Homon Bats: Homon	S setown Ulloa/Ifree ag 2B 1 11 11 R R eetown free ag 2B 1 11 11 R R eetown free ag 2B 10 11 11 11 11 11 11 11 11 11 11 11 11	i: Hato I: Hato I: Constitution of the const	Thr Mayo dio Gu July 2 Thr 0 July 2 Thr 0 July 2 Thr 0 July 2 Thr 0 July 8 HR 0 July 8	IP 8.0 Nows: I 12 1 1 1 1 1 1 1 1 1 1 1 1 1 1 1 1 1	H 48 2244 R Reey, DI 9. 88 4 177 335 R DR 22. 88 34 34 34 34 34 34	38 166 R SO 1 21 21 57	33 136 SB 0 0 5 5 SB 9 9	CS 0 4 5 5 CS 2 2 2	OBP .556 .350 .345 OBP .000	SLG .643 .320 .333 SLG .424 .424	SF 0 3 3 3 SF 1 1	SH 0 0 SH 0 0	1 3 .2 HB 0 0 0 P 9 P P P P P P P P P P P P P P P	E 1 12 21 E 5 5 5

ANGEL MACUARE - RIGHT-HANDED PITCHER

® HOUSTON ★ASTROS ◀ GOLDEN

Height: 6-2 Weight: 250 Bats: R Throws: R Born: March 3, 2000 - Puerto Ordaz, VZ Hometown: Puerto Ordaz, VZ

Recommended/Signed By: Oz Ocampo/Roman Ocumarez/Jose Palacios How Obtained: Signed by the Astros as a non-drafted free agent on July 2, 2016.

W L ERA G GS CG SHO SV ΙP ER HR HB BB Year Team Corpus Christi (AA) 8.76 242 31 24 14 MINOR LEAGUE TOTALS 11 19 5.20 58 35 0 0 3 190.1 187 123 110 15 13 104 208 24 .258

MAURICIO MAICAN - RIGHT-HANDED PITCHER

Height: 5-10 Weight: 150 Bats: R Throws: R
Born: Dec. 28. 2003 - Cumana. VZ Hometown: Cumana. VZ

Recommended/Signed By: Jose Palacios/Daniel Gamboa

How Obtained: Signed by the Astros as a non-drafted free agent on Feb. 5, 2022.

ERA HR HB BB W G GS CG SHO ER SO WP BK AVG 6.35 2022 DSL Astros Orange (R) 13 0 0 22.2 15 17 16 6 29 40 0 .185 MINOR LEAGUE TOTALS 22.2 3 6.35 13 3 0 0 15 17 16 29 40 9 0 .185 6

JOSEPH MANCINI - RIGHT-HANDED PITCHER

Height: 6-1 Weight: 195 Bats: L Throws: R Born: Oct. 4, 2000 - Bridgeport, CT Hometown: Bridgeport, CT

Recommended/Signed By: Steve Payne

How Obtained: Selected by the Astros in the 15th round of the 2022 First Year Player MLB Draft.

Year Team W L ERA G GS CG SHO SV IP H R ER HR HB BB SO WP BK AVG did not make an appearance in 2022.

MARCO MARCELINO - OUTFIELDER

Height: 5-9 Weight: 190 Bats: R Throws: R
Born: Oct. 30, 2004 - Dajabon, DR Hometown: Dajabon, DR

Recommended/Signed By: Alfredo Ulloa

How Obtained: Signed by the Astros as a non-drafted free agent on Jan. 15, 2022.

AVG G AB R H 2B 3B HR RBI BB SB CS OBP SLG SF SH HB .184 DSI Astros Blue (R) 18 49 .184 MINOR LEAGUE TOTALS .184 18 49 11 9 0 0 n 11 17 0 .317 .184

PEDRO MARQUEZ - RIGHT-HANDED PITCHER

Height: 5-11 Weight: 172 Bats: R Throws: R

Born: Dec. 7, 2001 - Barcelona, VZ Hometown: Barcelona, VZ

Recommended/Signed By: Jose Palacios/Enrique Brito

How Obtained: Signed by the Astros as a non-drafted free agent on Nov. 9, 2021

Year Team W L ERA G GS CG SHO SV IP H R ER HR HB BB SO WP BK AVG

did not make an appearance in the 2022.

JULIO MARTE - RIGHT-HANDED PITCHER

Height: 6-5 Weight: 180 Bats: R Throws: R
Born: April 27, 2003 - Santo Domingo, DR
Hometown: Santo Domingo, DR

Recommended/Signed By: Raymon Sanchez/Alfredo Ulloa/Hassan Wessin **How Obtained:** Signed by the Astros as a non-drafted free agent on Sept. 30, 2022.

Year Team W L ERA G GS CG SHO SV IP H R ER HR HB BB SO WP BK AVG

did not make an appearance in 2022

EURYS MARTICH - RIGHT-HANDED PITCHER

 Height: 6-3
 Weight: 206
 Bats: R
 Throws: R

 Born: Aug. 20, 2002 - San Cristobal, DR
 Hometown: San Cristobal, DR

Recommended/Signed By: Roman Ocumarez/Jose Lima

How Obtained: Signed by the Astros as a non-drafted free agent on July 2, 2019.

G GS CG SHO Year Team W **ERA** SV IP HR HB BB SO WP 2022 FCL Astros Blue (R) 0 4.58 0 0 17.2 14 28 .250 16 17 MINOR LEAGUE TOTALS 0 5 10.43 23 7 0 0 44.0 36 58 51 11 60 26 .226

ANGELO MARTINEZ - RIGHT-HANDED PITCHER

Height: 6-1 Weight: 155 Bats: R Throws: R

Born: June 17, 2000 - El Tigre, VZ **Hometown:** El Tigre, VZ

Recommended/Signed By: Jose Palacios/Enrique Brito
How Obtained: Signed by the Astros as a non-drafted free agent on April 25, 2022.

Year Team W ERA G GS CG SHO sv ΙP SO WP 2022 DSL Astros Orange (R) 949 121 0 8 20 182 MINOR LEAGUE TOTALS 0 9.49 8 0 0 12.1 13

40.2 30

2022 DSL Astros Orange (R)

MINOR LEAGUE TOTALS

4.20

3 4.20 12

7

0 0 0 40.2 30 19 19

.205

JAIME MELENDEZ – RIGHT-HANDED PITCHER

See non-roster bio

® HOUSTON ★ASTROS ◀ GOLDEN

JACOB MELTON- OUTFIELDER

Weight: 208 Bats: L Throws: | Born: Sept. 7, 2000 - Medford, OR Hometown: Medford, OR

Recommended/Signed By: Tim Costic

How Obtained: Selected by the Astros in the second round of the 2022 First Year Player MLB Draft.

3B HR RBI BB SO SB OBP Year Team AVG G AB R н 2B SLG SH HB 2022 FCL Astros (R) 000 4 17 0 0 0 0 0 0 0 6 0.00 000 0 0 0 0 Fayetteville (A) 324 19 71 23 6 0 4 13 11 20 .424 .577 0 MINOR LEAGUE TOTALS .261 23 88 11 23 6 0 4 13 11 26 5 2 .353 .466 1 0 2 0

ABEL MENDEZ – RIGHT-HANDED PITCHER

Weight: 205 Height: 6-4 Bats: R Throws: R Born: April 4, 2003 - Santo Domingo, DR Hometown: Santo Domingo, DR Recommended/Signed By: Alfredo Ulloa//Leocadio Guevara

How Obtained: Signed by the Astros as a non-drafted free agent on Feb. 16, 2022

W L ERA G GS CG SHO SV AVG Year Team IΡ ER HR HB BB SO WP 2022 DSL Astros Blue (R) 9.75 14 4 0 0 36 26 12 12 MINOR LEAGUE TOTALS 0 9.75 24.0 26 36 26 .286

ABEL MERCEDES – RIGHT-HANDED PITCHER

Weight: 185 Height: 6-1 Bats: R Throws: R Born: June 29, 2002 - El Seibo, DR Hometown: El Seibo, DR Recommended/Signed By: Charles Cook/Roman Ocumarez/Alfredo Ulloa How Obtained: Signed by the Astros as a non-drafted free agent on June 21, 2021

ERA HB BB Year Team w 1 G GS CG SHO SV ΙP н FR HR SO WP RK AVG 2022 DSL Astros Orange (R) 4 5.35 12 0 0 0 37,0 33 28 22 0 3 24 57 19 0 .241 MINOR LEAGUE TOTALS 6 6.23 22 56.1 78

CRISTOFER MEZQUITA – LEFT-HANDED PITCHER

Weight: 175 Height: 6-0 Bats: | Throws: Born: June 6, 2000 - Santiago, DR Hometown: Santiago, DR Recommended/Signed By: Oz Ocampo/Roman Ocumarez/Alfredo Ulloa

How Obtained: Signed by the Astros as a non-drafted free agent on July 2, 2017.

ERA G GS CG SHO ΙP w SV R ER HR HB BB SO WP BK AVG 2022 FCL Astros Orange (R) 2.60 52.0 MINOR LEAGUE TOTALS 3.46 46 96.1

DEYLEN MILEY - RIGHT-HANDED PITCHER

Height: 6-2 Weight: 210 Bats: R Throws: R Born: Jan. 25, 1998 - Toledo, OH

Hometown: Bryan, OH College: Bellarmine University

Recommended/Signed By: Scott Oberhelman

How Obtained: Signed by the Astros as a non-drafted free agent on July 20, 2021

Year Team W L ERA G GS CG SHO SV ΙP ER HR HB BB SO WP BK R AVG 2022 Fayetteville (A) 4.64 24 15 0 0 0 83.1 70 49 43 59 111 MINOR LEAGUE TOTALS 0 8 4.30 29 16 0 0 96.1 80 53

JEREMY MOLERO - RIGHT-HANDED PITCHER

Weight: 170 Born: Nov. 8, 1999 - Valencia, VZ Hometown: Valencia, VZ

Recommended/Signed By: Oz Ocampo/Roman Ocumarez

How Obtained: Signed by the Astros as a non-drafted free agent on Aug. 23, 2017.

W L ERA G GS CG SHO SV IP ER HR HB BB SO WP BK Н 2022 FCL Astros Orange (R) 3.13 4 31.2 0 16 16 11 0 10 18 46 MINOR LEAGUE TOTALS 8 8 3.22 50 13 0 0 1 114.2 62 55 41 25 173 1 89 .155

LEOSDANY MOLINA - INFIELDER

Weight: 182 Bats: R Born: Jan. 9, 2000 - Santiago de Cuba, Cuba Hometown: Santiago de Cuba, Cuba Recommended/Signed By: Charlie Gonzalez

How Obtained: Signed by the Astros as a non-drafted free agent on June 4, 2021.

AVG G AB R Н 2B 3B BB SO CS OBP HR SLG 2022 Favetteville (A) 116 98 457 214 54 16 .298 MINOR LEAGUE TOTALS .240 170 621 83 149 22 5 56 150 10 .312 .325

9

392

393

.393

26 20

23

53

44

41

Year Team

2022 DSL Astros Orange (R) .293

MINOR LEAGUE TOTALS

AVG G AB R H 2B 3B HR RBI BB

.293 56 181 41 53

56 181

JUAN NUNEZ - RIGHT-HANDED PITCHER

Weight: 155 Bats: R Throws: R Born: Oct. 13, 2003 - La Romana, DR Hometown: La Romana, DR

Recommended/Signed By: Raymon Sancehz/Alfredo Ulloa/Alfred Ramirez How Obtained: Signed by the Astros as a non-drafted free agent on June 7, 2022.

W ERA G GS CG SHO IΡ Year Team DSL Astros Orange (R) 6.48 162 .254 MINOR LEAGUE TOTALS 2 6.48 13 0 O 2 16.2 15 12 15

MIGUEL PALMA – CATCHER

® HOUSTON★ASTROS **GOLDEN**

Height: 5-10 Weight: 170 Bats: R Throws: R Born: Jan. 4, 2002 - Caracas, VZ Hometown: Caracas, VZ

Recommended/Signed By: Roman Ocumarez

How Obtained: Signed by the Astros as a non-drafted free agent on July 2, 2018.

AVG AB 2B RBI BB OBP Year Team G R HR Fayetteville (A) .224 58 205 28 46 0 29 26 40 0 .324 .366 2 2022 11 6 n 6 Asheville (A) 327 27 104 15 34 29 381 587 MINOR LEAGUE TOTALS .249 530 132 2 20 121 12 .368 423 26

ALEX PALMER - RIGHT-HANDED PITCHER

Height: 5-10 Weight: 162 Throws: R Born: May 15, 1998 - Arlington, TX Hometown: Arlington, TX

School: Stephen F. Austin University Recommended/Signed Bv: Cam Pendino How Obtained: Selected by the Astros in the 20th round of the June 2019 draft.

W ERA G GS CG SHO sv ΙP ER HR HB SO WP BK L FCL Astros Blue (R) 0.00 6.0 MINOR LEAGUE TOTALS 1.55 21 58.0 37 13 10

ALAIN PENA - RIGHT-HANDED PITCHER

Height: 5-11 Weight: 155 Bats: R Throws: R Born: May 5, 1997 - Reynosa, MX Hometown: Reynosa, MX

Recommended/Signed By: Miguel Pintor

How Obtained: Signed by the Astros as an non-drafted free agent on Sept. 28, 2021

ERA GS CG SHO G Н HR HB BB SO WP BK 2022 DSL Astros Blue (R) 3.29 12 38.1 32 18 MINOR LEAGUE TOTALS 5 3.29 12 0 0 1 38.1 32 18 0 20 39 .222

ENGEL PERALTA - RIGHT-HANDED PITCHER

Height: 6-4 Weight: 190 Bats: R Throws: R

Born: June 3, 2004 - Santiago de los Caballeros, DR Hometown: Santiago de los Caballeros, DR

Recommended/Signed By: Raymon Sanchez/Alfredo Ulloa/Jose Torres How Obtained: Signed by the Astros as a non-drafted free agent on June 10, 2022.

W ERA G GS CG SHO SV ΙP HR HB

2022 DSL Astros Blue (R) 2.05 10 22.0 MINOR LEAGUE TOTALS 1 2.05 10 0 0 1 22.0 11 2 24 .149

BRYAN PEREZ - RIGHT-HANDED PITCHER

Height: 5-11 Weight: 160 Bats: R Throws: R Born: April 14, 2000 - Santiago, DR Hometown: Santiago, DR School: Glendale Community College Recommended/Signed By: Ryan Leake How Obtained: Signed by the Astros as a non-drafted free agent on July 17, 2021

ERA GS CG SHO Year Team w G SV ΙP ER HR HB BB SO WP RK 2022 FCL Astros Blue (R) 2.92 17 0 24.2 19 17 29 MINOR LEAGUE TOTALS 3.29 26 23 O 38.1 36 .248 28

Frank Perez – Outfielder

Weight: 180 Bats: R Throws: R Height: 6-2 Born: Dec. 13, 2001 - Ciego de Avila, Cuba Hometown: Ciego de Avila, Cuba Recommended/Signed By: Charlie Gonzalez

How Obtained: Signed by the Astros as a non-drafted free agent on July 2, 2018. Year Team 2B 3B HR RBI AVG G R н

BB AB SO 2022 FCL Astros Blue (R) .000 0 0 0 0 0 .750 .000 0 0 0 2 0 FCL Astros Orange (R) .190 44 121 17 14 338 364 MINOR LEAGUE TOTALS .162 105 247 43 40 7 2 5 27 33 114 12 7 .324 .267 27

SB CS OBP SLG

SH

RAFAEL RAMIREZ - OUTFIELDER

Height: 6-1 Weight: 185 Bats: R Throws: R

Born: Nov. 9, 2004 - Azua, DR Hometown: Azua, DR

Recommended/Signed By: Leocadio Guevara

How Obtained: Signed by the Astros as a non-drafted free agent on Jan. 15, 2022. AVG G AB Н RBI BB SO SB CS OBP SLG 144 15 40 2022 DSL Astros Blue (R) .153 52 17 .250 250 10 MINOR LEAGUE TOTALS .153 52 144

Joe Record – Right-Handed Pitcher

See non-roster bio

® HOUSTON★ASTROS **GOLDEN**

<u> Jose Alberto Rivera – Right-Handed Pitcher</u>

Weight: 193 Bats: R

Born: Feb. 14, 1997 - San Cristobal, DR Hometown: San Cristobal, DR Recommended/Signed By: Oz Ocampo/Roman Ocumarez/Leocadio Guevara How Obtained: Signed by the Astros as a non-drafted free agent on Oct. 19, 2016.

CG SHO ER HR HB BB <u>Year Team</u> W **ERA** G GS SV IP SO WP BK AVG 7.94 11.1 10 12 10 17 MINOR LEAGUE TOTALS 13 3.91 49 24 0 0 172.2 130 75 13 83 202 25 .206 1 89

JULIO ROBAINA – LEFT-HANDED PITCHER

Weight: 170 Bats: | Throws: |

Born: March 23, 2001 - San Antonio de los Banos, Cuba Hometown: San Antonio de los Banos, Cuba

Recommended/Signed By: Charlie Gonzalez

How Obtained: Signed by the Astros as a non-drafted free agent on Sept. 22, 2017.

SO WP BK Year Team W L ERA G GS CG SHO SV IΡ Н R ER HR HB BB AVG 2022 Corpus Christi (AA) 6.81 23 17 80.2 93 71 61 MINOR LEAGUE TOTALS 12 16 4.97 66 31 0 0 0 224.1 217 147 124 16 14 128 256

MAX ROBERTS – LEFT-HANDED PITCHER

Height: 6-6 Weight: 190 Throws: | Bats: Born: July 23, 1997 - Valparaiso, IN Hometown: Valparaiso, IN

School: Wabash Valley College Recommended/Signed By: Ben Collman

How Obtained: Selected in the minor league phase of the 2022 Rule 5 Draft.

Year Team W ERA G GS CG SHO IΡ HR HB AVG 2022 Modesto (A) 0 4.50 4 0 0 0 0 6.0 6 3 3 0 0 3 6 2 0 .273 Everett (A) 5.40 41.2 267 MINOR LEAGUE TOTALS 4.67 21 148.1 159 172 .275

Jose Robledo – infielder

Height: 5-7 Weight: 188 Bats: S Throws: R

Born: Sept. 14, 2003 - Monterrey, MX Hometown: Monterrey, MX

Recommended/Signed By: Miguel Pintor

How Obtained: Signed by the Astros as a non-drafted free agent on June 24, 2022.

Year Team AVG AR 2B 3B HR RBI BB ORP G 2022 DSL Astros Blue (R) .200 41 125 10 39 .235 .256 MINOR LEAGUE TOTALS .290 19 10 .371

LUIS ANGEL RODRIGUEZ - LEFT-HANDED PITCHER

Weight: 190 Bats: | Throws: | Born: Sept. 10, 1999 - Tierra Blanca, MX Hometown: Tierra Blanca, MX

Recommended/Signed By: Sergio Hernandez/Louis Eljaua (CHC)

How Obtained: Selected in the minor league phase of the 2022 Rule 5 Draft.

Year Team ERA G GS CG SHO IP R ER HR HB BB SO WP BK AVG 2022 Myrtle Beach (A) 4.43 690 106 MINOR LEAGUE TOTALS 17 3.04 62 29 0 216.0 157 83 268 .200

LUIS S. RODRIGUEZ - RIGHT-HANDED PITCHER

Height: 6-2 Weight: 183 Bats: R Throws: R Born: June 12, 2003 - San Pedro de Macoris, DR Hometown: San Pedro de Macoris, DR Recommended/Signed By: Roman Ocumarez/Alfredo Ulloa/Hassan Wessin

How Obtained: Signed by the Astros as a non-drafted free agent on Oct. 15, 2021.

W L ERA G GS CG SHO SV IP H ER HR HB BB SO WP BK AVG

did not make an appearance in 2022.

CESAR SALAZAR – CATCHER

See non-roster bio

® HOUSTON ★ASTROS ◀ GOLDEN

BRYANT SALGADO - RIGHT-HANDED PITCHER

Weight: 205 Throws: R Born: March 2, 2000 - Rio Piedras, PR Hometown: Houston, TX

School: Oregon State University Recommended/Signed By: Tim Costic

How Obtained: Selected by the Astros in the 14th round of the June 2021 draft.

W L ERA G GS CG SHO SV ΙP ER HR HB BB SO WP BK AVG 2022 Fayetteville (A) 4.75 23 13 0 0 0 89.0 92 58 47 8 4 42 MINOR LEAGUE TOTALS 4.69 28 14 0 101.2 102 65 .256

IS THE HEAD TOVY THE WEIGHT

ANDERSON SANCHEZ - OUTFIELDER

Weight: 170 Bats: R Throws: R Born: Nov. 6, 2003 - San Onofre, COL Hometown: San Onofre, COL

Recommended/Signed By: Roman Ocumarez/Alfredo Ulloa

How Obtained: Signed by the Astros as an undrafted free agent on Jan. 15, 2021.

Year Team AVG G AB R Н 2B 3B HR RBI BB SO SB CS OBP SLG SF SH HB Ε 2022 DSL Astros Orange (R) .200 42 90 18 18 14 25 38 .379 .278 0 MINOR LEAGUE TOTALS .185 130 22 24 17 11 9 .350 .246

BRAYAN SANCHEZ - CATCHER

Weight: 195 Height: 6-0 Bats: R Throws: R Born: Dec. 19, 2004 - Valencia, VZ Hometown: Valencia, VZ Recommended/Signed By: Jose Palacios

How Obtained: Signed by the Astros as an undrafted free agent on Jan. 17, 2022.

ÁVG G AB R н 2B 3B HR RBI CS OBP Year Team DSL Astros Blue (R) .222 q 18 1 4 Λ 0 0 Λ 2 7 1 1 .300 222 0 Λ Λ Λ DSL Astros Orange (R) .170 29 53 10 9 0 19 .430 .283 0 6 MINOR LEAGUE TOTALS .183 O 7 29 .268 38 11 13 21 2 .404

LIZ SANCHEZ - LEFT-HANDED PITCHER

Weight: 190 Bats: L Throws: L Born: April 11, 2001 - Santo Domingo, DR Hometown: Santo Domingo, DR

Recommended/Signed By: Alfredo Ulloa/Hassan Wessin How Obtained: Signed by the Astros as a non-drafted free agent on March 21, 2022.

Year Team W L ERA G GS CG SHO SV IΡ Н R ER HR HB BB SO WP RK AVG 2022 DSL Astros Orange (R) 3 0 4.41 13 3 0 0 32.2 22 16 0 6 27 39 11 .190 MINOR LEAGUE TOTALS 13 0 4.41 3 0 0 0 32.2 22 22 16 O 27 39 .190

WILMY SANCHEZ - RIGHT-HANDED PITCHER

Weight: 193 Born: Dec. 17, 2003, Santiago, DR Hometown: Santiago, DR Recommended/Signed By: Raymon Sanchez/Alfredo Ulloa/Jose Torres

How Obtained: Signed by the Astros as a non-drafted free agent on May 20, 2022.

Year Team W L ERA G GS CG SHO SV ΙP Н ER HR HB BB SO WP BK AVG 2022 DSL Astros Orange (R) 3 0 2.12 12 4 0 0 34.0 27 10 15 49 .213 0 2.12 MINOR LEAGUE TOTALS 3 12 4 0 0 3 34.0 27 10 2 3 15 49 .213

YANQUIEL SANCHEZ - LEFT-HANDED PITCHER

Throws: L Weight: 200 Bats: | Born: Jan. 28, 2001 - Pilon, Cuba Hometown: Pilon, Cuba

Recommended/Signed By: Charlie Gonzalez

How Obtained: Signed by the Astros as a non-drafted free agent on Sept. 10, 2021

W L ERA G GS CG SHO Year Team SV IP н ER HR HB BB SO WP BK 2.73 10 11 MINOR LEAGUE TOTALS 2.73 10 0 0 26.1 26 .263

MICHAEL SANDLE - OUTFIELDER

Height: 5-10 Weight: 185 Bats: R Throws: R Born: Sept. 21, 1998 - Dayton, OH Hometown: Navarre, FL

School: University of South Alabama Recommended/Signed By: Landon Townsley

How Obtained: Selected by the Astros in the 10th round of the June 2021 draft.

AVG 2B 3B CS OBP SLG SF SH G AB R н HR RBI BB SO SB HR 2022 Asheville (A) .268 114 470 79 126 23 10 40 112 .342 .402 MINOR LEAGUE TOTALS .272 149 613 109 167 33 50 148 4 .344 .434 16 79 32

1022 SEASON

ALIMBER SANTA - RIGHT-HANDED PITCHER

GOLDEN

HOUSTON*ASTROS

 Height: 5-10
 Weight: 163
 Bats: R
 Throws: R

 Born: May 3, 2003 - Azua, DR
 Hometown: Azua, DR

Recommended/Signed By: Alfredo Ulloa/Hassan Wessin How Obtained: Signed by the Astros as a non-drafted free agent on Feb. 28, 2020.

W ERA G CG SHO FCL Astros Orange (R) 0 2.0 0 0 9.00 0 3 0 4 0 0 .333 2022 0 Λ 1.000 Fayetteville (A) MINOR LEAGUE TOTALS 4.30 n 23.0 23 26 .261

LUIS SANTANA - INFIELDER

Height: 5-9Weight: 196Bats: RThrows: RBorn: Jan. 22, 1998 - Bani, DRHometown: Bani, DR

Recommended/Signed By: Daurys Nin (NYM)

How Obtained: Acquired by the Astros from the Mets along with OF Ross Adolph and C Scott Manea in exchange for IF J.D. Davis and IF Cody Bohanek on Jan. 6, 2019...originally signed by the Mets as a non-drafted free agent on July 2, 2016.

Career Highlights: 2018: Appalachian League Postseason All-Star.

Year Team AVG G AB R Н 2B 2022 Asheville (A) .297 97 343 58 102 38 69 .386 .472 MINOR LEAGUE TOTALS .293 358 1255 190 368 72 12 26 201 135 199 17 .383 .432 53

JUAN SANTANDER - CATCHER

Height: 6-2 Weight: 180 Bats: R Throws: R Born: Dec. 9, 2002 - Barquisimeto, VZ Hometown: Barquisimeto, VZ Recommended/Signed By: Roman Ocumarez/Jose Palacios/Enrique Brito How Obtained: Signed by the Astros as a non-drafted free agent on July 2, 2019. RBI ORP AVG G AB R 2R **3B** HR RR SO CS SLG SF HR 0 .234 FCL Astros Blue (R) .168 38 107 9 18 4 9 14 28 .276 0 0 Asheville (A) 286 0 0 286 286 MINOR LEAGUE TOTALS .183 64 186 22 34 0 17 54 .264 .237 5

ALEX SANTOS II - RIGHT-HANDED PITCHER

Height: 6-4 Weight: 194 Bats: R Throws: R
Born: Feb. 10, 2002 - New York, NY Hometown: Bronx, NY

School: Mount. St Michael Academy Recommended/Signed By: Bobby St. Pierre

How Obtained: Selected by the Astros in the second round of the June 2021 draft.

ERA GS CG SHO SV Year Team SO WP BK 5.99 Favetteville 14 0 0 82.2 74 37 104 14 MINOR LEAGUE TOTALS 2 13 5.14 35 21 0 0 2 124.1 105 17 2 67 152 24 3 .222

YERIEL SANTOS - RIGHT-HANDED PITCHER

Height: 6-0 Weight: 165 Bats: R Throv

Born: Nov. 20, 2003 - San Francisco de Macoris, DR Hometown: San Francisco de Macoris, DR

Recommended/Signed By: Hassan Wessin

How Obtained: Signed as an undrafted free agent on June 19, 2020.

W ERA G GS CG SHO ΙP RR SO WP AVG DSL Astros Orange (R) 0 2.27 39.2 41 .179 MINOR LEAGUE TOTALS

SCOTT SCHREIBER - INFIELDER

See non-roster bio

JOSE SERRANO - RIGHT-HANDED PITCHER

Height: 6-2 Weight: 212 Bats: R Throws: R
Born: Feb. 14, 2004 - Bonao, DR Hometown: Bonao, DR
Recommended/Signed By: Raymon Sanchez/Alfred Ulloa/Jose Torres
How Obtained: Signed as an undrafted free agent on June 19, 2020.

Year Team W L ERA G GS CG SHO SV IP

DSL Astros Blue (R) 0 4.91 0 0 11.0 13 MINOR LEAGUE TOTALS 0 1 4.91 0 0 0 11.0 13 .295

WANDER SEVERINO - RIGHT-HANDED PITCHER

Height: 6-0 Weight: 163 Bats: R Throws: R
Born: Oct. 24, 2003 - San Pedro de Macoris, DR
Hometown: San Pedro de Macoris, DR

Recommended/Signed By: Alfredo Ulloa/Alfred Ramirez

How Obtained: Signed as an undrafted free agent on Feb. 16, 2022.

ΙP Н НВ BB SO WP Year Team W ERA G GS CG SHO ER AVG 2022 DSL Astros Orange (R) 4.21 36.1 33 19 34 .248 20 MINOR LEAGUE TOTALS .248 3 4.21 15 4 0 0 36.1 33 19 17

FERNANDO SILVERA - LEFT-HANDED PITCHER

Weight: 190 Bats: Throws: L Hometown: Cuba

Born: Dec. 8, 2002 - Cuba

Recommended/Signed By: Charlie Gonzalez

How Obtained: Signed by the Astros as a non-drafted free agent on July 19, 2022.

G GS CG SHO SV IP ER HR HB BB SO WP BK W L ERA

did not make an appearance in 2022.

JAIRO SOLIS - RIGHT-HANDED PITCHER

See non-roster bio

® HOUSTON ★ASTROS ◀ GOLDEN

ANDREWS SOSA - CATCHER

Height: 5-10 Weight: 160 Bats: R Throws: R

Hometown: Fox Island, WA Born: Jan . 7, 2005 Recommended/Signed By: Jose Palacios/Daniel Acuna

How Obtained: Signed by the Astros as a non-drafted free agent on May 16, 2022.

AVG G AB н 2B 3B HŔ RBI BB so SB CS ORP Year Team R SLG SF 2022 DSL Astros Blue (R) .233 19 43 10 .400 .256 0 9 0 MINOR LEAGUE TOTALS .233 19 11 10 .400

JUAN SOTO - RIGHT-HANDED PITCHER

Height: 6-2 Weight: 209 Bats: R Throws: R Hometown: Tamboril, DR

Born: April 30, 2003 - Tamboril, DR Recommended/Signed By: Alfredo Ulloa/Jose Lima

How Obtained: Signed by the Astros as a non-drafted free agent on Jan. 15, 2021.

Year Team ERA G GS CG SHO SV ΙP HR HB BB BK 2022 FCL Astros Blue (R) 0 5.01 41 1 34 48 MINOR I FAGUE TOTALS 3 5.21 26 3 76.0

JONATHAN SPRINKLE - RIGHT-HANDED PITCHER

Weight: 237 Throws: R Born: July 8, 1998 - Overland Park, KS Hometown: Overland Park, KS

School: University of Central Missouri Recommended/Signed By: Jim Stevenson

How Obtained: Signed by the Astros as an undrafted free agent on June 23, 2020.

HR Year Team W ERA G GS CG SHO SV ΙP HB SO WP BK 2022 Corpus Christi (AA) 5.88 0 0 49.0 70 .157 MINOR LEAGUE TOTALS 4.74 70 0 93.0 53 .201

CHAD STEVENS - INFIELDER

Height: 6-4 Weight: 215 Bats: R Throws: R Born: Feb. 3, 1999 - Walnut Creek, CA Hometown: Fox Island, WA School: University of Portland Recommended/Signed By: Tim Costic

How Obtained: Selected by the Astros in the 11th round of the 2021 First Year Player MLB Draft.

Year Team AVG G AB R Н 2B 3B HR RRI RR SO SB CS OBP SLG SF SH HB 2022 Asheville (A) .248 85 322 55 80 16 12 60 30 101 12 .318 .416 20 MINOR LEAGUE TOTALS .221 119 438 97 20 2 72 42 154 .297 .365 6 29

CJ STUBBS - CATCHER

DANNY SUBERO - RIGHT-HANDED PITCHER

Weight: 194 Height: 6-4 Bats: R Throws: R Born: Nov. 2, 2001 - Caracas, VZ Hometown: Caracas. VZ

Recommended/Signed By: Roman Ocumarez/Tom Shafer

How Obtained: Signed by the Astros as a non-drafted free agent on July 2, 2018.

Year Team W L ERA G GS CG SHO SV IP HR HB BB SO WP BK AVG 2022 FCL Astros Blue (R) 4.97 12.2 .229 0 6 0 0 10 MINOR LEAGUE TOTALS 2 4 4.18 n 71.0 33 .198 50

NIC SWANSON - RIGHT-HANDED PITCHER

Height: 6-2 Weight: 180 Throws: R

Born: July 8, 1999 - Tulsa, OK Hometown: Bixby, OK

School: Northeastern State University Recommended/Signed By: Jim Stevenson How Obtained: Selected by the Astros in the 16th round of the 2021 First Year Player MLB Draft.

Year Team W L ERA G GS CG SHO SV ΙP н R ER HR BB SO WP 2022 Fayetteville (A) 4.99 24 12 0 0 83.0 46 13 50 93 10 MINOR LEAGUE TOTALS 5.04 28 13 0 0 91.0 85

MISAEL TAMAREZ – RIGHT-HANDED PITCHER

See non-roster bio

MANUEL URIAS - RIGHT-HANDED PITCHER

HOUSTON * ASTROS - COLUEN

HE DYNAST

Height: 6-6 Weight: 200 Bats: R Throws: R

Born: March 8, 2001 - Ahome, MX Hometown: Ahome, MX Recommended/Signed By: Oneri Fleita/Charlie Gastelum (PHI).

How Obtained: Selected in the minor league phase of the 2022 Rule 5 Draft.

Year Team ERA G GS CG SHO SV FCI Phillies (R) 4 23 0 38 1 37 18 257 2022 1 11 0 0 18 2 2 9 38 0 0 Clearwater (A) 0 0 0.00 0 0 0 4.2 0 0 .176 MINOR LEAGUE TOTALS 10 2.14 53 0 0 218.1 177 10 35 207 .218 45 65 0

HOUSTON * ASTROS

<u>Logan vanwey - right-handed Pitcher</u>

Weight: 205 Throws: R Born: Feb. 14, 1999 - Joplin, MO Hometown: Joplin, MO

School: Missouri Southern State Recommended/Signed By: Jim Stevenson

How Obtained: Signed by the Astros as a non-drafted on July 26, 2022.

SO WP BK W L ERA G GS CG SHO S۷ R ER HR HB BB 8.0 MINOR LEAGUE TOTALS 0 0 0 8.0 16

JOSE VARELA - RIGHT-HANDED PITCHER

Height: 6-1 Weight: 183 Bats: R Throws: R Born: Oct. 29, 2004 - Wichita, TX Hometown: Wichita. TX

Recommended/Signed By: Miguel Pintor

How Obtained: Signed by the Astros as a non-drafted on July 11, 2022.

W L ERA G GS CG SHO SV IΡ ER HR HB BB SO WP BK

did not make an appearance in 2022.

EURIS VASQUEZ - RIGHT-HANDED PITCHER

Weight: 163 Bats: R Throws: R Born: Oct. 24, 2003 - Santo Domingo, DR Hometown: Santo Domingo, DR Recommended/Signed By: Alfredo Ulloa/Hassan Wessin

How Obtained: Signed by the Astros as a non-drafted on March 21, 2022.

Year Team W L ERA G GS CG SHO IΡ HR HB BB SO WP BK DSL Astros Orange (R) 1 15 75 40 368 0 4 0 0 0 0 0 0 2 3 DSL Astros Blue (R) 6.14 0 296 MINOR LEAGUE TOTALS 9.53 0 11.1 15 15 10 .326

LUIS VEGA - RIGHT-HANDED PITCHER

Height: 6-3 Weight: 165 Throws: R Bats: R Hometown: Matanzas, Cuba Born: Nov. 16, 2001 - Matanzas, Cuba

Recommended/Signed By: Charlie Gonzalez

How Obtained: Signed by the Astros as a non-drafted free agent on May 21, 2019.

Year Team W ERA G GS CG SHO SV ΙP Н R ER HR HB BB SO WP BK AVG 2022 FCI Astros Blue (R) 5.80 45.0 Ω 0 0 45 39 29 10 43 256 MINOR LEAGUE TOTALS 7 11 4.93 43 14 0 0 0 127.2 125 91 70 15 9 60 130 .254

LUIS VICTORINO- RIGHT-HANDED PITCHER

Height: 6-0 Weight: 167 Bats: R Throws: R Born: Aug. 18, 2002 - San Cristobal, DR Hometown: San Cristobal, DR Recommended/Signed By: Alfredo Ulloa/Jose Lima

How Obtained: Signed by the Astros as a non-drafted free agent on April 21, 2022.

ERA Year Team w G GS CG SHO SV IΡ HR HB SO WP RK 2022 DSL Astros Blue (R) 2.88 12 0 34.1 38

MINOR LEAGUE TOTALS 2.88 34.1

JANCEL VILLARROEL - CATCHER

Height: 5-8 Weight: 176 Bats: R Throws: R Born: Jan. 17, 2005 - Porlamar, VZ Hometown: Porlamar, VZ

Recommended/Signed By: Jose Palacios/Daniel Gamboa

How Obtained: Signed by the Astros as a non-drafted free agent on June 3, 2022. AVG AB R н 2B 3B HR RBI Year Team G

RR CS ORP SH HB 2022 DSL Astros Orange (R) .381 10 .567 .667 MINOR LEAGUE TOTALS .381 10 10 8 1 .567

ELVIN VILLEGA - RIGHT-HANDED PITCHER

Height: 6-2 Weight: 173 Bats: R Throws: R Born: July 13, 2002 - La Romana, DR Hometown: La Romana, DR Recommended/Signed By: Alfredo Ulloa/Jose Lima

How Obtained: Signed by the Astros as a non-drafted free agent on Jan. 15, 2021.

W L ERA G GS CG SHO HR HB BB Year Team SV IP

2022 DSL Astros Orange (R) 2.0 0 0 0.00 0 0 0 0 0 0 0 250 MINOR LEAGUE TOTALS 1 1 1.56 10 0 17.1

BK

HOUSTON*ASTROS

<u>DEREK WEST - RIGHT-HANDED PITCHER</u>

Height: 6-5 Weight: 257 Bats: R Throws: R

Born: Dec. 2, 1996 - Orange City, FL Hometown: Deltona, FL

School: University of Pittsburgh Recommended/Signed By: Scott Oberhelman

How Obtained: Selected by the Astros in the 14th round of the June 2019 draft.

W ERA GS CG SHO IΡ HB BB SO WP BK AVG L G Asheville (A) 0 2.25 0 8.0 0 6 16 .207 Corpus Christi (AA) 4.82 0 0 0 46.2 44 29 52 q 0 246 MINOR LEAGUE TOTALS 3 5.38 3 0 0 93.2 85 63 56 5 108 18 .246

TYLER WHITAKER – OUTFIELDER

Height: 6-4 Weight: 190 Bats: R Throws: R
Born: Aug. 2, 2002 - Las Vegas, NV Hometown: Las Vegas, NV

School: Bishop Gorman High School Recommended/Signed By: Ryan Leake
How Obtained: Selected by the Astros in the third round of 2021 First Year Player MLB Draft.

RBI CS OBP Year Team AVG G AB 2B HR 2022 Fayetteville (A) .187 54 460 48 86 19 11 41 180 16 4 .266 .313 4 0 10 9 MINOR LEAGUE TOTALS .190 564 64 107 50 220 .266 10 151 21 4 14 .316

SHAY WHITCOMB - INFIELDER

Height: 6-3 Weight: 202 Bats: R Throws: R
Born: Sept. 28, 1998 - Thousand Oaks, CA
School: UC San Diego Recommended/Signed By: Ryan Leake

How Obtained: Selected by the Astros in the fifth round of the 2020 MLB draft.

OBP Year Team AVG G AB 2B 3B HR Corpus Christi (AA) 219 118 461 165 399 67 101 19 60 36 20 283 0 MINOR LEAGUE TOTALS .253 217 857 148 217 47 42 138 75 299 .320 12 25

JUSTIN WILLIAMS - INFIELDER

Height: 6-3Weight: 215Bats: RThrows: RBorn: June 26, 2000 - Harrisburg, PAHometown: Mechanicsburg, PA

School: Penn State University Recommended/Signed By: Scott Oberhelman How Obtained: Selected by the Astros in the 17th round 2021 First Year Player MLB Draft.

Year Team AVG G AB HR RBI BB OBP HB Fayetteville (A) .244 43 160 20 39 8 0 3 20 17 55 0 .320 .350 0 2 5 216 26 88 19 41 266 Asheville (A) MINOR LEAGUE TOTALS .213 27 0 15 .310 .386

RYAN WROBLESKI - CATCHER

Height: 6-1Weight: 196Bats: RThrows: RBorn: Feb. 2, 2000 - Naperville, ILHometown: Naperville, IL

School: Dallas Baptist Recommended/Signed By: Jim Stevenson How Obtained: Selected by the Astros in the 20th round of the 2022 First Year Player MLB Draft.

AVG G AB 2B 3B HR RBI BB SO SB CS OBP SLG Favetteville (A) 167 18 60 10 0 MINOR LEAGUE TOTALS .167 18 60 3 10 0 0 2 22 0 .271 .233

Ö

ASTROS FRONT OFFICE

COACHING STAFF

SCOUTING + PLAYER DEVELOPMENT

2022 SEASON IN REVIEW

SPRING

INFORMATION

PARK

LIVE LOOK-INS AND ANALYSIS ON MILES TONIGHT WITH LIVE GAMES EVERY WEEK



GO TO
FINDMLBNETWORK.COM
FOR CHANNEL NUMBER



© 2023 MLB. Major League Baseball trademarks and copyrights are used with permission of Major League Baseball. Visit MLB.com. Any other marks used herein are trademarks of their respective owners.

2022 SEASON-IN REVIEW



CHAMPS AGAIN!: Behind a strong pitching staff and timely hits, the Astros secured their second World Series championship in franchise history (also, 2017)...this was the club's fifth World Series appearance and their fourth in the last six seasons.

TON*ASTROS

ASTROS	WORLD SERIES APPS.	RESULT
2005	Astros vs. White Sox	White Sox in 4
2017	Astros vs. Dodgers	Astros in 7
2019	Astros vs. Nationals	Nationals in 7
2021	Astros vs. Braves	Braves in 6
2022	Astros vs. Phillies	Astros in 6

IN THE POSTSEASON: This was the Astros 16th appearance in the postseason in club history in what was the 61st year of the franchise that began in 1962...this season marked the 11th time in club history for the Astros to make the postseason as a division winner, which includes division titles in the NL West (1980, 1986), NL Central (1997-99, 2001) and AL West (2017-19, 2021-22).

SIX STRAIGHT: The Astros have made the postseason in six straight seasons (2017-22), which extended their franchise record, and for the seventh time in the last eight seasons (since 2015)...only the Yankees and Dodgers have also played in the last six postseasons.

SIX YEARS OF DOMINANCE: According to ESPN Stats, the Astros are the first franchise to post a .620 winning percentage and multiple titles over a six-year stretch since the 1953-58 Yankees... the Astros are 541-329 (.622) over the last six seasons (2017-22).

POSTSEASON VETS: Since 2017, the Astros have played more postseason games (86) and have earned more postseason wins (53) than any other club...the Astros are 53-33 in that span with a .616 winning pct. in the postseason.

PITCHING WINS CHAMPIONSHIPS:

The Astros pitching staff posted a 2.29 ERA (32ER/126IP) with 160 K's and a .172 opponent average this postseason...their team ERA was the lowest posted by any team in a single postseason run (min. 13g) since the 1996 Atlanta Braves had a 1.89 ERA in 16 games.

THE BULLPEN'S BEST: In the postseason, the Astros bullpen posted a 0.83 ERA (5ER/54.1IP), while allowing just 23 hits and recording 70 strike-outs...their bullpen ERA was the lowest ever posted by any team in a single postseason run (min. 50 IP), besting the 1996 World Series Champion Yankees, who had a 1.81 ERA (12ER/59.2IP) in 15 games.

FRAMBER'S FALL: LHP Framber Valdez went 3-0 with a 1.44 ERA (4ER/25IP) with three quality starts in four chances this postseason...in his postseason career, Valdez is 7-2 with a 3.41 ERA (26ER/68.2IP) in 13 career postseason games (12 starts)...Valdez's seven career postseason wins rank second in club history, trailing only RHP Justin Verlander (9)...his seven career postseason wins also make him the winningest Dominican-born pitcher in MLB postseason history, surpassing RHP Pedro Martinez (6-4), with his win in Game 6 of the World Series.

POSTSEASON VET: RHP Justin Verlander went 2-0 in four starts this postseason and now has a lifetime 16-11 record and a 3.64 ERA in 35 games (34 starts) in playoff action...as an Astro, Verlander is 9-6 in the postseason and is the franchise leader in career postseason wins...all-time in MLB postseason history, he ranks first in strikeouts and second in wins.

Postseason Wins
1. Andy Pettitte: 19-11
2. Justin Verlander: 16-11
3. John Smoltz: 15-4
3. John Smoltz: 15-4
3. John Smoltz: 15-4
3. John Smoltz: 199

NOT SO SECRET WEAPON: RHP Cristian Javier worked three times this postseason,

going 2-0 with a 0.71 ERA (1ER/12.2IP)...Javier has been a huge weapon for the Astros to use in the postseason in his career, going 4-1 with a 2.20 ERA (8ER/32.2IP) in 14 career postseason games, which includes two starts and nine multi-inning relief appearances...in those games, he's been utterly dominant, allowing just a .127 (14x110) opponent average, while striking out 48 with 32.2 innings.

FINISHING ON FIRE: Including his two starts this postseason (0ER/11.1IP), **RHP Cristian Javier** finished his season by not allowing a run in six straight starts, which dated back to Sept. 14...Javier allowed just seven hits in 34.1 innings pitched in those six starts for a .067 opponent average.

THE KING: RHP Ryan Pressly is 11-for-11 in career postseason save opportunities, giving him the most postseason saves in Astros club history... this postseason, Pressly did not allow an earned run in 11.0 innings, recording 13 strikeouts and converting all six save chances successfully.

TRAFFIC: 3B Alex Bregman reached base safely in all 13 of the Astros games this postseason, hitting .294 (15x51) with five doubles, three homers, 11 RBI, a .379 OBP and a .948 OPS.

ASTROS FRONT OFFI

2022 CLUB NOTES

BALL GO FAR, TEAM GO FAR: The Astros homered in 11 of their 13 games this postseason, combining to hit 17 longballs among six players, including a team-leading four by SS Jeremy Peña...the Astros pitching staff allowed just 13 homers this postseason, 11 being solo shots...

HOUSTON * ASTROS

THE HOT CORNER: 3B Alex Bregman has played six full seasons in the Majors (2017-22) and has advanced to at least the ALCS in every full year, now making four World Series appearances, winning two...he's got 15 career postseason homers (six in the World Series) and 47 career postseason RBI, both Major League records for a third baseman.

THE 100 CLUB: After starting the postseason 0x23 in his first five games, **2B Jose Altuve** recovered to hit .314 (11x35) over his last eight games... by doing so, he became the sixth player in MLB history to reach 100 career postseason hits.

ALL-TIME HITS IN THE POSTSEASON

- Derek Jeter 200 T4. Jorge Posada 103
- 2. Bernie Williams 128 T4. Jose Altuve 103
- 3. Manny Ramirez 117 6. Yadier Molina 102

FIRST THINGS FIRST: 1B Yuli Gurriel hit safely in 10 of his 12 postseason games, checking in with a .347 (17x49) average, with two homers and four RBI...Gurriel leads the Majors in postseason hits over the last two years (2021-22) with 36, immediately ahead of 3B Alex Bregman (28)... he now has 87 career postseason hits, which ties him with 1B Albert Pujols for the most postseason hits by a first baseman in MLB history...additionally, Gurriel went the first 11 games and 48 PAs without a strikeout, which tied as the fourth-longest streak in MLB postseason history.

ABOUT THE POSTSEASON ROSTER:

The Astros rostered 29 different players throughout the postseason...a veteran team, the Astros carried nine players with no postseason playing experience into October: RHP Hunter Brown, IF Mauricio Dubón, IF David Hensley, C Korey Lee, IF/OF Trey Mancini, RHP Seth Martinez, RHP Rafael Montero, RHP Hector Neris and SS Jeremy Peña...Lee and Martinez were the only two to not appear in a postseason game this season.

PEÑA'S A FIRST: According to STATS, **SS** Jeremy Peña is the only player in MLB history to win a Gold Glove, LCS MVP and World Series MVP in their entire career...Peña reached all three in his first MLB season.

ABOUT THE WORLD SERIES: The Astros won the 2022 World Series, defeating the Phillies in six games...it was a true team performance, with contributions from all parts of the roster, including a dominant pitching staff and in particular an untouchable bullpen...the staff allowed just three runs per game, with the relievers working to a 0.84 ERA (2ER/21.1IP)...the Astros pitching staff recorded 71 strikeouts in the series, the most ever in a World Series.

FALL STARS: The Astros were led in the World Series by LHP Framber Valdez (2-0, 1.46 ERA), RHP Bryan Abreu (4g, 0ER/5IP) and RHP Ryan Pressly (5g, 0ER/5.2IP), who all were dominant in their outings...at the plate, the club was led by SS Jeremy Peña (.400, 10x25), the series MVP, and postseason stalwart 2B Jose Altuve (.308, 8x26).

ABOUT THE MVP: SS Jeremy Peña won the World Series MVP after leading the club in hits in the series, while hitting safely in all six games at a .400 clip (10x25)...he had game-winning RBI in Game 2 and Game 5, including a three-hit performance in Game 5...by winning the MVP, Peña became the third rookie (first rookie position player) to win World Series MVP, following the Marlins Livan Hernandez in 1997 and the Dodgers Larry Sherry in 1959.

ROOKIE IN NAME ONLY: This World Series featured a pair of rookie shortstops in the Astros **SS Jeremy Peña** and the Phillies **SS Bryson Stott...** per Elias, prior to this series, there had never been a World Series game in which both teams started rookie shortstops...additionally, in Game 5, Peña became the first rookie shortstop in Major League history to hit a home run in a World Series game.

THE WINTER CLASSIC: The Astros won the World Series on Nov. 5, the latest date the World Series has been played on in Major League history.

FRAMBER'S FALL CLASSIC: LHP Framber Valdez went 2-0 with a 1.46 ERA (2ER/12.1IP) with 18 strikeouts in his two starts in the World Series...he had nine strikeouts in each start, including a run of five straight strikeouts in Game 6... according to Stats LLC, he joined the Dodgers Sandy Koufax in 1963 Game 1 at NYY as the only lefties to record five consecutive strikeouts in a World Series game.

FIGHTING THROUGH: The Astros had a few players banged up throughout their postseason run, including C Martin Maldonado, who was playing with a sports hernia all October...Maldonado had his injury repaired with surgery on Nov. 15...additionally, 3B Alex Bregman suffered a fractured left index finger on a slide into 2nd base in the 8th inning of Game 6 of the World Series...Bregman will not require surgery.

⊕ HOUSTON *ASTROS < GOLDEN

YORDAN SEALS IT: LF Yordan Alvarez was the hero of the World Series clinching game (Game 6), after he hit a three-run, go-ahead homer in the 6th inning...it was his third game-winning homer in the 6th inning (or later) this postseason, which tied him with Troy Glaus (3 for Anaheim in 2002) for the most in a single Postseason...additionally, Alvarez's homer, which went over the batters eye in center field, measured at 450', the second-longest World Series homer since Statcast data is available (since 2015) behind Atlanta's Freddie Freeman (460) in 2021 Game 5.

A HALL OF FAMERS FIRST: RHP Justin Verlander, who was pitching in his fifth World Series (2006, 2012, 2017, 2019, 2022) this season, earned his first World Series win in Game 5...his Game 5 start was his ninth career start in the Fall Classic... he recorded the win after tossing 5.0 innings of one-run ball.

PINEAPPLE SEASON: Postseason veteran 1B Yuli Gurriel reached a few notable milestones in Game 4 of the World Series, including collecting his 12th career World Series RBI, the most ever by a Cuban-born player...also, he picked up a stolen base at the age of 38 years and 146 days in Game 4, becoming the oldest player to record a steal in the World Series since the Yankees Paul O'Neill (38.247) swiped a bag in Game 3 of the 2001 World Series vs. ARI...

YOUR TURN ROOK: DH David Hensley got two starts in the World Series, in Game 3 and Game 5...Hensley has just 34 career regular season plate appearances under his belt, which all came this season...per Elias, only two other position players in MLB history had fewer career regular season plate appearances when making a start in the World Series: Jack Sheehan (6) for Brooklyn in the 1920 World Series and Buddy Myer (8) for Washington in the 1925 World Series.

NO-NO! NO WAY?: In Game 4 of the World Series, the Astros pitched the third no-hitter in postseason history, the second no-hitter in World Series history and the first combined no-hitter in postseason history...just a few of many notes on the night:

GOLDEN

- RHP Cristian Javier (7IP) was the starter, as he combined with RHP Bryan Abreu (1IP), RHP Rafael Montero (1IP) and RHP Ryan Pressly (1IP) to turn in the historic trick.
- the offense scored all of their runs in the 5th, plating five for the franchise's biggest inning in World Series history.
- the other no-hitters in MLB postseason history: Roy Halladay (PHI) in the 2010 NLDS (G1) vs. CIN; Don Larsen (NYY) in the 1956 WS (G5) vs. BKL.
- Javier became the 10th pitcher in World Series history with a no-hit bid of 6-or-more IP and the first since Jerry Koosman (NYM) (6 IP) in the 1969 WS at BAL (G2).
- the starter Javier and the closer Pressly both were also a part of the Astros combined no-hitter back on June 25 at NYY...they are now the first pitchers in MLB history to be a part of two combined no-hitters in their careers.
- C Christian Vázquez was behind the plate for the no-hitter, becoming the second catcher to catch a no-hitter in the World Series, joining C Yogi Berra, who caught Larsen's no-hitter in the 1956 World Series.

BLAST OFF!: In the 1st inning of Game 2 of the World Series, **2B Jose Altuve**, **SS Jeremy Peña** and **DH Yordan Alvarez** all doubled within a span of four pitches...they became the first teammates in World Series history to start a game with three consecutive extra-base hits.

TUCK'S NIGHT: In Game 1 of the World Series, RF Kyle Tucker became the first player in Astros history with a multi-homer game in the World Series...it also marked the eighth multi-homer game in Astros postseason history and the first since Michael Brantley hit two in Game 4 of the 2020 ALDS vs. OAK, which was played at Dodger Stadium...the previous seven instances for the Astros all came in the Division Series.

SEVEN STRAIGHT TO START: The Astros won their first seven games this postseason, a streak that was snapped in Game 1 of the World Series...it marked the club's longest postseason win streak in franchise history...they became the fifth team in MLB history to begin a postseason with seven straight wins, also the 1976 Reds (7), 2007 Rockies (7), 2014 Royals (8) and 2020 Braves (7).

PHILLY CONNECTIONS: The World Series was special for most, in particular OF Chas McCormick, who was born and raised in West Chester, PA, as a Phillies fan...McCormick stayed local in college, attending D2 Millersville College (PA) before being drafted by the Astros in the 21st round in 2017...the series was also big for RHP Hector Neris, who spent the first 12 years of his professional career in the Phillies organization before signing with the Astros as a free agent prior to 2022...McCormick started all six games of the World Series, while Neris worked three scoreless appearances (2IP) in the Fall Classic.

42 YEARS LATER: Prior to the World Series, the Astros and Phillies had some postseason history, as they faced off against each other in the 1980 NLCS, a five-game series that went the distance in favor of the Phils...it was a heartbreaker in Houston as the loss eliminated the Astros from their first postseason appearance in franchise history... Game 5, which was played at the Astrodome, lasted 10 innings and was one of four extra-inning games that series...the NLCS MVP went to Phillies 2B Manny Trillo, while the Astros best player was CF Terry Puhl, who hit .526 (10x19) with three RBI in the five games.

BACK IN THE ALCS: The Astros have advanced to the ALCS for six straight years, a feat that has only been accomplished by one other club in Major League history, the 1991-99 Braves...that Braves team advanced to every LCS played from 1991-99, excluding the 1994 season, which did not have a postseason.

LAST S	IX ALCS MATCHUPS	RESULT
2017	Astros vs. Yankees	Astros in 7
2018	Astros vs. Red Sox	Red Sox in 5
2019	Astros vs. Yankees	Astros in 6
2020	Astros vs. Rays	Rays in 7
2021	Astros vs. Red Sox	Astros in 6
2022	Astros vs. Yankees	Astros in 4

ABOUT THE ALCS: The Astros swept through the Yankees in the ALCS for the club's first sweep of a seven-game series in club history...the Astros pitching was the reason, as the club posted a 1.50 ERA (6ER/26IP) and allowed just nine runs in the four games...the offense produced 18 runs in the series, including four apiece off the bats of 3B Alex Bregman (.333, 5x15, HR, 4 RBI) and the series MVP SS Jeremy Peña (.353, 6x17, 2 HR, 4 RBI).

WE WANT HOUSTON!: When the Astros eliminated the Yankees in the ALCS, it marked the fourth time for Houston to bounce New York in the postseason...according to MLB.com's Sarah Langs, four times is the most any team has eliminated the Yankees from the postseason in their storied history...Houston dispatched New York in the 2015 Wild Card Game in New York, and in the ALCS in 2017, 2019 and 2022.

MV-PEÑA: Rookie SS Jeremy Peña was named the ALCS MVP...according to Elias, Peña became the fifth rookie to earn MVP honors in an LCS, following Mike Boddicker in 1983, Liván Hernández in 1997, Michael Wacha in 2013 and Randy Arozarena in 2020.

ROOKIE OPENS BUSINESS IN THE ALCS: In Game 1 of the ALCS, SS Jeremy Peña doubled twice and homered, becoming the fifth rookie in MLB history with three extra-base hits in a playoff game, also Carlos Correa (2015 ALDS), Evan Longoria (2008 ALDS), Jacoby Ellsbury (2007 WS) and Jim Gilliam (1953 WS).

BOUT THE ALDS: The Astros swept the Mariners in a hard-fought ALDS series, winning Game 1 by two runs and Games 2 and 3 by one run in each contest...if an MVP was awarded for the series, it would have gone to LF Yordan Alvarez, who hit two homers and posted seven RBI in the series...Alvarez's homers were both game winners, a walkoff shot in Game 1 and a late-inning go-ahead homer in Game 2...the Astros pitching staff was led by their bullpen, which combined to allow just one run in 20.1 innings (0.44 ERA).

DÉJÀ VU: SS Jeremy Peña homered in the 18th inning of Game 3 of the ALDS, which accounted for the only run in the contest...he is now one of only three rookies to hit a homer in extra-innings in the postseason, including fellow Astro Chris Burke, who hit his memorable shot in the 18th inning of Game 4 of the 2005 NLDS, which sent the Astros to the LCS...joining Peña and Burke on that list is the Guardians Oscar Gonzalez, who did so in Game 2 of the 2022 Wild Card Series vs. TB.

GAME 3 MARATHON: The Astros closed out the Mariners in Game 3 of the ALDS with a 1-0 victory in 18 innings...a few notes on the contest:

⊕ HOUSTON *ASTROS - GOLDEN

- in terms of innings, Game 3 tied as the longest postseason game in MLB history...also: 2018 WS G3 (BOS vs. LAD), 2014 NLDS G3 (SF vs. WSH), 2005 NLDS G4 (ATL vs. HOU)...with a game time of 6:22, Game 3 ranked as the third-longest in postseason history.
- Game 3 was the first postseason game to remain scoreless through the first 17 innings, besting the previous record of 14 innings, set earlier in the 2022 postseason by Cleveland and Tampa in Game 2 of the WC Series.
- Game 3 marked the Astros fourth 1-0 win in the postseason...they last won 1-0 in Game 1 of the 1986 NLCS vs. NYM, with RHP Mike Scott going the distance for HOU.
- the Astros struck out 22 hitters, the second-most in postseason history, trailing only the 23 strikeouts racked up by Cleveland in Game 4 of the 1996 ALDS vs. BAL...also, the two teams combined for 42 strikeouts on the day, which is a single-game postseason record.
- RHP Luis Garcia earned the win and became the second Astro to work 5.0 scoreless in relief in a postseason game, joining LHP Framber Valdez, who did so in Game 1 of the 2020 AL Wild Card Series at MIN...Garcia was also just the second pitcher in postseason history to work 5.0-plus scoreless relief innings which all came in extras, joining RHP Yusmeiro Petit (6IP), who did so for the Giants in Game 2 of the 2014 NLDS vs. SF.

YORDAN'S START IN THE ALDS: LF

Yordan Alvarez got the postseason started for Houston, as he was the hero in both Game 1 and Game 2 of the ALDS... he hit a walkoff homer in Game 1 and a 6th-inning, go-ahead homer in Game 2...a few notes on his series:

- Alvarez became the first player in MLB postseason history to hit multiple go-ahead homers in the 6th inning or later while their team was trailing...he would later hit a third homer of such ilk, in Game 6 of the World Series.
- Alvarez posted seven RBI in the first two games of the series, which tied for the second-most of any player in MLB history through their first two games in a postseason, trailing only OF Reggie Sanders, who had eight RBI in the Cardinals first two games of the 2005 postseason.
- Alvarez became the fourth player in Astros club history to homer in the first two games of a postseason and was the first to do so since 3B Alex Bregman in 2018.

YOR KIDDING ME!: In Game 1 of the ALDS vs. SEA, **LF Yordan Alvarez** hit a historic walk-off, three-run homer...a few notes on his performance below:

- Alvarez is the second player to hit a walkoff homer in MLB history with their team down to its final out, with **OF Kirk Gibson** hitting the other for the Dodgers vs. OAK in Game 1 of the 1988 World Series.
- Alvarez is the fourth player to hit a walkoff homer in the postseason when his team was trailing, joining Lenny Dykstra (1986 NLCS), Kirk Gibson (1988 WS) and Joe Carter (1993 WS)...Alvarez's homer was the only one of these four hit with his team trailing by multiple runs.
- Alvarez's homer was the 7th walkoff HR in Astros postseason history and the first since SS Carlos Correa in Game 5 of the 2020 ALCS.
- Alvarez is the fifth Astro to post a five RBI game in the postseason...also: Carlos Correa (2020 ALDS, G4), Alex Bregman (2019 WS, G4), Morgan Ensberg (2005 NLDS, G1), Carlos Beltrán (2004 NLDS, G5).

IN THE STANDINGS: At 106-56, the Astros finished their regular season with the best record in the AL and the second-best record in the Majors, trailing only the Dodgers (111-51)...the Astros won the AL West by 16.0 games over the second-place Mariners to give themselves their second consecutive division title and their fifth in the last six seasons.

 AL STANDINGS
 AL WEST

 1. HOU: 106-56 1. HOU: 106-56

 2. NYY: 99-63 7.0
 2. SEA: 90-72 16.0

 3. CLE/TOR: 92-70 14.0
 3. LAA: 73-89 33.0

THE #1 SEED: By finishing with the best record in the AL, the Astros clinched homefield advantage throughout the AL postseason...this season marks the third time in franchise history for the Astros to own the best record in their league (also, 1980 and 2019).

PILING UP WINS: The Astros 106 wins were the second-most in franchise history, trailing only the 2019 club's 107-win total...the Astros have won 435 games over the last six seasons (2017-22), the second-highest total in the Majors, trailing only the Dodgers (562).

 MINS IN CLUB HISTORY

 1. 2019 Astros: 107-55
 1. Dodgers: 562

 2. 2022 Astros: 106-56
 2. Astros: 541

 3. 2018 Astros: 103-59
 3. Yankees: 518

100 CLUB: By reaching 100 wins this season, Elias says the Astros are the first club in AL history to reach 100 victories four times in a span of five full seasons (2017-19, 2022)...on the NL side, the Dodgers have also accomplished this feat, reaching 100 wins four times in the last five *full* seasons (2017-18, 2021-22).

HOUSTON * ASTROS

VS. THE WEST: The Astros dominated their division, going 51-25 vs. the AL West, including winning records against all four divisional foes, the Rangers (14-5), Angels (13-6), M's (12-7) and A's (12-7).

IN THE DAYTIME: The Astros 42-13 (.763) record in day games was tops in the Majors and ranked as the third best all-time in AL history, behind the 2011 Yankees (44-12, .786) and 2018 Red Sox (36-10, .783).

RUN IT BACK!: On Nov. 9, the Astros announced the signing of manager Dusty Baker to a one-year contract for the 2024 season...Baker has had a remarkable run of success with the Astros over his three seasons (2020-22), leading the club to the ALCS in 2020, the World Series in 2021 and to a World Series Championship in 2022.

AGE IS JUST A NUMBER: Astros manager Dusty Baker won his first World Series as a manager at the age of 73...according to STATS, Baker is the oldest manager or head coach in MLB, NBA, NFL or NHL history to win a championship.

AT THE HELM: By reaching 106 wins this season, Astros manager Dusty Baker became just the fourth manager in MLB history to win 100 games in both leagues, joining Sparky Anderson, Whitey Herzog and Tony LaRussa...in his career, this was Baker's ninth division title and his 12th postseason berth.

HALL OF FAME LIST: Astros skipper Dusty Baker won his 2,000th game as a manager on May 3 vs. SEA, and would finish his regular season with 2,093 managerial wins, which rank ninth in MLB history...all eight managers ahead of Baker on the all-time list are in the Hall of Fame

ALL-TIME MANAGER WINS LIST

1. Connie Mack 3731 6. Sparky Anderson 2194

2. Tony La Russa 2859 7. Bucky Harris 2158

3. John McGraw 2763 8. Joe McCarthy 2125 4. Bobby Cox 2504 9. Dusty Baker 2093

5. Joe Torre 2326 10. Walter Alston 2040

DUSTY IN THE POSTSEASON: Dusty Baker ranks fourth all-time in postseason managerial wins (51), including a 28-14 (.667) record with the Astros...Baker has the best postseason winning percentage in franchise history and his 28 postseason wins in just three seasons are tied for the most in franchise history (also, AJ Hinch).

ALL-TIME MANAGER WINS LIST (POSTSEASON)

1. Joe Torre 84-58

Bobby Cox 67-69

2. Tony La Russa 71-61

4. Dusty Baker 51-46

VS. THE BEST: The Astros went 35-20 (.636) vs. opponents that qualified for the postseason... additionally, the Astros were an AL-best 42-27 (.609) vs. opponents that finished .500 or better.

vs. NYY: 5-2 vs. SEA: 12-7 vs. TOR: 2-4 vs. NYM: 4-0 vs. TB: 5-1 vs. ATL: 1-2 vs. CLE: 4-3 vs. PHI: 2-1

FINISHING KICK: The Astros won 17 of their last 23 games and 19 of their last 26...their 22-9 (.710) record after Sept. 1 was tops in the Majors.

BEST MLB RECORDS AFTER SEPT. 1

1. Houston: 22-9 (.710)

2. Cleveland: 24-10 (.706)

3. Atlanta: 21-10 (.677)

CHASING 1000: The Astros earned their 1,000th win in Minute Maid Park regular season history in their penultimate game of the season on Oct. 4 vs. PHI...they are now 1,001-803 all-time in the regular season at the venue.

BBWAA FINALISTS: The Astros had two players named finalists for national BBWAA Awards: LF Yordan Alvarez (AL MVP) and RHP Justin Verlander (AL Cy Young)...Alvarez is in contention for his first career MVP Award, while Verlander is already a two-time Cy Young Award winner (2011, 2019)...the MVP winners will be announced on Thursday, Nov. 17.

BBWAA AWARDS: The Houston Chapter of the Baseball Writers Association of America announced the 2022 Astros award winners as below:

Astros MVP - LF Yordan Alvarez

Astros Pitcher of the Year - RHP Justin Verlander

Astros Rookie of the Year - SS Jeremy Peña

Darryl Kile Good Guy of the Year - C Martin Maldonado

Fred Hartman Award - Marian Harper

SILVER SLUGGERS: The Astros had two players earn Silver Sluggers this season, 2B Jose Altuve and DH Yordan Alvarez...for Altuve, this marks his sixth career Silver Slugger Award (2014-2018, 2022), which is the most in Astros franchise history, surpassing 2B Craig Biggio (catcher in 1989, second baseman in 1994-95, 1997-98)..for Alvarez, this is his first career Silver Slugger Award.

HOUSTON * ASTROS - GOLDE

GOLDEN GLOVERS: During the postseason, Rawlings named SS Jeremy Peña and RF Kyle Tucker the AL Gold Glove winners at their respective positions...for Peña, according to Elias, he became the first rookie shortstop in Major League history to earn a Gold Glove Award...Tucker is just the third Astros outfielder to win a Gold Glove, joining CF Michael Bourn (2009-10) and CF Cesar Cedeño (1972-76).

PENDING FREE AGENTS: Following the postseason, the Astros had nine players reach free agency: LF Michael Brantley, C Jason Castro, IF Aledmys Díaz, 1B Yuli Gurriel, 1B Trey Mancini, RHP Rafael Montero, LHP Will Smith, C Christian Vázquez and RHP Justin Verlander.

MONTERO RETURNS: On Nov. 15, the Astros announced that they had re-signed RHP Rafael Montero to a three-year contract...Montero recorded a career-low 2.37 ERA (18ER/68.1IP) with a 5-2 record along with 73 strikeouts, 14 saves and a 1.02 WHIP in a career-high 71 appearances this season.

FRANCE ADDED TO 40–MAN: On Nov. 15, the Astros added RHP J.P. France to the 40-man roster...France, 27, spent his entire season with Triple A Sugar Land, appearing in 34 games and making 15 starts...he posted a 3-4 record with a 3.90 ERA (48ER/110.2IP) with three saves, 136 strikeouts, a .233 opponent batting average and a 1.36 WHIP.

PITCHING IN: Astros pitchers won the Triple Crown in the AL, leading in wins (106), ERA (2.90) and K's (1,524)...they also led the AL in opp. avg. (.212), WHIP (1.09) and opp. OPS (.613)...the starters had the lowest ERA (2.95) among all AL rotations and their bullpen ERA (2.80) was the lowest in MLB.

ALL-TIME BESTS: The 2022 Astros pitching staff set franchise records for a full, 162-game season in ERA (2.90), opponent average (.212) and WHIP (1.09)...prior to this year, the franchise record for lowest staff ERA in a full season was 3.10, set by the 1980 club.

OFFENSIVE RANKINGS: The Astros ranked second in the AL in homers (214), third in OPS (.743), third in SLG (.424), third in runs (737), third in walks (528), fourth in doubles and fourth in OBP (.319)...the club also struck out the second-fewest times in the Majors (1179), trailing only the Guardians (1122).

ALL-STAR NOTEBOOK: In the 2022 All-Star Game at Dodger Stadium, LHP Framber Valdez hurled a scoreless inning in relief and became the first Astros pitcher in club history to earn a win in an All-Star Game...manager Dusty Baker also earned his first All-Star Game win in two tries...he is the third Astros manager to manage the Midsummer Classic, joining Phil Garner (2006) and AJ Hinch (2018)...the Astros had five players selected to the AL squad this season (Jose Altuve, Yordan Alvarez, Kyle Tucker, Framber Valdez, Justin Verlander)...the Astros 27 All-Star selections since 2017 are the most in the Majors in that span.

LIKE A FINE WINE: 39-year-old **RHP Justin Verlander** wonthe AL Cy Young after leading the AL in wins (18), ERA (1.75), WHIP (0.83), opponents OPS (.497) and opponent average (.186).

HALL OF FAME COMPANY: RHP Justin Verlander finished his season with a 1.75 ERA, which was the lowest posted by an Astros starting pitcher in a full season in club history, besting RHP Roger Clemens, who worked to a 1.87 ERA in 2005...additionally, Verlander's ERA was the lowest posted by an AL pitcher in a full season since the Red Sox RHP Pedro Martinez had a 1.74 ERA in his Cy Young season of 2000.

RECORD RUN: LHP Framber Valdez set a new MLB single-season record by registering 25 consecutive quality starts from April 25-Sept. 18...RHP Jacob deGrom had previously held the single-season record of 24 straight, which he set in 2018...Valdez's streak bested the previous franchise record set by RHP Mike Scott (20 straight in 1986).

INNINGS EATER: LHP Framber Valdez led the AL in innings (201.1) and led the Majors in quality starts (26)...also, he was the only AL pitcher with three complete games this season and became the first Astros pitcher to post three CG's in a single season since LHP Dallas Keuchel in 2015.

ASTROS FRONT OFFICE

2022 CLUB NOTES

THE MAN CAME AROUND: RHP Ryan Pressly retired 32 consecutive hitters spanning
parts of 10 appearances from June 25-July 28...a
few notes on Pressly's record-setting streak:

HOUSTON * ASTROS

 per Elias, the 32 consecutive batters retired is the Astros franchise record for a reliever...the previous record by an Astros reliever was 27 hitters, set down by RHP Dave Giusti from July 26-Aug. 14, 1965.

 Pressly's 32 straight batters retired also tied the club record by any pitcher, also only reached by RHP Justin Verlander, who did so from Sept. 1-7, 2019.

 Pressly's streak is the longest by an MLB reliever in a single season since RHP Yusmeiro Petit retired 39 straight for the Giants from June 18-Aug. 23, 2014.

 Pressly's streak began on June 25 at NYY when he hurled the final three outs of the Astros combined no-hitter in the Bronx.

STUD STANEK: RHP Ryne Stanek finished his season with a 1.15 ERA (7ER/54.2IP), which was the lowest in the AL among qualified relievers... his ERA also ranks as the lowest ERA in a single season by a reliever in club history, besting RHP Will Harris who worked to a 1.50 ERA in 2019.

POWER BROKER: LF Yordan Alvarez had an MVP-caliber season, hitting .306 with 37 HR and 97 RBI with a 1.019 OPS...in the AL, he ranked second in OBP (.406), SLG (.613) and OPS (1.019), third in HR (37), fourth in runs (95), and tied for fifth in RBI (97)...additionally, he ranked second in the Majors in hard-hit percentage (59.8%).

ALL-STAR ALTUVE: 2B Jose Altuve was named the All-Star Game starter at second base via the fan vote...this marked his eighth career All-Star Game selection, a club record, besting 2B Craig Biggio, who was selected seven times in his Hall of Fame career...Altuve did not play in All-Star Game while nursing an injury.

ALTUVE'S ROUND NUMBERS: 2B Jose Altuve finished his season with a .300 average and a .920 OPS...Altuve has hit .300 for a full season six times in his career (2014-18, 2022) and has posted an OPS over .900 four times (2016-17, 2019, 2022).

LEADING MAN: 2B Jose Altuve led all American League leadoff hitters in runs (103), hits (158), doubles (39), homers (28) and walks (66)...Altuve hit 12 leadoff homers this season, which tied the franchise record for a single season, also reached by **CF George Springer** in 2019.

KING TUCK: RF Kyle Tucker hit exactly 30 home runs this season, the same number he hit in 2021...Tucker's 107 RBI were a career high and marked the most by an Astros full-time outfielder since **LF Carlos Lee** drove in 115 back in 2007.

POWER + SPEED: LF Kyle Tucker was the only MLB player with 30+ HR and 25+ steals... those two totals have only been reached by one other player in the same season in Astros history: 1B Jeff Bagwell (1997, 1999).

LEFT-ON-LEFT: RF Kyle Tucker hit 12 home runs off left-handed pitchers this season, which tied the Astros single-season record for homers by a lefty off a lefty, set in 2021 by both Tucker and **LF Yordan Alvarez**.

ROOKIE BOMBS: SS Jeremy Peña hit 22 homers this season, becoming just the third rookie in franchise history to hit 22 longballs in a single season...others on that list: **Yordan Alvarez** (27 HR in 2019) and **Carlos Correa** (22 HR in 2015).

MILB PLAYERS OF THE YEAR: RHP Hunter Brown and C Yainer Diaz were named the club's Minor League Pitcher and Player of the Year...both were September call-ups for the Astros, with Brown excelling in his limited MLB action with a 0.89 ERA (2ER/20.1IP) in seven games (two starts).

10 STRAIGHT: With a 3-1 win on Opening Day, April 7 vs. LAA, the Astros have won 10 straight games on Opening Day (2013-22), which ties as the longest streak in Major League history...**2B Jose Altuve** has been a part of all 10 of those victories, as he's now 10-1 in Opening Days in his illustrious career.

THAT'S IMMACULATE: According to MLB. com, the Astros made MLB history on June 15 at TEX, becoming the first team to have two pitchers toss immaculate innings in the same game, accomplished by RHP Luis Garcia (2nd inning) and RHP Phil Maton (7th)...the two turned the trick on the same group of three hitters: Nathaniel Lowe, Ezequiel Duran and Brad Miller...these marked the eighth and ninth immaculate innings in Astros history, last accomplished by RHP Will Harris on Sept. 27, 2019 at LAA.

ABOUT THE NO-NO: On June 15 at NYY, the Astros tossed their 14th no-hitter in club history and their third combined no-hitter...it also marked the 18th combined no-hitter in MLB history...a few notes on the day:

ON*ASTROS

- RHP Cristian Javier (7IP), RHP Hector Neris (1IP) and RHP Ryan Pressly (1IP) combined for the no-hitter with C Martin Maldonado behind the dish.
- Javier struck out 13, which was the most strikeouts by any pitcher against the Yankees this season.
- the no-hitter marked the Astros first combined no-hitter since RHP Aaron Sanchez, RHP Will Harris, RHP Joe Biagini and RHP Chris Devenski turned the trick on Aug. 3, 2019 vs. SEA...Maldonado was also behind the plate for this combined no-hitter, making him the first catcher in MLB history to catch multiple combined no-hitters.
- the no-hitter was the Astros second in their franchise history in the Bronx...the first was June 11, 2003 at old Yankee Stadium...that was also a combined no-hitter that featured six pitchers: RHP Roy Oswalt, RHP Peter Munro, RHP Kirk Saarloos, RHP Brad Lidge, RHP Octavio Dotel and LHP Billy Wagner.
- the Yankees have only been no-hit twice dating back to the 1959 season, both done by the Astros (2003, 2022).

K KINGS: With 20 strikeouts on July 3 vs. LAA, the Astros tied the MLB record for a 9.0-inning game, becoming the eighth team in MLB history to accomplish the feat, most recently done by the White Sox on April 28, 2019 vs. DET...the 20 strikeouts in a 9.0-inning game was a franchise record, besting their previous record of 19, which was last reached on Aug. 28, 2019 vs. TB...additionally, per Elias, the Astros recorded 48 strikeouts in their three-game series against the Angels from July 1-3, the most ever posted in a single three-game series in MLB history.

UVALDE STRONG: on Aug. 14, the Astros hosted the community of Uvalde, TX, at Minute Maid Park....prior to the game, Astros Owner and Chairman Jim Crane was joined by **Dusty Baker**, **Jose Altuve**, **Alex Bregman** and **Lance McCullers**, **Jr.**, all of whom took part in a Q&A session hosted by **Todd Kalas** with a large group from Uvalde...overall, the Astros donated 3,500 tickets to the Uvalde community and provided 10 buses for the families and staff connected to those that were affected by the shooting at Robb Elementary School earlier this year...the Astros Foundation visited Uvalde on July 8 and have committed to the continued support for healing of the community through the game of baseball.

HOUSTON OPEN CROWNS CHAMPION: On Nov. 13, Tony Finau was crowned the winner of the 2022 Cadence Bank Houston Open...this year's tournament represents the fourth year the Astros Golf Foundation has hosted this premier PGATOUR event and third at its permanent home, Memorial Park Golf Course in the heart of Houston...one of the most significant benefits of the Cadence Bank Houston Open is its positive civic and economic impact on the Houston community... overall, thanks to the generous contributions of corporate partners, community leaders and fans, this year's tournament anticipates delivering over \$6 million in total charitable proceeds to various local initiatives via the Astros Foundation.

DIAMOND DREAMS: On Nov. 18, the Astros Foundation is hosting the seventh annual Diamond Dreams Gala presented by Chevron, featuring legendary Grammy Award-winning R&B group Boyz II Men on the field of Minute Maid Park...the charitable event will benefit the Astros Foundation as well as New Hope Housing, an organization combating homelessness by providing housing and support service for those in need.

	C#	0	W-L/Score	D	D	GB	A-4 DOD	O DOD	Save	Atten.	II A44
<u>Date</u> 1/7	1	Opp. @LAA	W-L/Score W 3-1	Record 1-0	Pos. 1st	- GB	Valdez (1-0)	Opp. POR Ohtani (0-1)	Pressly (1)	44,723	Hm. Atten
1/8	2	@LAA @LAA	W 13-6	2-0	1st	(0.5)	Montero (1-0)	Ortega (0-1)	riessiy (1)	44,723	
									-		-
/9	3	@LAA	L 0-2	2-1	2nd	0.5	Verlander (0-1)	Syndergaard (1-0)	Iglesias (1)	36,139	-
/10	4	@LAA	W 4-1	3-1	1st	(1.0)	Urquidy (1-0)	Suarez (0-1)	Pressly (2)	41,253	-
1/12	5	@ARI	W 2-1	4-1	1st	(1.5)	Neris (1-0)	Melancon (0-1)	Pressly (3)	17,674	-
1/13	6	@ARI	L 2-3 (10)	4-2	1st	(0.5)	Pressly (0-1)	Pérez (1-1)	-	12,660	-
/15	7	@SEA	L 1-11	4-3	1st	(0.5)	Odorizzi (0-1)	Gonzales (1-1)	-	45,023	-
/16	8	@SEA	W 4-0	5-3	1st	(0.5)	Verlander (1-1)	Flexen (0-2)	-	38,504	-
1/17	9	@SEA	L 2-7	5-4	2nd	0.5	Urquidy (1-1)	Brash (1-1)	-	26,583	-
1/18	10	LAA	W 8-3	6-4	1st	(0.5)	Garcia (1-0)	Lorenzen (1-1)	-	42,646*	42,646
4/19	11	LAA	L 2-7	6-5	3rd	0.5	Valdez (1-1)	Ortega (1-1)	-	30,212	72,858
1/20	12	LAA	L 0-6	6-6	4th	1.5	Odorizzi (0-2)	Ohtani (1-2)	Charles of the State of the Sta	29,049	101,907
1/22	13	TOR	L 3-4	6-7	4th	1.5	Neris (1-1)	Mayza (1-0)	Romano (8)	36,757	138,664
1/23	14	TOR	L 2-3	6-8	4th	2.5	Taylor (0-1)	Manoah (3-0)	Cimber (1)	36,075	174,739
4/24	15	TOR	W 8-7 (10)	7-8	4th	2.5	Taylor (1-1)	Romano (0-1)	-	39.534	214,273

			GOLDEN E MPS	T		. 20		AT THE DYNA	SIII	ns - G	OLDEN ERA S
					202	22 AS	TROS DA	/-BY-DAY			
Date		Орр.	W-L/Score		Pos.	GB	Astros POR	Opp. POR	Save	Atten.	Hm. Atten.
4/25 4/26	16 17	@TEX @TEX	L 2-6 W 5-1	7-9 8-9	4th 4th	3.0 3.0	Maton (0-1) Odorizzi (1-2)	Moore (1-0) Hearn (0-2)	-	17,420 16,469	-
	18	@TEX	W 4-3	9-9	4th	2.5	Javier (1-0)	Martin (0-2)	Stanek (1)	20,399	-
4/28	19	@TEX	W 3-2	10-9	3rd	2.5	Verlander (2-1)	Bush (0-1)	Montero (1)	19,484	-
	20	@TOR	W 11-7	11-9	T-2nd	2.5	Urquidy (2-1)	Thornton (0-2)	- (40)	35,066	-
4/30 5/1	21 22	@TOR @TOR	L 1-2 L 2-3	11-10 11-11	T-2nd 3rd	2.5 3.5	Garcia (1-1) Valdez (1-2)	Berrios (2-0) Gausman (2-1)	Romano (10) Romano (11)	40,732 31,802	-
5/2	23	SEA	W 3-0	12-11	2nd	2.5	Odorizzi (2-2)	Gonzales (1-3)	Montero (2)	27,321	241,594
5/3	24	SEA	W 4-0	13-11	2nd	1.5	Javier (2-0)	Flexen (1-4)	-	23,796	265,390
5/4	25	SEA	W 7-2	14-11	2nd	1.5	Verlander (3-1)	Brash (1-3)	-	24,110	289,500
5/5 5/6	26 27	DET DET	W 3-2 W 3-2	15-11 16-11	2nd 2nd	1.5 1.5	Pressly (1-1) Garcia (2-1)	Soto (1-2) Brieske (0-2)	- Montero (3)	24,116 38,020	313,616 351,636
5/7	28	DET	W 3-2	17-11	2nd 2nd	0.5	Abreu (1-0)	Fulmer (1-1)	Pressly (4)	34,109	385,745
5/8	29	DET	W 5-0	18-11	2nd	1.0	Odorizzi (3-2)	Hutchison (0-3)	-	36,934	422,679
	30	@MIN	W 5-0	19-11	2nd	1.0	Verlander (4-1)	Ryan (3-2)	-	16,156	-
5/11 5/12	31	@MIN @MIN	W 11-3 W 5-0	20-11 21-11	T-1st 1st	0.5	Abreu (2-0) Garcia (3-1)	Archer (0-1) Winder (2-1)		16.019	
	33	@MIN @WSH	W 5-0 W 6-1	21-11	1st 1st	0.5	Valdez (2-2)	Winder (2-1) Gray (4-3)		16,918 18,433	-
	34	@WSH	L 6-13	22-12	T-1st	-	Javier (2-1)	Rogers (2-2)	-	22,949	-
	35	@WSH	W 8-0	23-12	T-1st	-	Verlander (5-1)	Corbin (0-6)	-	25,915	-
	36	@BOS	L 3-6 W 13-4	23-13	T-1st	(1.0)	Neris (1-2)	Strahm (2-1)	Robles (2)	29,706	-
	37 38	@BOS @BOS	W 13-4 L 1-5	24-13 24-14	1st 1st	(1.0) (1.0)	Urquidy (3-1) Garcia (3-2)	Eovaldi (1-2) Pivetta (2-4)		27,328 31,717	
	39	TEX	W 5-1	25-14	1st	(1.5)	Valdez (3-2)	Otto (1-2)		34,593	457,272
5/20	40	TEX	L 0-3	25-15	1st	(1.5)	Javier (2-2)	Pérez (3-2)	· .	35,294	492,566
	41	TEX	W 2-1	26-15	1st	(1.5)	Verlander (6-1)	Gray (1-2)	Pressly (5)	37,187	529,753
	42 43	TEX CLE	W 5-2 L 1-6	27-15 27-16	1st 1st	(1.5) (1.0)	Urquidy (4-1) Garcia (3-3)	Hearn (2-3) McKenzie (3-3)	Pressly (6)	38,745 28,284	568,498 596,782
	44	CLE	W 7-3	28-16	1st	(1.0)	Valdez (4-2)	Plesac (1-4)	-	26,621	623,403
	45	CLE	W 2-1	29-16	1st	(2.5)	Javier (3-2)	Quantrill (1-3)	Pressly (7)	25,412	648,815
	46	@SEA	L 1-6	29-17	1st	(2.5)	Verlander (6-2)	Flexen (2-6)	-	26,017	-
5/28 5/29	47 48	@SEA @SEA	L 0-6 W 2-1	29-18 30-18	1st 1st	(2.5) (3.5)	Urquidy(4-2) Montero (2-0)	Gilbert (5-2) Gonzales (3-5)	- Pressly (8)	24,007 28,986	-
	49	@OAK	W 5-1	31-18	1st	(4.0)	Valdez (5-2)	Blackburn (5-1)	-	8,753	-
	50	@OAK	W 3-1	32-18	1st	(5.0)	Montero (3-0)	Montas (2-5)	Pressly (9)	3,469	-
6/1	51	@OAK	W 5-4	33-18	1st	(6.5)	Abreu (3-0)	Jiménez (2-3)	Pressly (10)	5,189	-
	52	@KC	W 10-3	34-18	1st	(7.5)	Urquidy (5-2)	Singer (2-1)	-	22,516	-
6/4 6/5	53 54	@KC @KC	L 0-6 W 7-4	34-19 35-19	1st 1st	(7.5) (8.5)	Garcia (3-4) Valdez (6-2)	Snider (4-2) Heasley (0-3)	- Montero (4)	14,663 12,776	
6/6	55	SEA	L 4-7	35-20	1st	(8.5)	Javier (3-3)	Ray (5-6)	Castillo (3)	27,521	676,336
6/7	56	SEA	W 4-1	36-20	1st	(9.5)	Verlander (7-2)	Flexen (2-7)	Pressly (11)	30,583	706,919
6/8	57	SEA	L 3-6	36-21	1st	(9.0)	Urquidy (3-5)	Gilbert (6-2)	Castillo (4)	23,752	730,671
	58 59	MIA MIA	L 4-7 L 1-5	36-22 36-23	1st 1st	(9.0) (8.0)	Garcia (3-5) Valdez (6-3)	Sulser (1-3) Garrett (1-1)	Scott (4)	34,163 31,379	764,834 796,213
	60	MIA	W 9-4	37-23	1st	(8.5)	Verlander (8-2)	Cabrera (2-1)	-	29,341	825,554
6/13	61	@TEX	L 3-5	37-24	1st	(7.5)	Neris (1-3)	Burke (4-1)	Moore (1)	29,805	-
	62	@TEX	W 4-3	38-24	1st	(8.5)	Abreu (4-0)	King (1-3)	Pressly (12)	29,370	
	63 64	@TEX CWS	W 9-2 W 13-3	39-24 40-24	1st 1st	(9.0) (9.0)	Garcia (4-5) Valdez (7-3)	Miller (0-1) Giolito (4-3)		24,992 35,467	- 861,021
	65	CWS	L 0-7	40-25	1st	(9.0)	Verlander (8-3)	Cueto (1-3)	-	36,747	897,768
	66	CWS	W 4-3	41-25	1st	(10.0)	Javier (4-3)	Kopech (2-3)	Pressly (13)	37,709	935,477
	67	NYM	W 8-2	42-25	1st	(10.0)	Urquidy (6-3)	Williams (1-4)	- Drocel: (1.4)	35,140	970,617
	68 69	NYM @NYY	W 5-3 L 6-7	43-25 43-26	1st 1st	(10.0)	Garcia (5-5) Pressly (1-2)	Carrasco (8-3) Castro (4-0)	Pressly (14)	35,415 44,071	1,006,032
	70	@NYY	W 3-1	44-26	1st	(10.5)	Verlander (9-3)	Severino (4-2)	Montero (5)	47,528	-
	71	@NYY	W 3-0	45-26	1st	(10.5)	Javier (5-3)	Cole (6-2)	Pressly (15)	45,076	-
	72	@NYY	L 3-6 (10)	45-27	1st	(10.0)	Martinez (0-1)	King (5-1)	-	44,028	-
6/28 6/29	73 74	@NYM @NYM	W 9-1 W 2-0	46-27 47-27	1st 1st	(10.0) (11.0)	Valdez (8-3) Verlander (10-3)	Carrasco (8-4) Smith (1-2)	- Pressly (16)	36,673 29,230	-
6/30		NYY	W 2-0 W 2-1	48-27	1st	(11.5)	Garcia (6-5)	Severino (4-3)	Pressly (10)	40,674*	1,046,706
7/1	76	LAA	W 8-1	49-27	1st	(12.5)	Javier (6-3)	Lorenzen (6-6)	-/	36,420	1,083,126
	77	LAA	W 9-1	50-27	1st	(12.5)	Urquidy (7-3)	Sandoval (3-3)	1-	35,332	1,118,458
	78 79	LAA KC	W 4-2 W 7-6	51-27	1st 1st	(13.5) (13.5)	Pressly (2-2) Stanek (1-0)	Tepera (1-2) Barlow (2-2)	1	36,048 33,936	1,154,506 1,188,442
	80	KC	W 7-6 W 9-7	52-27 53-27	1st	(13.5)	Garcia (7-5)	Greinke (2-5)	- Montero (6)	28,762	1,188,442
	81	KC	L 4-7	53-28	1st	(13.0)	Javier (6-4)	Keller (4-9)	Barlow (13)	26,534	1,243,738
7/7	82	KC	W 5-2	54-28	1st	(13.0)	Verlander (11-3)		Pressly (18)	36,067	1,279,805
	83	@OAK	W 8-3	55-28	1st	(13.0)	Urquidy (8-3)	Blackburn (6-4)	-	6,012	-
7/9 7/10	84 85	@OAK	L 2-3 W 6-1	55-29 56-29	1st 1st	(12.0) (12.0)	Valdez (8-4) Odorizzi (4-2)	Logue (3-4) Irvin (3-7)	Trivino (7)	10,058 10,195	
7/10		@OAK @LAA	W 6-1	56-29 57-29	1st	(12.0)	Neris (2-3)	Iglesias (2-6)	Pressly (19)	27,180	-
7/13		@LAA	L 1-7	57-30	1st	(11.0)	Javier (6-5)	Ohtani (9-4)	-	27,803	-
7/14		@LAA	W 3-2 (10)	58-30	1st	(11.0)	Pressly (3-2)	Loup (0-3)	-	34,496	1
	89	OAK	L 1-5	58-31	1st	(10.0)	Urquidy (8-4)	Irvin (4-7)	-	39,434	1,319,239
7/16 7/17	90 91	OAK	W 5-0 L 3-4	59-31 59-32	1st 1st	(10.0)	Verlander (12-3) Montero (3-1)	Koenig (1-3) Puk (2-1)	Trivino (8)	39,125 34,534	1,358,364 1,392,898
			ne (Dodger Sta			(-10)			(0)	,	.,,-,-

2022 ASTROS DAY-BY-DAY

HE HEAD WE'RE WEIGHT THE WEIGHT

20 CEMENT THE DY

i	Date	G#	Орр.	W-L/Score	Record	Pos.	GB	Astros POR	Opp. POR	Save	Atten.	Hm. Atten.
	7/21	92	NYY (1)	W 3-2	60-32	1st	(9.5)	Neris (3-3)	King (6-3)	_	36,225	1,429,123
	7/21	93	NYY (2)	W 7-5	61-32	1st	(10.0)	Garcia (8-5)	Germán (0-1)	Montero (7)	39,342	1,468,465
	7/22	94	@SEA	W 5-2	62-32	1st	(11.0)	Urquidy (9-4)	Gonzales (5-10)	Neris (1)	45,290	-
	7/23	95	@SEA	W 3-1	63-32	1st	(12.0)	Verlander (13-3)	Gilbert (10-4)	Abreu (1)	43,197	-
	7/24	96	@SEA	W 8-5	64-32	1st	(13.0)	Valdez (9-4)	Ray (8-7)	Pressly (20)	34,827	-
	7/25	97	@OAK	L 5-7	64-33	1st	(12.0)	Odorizzi (4-3)	Oller (1-3)	Trivino (9)	4,105	-
	7/26	98	@OAK	L 3-5	64-34	1st	(11.0)	Garcia (8-6)	Montas (4-9)	Trivino (10)	5,130	-
	7/27	99	@OAK	L 2-4	64-35	1st	(10.0)	Javier (6-6)	Irvin (6-7)	Puk (2)	9,367	-
	7/28	100	SEA	W 4-2	65-35	1st	(11.0)	Montero (4-1)	Muñoz (0-1)	Pressly (21)	29,799	1,498,264
	7/29	101	SEA	W 11-1	66-35	1st	(12.0)		Ray (8-8)	-	38,497	1,536,761
	7/30	102	SEA	L 4-5	66-36	1st	(11.0)	Pressly (3-3)	Swanson (2-0)	Sewald (13)	37,385	1,574,146
	7/31	103	SEA	W 3-2 (10)	67-36	1st	(12.0)	Neris (4-3)	Bernardino (0-1)	-	35,773	1,609,919
	8/1 8/2	104 105	BOS BOS	L 2-3 L 1-2	67-37 67-38	1st 1st	(12.0) (11.0)	Garcia (8-7)	Eovaldi (5-3) Crawford (3-3)	Houck (7)	35,185 31,229	1,645,104
	8/3	105	BOS	W 6-1	68-38	1st	(11.0)	Javier (6-7) Urquidy (10-4)	Hill (4-5)	Houck (8)	32,295	1,676,333 1,708,628
	8/4	107	@CLE	W 6-0	69-38	1st	(11.5)	Verlander (15-3)		_	16,808	1,700,020
	8/5	108	@CLE	W 9-3	70-38	1st	(12.5)	Valdez (10-4)	Gaddis (0-1)	_	24,712	_
	8/6	109	@CLE	L 1-4	70-39	1st	(12.0)	Garcia (8-8)	Quantrill (8-5)	_	25,327	_
	8/7	110	@CLE	L 0-1	70-40	1st	(11.5)	Javier (6-8)	McKenzie (8-8)	Clase (24)	22,688	_
	8/9	111	TEX	W 7-5	71-40	1st	(11.5)	Urquidy (11-4)	Pérez (9-3)	Pressly (22)	30,629	1,739,257
	8/10	112	TEX	L 4-8 (10)	71-41	1st	(10.5)	Maton (0-2)	Hearn (5-6)	-	26,670	1,765,927
	8/11	113	TEX	W 7-3	72-41	1st	(11.0)	Valdez (11-4)	Ragans (0-1)	-	30,872	1,796,799
	8/12	114	OAK	W 7-5	73-41	1st	(11.0)	Garcia (9-8)	Moll (2-1)	Neris (2)	31,230	1,828,029
	8/13	115	OAK	W 8-0	74-41	1st	(12.0)	McCullers (1-0)	Logue (3-6)	-	34,078	1,862,107
	8/14	116	OAK	W 6-3	75-41	1st	(13.0)	Javier (7-8)	Irvin (6-10)	Pressly (23)	38,906	1,901,013
	8/15	117	@CWS	L 2-4	75-42	1st	(12.0)	Montero (4-2)	Cueto (5-5)	Hendriks (26)	18,205	-
	8/16	118	@CWS	L 3-4	75-43	1st	(11.0)	Neris (4-4)	Lambert (1-2)	Hendriks (27)	23,476	-
	8/17	119	@CWS	W 3-2	76-43	1st	(11.0)	Valdez (12-4)	Kopech (4-9)	Pressly (24)	24,671	-
	8/18	120	@CWS	W 21-5	77-43	1st	(11.5)	Garcia (10-8)	Giolito (9-7)	-	24,407	-
	8/19	121 122	@ATL @ATI	L 2-6	77-44 77-45	1st 1st	(10.5)	McCullers (1-1)	Wright (15-5)	-	42,837	-
	8/20 8/21	122	@ATL @ATI	L 4-5 (11) W 5-4	77-45 78-45	1st	(10.5) (11.5)	Stanek (1-1) Urquidy (12-4)	Stephens (2-2) Lee (3-1)	Pressly (25)	42,893 42,531	-
	8/23	124	MIN	W 4-2	79-45	1st	(11.5)	Verlander (16-3)		Abreu (2)	32,639	1,933,652
	8/24	125	MIN	W 5-3	80-45	1st	(12.5)	Valdez (13-4)	Bundy (7-6)	- Abicu (2)	27,070	1,960,722
	8/25	126	MIN	W 6-3	81-45	1st	(12.5)	Garcia (11-8)	Archer (2-7)	Montero (8)	33,320	1,994,042
	8/26	127	BAL	L 0-2	81-46	1st	(11.5)	Javier (7-9)	Bradish (2-5)	Tate (3)	31,035	2,025,077
	8/27	128	BAL	L 1-3	81-47	1st	(11.5)	Urquidy (12-5)	Kremer (6-4)	Bautista (10)	34,526	2.059.603
	8/28	129	BAL	W 3-1	82-47	1st	(11.5)	Stanek (2-1)	Voth (4-2)	Montero (9)	31,559	2,091,162
	8/30	130	@TEX	W 4-2	83-47	1st	(11.5)	Valdez (14-4)	Dunning (3-7)	Neris (3)	25,566	-
	8/31	131	@TEX	W 5-3	84-47	1st	(11.5)	Javier (8-9)	Pérez (10-5)	Montero (10)	19,607	-
	9/2	132	@LAA	W 4-2	85-47	1st	(11.0)		Detmers (5-5)	Montero (11)	22,464	-
	9/3	133	@LAA	L 1-2 (12)	85-48	1st	(10.0)	Smith (0-2)	Tepera (3-2)	-	38,244	-
	9/4	134	@LAA	W 9-1	86-48	1st	(10.0)	Urquidy (13-5)	Davidson (2-5)	-	28,179	-
	9/5	135	TEX	W 1-0	87-48	1st	(11.0)	Brown (1-0)	Pérez (10-6)	Montero (12)	35,162	2,126,324
	9/6	136	TEX	L 3-4	87-49	1st	(10.0)	Valdez (14-5)	Hearn (6-7)	Leclerc (3)	26,803	2,153,127
	9/7 9/9	137 138	TEX LAA	W 4-3 (10) W 4-3	88-49 89-49	1st 1st	(11.0) (12.0)	Neris (5-4) McCullers Jr. (3-1)	Hernández (1-2)	- Pressly (26)	26,239 33,509	2,179,366
	9/10	139	LAA	L 1-6	89-49	1st	(11.0)	Urquidy (13-6)	Ohtani (12-8)	riessiy (20)	38,533	2,212,875 2,251,408
	9/11	140	LAA	W 12-4	90-50	1st	(11.0)	Garcia (12-8)	Davidson (2-6)		32,901	2,284,309
	9/12	141	@DET	W 7-0	91-50	1st	(11.5)	Valdez (15-5)	Rodriguez (3-5)	-	13,054	-
	9/13	142	@DET	W 6-3	92-50	1st	(12.5)	Brown (2-0)	Hutchinson (2-8)	Pressly (27)	13,820	_
	9/14	143	@DET	W 2-1	93-50	1st	(12.5)	Javier (9-9)	Wentz (1-2)	Pressly (28)	13,947	-
	9/15	144	OAK	W 5-2	94-50	1st	(13.0)	Martinez (1-1)	Payamps (3-6)	Montero (13)	26,543	2,310,852
	9/16	145	OAK	W 5-0	95-50	1st	(14.0)	Verlander (17-3)	Martinez (4-5)	-	33,850	2,344,702
	9/17	146	OAK	L 5-8	95-51	1st	(14.0)	Irvin (9-11)	Urquidy (13-7)	Acevedo (2)	33,419	2,378,121
	9/18	147	OAK	W 11-2	96-51	1st	(15.0)	Valdez (16-5)	Waldichuk (0-2)	-	30,375	2,408,496
	9/19	148	@TB	W 4-0	97-51	1st	(15.0)	Garcia (13-8)	Rasmussen (10-6) -		-	
	9/20	149	@TB	W 5-0	98-51	1st	(16.0)	Javier (10-9)	McClanahan (12-6) Pr		8,992	-
	9/21	150	@TB	W 5-2	99-51	1st	(17.0)	McCullers Jr. (4-1)	Raley (1-2)	Pressly (30)	9,293	-
	9/22	151	@BAL	L 0-2	99-52	1st	(16.0)	Verlander (17-4)		Bautista (15)	16,417	-
	9/23 9/24	152 153	@BAL @BAL	L 0-6 W 11-10	99-53 100-53	1st 1st	(16.0) (16.0)	Urquidy (13-8) Montero (5-2)	Kremer (8-5) Bautista (4-4)	Procely (21)	22,833 22,546	
	9/24	154	@BAL	W 6-3 (11)	100-53	1st	(17.0)	Neris (6-4)	Akin (3-3)	Pressly (31)	24,449	
	9/27	155	ARI	W 10-2	101-53	1st	(18.0)	Garcia (14-8)	Davies (2-5)	_	37,480	2,445,976
	9/28	156	ARI	L 2-5 (10)	102-55	1st	(16.5)	Smith (0-3)	Moronta (2-1)	Melancon (18)		2,481,646
	9/30	157	TB	L 3-7	102-55	1st	(15.5)	Valdez (16-6)	Rasmussen (11-7)	-	37,349	2,518,995
	10/1	158	ТВ	W 2-1	103-55	1st	(15.5)	Javier (11-9)	McClanahan (12-8)	Pressly (32)	37,406	2,556,401
	10/2	159	ТВ	W 3-1	104-55	1st	(16.5)	Garcia (15-8)	Kluber (10-10)	Montero (14)	35,809	2,592,210
	10/3	160	PHI	L 0-3	104-56	1st	(16.5)	McCullers Jr. (4-2)	Nola (11-13)	Eflin (1)	32,324	2,624,534
	10/4	161	PHI	W 10-0	105-56	1st	(16.0)	Verlander (18-4)	Suarez (10-7)	-	32,032	2,656,566
	10/5	162	PHI	W 3-2	106-56	1st	(16.0)	Valdez (17-6)	Plassmeyer (0-1)	Pressly (33)	32,432	2,688,998

O HOUSTON *ASTROS OF GOLDEN WAS RESERVED TO THE RESERVED TO TH

ABOUT THE	· UPICIUI
	MA MOTOTAL

	uv-
Overall Record:	
Home Record:	
with Roof Open:	
with Roof Closed:	
with Roof Open/Closed:	
Road Record:	
Final Streak:	
Last Homestand:	
Last Road Trip:	
Last 5 Games:	
Last 10 Games:	
Series Record:	33-13-6
Sweeps:	
When Scoring 4 or More Runs:	
When Scoring 3 or Fewer Runs:	
Shutouts:	
In One-Run Games:	28-16
In Two-Run Games:	19-9
vs. Left-Handed Starters:	
vs. Right-Handed Starters:	64-44
During the Day:	42-13
At Night:	64-43
When Scoring First:	82-17
Opponent Scores First:	24-39
Outhit Opponent:	80-14
Outhit by Opponent:	18-36
Equal Hits:	8-6
When Hitting Home Run:	86-27
No Home Runs:	20-29
Walkoff Home Runs:	3-2
Come-from-Behind Wins:	29
Largest Comeback:	5
Losses After Leading:	25
Last At-Bat Wins:	
Largest Blown Lead:	3
Extra-Inning Games:	5-6
Different Batting Orders:	131
After Six Innings:	
Lead: 87-8Tied: 14-7	Trail: 5-41
After Seven Innings:	
Lead: 89-5Tied: 12-9	Trail: 5-42
After Fight Innings:	
Lead: 93-2Tied: 11-7	Trail: 2-47

HIGHS AND LOWS

GENERAL	
Longest Winning Streak	11, 5/2-13
Longest Winning Streak, Home	9 (2x), 6/19-7/5
Longest Winning Streak, Road	7, 9/4-21
Most Consecutive Losses	4, 4-19-23
Most Consecutive Losses, Home	4, 4/19-23
Most Consecutive Losses, Road	4, 8/6-8/16
Longest Game, Time	4:11, 9/3 at LAA
Shortest Game, Time	2:27, 7/27 at OAk
Longest Game, Innings	12, 9/3 at LAA
Best Homestand, Percentage	1.000 (7-0), 5/2-5/8
Worst Homestand, Percentage	333, (1-2), 7/15-17
Best Road Trip Percentage	1.000 (3-0), 9/12-9/14
Worst Road Trip Percentage	428 (3-4),8/15-21
Most Runners Left on Base	13, 5/10 at MIN
Double Plays Turned	3 (3x), last, 8/17 at CWS
Opponent Double Plays Turned	4 (2x),last, 10/5 vs. PH
Most Errors	3 (2x), last, 9/6 vs. TEX
Largest Margin of Victory	
Largest Margin of Defeat	10, 11-1, 4/15 at SEA
Biggest Comeback to Win 5, 7/4 v	s. KC (trailed 5-0 in 3rd, won 7-6
Most Games Over .500	50, 106-56 after 10/5 vs. PH
Biggest Lead Lost to Lose	3 (4x), last, 9/17 vs. OAF
Highest Attendance, Home	42,646, 4/18 vs. LAA
Highest Attendance, Road	47,528, 6/24 at NYY

HIGHS AND LOWS

Most Runs, Game	21, 8/18 at CWS
Fewest Runs, Game	0 (11x), last, 10/3 vs. PH
Most Runs, Inning10, 6	/17 vs. CWS (7th inning)
Most Hits, Game	25, 8/18 at CWS
Most Hits, Inning8 (4x), last, 6	/17 vs. CWS (7th inning)
Fewest Hits, Game	1, 4/20 vs. LAA
Most Doubles, Game	5 (5x), last, 10/4 vs. PH
Most Triples, Game	2, 8/13 vs. OAK
Most Homers, Game	.6, (2x), last, 5/17 at BOS
Most Consecutive Games, Homer	9 (2x), last, 9/13-9/21
Most Consecutive Games, No Homer	3 (5x), last, 8/31-9/3

Most Total Bases, Game......42, 8/18 at CWS Fewest Walks, Game 0 (7x), last, 9/22 at BAL Most Strikeouts, Game .. Fewest Strikeouts, Game Most Stolen Bases, Game...... Most Opponent Stolen Bases, Game......4, 6/11 vs. MIA Longest Scoreless Inning Streak20.1, 9/22-24

Most Extra-Base Hits, Game......9 (2x), last, 8/18 at CWS Fewest Extra-Base Hits, Game...... 0 (10x), last, 10/3 vs. PHI

INDIVIDUAL BATTING

TEAM BATTING

Most At-Bats, Game
Most Runs, Game4 (3x), last, Altuve, 9/27 vs. ARI
Most Hits, Game4 (5x), last, Maldonado, 9/2 at LAA
Most Consecutive Hits (in ABs)5 (2x), last, Alvarez, 9/15-16
Most Doubles, Game3, Alvarez, 10/4 vs. PHI
Most Triples, Game1 (13x), last, Hensley, 10/5 vs. PHI
Most Home Runs, Game3, Alvarez, 9/16 vs. OAK
Most RBI, Game 6 (2x), last, Bregman, 8/18 at CWS
Most Walks, Game3 (3x), last, Altuve, 9/7 vs. MIN
Most Strikeouts, Game4, Peña, 5/1 at TOR
Most Stolen Bases, Game2 (5x), last, Tucker and Peña, 9/6 vs. TEX
Longest Hitting Streak17, Tucker, 8/3-26

TEAM PITCHING

Fewest Runs, Game	0 (17x), last, 9/20 at TB
Most Runs, Game	13, 5/14 at WSH
Fewest Hits, Game	0, 6/25 at NYY
Most Hits, Game	17, 9/24 at BAL
Fewest Walks, Game	0 (8x), last, 9/22 at BAL
Most Walks, Game	9, 4/13 at ARI
Most Strikeouts, Game	20, 7/3 vs. LAA
Longest Scoreless Inning Streak	26.1, 9/18 (7th)-9/21 (6th)

INDIVIDUAL PITCHING

Longest Winning Streak	
Longest Losing Streak	5, Javier, 7/6-8/14
Most Innings Pitched, Starter	9.0, Valdez (2x), last, 9/12 at DET
Most Innings Pitched, Relief	3.1, Bielak, 7/21 vs. NYY (G2)
Fewest Hits, Complete Game	2. Valdez, 5/30 at OAK
Fewest Walks, Complete Game.	1, Valdez, 9/12 at DET
Most Walks, Game	5 (2x), last, Valdez, 7/3 vs. LAA
Most Strikeouts, Game	14, Javier, 7/1 vs. LAA
Most Strikeouts, Inning	3, multiple times
Most Hit By Pitch, Game	2 (5x), last, Urquidy, 8/9 vs. TEX
Longest Scoreless Inning Streak	27.1, Stanek, 4/29-7/22

Home:	2,688,999
Home Average:	33,198 (81 games)
Road:	2,010,927
Road Average:	25,136 (81 games)

ASTROS REPLAY REVIEWS

The Astros were (successful 17 of their 33 challenges in 2022 (51.5%).

ASTROS HOME RUNS

ASTROS HR CHAI	RT SOLO	2-RUN	3-RUN	GS	TOTAL
Altuve	23	4	1	-	28
Alvarez	27	9	1	-	36
Bregman	9	12	1	1	23
A. Diaz	6	4	0	2	11
Dubón	1	2	-	-	3
Gurriel	3	5	-	-	8
Hensley	-	1	-	-	1
Maldonado	8	3	3	1	15
Mancini	3	2	2	1	7
Matijevic	2	-	-	-	2
McCormick	7	6	1	-	14
Meyers	1	-	-	-	1
Peña	12	8	2	-	22
Tucker	13	10	5	2	30
Vázquez	1	-	-	-	1
TOTALS	120	69	17	8	214

2022 GRAND SLAMS (8)

⊕ HOUSTON*ASTROS ■ GOLDE

PLAYER	DATE	OPP./PITCHER
Díaz	5/8	DET/Hutchinson
Tucker	5/17	@BOS/Danish
Brantley	6/17	CWS/Foster
Maldonado	07/16	OAK/Koenig
Mancini	8/5	@CLE/Gaddis
Díaz	8/9	TEX/Pérez
Tucker	8/12	OAK/Moll
Bregman	9/11	LAA/Mayers

2022 BACK-TO-BACK HOME RUN COMBOS (11)

TOTE DACK TO DACK HOME NOW COMPOS (11)					
PLAYERS	DATE	OPP./PITCHER(S)			
Bregman/Alvarez	4/7	@LAA/Tepera			
McCormick/Maldonado	5/7	DET/Brieske			
Tucker/Peña	5/17	@BOS/Eovaldi			
Alvarez/Tucker	6/17	CWS/Foster/Banks			
Bregman/Alvarez	6/22	NYM/Carrasco			
Maldonado/Altuve	7/2	LAA/Wantz			
Alvarez/Bregman	7/21	NYY/Germán			
Altuve/Peña	7/24	@SEA/Ray			
Peña/Alvarez	9/16	OAK/Martinez			
Tucker/Mancini	9/17	OAK/Irvin			
Hensley/Bregman	9/27	ARI/Kennedy			

2022 PINCH-HIT HOME RUNS (1)

PLAYER	DATE	OPP./PITCHER(S)
Tucker	4/28	@TEX/Bush

2021 LEADOFF HOME RUNS (13):

Altuve (12): April 8 at LAA (Detmers); May 5 vs. DET (Skubal); May 13 at WSH (Gray); May 18 at BOS (Pivetta), May 22 vs. TEX (Hearn); June 6 vs. SEA (Ray); June 26 at NYY (Cortes); July 22 at SEA (Gonzales); July 24 at SEA (Ray); Aug 24 vs. MIN (Bundy); Sep 19 at TB (Rasmussen); Sept. 27 vs. ARI (Davies) McCormick (1): April 27 at TEX (Otto)

ASTROS LAST HOME RUNS

Player		Opponent/Pitcher	AB Since Last	Rec.*
Altuve	9/27/22	ARI/Kennedy	17	21-5
Alvarez	9/17/22	OAK/Puk	49	25-6
Bregman	9/30/22	TB/Rasmussen	20	19-3
Díaz, A	9/17/22	OAK/Irvin	43	8-3
Dubón	9/1/22	LAA/Davidson	37	3-0
Gurriel	9/13/22	@DET/Chafin	64	8-0
		ARI/Kennedy	3	1-0
Maldonado	10/4/22	PHI/Suarez	3	14-0
Mancini	9/17/22	OAK/Irvin	48	6-1
McCormick	9/28/22	ARI/Gallen	12	10-4
Meyers	7/1/22	LAA/Lorenzen	128	1-0
	10/4/22	PHI/Suarez	3	16-3
Tucker	10/4/22	PHI/Suarez	3	22-5
Vázquez	10/5/22	PHI/Plassmeyer	0	1-0

ASTROS EJECTIONS

DATE	PERSONNEL	UMPIRE	SITUATION
6/5 at KC	Pressly	Carapazza	Arguing with Home Plate Umpire
6/6 vs. SEA	Lopez	Guccione	After benches cleared
6/6 vs. SEA	Neris	Guccione	After up and inside pitch following warning
6/6 vs. SEA	Baker	Guccione	After up and inside pitch following warning
6/19 vs. CWS	Cintron	Blaser	Arguing with Home Plate Umpire
7/9 vs. OAK	Baker	Ben May	Arguing with Home Plate Umpire
8/18 at CWS	Cintron	De Jesus	Arguing with Home Plate Umpire

LAST AT-BAT WINS (15)

NoDate-Opp.	Score	Game-Winning Play
1. 4/12 at ARI	2-1	Brantley RBI Single in the 9th
2. 4/24 vs. TOR	8-7 (10)	Peña walkoff homer in bottom 10th (walkoff win #1)
3. 5/5 vs. DET	3-2	Tucker RBI Single in the 9th (walkoff win #2)
4. 5/6 vs. DET	3-2	Tucker bases-loaded walk in the 8th
5. 6/1 at OAK	5-4	Alvarez 3-run double in the 9th
6. 6/29 at NYM	2-0	Castro 2-run homer in the 9th
7. 7/3 vs. LAA	4-2	Peña walkoff homer in bottom 9th (walkoff win #3)
8. 7/4 vs. KC	7-6	Alvarez walkoff homer in bottom 9th (walkoff win #4)
9. 7/12 at LAA	6-5	Tucker RBI double in the 9th
10. 7/14 at LAA	3-2 (10)	Peña RBI single in the 10th
11. 7/22 vs. NYY (G2) 3-2	Matijevic walkoff single in bottom 9th (walkoff win #5)
12. 7/28 vs. SEA	4-2	Bregman RBI double in the 8th
13. 7/31 vs. SEA	3-2 (10)	Alvarez RBI single in bottom 9th (walkoff win #6)
14. 9/7 vs. TEX	4-3 (10)	Wild pitch on 0-0 count with Bregman at plate (walkoff win #7)
15. 9/24 at BAL	11-10	Gurriel 2-RBI single to give Astros a 11-9 lead in top 9th

	RECORD BY DAY									
١	MON. TUES. WED. THUR. FRI. SAT. SUN.									
١	7-9	20-5	16-9	16-2	16-9	10-15	21-5			
١	RECORD BY MONTH									
١	APRIL	MAY	JUNE	JUL/			SEPT./OCT.			
ı	11-10	21-8	16-9	19-9	17	-11	22-9			

2022 ASTROS PITCHING LEADERS

Wins	Verlander	18
Losses	Javier	9
Earned Run Average	Verlander	1.75
Games	Montero	
Games Started	Valdez	31
Complete Games	Valdez	3
Shutouts	Valdez	1
Saves	Pressly	33
Innings Pitched	Valdez	201.1

Hits Allowed	Valdez	166
Runs Allowed	Urquidy	74
Earned Runs Allowed	Urquidy	72
Home Runs Allowed	Urquidy	29
Hit Batsmen	Valdez	11
Walks		
Strikeouts		
Wild Pitches	Valdez	
Opponent Average	Verlander	186

CEMENT THE

2022 ASTROS BATTING LEADERS

Batting Average		306	Walks	Bregman	87
Games	Bregman	155	Intentional Walks	Alvarez	9
At-Bats	Bregman	548	Strikeouts	Peña	135
Runs	Altuve	103	Stolen Bases	Tucker	25
Hits	Altuve	158	Caught Stealing	Tucker	4
Total Bases		288	Grounded Into DP	Bregman	18
Doubles		40	Errors	Peña	19
Triples	multiple players	2	Slugging Percentage		613
Home Runs		37	On-Base Percentage	Alvarez	
Runs Batted In	Tucker	107	Pinch-Hit At-Bats	Matijevic	15
Sacrifice Hits		4	Pinch Hits	Matijevic	3
Sacrifice Flies		10	Pinch-Hit HR	Tućker	1
	Bregman		Pinch-Hit RBI	Tucker	2

RUNS BY INNING

	1	2	3	4	5	6	7	8	9	Х	TOTAL
ASTROS	103	76	94	80	110	83	68	71	37	15	737
OPPONEN	ITS 59	49	62	54	45	60	63	59	44	21	516

2022 STARTING LINEUPS: BATTING ORDER

- 1: Altuve (96-41), McCormick (4-4), Peña (1-7), Dubon (1-3), Siri (3-1)
- 2: Brantley (38-26), Peña (42-7), Gurriel (15-14), A. Díaz (6-4), Bregman (1-1), Goodrum (1-1), Dubón (1-1), Tucker (1-0), Gurriel (1-1), McCormick (0-1), Meyers (0-1)
- 3: Bregman (52-25), Alvarez (46-23), Tucker (6-5), Díaz (0-2), Gurriel (1-0), Goodrum (0-1)
- 4: Alvarez (41-22), Bregman (48-25), Tucker (11-6), Díaz (2-2), Gurriel (2-1), Mancini (1-0)
- 5: Tucker (56-26), Gurriel (34-21), A. Díaz (10-3), Mancini (3-3), Vázquez (1-2), Meyers (1-0), Peña (0-1)
- 6: Gurriel (40-12), Tucker (21-15), Díaz (13-8), Mancini (12-8), Peña (12-5), Matijevic (4-1), McCormick (1-3), Vázquez (0-2), Goodrum (1-0), Meyers (1-0), Castro (0-1), Siri (0-1) 7: Peña (28-17), McCormick (20-11), A. Díaz (16-9), Mancini (13-4), Dubón (6-5), Meyers (7-1), Matijevic (4-4), Goodrum (2-3), Vázquez (5-2), , Castro (2-0), Y. Díaz (1-0),
- Reclamber (31-14), Siri (15-9), Meyers (13-11), Castro (12-5), Dubón (15-6), Vázquez (10-2), Peña (5-6), Hensley (2-1) Goodrum (1-1), Matyijevic (1-0), Diaz, Y. (0-1) 9: Maldonado (70-39), Dubón (8-3), Siri (7-2), McCormick (7-3), Meyers (5-2), Lee (4-3), Hensley (2-1), Peña (1-2), Castro (1-1)

STARTS BY POSITION

- C: Maldonado (70-39); Castro (15-7), Vázquez (16-7), Lee (4-3)
- 1B: Gurriel (90-48), Mancini (4-4), Matijevic (4-2), Díaz (4-1), Goodrum (3-1)
- 2B: Altuve (95-41), A. Díaz (9-8), Goodrum (1-5), Dubon (1-2)
- SS: Peña (88-44), Díaz (10-5), Dubón (6-5), Hensley (0-2)
- 3B: Bregman (101-51), Díaz (3-5), Hensley (1-0)

® HOUSTON*ASTROS - COLUEN E REIGNING CHAMPS

- LF: Alvarez (37-20), McCormick (19-13), Brantley (18-11), A. Díaz (16-6), Mancini (13-4), Dubón (2-2), Siri (1-0)
- CF: McCormick (35-19), Meyers (27-16), Siri (23-12), Dubón (20-9)
- RF: Tucker (93-50), McCormick (8-4), Siri (2-1), Dubón (1-0), Mancini (0-1)
- DH: Alvarez (53-26), Brantley (19-15), Mancini (11-6), Matijevic (5-3), A. Díaz (4-3), Hensley (4-0), Tucker (1-2), Altuve (2-0), Gurriel (2-0), Y. Diaz (1-1), Goodrum (1-0), McCormick (1-0), Vázquez (0-1)

2022 INJURED LIST

Player	Injury	DL On	DL Off	Games	Player	Injury	DL On	DL Off	Games
Alvarez	health & safety protocols	4/15	4/18	3 (1-2)	McCullers Jr.	right forearm strain	4/4	8/13	114 (73-41)
Altuve	left hamstring strain	4/19	5/2	11 (5-6)	Pressly	neck spasms	8/22	9/9	14 (10-4)
Pressly	right knee inflammation	4/16	5/5	18 (10-8)	Taylor	left elbow discomfort	6/4	9/13	89 (57-32)
Jones	low back discomfort	4/4	6/23	68 (43-25)	Díaz, A	left groin discomfort	8/17	9/13	23 (16-7)
Meyers	left shoulder surgery	4/4	6/24	69 (43-26)	Verlander	injured right calf	8/28	9/16	15 (12-3)
Peña	left thumb discomfort	6/14	6/26	10 (8-2)	James	right lat strain	6/23	10/5	89 (60-28)
Odorizzi	left lower leg discomfort	5/17	7/4	42 (28-14)	Brantley	right shoulder discomfort	6/27	10/5	85 (58-26)
Mushinski	left elbow discomfort	6/7	7/21	36 (24-12)	Castro	left knee discomfort	7/1	10/5	82 (55-26
Alvarez	right hand inflammation	7/10	7/21	7 (4-3)					

THE ASTROS REMEMBER



TOMMY DAVIS: A right-handed hitting outfielder on the 1969 and 1970 Houston Astros, Tommy Davis passed away on April 3, 2022 at 83 years old. Davis spent 18 years in the Majors with the Dodgers (1959-1966), Mets (1967),

White Sox (1968), Pilots (1969), Astros (1969-1970), A's (1970, 1971), Cubs (1970-1971), Orioles (1972-1975), Angels (1976) and Royals (1976). He was two -time All-Star as well as a two-time batting champion both occurring with the Dodgers in 1962-63. Davis played 81 career games with the Astros recording a .271 batting average with four home runs and 39 RBI.



LEETHOMAS: A member of the 1968 Houston Astros, Lee Thomas passed away on August 31, 2022 at the age of 86. Thomas had a eight-year Major League career, spending time with the Yankees (1961), Angels (1961-1964), Red Sox (1964-1965),

Braves (1966), Cubs (1966-1967) and Astros (1968). He earned an All-Star appearance during the 1962 season, when he hit .290 with 21 doubles, 26 home runs, 104 RBI and a .821 OPS. In his lone season with Houston, he appeared in 90 games.



CHUCK CARR: The switch-hitting center fielder Chuck Carr passed away on Nov. 12, 2022 at the age of 55. Carr had a eight-year Major League career with the Mets (1990-91), Cardinals (1992), Marlins (1993-1995). Brewers (1996-1997) and

Astros (1997). Carr finished fourth in the Rookie of the Year voting in 1993. During that season, he recorded a .267 batting average with 75 runs, 147 hits, 41 RBI and a league-leading 58 stolen bases for the Florida Marlins. The Astros signed Carr as a free agent on June 1, 1997. He went on to play in 63 games for Houston that season in which he batted .276 with 11 doubles, two triples, four home runs, 17 RBI and 11 stolen bases.



READY 2 REIGN



⊕ HOUSTON *ASTROS - GOLDEN



MANAGER BRANDON HYDE

Fifth season in Baltimore (214-332) Fifth season overall (214-333)

BALTIMORE IN 2022

Finish:	4th, AL East
ASTROS ALL-TIME SE	RIES RESULTS
Overall: at HOU: at BAL:	39-29
at HOU:	21-11
at BAL:	18-18

ASTROS RESULTS BY DECADE

2000s:	3-6 (.333)
2010s:	30-16 (.652)
2020s:	6-7 (.461)
Total:	39-29 (.573)

Eastern Division / American League

BALTIMORE ORIOLES

Oriole Park at Camden Yards • 333 W. Camden Street • Baltimore, MD 21201 (888) 848-2473 • (410) 547-6150 • orioles.com

Chairman of the Board/CEO:	John Angelos
Executive Vice President and General Manager	:Mike Elias
Senior VP, Community Development & Commu	inications:Jennifer Grondahl
Direct Phone:	(941) 807-0734
Director, Public Relations:	Jackie Harig
Direct Phone:	(401) 480-6297
Senior Coordinator, Baseball Communications	Nate Rowan
Direct Phone:	(651) 983-5605
Coordinator, Baseball Communications:	Liam Davis
Direct Phone:	
Public Relations Assistant:	
Direct Phone:	(814) 661-4403
Stadium (Year Opened):	Oriole Park at Camden Yards (1992)
Capacity/Dimensions:	44,487/333—398—318
Manager, Team Travel:	Spenser Clark

SERIES RECORDS

Longest Winning Streak, Astros:	8 (Aug. 19, 2016-July 22, 2017)
Longest Winning Streak, Orioles:	7 (June 13, 2005-June 4, 2013)
Largest Margin of Victory, Astros:	21 (August 10, 2019, Hou 23, BAL 2)
Largest Margin of Victory, Orioles:	8 (August 18, 2016, BAL 13, Hou 5)
Most Runs Scored by Astros:	23 (August 10, 2019 at Baltimore)
Most Runs Scored by Orioles:	10 (2x, last: Sept., 24, 2022 at Baltimore)
Most Runs Scored by Both Teams:	25 (August 10, 2019, Hou 23, BAL 2)
Longest Game, Innings:	13 (May 24, 2016 at Baltimore)

^{*} home team in CAPS

	2022 SERIES REVIEW									
Date	G	Орр	Score	Rec	Pos	GB	Astros POR	Orioles POR	Save	Attend
8/26	127	BAL	L 0-2	81-46	1st	(11.5)	Javier (0-1)	Bradish (1-0)	Tate (1)	22,546
8/27	128	BAL	L 1-3	81-47	1st	(11.5)	Urquidy (0-1)	Kremer (1-0)	Bautista(1)	34,526
8/28	129	BAL	W 3-1	82-47	1st	(11.5)	Stanek (1-0)	Voth (0-1)	Montero (1)	31,559
9/22	151	@BAL	L 0-2	99-52	1st	(16.0)	Verlander (0-1)	Bradish (1-0)	Bautista (1)	16,417
9/23	152	@BAL	L 0-6	99-53	1st	(16.0)	Urquidy (0-1)	Kremer (1-0)	-	22,833
9/24	153	@BAL	W 11-10	100-53	1st	(16.0)	Montero (1-0)	Bautista (0-1)	Pressly (1)	22,546
9/25	154	@BAL	W 6-3 (11)	101-53	1st	(17.0)	Neris (1-0)	Akin (0-1)	-	24,449

	ASTROS YEAR-BY-YEAR RESULTS										
YEAR	HOME	ROAD	TOTAL	YEAR	HOME	ROAD	TOTAL	YEAR	HOME	ROAD	TOTAL
2003	3-0	0-0	3-0	2014	2-2	1-2	3-4	2018	3-0	3-1	6-1
2005	0-0	0-3	0-3	2015	3-1	1-2	4-3	2019	2-1	2-1	4-2
2008	0-0	0-3	0-3	2016	3-0	3-1	6-1	2021	3-0	0-3	3-3
2013	1-2	1-2	2-4	2017	3-0	2-1	5-1	2022	1-2	2-2	3-4

2023 OPPONENTS



at BOS:

O HOUSTON *ASTROS GOLDEN & GOL



MANAGER ALEX CORA

Fifth season in Boston (362-286) Fifth season overall (362-286)

BOSTON IN 2022

Finish:	5th, AL East
	S ALL-TIME SERIES RESULTS
Overall:	31-38
at HOU:	17-18

ASTROS RESULTS BY DECADE

2000s:	2-4 (.333)
2010s:	22-28 (.440)
2020s:	7-6 (.538)
Total:	31_38 (1/10)

Eastern Division / American League

BOSTON RED SOX

Fenway Park • 4 Jersey Street • Boston, MA 02215 (617) 226-6000 • (617) 226-6732 (Press Box) • redsox.com

Principal Owner:	
President/CEO:	
Chief Baseball Officer:	
SVP, Corporate Communications/Chief Communications Off	
Direct Phone:	
Vice President, Corporate Communications:	
Direct Phone:	
Director, Baseball Communications & Media Relations:	
Direct Phone:	
Director, Baseball Communications & Media Relations:	
Direct Phone:	
Manager, Baseball Communications & Media Relations:	Daveson Pérez
Direct Phone:	
Specialist, Baseball Communications & Media Relations:	Devin Benson
Direct Phone:	(401)-787-3839
Stadium (Year Opened):	Fenway Park (1912)
Capacity/Dimensions:37,755 (Night)/37,305 (I	Day)/310—390—302
	· .
SERIES RECORDS	
Longest Winning Streak, Astros:3 (3x, last, May 3	1, 2021-June 2, 2021)
Longest Winning Streak, Red Sox:7 (July 1	
Largest Margin of Victory, Astros:10 (Sept. 28,	
Largest Margin of Victory, Red Sox:11 (July 13,	
Most Runs Scored by Astros:	
Most Runs Scored by Red Sox:	
Most Pure Coard by Poth Torms	

 Most Runs Scored by Both Teams:
 25 (Aug. 6, 2013, Bos 15, HOU 10)

 Longest Game, Innings:
 14 (June 15, 2003 at Boston)

*	home	team	in	CAP

	2022 SERIES REVIEW									
Date	G	Орр	Score	Rec	Pos	GB	Astros POR	Red Sox POR	Save	Attend
5/16	36	@BOS	L 3-6	23-13	1st	Tied	Neris (0-1)	Strahm (1-0)	Robles (1)	29,706
5/17	37	@BOS	W 13-4	24-13	1st	(1.0)	Urquidy (1-0)	Eovaldi (0-1)	-	27,328
5/18	38	@BOS	L 1-5	24-14	1st	(1.0)	Garcia (0-1)	Pivetta (1-0)	-	31,717
8/1	104	BOS	L 2-3	67-37	1st	(12.0)	Garcia (0-1)	Eovaldi (1-0)	Houck (1)	35,185
8/2	105	BOS	L 1-2	67-38	1st	(11.0)	Javier (0-1)	Crawford (1-0)	Houck (1)	31,229
8/3	106	BOS	W 6-1	68-38	1st	(11.0)	Urquidy (1-0)	Hill (0-1)	-	32,295

	ASTROS YEAR-BY-YEAR RESULTS										
YEAR	HOME	ROAD	TOTAL	YEAR	HOME	ROAD	TOTAL	YEAR	HOME	ROAD	TOTAL
2003	0-0	0-3	0-3	2014	1-2	2-2	3-4	2018	2-2	2-1	4-3
2008	2-1	0-0	2-1	2015	3-0	1-2	4-2	2019	2-1	2-1	4-2
2011	0-3	0-0	0-3	2016	1-2	1-3	2-5	2021	3-1	2-1	5-2
2013	1-2	0-4	1-6	2017	1-2	3-1	4-3	2022	1-2	1-2	2-4



⊕ HOUSTON *ASTROS < GOLDEN



MANAGER PEDRO GRIFOL

1st season in Chicago (---) 1st season overall (---)

CHICAGO IN 2022

Record:	81-81
Finish:	

MOTIVOO MEE TIME OENIEO NEODETO							
Overall:	42-38						
Overall:at HOU:at CWS:	24-13						
at CWS:	18-25						

ASTROS RESULTS BY DECADE

1990s:	4-5 (.444)
2000s:	4-5 (.444)
2010s:	25-23 (.521)
2020s:	9-5 (.642)
Total:	4-5 (.444) 25-23 (.521) 9-5 (.642) 9-5 (.525)

Central Division / American League

CHICAGO WHITE SO

Guaranteed Rate Field • 333 W. 35th Street • Chicago, IL 60616 (312) 674-5300 • whitesox.com

CEMENT THE DY

Chairman:	Jerry Reinsdorf
Senior Executive Vice President	Howard Pizer
Executive Vice President:	Ken Williams
Senior Vice President/General Manager:	Rick Hahn
Senior Vice President, Communications:	Scott Reifert
Direct Phone:	(312) 961-9505
Senior Director, Media Relations:	Bob Beghtol
Direct Phone:	(773) 425-1832
Assistant Director, Media Relations:	Ray Garcia
Direct Phone:	(773) 209-7161
Stadium (Year Opened):	Guaranteed Rate Field (1991)
Capacity/Dimensions:	40,615/330—400—335

CEDIEC DECODO

SEKIES KEUUKDS						
Longest Winning Streak, Astros:						
Longest Winning Streak, White Sox:	5 (July 2, 2016-Aug. 10, 2017)					
Largest Margin of Victory, Astros: 16 (August 18, 2022, Hou 21, CW						
Largest Margin of Victory, White Sox:	10 (June 17, 2022, CWS 13, Hou 3)					
Most Runs Scored by Astros:21 (August 18, 2022 at Chica						
Most Runs Scored by White Sox:13 (2x, last, June 17, 2022 at HO						
Most Runs Scored by Both Teams:26 (August 18, 2022, Hou 21, CWS						
Longest Game, Innings:	13 (June 25, 2006 at Chicago)					
* h t ! CADC						

^{*} home team in CAPS

	2022 SERIES REVIEW									
Date	G	Орр	Score	Rec	Pos	GB	Astros POR	White Sox POR	Save	Attend
6/17	64	CWS	W 13-3	40-24	1st	(9.0)	Valdez (1-0)	Giolito (0-1)	-	35,467
6/18	65	CWS	L 0-7	40-25	1st	(9.0)	Verlander (0-7)	Cueto (1-0)	-	36,747
6/19	66	CWS	W 4-3	41-25	1st	(9.5)	Javier (1-0)	Kopech (0-1)	Pressly (1)	37,709
8/15	117	@CWS	L 2-4	75-42	1st	(12.0)	Montero (0-1)	Cueto (1-0)	Hendriks (1)	18,205
8/16	118	@CWS	L 3-4	75-43	1st	(11.0)	Neris (0-1)	Lambert (1-0)	Hendriks (1)	23,476
8/17	119	@CWS	W 3-2	76-43	1st	(11.0)	Valdez (1-0)	Kopech (0-1)	Pressly (1)	24,671
8/18	120	@CWS	W 21-5	77-43	1st	(11.5)	Garcia (1-0)	Giolito (0-1)	-	24,407

ASTROS YEAR-BY-YEAR RESULTS YEAR HOME ROAD TOTAL YEAR HOME ROAD TOTAL YEAR HOME ROAD TOTAL 1997 0-0 0-3 0-3 2012 0-0 2-1 2-1 2018 4-0 3-0 7-0 1998 2-1 0-0 2-1 2013 3-1 1-2 4-3 2019 2-2 1-2 3-4 1999 4-2 5-1 9-3 2014 2-1 1-2 3-3 2021 4-0 1-2 5-2 2000 1-2 0-0 1-2 2015 1-2 0-3 1-5 2022 2-1 2-2 4-3 2006 0-0 1-2 1-2 2016 1-2 2-1 3-3 2007 0-0 2017 2-1 0-3 2-4



HE DYNASTY GOLDEN



MANAGER TERRY FRANCONA

11th season in Cleveland (845-671) 23rd season overall (1874-1586)

CLEVELAND IN 2022

Record:	92-70
Finish:	1st, AL Central

ASTROS ALL-TIME SERIES DESILITS

NOTICO TEL TIME CEN	ILO NEGOLIO
Overall:	38-42
at HOU:	20-21
at CLE:	18-21

ASTROS RESULTS BY DECADE

1990s:	5-4 (.556)
	3-3 (.500)
	20-31 (.392)
	10-4 (.714)
Total:	
10tai	

Central Division / American League

CLEVELAND GUARDIANS

Progressive Field • 2401 Ontario Street • Cleveland, OH 44115 (216) 420-4200 • (216) 420-4654 (Press Box) • cleguardians.com

Chairman & Chief Executive Officer:	Paul J. Dolan					
President, Baseball Operations:	Chris Antonetti					
General Manager:	Mike Chernoff					
Vice President, Communications:	Curtis Danburg					
Direct Phone:	(216) 420-4390					
Director, Baseball Information & Player Relations:	Bart Swain					
Direct Phone:						
Director, Communications & Player Relations:						
Direct Phone:						
Manager, Communications:	Austin Controulis					
Direct Phone:						
Stadium (Year Opened):						
Capacity/Dimensions:	34,830/325—405—325					
SERIES RECORDS						
Longest Winning Streak, Astros:						

SERIES RECORDS									
Longest Winning Streak, Astros:	7 (Aug. 1, 2019-July 4, 2021)								
Longest Winning Streak, Guardians:	6 (April 20-Sept. 22, 2013)								
Largest Margin of Victory, Astros:	9 (June 28, 1998, Hou 12, CLE 3)								
Largest Margin of Victory, Guardians:	13 (April 20, 2013, Cle 19, HOU 6)								
Most Runs Scored by Astros:	12 (June 28, 1998 at Cleveland)								
Most Runs Scored by Guardians:									
Most Runs Scored by Both Teams:									
Longest Game, Innings:	16 (May 11, 2016 at Houston)								

^{*} home team in CAPS

	2022 SERIES REVIEW									
Date	G	Орр	Score	Rec	Pos	GB	Astros POR	Guardians POR	Save	Attend
5/23	43	CLE	L 1-6	27-16	1st	(1.0)	Garcia (0-1)	McKenzie (1-0)	-	28,284
5/24	44	CLE	W 7-3	28-16	1st	(1.0)	Valdez (1-0)	Plesac (0-1)	-	26,621
5/25	45	CLE	W 2-1	29-16	1st	(2.0)	Javier (1-0)	Quantrill (0-1)	Pressly (1)	25,412
8/4	107	@CLE	W 6-0	69-38	1st	(11.5)	Verlander (1-0)	Plesac (0-1)	-	16,808
8/5	108	@CLE	W 9-3	70-38	1st	(12.5)	Valdez (1-0)	Gaddis (0-1)	_	24,712
8/6	109	@CLE	L 1-4	70-39	1st	(12.0)	Garcia (0-1)	Quantrill (1-0)	_	25,327
8/7	110	@CLE	L 0-1	70-40	1st	(11.0)	Javier (0-1)	McKenzie (1-0)	Clase (1)	22,688

ASTROS YEAR-BY-YEAR RESULTS											
YEAR	HOME	ROAD	TOTAL	YEAR	HOME	ROAD	TOTAL	YEAR	HOME	ROAD	TOTAL
1997	1-2	0-0	1-2	2012	2-1	0-0	2-1	2017	0-3	1-2	1-5
1998	0-0	2-1	2-1	2013	1-2	0-4	1-6	2018	2-1	2-2	4-3
1999	2-1	0-0	2-1	2014	1-3	1-2	2-5	2019	2-2	2-1	4-3
2000	0-0	1-2	1-2	2015	1-2	1-3	2-5	2021	2-1	4-0	6-1
2001	2-1	0-0	2-1	2016	2-1	2-2	4-3	2022	2-1	2-2	4-3

281



⊕ HOUSTON *ASTROS **GOLDEN**



MANAGER A.J. HINCH

Third season in Detroit (143-181) 10th season overall (713-633)

DETROIT IN 2022

Recora:	00-90
Finish:	4th, AL Central
AOTDOO ALL TH	ME OFFICE DECITION

ASTROS ALL-TIME SERIES RESULTS

Overall:4	3-33
at HOU:2	3-14
Overall: 4 at HOU: 2 at DET: 2	0-19

ASTROS RESULTS BY DECADE

1990s:	6-0 (1.000)
2000s:	3-6 (.333)
2010s:	25-22 (.532)
2020s:	9-5 (.642)
Total:	43-33 (.565)

Central Division / American League

THE HEAD THE WEIGHT

DETROIT TIGERS

Comerica Park • 2100 Woodward Avenue • Detroit, MI 48201 (313) 471-2000 • (313) 471-2103 (Press Box) • tigers.com

CEMENT THE DY

GOLDEN ER

President and CEO, Ilitch Holdings Inc./Chairman and CEO Executive VP, Baseball Operations & General Manager:	
Vice President, Communications:	Ron Colangelo
Direct Phone:	(313) 471-2092
Director, Communications:	Chad Crunk
Direct Phone:	(313) 471-2092
Manager, Communications:	Ben Fidelman
Direct Phone:	(313) 471-2227
Stadium (Year Opened):	Comerica Park (2000)
Capacity/Dimensions:4	1,083/345—420—330
Director, Team Travel:	Brian Bitten

SERIES RECORDS

SEKIES KEUUKUS						
Longest Winning Streak, Astros:	8 (September 10, 2018-August 20, 2018)					
Longest Winning Streak, Tigers:	7 (June 28, 2009-May 14, 2013)					
Largest Margin of Victory, Astros:7 (4x, last, September 12, 2022, Hou 7, DET 0)						
Largest Margin of Victory, Tigers:15 (May 4, 2013, Det 17, HOU 2						
Most Runs Scored by Astros:	12 (June 24, 2021 at Detroit)					
Most Runs Scored by Tigers:	17 (May 4, 2013 at Houston)					
Most Runs Scored by Both Teams:	20 (July 29, 2016, DET 14, Hou 6)					
Longest Game, Innings:	14 (May 2, 2013 at Houston)					
* hamataam in CADC						

^{*} home team in CAPS

	2022 SERIES REVIEW									
Date	G	Орр	Score	Rec	Pos	GB	Astros POR	Tigers POR	Save	Attend
5/5	26	DET	3-2	15-11	2nd	1.5	Pressly (1-0)	Soto (0-1)	-	24,116
5/6	27	DET	3-2	16-11	2nd	1.5	Garcia (1-0)	Brieske (0-1)	Montero (1)	38,020
5/7	28	DET	3-2	17-11	2nd	0.5	Abreu (1-0)	Fulmer (0-1)	Pressly (1)	34,109
5/8	29	DET	5-0	18-11	2nd	0.5	Odorizzi (1-0)	Hutchison (0-1)	-	36,934
9/12	141	@DET	W 7-0	91-50	1st	(11.5)	Valdez (1-0)	Rodriguez (0-1)	-	13,054
9/13	142	@DET	W 6-3	92-50	1st	(12.5)	Brown (1-0)	Hutchison (0-1)	Pressly (1)	13,820
9/14	143	@DET	W 2-1	93-50	1st	(12.5)	Javier (1-0)	Wentz (0-1)	Pressly (1)	13,947

ASTROS YEAR-BY-YEAR RESULTS HOME ROAD TOTAL YEAR HOME ROAD HOME TOTAL YEAR TOTAL YEAR ROAD 1998 0-0 3-0 3-0 2013 0-4 1-2 1-6 2018 2-1 3-0 5-1 1999 2014 2-1 2019 3-1 6-1 3-0 0-0 3-0 1-3 3-4 3-0 2000 0-0 1-2 1-2 2015 2-1 2-2 4-3 2021 0-3 2-2 2-5 7-0 2006 0-0 0-3 0-3 2016 2-1 0-3 2-4 2022 4-0 3-0 2009 2-1 2-1 2017 4-3





MANAGER MATT QUATRARO

1st season in Kansas City (---) 1st season overall (---)

KANSAS CITY IN 2022

Record:	65-97
Finish:5tl	n, AL Central

ASTROS ALL-TIME SERIES RESULTS

Overall:	50-38
at HOU:	
at KC:	27-17

ASTROS RESULTS BY DECADE

1990s:	6-3 (.667)
2000s:	9-6 (.600)
2010s:	27-21 (.563)
2020s:	8-6 (.571)
Total:	50-38 (.568)

Central Division / American League

KANSAS CITY ROYALS

Kauffman Stadium • One Royal Way • Kansas City, MO 64129 (816) 921-8000 • (816) 504-4391/4392 (Press Box) • royals.com

Chairman/Chief Executive Officer:	John Sherman
Executive Vice President/General Manager:	J.J. Picollo
Senior VP, COO:	Brooks Sherman
VP, Communications:	Sam Mellinger
Direct Phone:	(816) 504-4755
Director, Media Relations:	Nick Kappel
Direct Phone:	(816) 504-4362
Assistant Director, Communications:	lan Kraft
Direct Phone:	(928) 451-2573
Stadium (Year Opened):	Kauffman Stadium (1973)
Capacity/Dimensions:	37,903/330—310—330
VP, Major League Team Operations:	Jeff Davenport

SERIES RECORDS

Longest Winning Streak, Astros:	7 (May 26, 2014-July 24, 2015)
Longest Winning Streak, Royals:	6 (June 7, 2013-April 17, 2014)
Largest Margin of Victory, Astros:9 (3x, last, September 15, 2019, Hou 12, KC 3)
Largest Margin of Victory, Royals:	
Most Runs Scored by Astros:	14 (July 8, 2001 at Kansas City)
Most Runs Scored by Royals:	15 (June 15, 2010 at Kansas City)
Most Runs Scored by Both Teams:	22 (June 15, 2010, KC 15, Hou 7)
Longest Game, Innings:	12 (2x, last, June 23, 2018 at Kansas City)

^{*} home team in CAPS

	2022 SERIES REVIEW									
Date	G	Орр	Score	Rec	Pos	GB	Astros POR	Royals POR	Save	Attend
6/03	52	@KC	W 10-3	34-18	1st	(7.5)	Urquidy (1-0)	Singer (0-1)	-	22,516
6/04	53	@KC	L 0-6	34-19	1st	(7.5)	Garcia (0-1)	Snider (1-0)	-	14,686
6/05	54	@KC	W 7-4	35-19	1st	(8.5)	Valdez (1-0)	Heasley (0-1)	Montero (1)	12,776
7/4	79	KC	W 7-6	52-27	1st	(13.5)	Stanek (1-0)	Barlow (0-1)	-	33,936
7/5	80	KC	W 9-7	53-27	1st	(13.5)	Garcia (1-0)	Greinke (0-1)	Montero (1)	28,762
7/6	81	KC	L 4-7	53-28	1st	(13.0)	Javier (0-1)	Keller (1-0)	Barlow (1)	26,534
7/7	82	KC	W 5-2	54-28	1st	(13.0)	Verlander (1-0)	Bubic (0-1)	Pressly (1)	36,067

ASTROS YEAR-BY-YEAR RESULTS ROAD YEAR HOME ROAD TOTAL YEAR HOME TOTAL YEAR HOME ROAD TOTAL 1997 0-0 1-2 1-2 2009 1-2 0-0 1-2 2017 1-2 2-2 3-4 2018 5-1 1998 0-0 2-1 2010 0-0 1-2 1-2 2-1 3-0 2-1 1999 0-0 3-0 3-0 2012 1-2 0-0 2019 2-1 3-0 5-1 1-2 2000 2-1 0-0 2-1 2-1 0-3 2-4 2021 2-1 1-3 3-4 2013 2001 0-0 3-0 3-0 2014 0-3 3-0 3-3 2022 3-1 2-1 5-2 2005 0-0 2-1 2-1 2015 3-0 1-2 4-2 2006 1-2 0-0 2016 2-1 3-4



⊕ HOUSTON *ASTROS - GOLDEN



MANAGER PHIL NEVIN

1st season in Los Angeles (46-60) 1st season overall (46-60)

LOS ANGELES IN 2022

Record:	73-89
Finish:3rd, AL	West

ASTROS ALL-TIME SERIES RESULTS

Overall:	112-75
at HOU:	
at LAA:	55-41
at Neutral	
at iteatiai	Z (

ASTROS RESULTS BY DECADE

NOTICO NEGOCIO DI DEGNEE					
2000s:					
2010s:	79-54 (.594)				
2020s					
Total:	112-75 (.598)				

Western Division / American League

LOS ANGELES ANGELS

Angel Stadium • 2000 Gene Autry Way • Anaheim, CA 92806 (714) 940-2000 • (714) 940-2014 (Media Relations) • angels.com

Owners:	Arte and Carol Moreno
Chairman:	
President:	John Carpino
Executive Vice President:	Dana Wells
General Manager:	Perry Minasian
Senior Director, Communications:	Adam Chodzko
Direct Phone:	
Senior Manager, Communications:	Matt Birch
Direct Phone:	(702) 271-6945
Manager, Communications	Grace McNamee
Direct Phone	(310)-902-6594
Traveling Secretary:	Tom Taylor
Stadium (Year Opened):	
Capacity/Dimensions:	45,603 /347—396—348

SERIES RECURDS							
Longest Winning Streak, Astros:	11 (May 28-July 24, 2016)						
Longest Winning Streak, Angels:	4 (2x, last, July 3-6, 2014)						
Largest Margin of Victory, Astros:	14 (April 24, 2021, Hou 16, LAA 2)						
Largest Margin of Victory, Angels:							
Most Runs Scored by Astros:	16 (April 24, 2021 vs. LAA)						
Most Runs Scored by Angels:	14 (July 22, 2018 at LAA)						
Most Runs Scored by Both Teams:	19 (3x, last, April 8, 2022, LAA 6, Hou 13)						
Longest Game, Innings:	13 (2x, last, May 29, 2016 at Los Angeles)						

^{*} home team in CAPS #in Monterrey, Mexico

2022 SERIES REVIEW										
Date	G	Орр	Score	Rec	Pos	GB	Astros POR	Angels POR	Save	Attend
4/7	1	@LAA	W 3-1	1-0	1st	(0.5)	Valdez (1-0)	Ohtani (0-1)	Pressly (1)	44,723
4/8	2	@LAA	W 13-6	2-0	1st	(1)	Montero (1-0)	Ortega (0-1)	- '	42,719
4/9	3	@LAA	L 0-2	2-1	1st	(2)	Verlander (0-1)	Syndergaard (1-0)	Iglesias (1)	36,139
4/10	4	@LAA	W 4-1	3-1	1st	(0.5)	Urquidy (1-0)	Suarez (0-1)	Pressly (1)	41,253
4/18	10	LAA	W 8-3	6-4	1st	(0.5)	Garcia (1-0)	Lorenzen (0-1)	-	42,646
4/19	11	LAA	L 2-7	6-5	3rd	0.5	Valdez (0-1)	Ortega (1-0)	-	30,212
4/20	12	LAA	L 0-6	6-6	4th	1.5	Odorizzi (0-1)	Ohtani (1-0)	-	29,049
7/1	76	LAA	W 8-1	49-27	1st	(12.5)	Javier (1-0)	Lorenzen (0-1)	-	36,420
7/2	77	LAA	W 9-1	50-27	1st	(12.5)	Urquidy (1-0)	Sandoval (0-1)	-	35,332
7/3	78	LAA	W 4-2	51-27	1st	(13.5)	Pressly (1-0)	Tepera (0-1)	-	36,048
7/12	86	@LAA	W 6-5	57-29	1st	(12.5)	Neris (1-0)	Iglesias (0-1)	Pressly (1)	27,180
7/13	87	@LAA	L 1-7	57-30	1st	(11.0)	Javier (0-1)	Ohtani (1-0)	-	27,803
7/14	88	@LAA	W 3-2 (10)	58-30	1st	(11.0)	Pressly (1-0)	Loup (0-1)	-	34,496
9/2	132	@LAA	W 4-2	85-47	1st	(11.0)	McCullers Jr. (1-0)	Detmers (0-1)	Montero (1)	22,464
9/3	133	@LAA	L 1-2 (12)	85-48	1st	(10.0)	Smith (0-1)	Tepera (1-0)	-	38,244
9/4	134	@LAA	W 9-1	86-48	1st	(10.0)	Urquidy (1-0)	Davidson (0-1)	-	28,179
9/9	138	LAA	W 4-3	89-49	1st	(12.0)	McCullers Jr. (1-0)	Wantz (0-1)	Pressly (1-0)	33,509
9/10	139	LAA	L 1-6	89-50	1st	(11.0)	Urquidy (1-0)	Ohtani (0-1)	-	38,533
9/11	140	LAA	W 12-4	90-50	1st	(11.0)	Garcia (1-0)	Davidson (0-1)	-	32,901

ASTROS YEAR-BY-YEAR RESULTS											
YEAR	HOME	ROAD	TOTAL	YEAR	HOME	ROAD	TOTAL	YEAR	HOME	ROAD	TOTAL
2004	2-1	0-0	2-1	2015	6-3	4-6	10-9	2019	7-2	5-3	14-5
2007	0-0	1-2	1-2	2016	7-3	6-3	13-6	2020	2-1	2-5	4-6
2013	3-6	7-3	10-9	2017	6-4	6-3	12-7	2021	7-3	6-3	13-6
2014	5-4	2-8	7-12	2018	6-4	7-2	13-6	2022	6-3	7-3	13-6

2023 OPPONENTS





MANAGER ROCCO BALDELLI

Fifth season in Minnesota (288-258) Fifth full season overall (288-258)

MINNESOTA IN 2022

Record:	78-84
Finish:	3rd, AL Central

ASTROS ALL-TIME SERIES RESULTS

Overall:	
Overall:at HOU:at MIN:	21-18
at MIN:	21-17

ASTROS RESULTS BY DECADE

1990s:	
2000s:	5-7 (.417)
2010s:	24-20 (.546)
2020s:	9-4 (.692)
Total:	42-35 (.545)

Central Division / American League

MINNESOTA TWINS

Target Field • 1 Twins Way • Minneapolis, MN 55403 (612) 659-3400 • (612) 659-3400 (Press Box) • twins.com

Executive Chair:	Joe Pohlad
President and CEO:	
President, Baseball Operations:	Derek Falvey
Senior VP, General Manager:	Thad Levine
VP, Communications and Content:	Dustin Morse
Direct Phone:	(612) 659-3472
Director, Business Communications	
Direct Phone:	
Senior Manager, Communications:	
Direct Phone:	
Coordinator, Communications	
Direct Phone:	(612) 659-3474
Stadium (Year Opened):	Target Field (2010)
Capacity/Dimensions:	38,544/339—407—328

SERIES RECORDS

7 (Aug. 9, 2017-July 14, 2017)
5 (Aug. 2-Sept. 3, 2013)
12 (May 4, 2016, HOU 16, Min 4)
8 (June 7, 2014, MIN 8, Hou 0)
17 (May 31, 2017 at Minnesota)
24 (May 29, 2017, Hou 16, MIN 8)

^{*} home team in CAPS

	2022 SERIES REVIEW											
Date	G	Орр	Score	Rec	Pos	GB	Astros POR	Twins POR	Save	Attend		
5/10	30	@MIN	W 5-0	19-11	2nd	1.0	Verlander (1-0)	Ryan (0-1)	-	16,156		
5/11	31	@MIN	W 11-3	20-11	T-1st	-	Abreu (1-0)	Archer (0-1)	-	-		
5/12	32	@MIN	W 5-0	21-11	1st	(0.5)	Garcia (1-0)	Winder (0-1)	-	16,918		
8/23	124	MIN	W 4-2	79-45	1st	(11.5)	Verlander (1-0)	Sanchez (0-1)	Abreu (1)	32,639		
8/24	125	MIN	W 5-3	80-45	1st	(12.5)	Valdez (1-0)	Bundy (0-1)	-	27,070		
8/25	126	MIN	W 6-3	81-45	1st	(12.5)	Garcia (1-0)	Archer (0-1)	Montero (1)	33,320		

ASTROS YEAR-BY-YEAR RESULTS YEAR HOME ROAD TOTAL YEAR HOME ROAD TOTAL YEAR HOME ROAD TOTAL 1997 1-2 0-0 1-2 2009 0-0 2-1 2-1 2018 3-0 1-2 4-2 1-5 2019 3-4 1998 1-1 0-0 1-1 2013 1-2 0-3 2-1 1-3 1999 0-0 2-1 2-1 2014 1-2 2-1 3-3 2021 1-3 2-1 3-4 1-2 0-0 2-1 6-0 2000 1-2 2015 1-2 3-3 2022 3-0 3-0 2001 0-0 1-2 1-2 2016 2-1 3-1 5-2 2006 1-2 0-0 1-2 2017 2-1 3-0 5-1



⊕ HOUSTON *ASTROS < GOLDEN



MANAGER AARON BOONE

Sixth season in New York (427-281) Sixth full season overall (427-281)

NEW YORK IN 2022

Record: S Finish: 1st, AL	9-63
Finish:1st, AL	. East

ASTROS ALL-TIME SERIES RESULTS

Overall:	30-38
at HOU:	15-17
at NYY:	15-21

ASTROS RESULTS BY DECADE

2000s:	1-5 (.167)
2010s:	22-27 (.449)
2020s:	
Total:	

Eastern Division / American League

NEW YORK YANKEES

リロムロロ THE WEIGHT THE WEIGHT

Yankee Stadium • One East 161st Street • Bronx, NY 10451 (718) 579-4460 • yankees.com

Managing General Partner/ Chairperson:	
General Partner/ Vice Chairperson:	Jessica Steinbrenner
President:	Randy Levine, Esq.
Senior Vice President, General Manager:	Brian Cashman
Vice President, Communications & Media Relations:	Jason Zillo
Senior Director, Communications & Media Relations:.	Michael Margolis
Manager, Communication & Media Relations:	Kaitlyn Brennan
Stadium (Year Opened):	Yankee Stadium (2009)
Capacity/Dimensions:	46,537/318—408—314
Executive Director, Team Travel & Player Services:	Ben Tuliebitz

SFRIFS RECORDS

OLINEO IN	LOCKEO
Longest Winning Streak, Astros:	3 (4x, last, June 30 - July 21, 2022)
Longest Winning Streak, Yankees:	7 (June 12, 2003-June 13, 2010)
Largest Margin of Victory, Astros:	14 (Aug. 25, 2015, HOU 15, NYY 1)
Largest Margin of Victory, Yankees:	13 (June 15, 2008, NYY 13, HOU 0)
Most Runs Scored by Astros:	15 (Aug. 25, 2015 at New York)
Most Runs Scored by Yankees:	16 (April 6, 2016 at New York)
Most Runs Scored by Both Teams:	22 (April 6, 2016, NYY 16, HOU 6)
Longest Game, Innings:	14 (Sept. 29, 2013 at Houston)

^{*} home team in CAPS

	2022 SERIES REVIEW											
Date	G	Орр	Score	Rec	Pos	GB	Astros POR	Yankees POR	Save	Attend		
6/23	69	@NYY	L 6-7	43-26	1st	(9.5)	Pressly (0-1)	Castro (1-0)	-	44,071		
6/24	70	@NYY	W 3-1	44-26	1st	(10.5)	Verlander (1-0)	Severino (0-1)	Montero (1)	47,528		
6/25	71	@NYY	W 3-0	45-26	1st	(10.5)	Javier (1-0)	Cole (0-1)	Pressly (1)	45,076		
6/26	72	@NYY	L 3-6 (10)	45-27	1st	(10.5)	Martinez (0-1)	King (1-0)	-	44,028		
6/30	75	NYY	W 2-1	48-27	1st	(11.5)	Garcia (1-0)	Severino (0-1)	Pressly (1)	40,674		
7/21 (1)	92	NYY	W 3-2	60-32	1st	(10.0)	Neris (1-0)	King (0-1)	-	36,225		
7/21 (2)	93	NYY	W 7-5	61-32	1st	(10.0)	Garcia (1-0)	German (0-1)	Montero (1)	39,342		

2022 POSTSEASON REVIEW

Date	G	Орр	Score	Rec	Pos	GB	Astros POR	Yankees POR	Save	Attend
10/19	CS (1)	NYY	W 4-2	1-0	-	-	Verlander (1-0)	Schmidt (0-1)	Pressly (1)	41,487
10/20	CS (2)	NYY	W 3-2	2-0	-	-	Valdez (1-0)	Severino (0-1)	Pressly (1)	41,700
10/22	CS (3)	@NYY	W 5-0	3-0	-	-	Javier (1-0)	Cole (0-1)	- '	47,569
10/23	CS (4)	@NYY	W 6-5	4-0	-	-	Neris (1-0)	Loaisiga (0-1)	Pressly (1)	46,545

ASTROS YEAR-BY-YEAR RESULTS

							W. Comment				
YEAR	HOME	ROAD	TOTAL	YEAR	HOME	ROAD	TOTAL	YEAR	HOME	ROAD	TOTAL
2003	0-0	1-2	1-2	2014	2-1	2-1	4-2	2018	1-3	1-2	2-5
2008	0-3	0-0	0-3	2015	2-2	2-1	4-3	2019	3-0	1-3	4-3
2010	0-0	0-3	0-3	2016	1-2	1-2	2-4	2021	1-2	1-2	2-4
2013	0-3	1-2	1-5	2017	2-1	3-1	5-2	2022	3-0	2-2	5-2



O HOUSTON * ASTROS - GOLDEN E COLDEN E



MANAGER MARK KOTSAY

Second season in Oakland (60-102) Second season overall (60-102)

OAKLAND IN 2022

Record:	60-102
Finish:5th	, AL West

ASTROS ALL-TIME SERIES RESULTS

NOTITOO NEE TIME	OLINILO NEGOLIO
Overall:	97-90
at HOU:	51-40
at OAK.	46-50

ASTROS RESULTS BY DECADE

2000s:	1-5 (.167)
2010s:	70-63 (.526)
2020s:	26-22 (.541)
Total:	97-90 (.518)

Western Division / American League

Oakland Coliseum • 7000 Coliseum Way • Oakland, CA 94621 (510) 638-4900 • athletics.com

Owner/Managing Partner:	John Fisher
President:	Dave Kaval
Senior Advisor to the Managing Partner:	Billy Beane
General Manager:	David Forst
Director, Baseball Communications:	Mark Ling
Direct Phone:	(510) 746-4418
Manager, Baseball Information:	Mike Selleck
Direct Phone:	(510) 563-2233
Manager, Baseball Communications:	
Direct Phone:	(510) 563-2207
Coordinator, Baseball Communications:	Greg Korn
Direct Phone:	(510) 496-8118
Stadium (Year Opened):	
Capacity/Dimensions:	46,847/330—400—330

SFRIES RECORDS

OLITIES III	-001100
Longest Winning Streak, Astros:	
Longest Winning Streak, Athletics:	12 (June 13, 2007-July 22, 2013)
Largest Margin of Victory, Astros:	15 (Sept. 9, 2019, HOU 15, Oak 0)
Largest Margin of Victory, Athletics:	14 (Sept. 10, 2019, Oak 21, HOU 7)
Most Runs Scored by Astros:	16 (May 7, 2018 at Oakland)
Most Runs Scored by Athletics:	21 (Sept. 10, 2019 at Houston)
Most Runs Scored by Both Teams:	28 (Sept. 10, 2019, Oak 21, HOU 7)
Longest Game, Innings:	13 (Aug. 7, 2020 at Oakland)

^{*} home team in CAPS

2022 SERIES REVIEW

Date	G	Opp	Score	Rec	Pos	GB	Astros POR	Athletics POR	Save	Attend	
5/30	49	@OAK	W 5-1	31-18	1st	(4.0)	Valdez (1-0)	Blackburn (0-1)	-	8,753	15
5/31	50	@OAK	W 3-1	32-18	1st	(5.0)	Montero (1-0)	Montas (0-1)	Pressly (1)	3,469	23 NENTS
6/1	51	@OAK	W 5-4	33-18	1st	(5.5)	Abreu (1-0)	Jimenez (0-1)	Pressly (1)	5,189	9 8
7/8	83	@OAK	W 8-3	55-28	1st	(13.0)	Urquidy (1-0)	Blackburn (0-1)	-	6,012	9
7/9	84	@OAK	L 2-3	55-29	1st	(12.0)	Valdez (0-1)	Logue (1-0)	Trivino (1)	10,058	
7/10	85	@OAK	W 6-1	56-29	1st	(12.0)	Odorizzi (1-0)	Irvin (0-1)	-	10,195	
7/15	89	OAK	L 1-5	58-31	1st	(10.0)	Urquidy (0-1)	Irvin (1-0)	-	39,434	
7/16	90	OAK	W 5-0	59-31	1st	(10.0)	Verlander (1-0)	Koenig (0-1)	-	39,125	
7/17	91	OAK	L 3-4	59-32	1st	(9.0)	Montero (0-1)	Puk (1-0)	Trivino (1)	34,534	8
7/25	97	@OAK	L 5-7	64-33	1st	(12.0)	Odorizzi (0-1)	Oller (1-0)	Trivino (1)	4,105	≽ ‰
7/26	98	@OAK	L 3-5	64-34	1st	(11.0)	Garcia (0-1)	Montas (1-0)	Trivino (1)	5,130	STORY
7/27	99	@OAK	L 2-4	64-35	1st	(10.0)	Javier (0-1)	Irvin (1-0)	Puk (1)	9,367	ΞĘ
8/12	114	OAK	W 7-5	73-41	1st	(11.0)	Garcia (1-0)	Moll (0-1)	Neris (1)	31,230	₹
8/13	115	OAK	W 8-0	74-41	1st	(12.0)	McCullers Jr. (1-0)	Logue (0-1)	-	34,078	
8/14	116	OAK	W 6-3	75-41	1st	(13.0)	Javier (1-0)	Irvin (0-1)	Pressly (1)	38,906	
9/15	144	OAK	W 5-2	94-50	1st	(13.0)	Martinez (1-0)	Payamps (0-1)	Montero (1)	26,543	
9/16	145	OAK	W 5-0	95-50	1st	(14.0)	Verlander (1-0)	Martinez (0-1)	-	33,850	
9/17	146	OAK	L 5-8	95-51	1st	(14.0)	Urquidy (0-1)	Irvin (1-0)	Acevedo (1)	33,419	e 9
9/18	147	OAK	W 11-2	96-51	1st	(15.0)	Valdez (1-0)	Waldichuk (0-1)	-	30,375	PRING
											A A

YEAR	HOME	ROAD	TOTAL	YEAR	HOME	ROAD	TOTAL	YEAR	HOME	ROAD	TOTAL
2002	0-0	0-3	0-3	2015	5-4	5-5	10-9	2019	6-4	5-4	11-8
2007	1-2	0-0	1-2	2016	8-2	5-4	13-6	2020	2-0	1-7	3-7
2013	1-8	3-7	4-15	2017	6-3	6-4	12-7	2021	5-4	6-4	11-8
2014	5-5	3-6	8-11	2018	5-5	7-2	12-7	2022	7-3	5-4	12-7



⊕ HOUSTON *ASTROS < GOLDEN



MANAGER SCOTT SERVAIS

Eighth season in Seattle (528-504) Eighth season overall (528-504)

SEATTLE IN 2022

Record:	90-72
Finish:	2nd, AL West

ASTROS ALL-TIME SERIES RESULTS

Overall:	118-72
Overall:at HOU:	62-39
at SFA:	56-33

ASTROS RESULTS BY DECADE

2000s:	6-3 (.667)
2010s:	82-51 (.617)
2020s:	30-18 (.625)
Total:	118-72 (.621)

Western Division / American League

SEATTLE MARINERS

T-Mobile Park • 1250 First Avenue South • Seattle, WA 98134 (206) 346-4000 • (206) 346-4639 (Press Box) • mariners.com

Chairman & Managing Partner:	John Stanton
President, Baseball Operations:	Jerry Dipoto
VP & Assistant General Manager, Baseball Operations	Justin Hollander
Director, Major League Operations:	Jack Mosimann
Senior Vice President, Marketing and Communications	
Direct Phone:	
Vice President, Communications:	Tim Hevly
Direct Phone:	(206) 346-4402
Director, Brand Communications:	Sarah Alamshaw
Direct Phone:	
Coordinator, Baseball Information	Adam Gresch
Direct Phone:	
Coordinator, Baseball Information	Alex Mayer
Direct Phone:	(206) 346-4403
Stadium (Year Opened):	T-Mobile Park (1999)
Capacity/Dimensions:	47,378/331—401—326

SERIES RECORDS

02.11.20 112	
Longest Winning Streak, Astros:	15 (June 6, 2019-July 26, 2020)
Longest Winning Streak, Mariners:	6 (July 19-Aug. 31, 2013)
Largest Margin of Victory, Astros:	20 (Sept. 8, 2019, HOU 21, Sea 1)
Largest Margin of Victory, Mariners:	13 (June 5, 2019, SEA 14, Hou 1)
Most Runs Scored by Astros:	21 (Sept. 8, 2019 at Houston)
Most Runs Scored by Mariners:	14 (June 5, 2019 at Seattle)
Most Runs Scored by Both Teams:	25 (April 9, 2013, Hou 16, SEA 9)
Longest Game, Innings:	14 (June 6, 2019 at Seattle)
* home team in CAPS	

ാഥാ	CED	IEC	nev	IEW

	2022 SERIES REVIEW												
Date	G	Орр	Score	Rec	Pos	GB	Astros POR	Mariners POR	Save	Attend			
4/15	7	@SEA	L 1-11	4-3	1st	(0.5)	Odorizzi (0-1)	Gonzales (1-0)	-	45,023			
4/16	8	@SEA	W 4-0	5-3	1st	(0.5)	Verlander (1-0)	Flexen (0-1)	-	38,504			
4/17	9	@SEA	L 2-7	5-4	2nd	0.5	Urquidy (0-1)	Brash (1-0)	-	26,583			
5/2	23	SEA	W 3-0	12-11	2nd	2.5	Odorizzi (1-0)	Gonzales (0-1)	Montero (1)	27,321			
5/3	24	SEA	W 4-0	13-11	2nd	1.5	Javier (1-0)	Flexen (0-1)	-	23,796			
5/4	25	SEA	W 7-2	14-11	2nd	1.5	Verlander (1-0)	Brash (0-1)	-	24,110			
5/27	46	@SEA	L 1-6	29-17	1st	(2.5)	Verlander (0-1)	Flexen (1-0)	-	26,017			
5/28	47	@SEA	L 0-6	29-18	1st	(2.5)	Urquidy (1-0)	Gilbert (1-0)	-	24,007			
5/29	48	@SEA	W 2-1	30-18	1st	(3.5)	Montero (1-0)	Gonzales (0-1)	Pressly (1)	28,986			
6/6	55	SEA	L 4-7	35-20	1st	(8.5)	Javier (0-1)	Ray (1-0)	Castillo (1)	27,571			
6/7	56	SEA	W 4-1	36-20	1st	(9.5)	Verlander (1-0)	Flexen (0-1)	Pressly (1)	30,583			
6/8	57	SEA	L 3-6	36-21	1st	(9.5)	Urquidy (0-1)	Gilbert (1-0)	Castillo (1)	23,752			
7/22	94	@SEA	W 5-2	62-32	1st	(11)	Urquidy (1-0)	Gonzalez (0-1)	Neris (1)	45,290			
7/23	95	@SEA	W 3-1	63-32	1st	(12)	Verlander (1-0)	Gilbert (0-1)	Abreu (1)	43,197			
7/24	96	@SEA	W 8-5	64-32	1st	(13)	Valdez (1-0)	Ray (0-1)	Pressly (1)	34,827			
7/28	100	SEA	W 4-2	65-35	1st	(11)	Montero (1-0)	Munoz (0-1)	Pressly (1)	29,799			
7/29	101	SEA	W 11-1	66-35	1st	(12)	Verlander (1-0)	Ray (0-1)	-	38,497			
7/30	102	SEA	L 4-5	66-36	1st	(11)	Pressly (1-0)	Swanson (0-1)	Sewald (1)	37,385			
7/31	103	SEA	W 3-2 (10)	67-36	1st	(12)	Neris (1-0)	Bernardino (0-1)	/-	35,773			

2022 POSTSEASON REVIEW

Date	G	Opp	Score	Rec	Pos	GB	Astros POR	Yankees POR	Save	Attend
10/11	DS (1)	SEA	W 8-7	1-0	-	-	Montero (1-0)	Ray (0-1)	- 5	41,125
10/13	DS (2)	SEA	W 4-2	2-0	- /	-	Neris (1-0)	Castillo (0-1)	Pressly (1)	41,774
10/15	DS (3)	@SEA	W 1-0 (18)	3-0	-	-	Garcia (1-0)	Murfee (0-1)	-	47,690

YEAR	HOME	ROAD	TOTAL	YEAR	HOME	ROAD	TOTAL	YEAR	HOME	ROAD	TOTAL
2002	1-2	0-0	1-2	2015	7-3	5-4	12-7	2020	6-1	1-2	7-3
2004	0-0	2-1	2-1	2016	6-4	5-4	11-8	2021	7-3	4-5	11-8
2007	3-0	0-0	3-0	2017	7-3	7-2	14-5	2022	7-3	5-4	12-7
2013	3-7	6-3	9-10	2018	2-7	7-3	9-10				
2014	3-6	6-4	9-10	2019	10-0	8-1	18-1	1			



O HOUSTON *ASTROS - COLDEN & C



MANAGER KEVIN CASH

Ninth season in Tampa Bay (640-554) Ninth season overall (640-554)

TAMPA BAY IN 2022

Record:		
Finish:3rd,	AL	East

ASTROS ALI-TIME SERIES RESULTS

NOTICOTILE TIME	DETRIES RESSERS
Overall:	33-39
at HOU:	19-20
at TD.	14.10

ASTROS RESULTS BY DECADE

2000s:	5-1 (.833)
2010s:	19-35 (.352)
2020s:	9-3 (.750)
Total:	33-39 (.458)

Eastern Division / American League

TAMPA BAY RAYS

Tropicana Field • One Tropicana Drive • St. Petersburg, FL 33705 (727) 825-3242 • raysbaseball.com

Principal Owner:	Stuart Sternberg
President:	Brian Auld
President:	Matt Silverman
Vice President, Communications & Baseball Information	n:Jason Wallace
Direct Phone:	(727) 256-7585
Manager, Baseball Communications:	Craig Vanderkam
Direct Phone:	(727) 825-3473
Spanish Translator:	Manny Navarro
Direct Phone:	(727) 825-3344
Stadium (Year Opened):	Tropicana Field (1990)
Capacity/Dimensions:	25,025/315—404—322

SERIES RECORDS

SERIES	KEUUKUS
Longest Winning Streak, Astros:	4 (2x, last, Sept. 30, 2021-Sept. 21, 2022)
Longest Winning Streak, Rays:	7 (May 22, 2010-July 2, 2013)
Largest Margin of Victory, Astros:	7 (2x), last, (April 30, 2021 at Tampa Bay)
Largest Margin of Victory, Rays:	12 (July 1, 2013, TB 12, HOU 0)
Most Runs Scored by Astros:	14 (July 31, 2017 at Houston)
Most Runs Scored by Rays:	14 (June 26, 2011 at Houston)
Most Runs Scored by Both Teams:	24 (June 26, 2011, TB 14, HOU 10)
Longest Game, Innings:	13 (Aug. 19, 2015 at Houston)
v	

^{*} home team in CAPS

	2022 SERIES REVIEW											
Date	G	Орр	Score	Rec	Pos	GB	Astros POR	Rays POR	Save	Attend		
9/19	148	@TB	W 4-0	97-51	1st	(15.0)	Garcia (1-0)	Rasmussen (0-1)	-	10,390		
9/20	149	@TB	W 5-0	98-51	1st	(16.0)	Javier (1-0)	McClanahan (0-1)	Pressly (1)	8,992		
9/21	150	@TB	W 5-2	99-51	1st	(17.0)	McCullers Jr. (1-0)	Raley (0-1)	Pressly (1)	9,293		
9/30	157	TB	L 3-7	102-55	1st	(15.5)	Valdez (0-1)	Rasmussen (1-0)	-	37,349		
10/1	158	TB	W 2-1	103-55	1st	(15.5)	Javier (1-0)	McClanahan (0-1)	Pressly (1)	37,406		
10/2	159	TB	W 3-1	104-55	1st	(16.5)	Garcia (1-0)	Kluber (0-1)	Montero (1)	35,809		

YEAR	HOME	ROAD	TOTAL	YEAR	HOME	ROAD	TOTAL	YEAR	HOME	ROAD	TOTAL
2003	3-0	0-0	3-0	2014	1-2	1-3	2-5	2019	2-1	1-3	3-4
2008	0-0	2-1	2-1	2015	2-2	0-3	2-5	2021	2-1	2-1	4-2
2010	1-2	0-0	1-2	2016	2-1	1-2	3-3	2022	2-1	3-0	5-1
2011	0-3	0-0	0-3	2017	1-3	2-1	3-4				
2013	1-3	1-2	2-5	2018	2-1	1-3	3-4	1			





MANAGER BRUCE BOCHY

First season in Texas (---) 26th full season overall (2003-2029)

TEXAS IN 2022

Record: 4th, AL	68-94
Finish:4th, AL	West

ASTROS ALL-TIME SERIES RESULTS

Overall:	123-130
at HOU:	66-61
Overall: at HOU: at TEX:	57-69

ASTROS RESULTS BY DECADE

2000s:	26-28 (.481)
2010s:	64-87 (.424)
2020s:	33-15 (.687)
Total:	123-130 (.486)

Western Division / American League

Globe Life Field • 734 Stadium Drive • Arlington, TX 76011 (817) 273-5203 • (817) 533-1914 (Press Box) • texasrangers.com

CEMENT THE DY

GOLDEN ERA 🖯 0 🗢 0 HO

Managing Partner and Majority Owner:	Ray Davis
Executive Committee:	Bob Simpson
Chief Operating Officer and President, Business Operati	ons: Neil Leibman
Executive Vice President and General Manager:	Chris Young
Executive Vice President, Public Affairs:	John Blake
Direct Phone:	(817) 533-1656
Vice President, Baseball Communications:	Rich Rice
Direct Phone:	(817) 533-1657
Director, Baseball Communications:	Will Nadal
Direct Phone:	(817) 533-1660
Assistant Director, Baseball Communications:	Tyler Strachan
Direct Phone:	(817) 533-1663
Stadium (Year Opened):	Globe Life Field (2020)
Capacity/Dimensions:	40,518/329—407—326

CENTES NESSINES									
Longest Winning Streak, Astros:	8 (May 12-July 4, 2018)								
Longest Winning Streak, Rangers:	12 (July 7, 2013-April 11, 2014)								
Largest Margin of Victory, Astros:	14 (Sept. 13, 2021, HOU 15 TEX 1)								
Largest Margin of Victory, Rangers:	. 15 (2x, last, May 21, 2005, TEX 18, Hou 3)								
Most Runs Scored by Astros:	15 (2x, last, Sept. 13, 2021 at TEX)								
Most Runs Scored by Rangers:	18 (2x, last, May 21, 2005 at Texas)								
Most Runs Scored by Both Teams:	24 (May 16, 2008, TEX 16, Hou 8)								
Longest Game, Innings:	14 (April 12, 2015 at Texas)								

^{*} home team in CAPS

	2022 SERIES REVIEW											
Date	G	Орр	Score	Rec	Pos	GB	Astros POR	Rangers POR	Save	Attend		
4/25	16	@TEX	L 2-6	7-9	4th	3.0	Maton (0-1)	Moore (1-0)	-	17,420		
4/26	17	@TEX	W 5-1	8-9	4th	3.0	Odorizzi (1-0)	Hearn (0-1)	-	16,469		
4/27	18	@TEX	W 4-3	9-9	4th	2.5	Javier (1-0)	Martin (0-1)	Stanek (1)	20,399		
4/28	19	@TEX	W 3-2	10-9	3rd	2.5	Verlander (1-0)	Bush (0-1)	Montero (1)	19,484		
5/19	39	TEX	W 5-1	25-14	1st	(1.5)	Valdez (1-0)	Otto (0-1)	-	34,593		
5/20	40	TEX	L 0-3	25-15	1st	(1.5)	Javier (0-1)	Perez (1-0)	-	35,294		
5/21	41	TEX	W 2-1	26-15	1st	(1.5)	Verlander (1-0)	Gray (0-1)	Pressly (1)	37,187		
5/22	42	TEX	W 5-2	27-15	1st	(1.5)	Urquidy (1-0)	Hearn (0-1)	Pressly (1)	38,745		
6/13	61	@TEX	L 3-5	37-24	1st	(7.5)	Neris (0-1)			29,805		
6/14	62	@TEX	W 4-3	38-24	1st	(8.5)	Abreu (1-0)	King (0-1)	Pressly (1)	29,370		
6/15	63	@TEX	W 9-2	39-24	1st	(9.5)	Garcia (1-0)	Miller (0-1)	-	24,992		
8/9	111	TEX	W 7-5	71-40	1st	(11.5)	Urquidy (1-0)	Perez (0-1)	Pressly (2)	30,629		
8/10	112	TEX	L 4-8	71-41	1st	(10.5)	Maton (0-1)	Hearn (1-0)	-	26,670		
8/11	113	TEX	W 7-3	72-41	1st	(11.0)	Valdez (1-0)	Ragans (0-1)	-	30,872		
8/30	130	@TEX	W 4-2	83-47	1st	(11.5)	Valdez (1-0)	Dunning (0-1)	Neris (1)	25,566		
8/31	131	@TEX	W 5-3	84-47	1st	(11.5)	Javier (1-0)	Perez (0-1)	Montero (1)	19,607		
9/5	135	TEX	W 1-0	87-48	1st	(11.0)	Brown (1-0)	Perez (0-1)	Montero (1)	35,162		
9/6	136	TEX	L 3-4	87-49	1st	(10.0)	Hearn (1-0)	Valdez (0-1)	Leclerc (1)	26,803		
9/7	137	TEX	W 4-3 (10)	88-49	1st	(11.0)	Neris (1-0)	Hernandez (0-1)	7-	26,239		

	ASTROS YEAR-BY-YEAR RESULTS											
YEAR	номе	ROAD	TOTAL	YEAR	HOME	ROAD	TOTAL	YEAR	номе	ROAD	TOTAL	
2001	1-2	2-1	3-3	2009	0-3	1-2	1-5	2017	5-5	7-2	12-7	
2002	2-1	2-1	4-2	2010	0-3	1-2	1-5	2018	3-6	9-1	12-7	
2003	1-2	3-0	4-2	2011	1-2	1-2	2-4	2019	9-0	4-6	13-6	
2004	2-1	1-2	3-3	2012	1-2	0-3	1-5	2020	4-2	1-3	5-5	
2005	2-1	0-3	2-4	2013	1-9	1-8	2-17	2021	9-0	5-5	14-5	
2006	2-1	2-1	4-2	2014	7-3	4-5	11-8	2022	7-3	7-2	14-5	
2007	1-2	1-2	2-4	2015	4-5	2-8	6-13					
2008	2-1	1-2	3-3	2016	2-7	2-8	4-15	market and				

2023 OPPONENTS



at TOR:

O HOUSTON * ASTROS O GOLDEN



MANAGER JOHN SCHNEIDER

1st full season in Toronto (46-28) 1st full season overall (46-28)

TORONTO IN 2022

Finish:	2nd, AL East
	LL-TIME SERIES RESULTS
Overall:	36-29

ASTROS RESULTS BY DECADE

2000s:	3-0 (1.000)
2010s:	27-23 (.540)
2020s:	6-6 (.500)
	36-29 (.553)

Eastern Division / American League

TORONTO BLUE JAYS

Rogers Centre • 1 Blue Jays Way • Toronto, Ontario M5V 1J1 (416) 341-1000 • bluejays.com

Chairman, Toronto Blue Jays:	Edward Rogers
Vice Chairman, Toronto Blue Jays:	Roger Rai
President & CEO:	Mark A. Shapiro
Executive Vice President, Baseball Operations & Gener	al Manager:Ross Atkins
Vice President, Communications:	Andrea Goldstein
Direct Phone:	
Manager, Baseball Communications:	
Direct Phone:	(647) 283-8795
Manager, Baseball Information Communications:	Rodney Hiemstra
Direct Phone:	(519) 702-6423
Stadium (Year Opened):	Rogers Centre (1989)
Capacity/Dimensions:	41,500/328—400—328

Longest Winning Streak, Astros:	7 (Aug. 1, 2014-May 17, 2015)
Longest Winning Streak, Blue Jays:	3 (4x, last, Aug. 2-4, 2016)
Largest Margin of Victory, Astros:	18 (July 9, 2017, Hou 19, TOR 1)
Largest Margin of Victory, Blue Jays:	12 (June 16, 2019, Tor 12, HOU 0)
Most Runs Scored by Astros:	19 (July 9, 2017 at Toronto)
Most Runs Scored by Blue Jays:	12 (2x, last, June 15, 2019 at Houston)
Most Runs Scored by Both Teams:	23 (Aug. 4, 2017, HOU 16, Tor 7)
Longest Game, Innings:	14 (Aug. 1, 2016 at Houston)

^{*} home team in CAPS

	2022 SERIES REVIEW											
Date	G	Орр	Score	Rec	Pos	GB	Astros POR	Blue Jays POR	Save	Attend		
4/22	13	TOR	L 3-4	6-7	4th	1.5	Neris (0-1)	Mayza (1-0)	Romano (1)	36,757		
4/23	14	TOR	L 2-3	6-8	4th	2.5	Manoah (1-0)	Taylor (0-1)	Cimber (1)	36,075		
4/24	15	TOR	W 8-7 (10)	7-8	4th	2.5	Taylor (1-0)	Romano (0-1)	-	39,534		
4/29	20	@TOR	W 11-7	11-9	2nd	2.5	Urquidy (1-0)	Thornton (0-1)	-	35,066		
4/30	21	@TOR	L 1-2	11-10	2nd	2.5	Berrios (1-0)	Garcia (0-1)	Romano (1)	40,732		
5/1	22	@TOR	L 2-3	11-11	3rd	3.5	Valdez (0-1)	Gausman (1-0)	Romano (1)	31,802		

	ASTRUS YEAR-BY-YEAR RESULTS										
YEAR	HOME	ROAD	TOTAL	YEAR	HOME	ROAD	TOTAL	YEAR	HOME	ROAD	TOTAL
2005	3-0	0-0	3-0	2015	4-0	0-3	4-3	2019	2-1	2-1	4-2
2011	0-0	2-1	2-1	2016	1-3	1-2	2-5	2021	2-1	2-1	4-2
2013	2-1	1-3	3-4	2017	2-1	2-2	4-3	2022	1-2	1-2	2-4
2014	3-1	1-2	4-3	2018	2-1	2-1	4-2	1			



at ARI:.

⊕ HOUSTON *ASTROS < GOLDEN



MANAGER TOREY LOVULLO

Seventh season in Arizona (411-458) Seventh season overall (411-458)

ARIZONA IN 2022

Finish:	4th, NL West
ASTROS ALL-TIME SERII	
Overall:	64-79

ASTROS RESULTS BY DECADE

... 31-42

1990s:	9-9 (.500)
2000s:	29-23 (.426)
2010s:	19-25 (.432)
2020s:	7-6 (538)
Total:	64-79 (.447)

Western Division / National League

ARIZONA DIAMONDBACKS

Chase Field • 401 E. Jefferson St. • Phoenix, AZ 85001 (602) 462-6500 • (602) 462-4565 (Press Box) • dbacks.com

Managing General Partner:	Ken Kendrick
President and CEO:	Derrick Hall
EVP and General Manager:	Mike Hazen
Senior VP, Content and Communications:	Jaci Brown
Direct Phone:	(602) 904-2853
Vice President, Communications:	Casey Wilcox
Direct Phone:	(602) 741-4810
Manager, Player & Media Relations:	Shane Philipps
Direct Phone:	(951) 265-9034
Stadium (Year Opened):	Chase Field (1998)
Capacity/Dimensions:	48,405/330—407—335
Senior Director of Team Travel & Clubhouse Operations	Roger Riley

SEKIES KEUUKUS								
Longest Winning Streak, Astros:	4 (3x, last, Aug. 1-Oct. 3, 2015)							
Longest Winning Streak, Diamondbacks:	9 (Aug. 9, 2011-Aug. 19, 2012)							
Largest Margin of Victory, Astros:	16 (Oct. 2, 2015, Hou 21, ARI 5)							
Largest Margin of Victory, Diamondbacks:	10 (2x, last, Aug. 15, 2008, Ari 12, HOU 2)							
Most Runs Scored by Astros:	21 (Oct. 2, 2015 at Arizona)							
Most Runs Scored by Diamondbacks:	14 (Aug. 28, 2009 at Arizona)							
Most Runs Scored by Both Teams:	26 (Oct. 2, 2015, ARI 5, Hou 21)							
Longest Game, Innings:	13 (June 5, 2002 at Arizona)							
*! : : : : : : : : : : : : : : : : : : :								

^{*} home team in CAPS

	2022 SEASON REVIEW										
Date	G	Орр	Score	Rec	Pos	GB	Astros POR	DBacks POR	Save	Attend	
4/12	5	@ARI	W 2-1	4-1	1st	(1.5)	Neris (1-0)	Melancon (0-1)	Pressly (1)	17,674	
4/13	6	@ARI	L 2-3 (10)	4-2	1st	(1.0)	Pressly (0-1)	Perez (1-0)	-	12,660	
9/27	155	ARI	W 10-2	102-53	1st	(18.0)	Garcia (1-0)	Davies (0-1)	-	37,480	
9/28	156	ARI	L 2-5	102-54	1st	(17.0)	Moronta (1-0)	Smith (0-1)	Melancon (1)	35,670	

ASTROS YEAR-BY-YEAR RESULTS											
YEAR	HOME	ROAD	TOTAL	YEAR	HOME	ROAD	TOTAL	YEAR	HOME	ROAD	TOTAL
1998	2-1	3-3	5-4	2006	1-2	4-2	5-4	2015	2-1	2-1	4-2
1999	3-3	1-2	4-5	2007	2-1	0-4	2-5	2016	1-1	2-0	3-1
2000	0-3	1-3	1-6	2008	1-2	1-2	2-4	2017	1-1	1-1	2-2
2001	2-1	2-1	4-2	2009	2-1	2-4	4-5	2018	2-1	1-2	3-3
2002	2-1	1-2	3-3	2010	1-3	2-1	3-4	2020	2-1	1-2	3-3
2003	1-2	0-3	1-5	2011	0-3	1-3	1-6	2021	2-1	-	2-1
2004	2-2	2-0	4-2	2012	0-3	0-3	0-6	2022	1-1	1-1	2-2
2005	1_2	2-1	3-3	2014	2-0	1_1	3_1	7			



O HOUSTON * ASTROS - COLDEN E COLDEN E



MANAGER BRIAN SNITKER

Eighth season in Atlanta (542-451) Eighth season overall (542-451)

ATLANTA IN 2022

Record:		.10	1-61
Finish:	1st.	NL	East

ASTROS ALL-TIME SERIES RESULTS

Overall:	327-383
at HOU:	176-186
at ATL:	151-197

ASTROS DESILITS BY DECADE

ASTROS RESOLTS BY DECADE
1960s:
1970s:
1980s:
1990s:
2000s:
2010s:
2020s:
Total: 327-383 (.460)

Eastern Division | National League

ATLANTA BRAVES

Truist Park • 755 Battery Avenue, SE • Atlanta, GA 30339 (404) 522-7630 • (404) 614-1463 (Press Box) • braves.com

Chairman:	Terry F. McGuirk
President & CEO:	Derek Schiller
President, Baseball Operations & General Manager:	Alex Anthopoulos
Senior Vice President, Communications:	Beth Marshall
Direct Phone:	(404) 614-1336
Director, Baseball Communications:	Jonathan Kerber
Direct Phone:	(404) 614-1379
Manager, Player Relations:	Franco Garcia
Direct Phone:	(404)-614-2466
Stadium (Year Opened):	Truist Park (2017)
Capacity/Dimensions:	41,184/335—400—325
Director of Team Travel:	Jim Lovell

SERIES RECORDS

SEKIES KEGOKDS								
Longest Winning Streak, Astros:	9 (9/27/86-5/1/87)							
Longest Winning Streak, Braves:	12 (7/4/66-9/4/66)							
Largest Margin of Victory, Astros:	13 (5/20/78, HOU 13, Atl 0)							
Largest Margin of Victory, Braves:	16 (5/8/05, ATL 16, Hou 0)							
Most Runs Scored by Astros:								
Most Runs Scored by Braves:	16 (2x, last, 5/8/05 at Atlanta)							
Most Runs Scored by Both Teams:	23 (8/2/07, Hou 12, ATL 11)							
Longest Game, Innings:	17 (3x, last, 7/6/08 at Atlanta)							
* home team in CAPS								

2022 SEASON REVIEW

	EGEE GEROOM REVIEW									
Date	G	Орр	Score	Rec	Pos	GB	Astros POR	Braves POR	Save	Attend
8/19	121	@ATL	L 2-6	77-44	1st	(10.5)	McCullers Jr. (0-1)	Wright (1-0)	-	42,837
8/20	122	@ATL	L 4-5 (11)	77-45	1st	(10.5)	Stanek (0-1)	Stephens (1-0)	-	42,893
8/21	123	ATL	W 5-4	78-45	1st	(11.5)	Urquidy (1-0)	Lee (0-1)	Pressly (1)	42,531

YEAR	HOME	ROAD	TOTAL												
1962	4-5	3-6	7-11	1976	5-4	6-3	11-7	1990	9-0	4-5	13-5	2004	1-2	2-1	3-3
1963	2-7	3-6	5-13	1977	5-4	4-5	9-9	1991	2-7	3-6	5-13	2005	1-1	0-4	1-5
1964	6-3	6-3	12-6	1978	5-4	5-4	10-8	1992	0-9	5-4	5-13	2006	3-1	1-2	4-3
1965	2-7	2-7	4-14	1979	8-1	3-6	11-7	1993	2-5	3-3	5-8	2007	2-1	1-2	3-3
1966	2-7	2-7	4-14	1980	8-1	3-6	11-7	1994	1-2	2-1	3-3	2008	2-1	1-2	3-3
1967	3-6	1-8	7-11	1981	4-2	4-2	8-4	1995	1-5	5-1	6-6	2009	1-2	2-1	3-3
1968	3-6	4-5	7-11	1982	4-5	4-5	8-10	1996	4-2	2-4	6-6	2010	1-2	0-3	1-5
1969	2-7	1-8	3-15	1983	5-5	2-6	7-11	1997	2-3	2-4	4-7	2011	0-2	1-3	1-5
1970	5-4	4-5	9-9	1984	2-7	4-5	6-12	1998	3-3	2-1	5-4	2012	1-2	1-2	2-4
1971	4-5	5-4	9-9	1985	3-6	7-2	10-8	1999	1-3	0-3	1-6	2014	1-2	0-0	1-2
1972	5-4	2-3	7-7	1986	7-2	6-3	13-5	2000	4-2	0-3	4-5	2017	2-0	2-0	4-0
1973	2-7	5-4	7-11	1987	8-1	2-7	10-8	2001	1-2	2-1	3-3	2022	-	1-2	1-2
1974	6-3	6-3	12-6	1988	7-2	6-3	13-5	2002	1-2	2-1	3-3				
1975	4-5	2-7	6-12	1989	5-4	5-4	10-8	2003	0-3	1-2	1-5				



⊕ HOUSTON *ASTROS < GOLDEN



MANAGER DAVID ROSS

Fourth season in Chicago (179-205) Fourth season overall (179-205)

CHICAGO IN 2022

Record:	74-88
Finish:3r	d, NL Central

ASTROS ALL-TIME SERIES RESULTS

Overall:	380-334
at HOU:	210-148
at CHI:	170-186

ASTROS RESULTS BY DECADE

1990s:	
2000s:	80-83 (.490)
2010s·	29-28 (508)
2020s:	27 20 (1300)
Total:	380-334 (532)
10 tu 1	

Central Division | National League

HEAVY IS THE HEAD COVY THE WEIGHT

CHICAGO CUBS

Wrigley Field • 1060 W. Addison Street • Chicago, Ill 60613 (773) 404-2827 • (773) 404-4209 (Press Box) • cubs.com

CEMENT THE DY

Chairman:	Tom Ricketts
Board of Directors:	Laura Ricketts, Todd Ricketts
President of Baseball Operations:	Jed Hoyer
Director, Media Relations:	Jason Carr
Direct Phone:	(773) 404-4023
Manager, Media Relations:	Joanna Schimmel
Direct Phone:	(773) 404-4019
Representative, Media Relations:	Jesse Feldman
Direct Phone:	(773) 404-4258
Stadium (Year Opened):	Wrigley Field (1914)
Capacity/Dimensions:	41,298/355—400—353
Director, Team Travel & Clubhouse Operations:	Vijay Tekchandani

CERTED RECORDS		
Longest Winning Streak, Astros:		
Longest Winning Streak, Cubs:	5 (4x, last, June 14-29, 2004)	
Largest Margin of Victory, Astros:	16 (April 29, 1974, HOU 18, Chc 2)	
Largest Margin of Victory, Cubs:	15 (June 3, 1987, CHC 22, Hou 7)	
Most Runs Scored by Astros:	19 (June 25, 1995 at Houston)	
Most Runs Scored by Cubs:	22 (June 3, 1987 at Chicago)	
Most Runs Scored by Both Teams:	29 (June 3, 1987, Hou 7, CHC 22)	
Longest Game, Innings:	18 (2x, last, Aug. 15, 2006 at Houston)	
* L t ! CADC		

^{*} home team in CAPS

				ASTRO	S YEAR-	BY-YEAF	RESUL	S			
YEAR	HOME	ROAD	TOTAL	YEAR	HOME	ROAD	TOTAL	YEAR	HOME	ROAD	TOTAL
1962	6-3	5-4	11-7	1980	6-0	5-1	11-1	1998	3-3	4-1	7-4
1963	7-2	2-7	9-9	1981	3-0	3-1	6-1	1999	4-2	5-1	9-3
1964	5-4	2-7	7-11	1982	2-4	1-5	3-9	2000	3-3	4-2	7-5
1965	5-4	5-4	10-8	1983	4-2	3-3	7-5	2001	5-5	4-3	9-8
1966	8-1	5-4	13-5	1984	5-1	1-5	6-6	2002	5-4	6-4	11-8
1967	7-2	3-6	10-8	1985	3-3	4-2	7-5	2003	4-5	3-4	7-9
1968	6-3	2-7	8-10	1986	4-2	4-2	8-4	2004	3-6	6-4	9-10
1969	2-4	2-4	4-8	1987	1-5	3-3	4-8	2005	5-5	2-3	7-8
1970	4-2	1-5	5-7	1988	3-3	2-4	5-7	2006	4-5	4-2	8-7
1971	4-2	3-3	7-5	1989	3-3	4-2	7-5	2007	4-2	3-6	7-8
1972	5-1	4-2	9-3	1990	2-4	4-2	6-6	2008	4-4	5-4	9-8
1973	2-4	4-2	6-6	1991	2-4	1-5	3-9	2009	3-5	3-6	6-11
1974	6-0	2-4	8-4	1992	2-4	2-4	4-8	2010	5-4	6-3	11-7
1975	2-4	3-3	5-7	1993	4-2	4-2	8-4	2011	3-3	4-5	7-8
1976	5-1	2-4	7-5	1994	4-2	4-2	8-4	2012	4-2	3-6	7-8
1977	3-3	3-3	6-6	1995	4-3	4-2	8-5	2013	-	1-2	1-2
1978	5-1	1-5	6-6	1996	5-1	3-4	8-5	2016	1-2	-	1-2
1979	4-2	2-4	6-6	1997	5-1	4-2	9-3	2019	2-1	-	2-1

MANAGER DAVID BELL

Fifth season in Cincinnati (251-295) Fifth season overall (251-295)

CINCINNATI IN 2022

Record:	62-100
Finish:	4th, NL Central

ASTROS ALL-TIME SERIES RESULTS

Overall:	401-446
at HOU:	218-208
at CIN:	183-238

ASTROS RESULTS BY DECADE

1990s:	63-76 (.453)
2000s:	94-63 (.598)
2010s:	18-36 (.333)
Total	401 446 (473)

Great American Ball Park • 100 Nuxhall Way • Cincinnati, OH 4520 (513) 765-7800 • reds.com

CEO:	Bob Castellini
Vice President, General Manager:	Nick Krall
Vice President, Media Relations:	Rob Butcher
Direct Phone:	(513)-608-3633
Director, Media Relations:	Larry Herms
Direct Phone:	(513)-702-8834
Director, Media Relations, Digital Content	Jamie Ramsey
Direct Phone:	(513)-806-6053
Stadium (Year Opened):	Great American Ball Park (2003)
Capacity/Dimensions:	42,271/328—404—325
Senior Director, Team Travel:	Gary Wahoff

SERIES RECORDS

0211120	112001150
Longest Winning Streak, Astros:	
Longest Winning Streak, Reds:	11 (May 22-Sept. 5, 1995)
Largest Margin of Victory, Astros:	13 (June 14, 1983, Hou 13, CIN 0)
Largest Margin of Victory, Reds:	16 (Aug. 3, 1989, CIN 18, Hou 2)
Most Runs Scored by Astros:	13 (8x, last, Aug. 10, 2008 at Cincinnati)
Most Runs Scored by Reds:	
Most Runs Scored by Both Teams:	23 (July 8, 1962, Hou 11, CIN 12)
Longest Game, Innings:	16 (April 8, 1988 at Cincinnati)

* home team in CAPS

				ASTRO	IS YEAR-	BY-YEAF	RESULT	rs			
YEAR	HOME	ROAD	TOTAL	YEAR	HOME	ROAD	TOTAL	YEAR	HOME	ROAD	TOTAL
1962	2-7	3-6	5-13	1980	5-4	5-4	10-8	1998	5-0	3-3	8-3
1963	5-4	2-7	7-11	1981	1-5	3-3	4-8	1999	1-5	3-4	4-9
1964	4-5	2-7	6-12	1982	6-3	5-4	11-7	2000	2-4	3-3	5-7
1965	3-6	3-6	6-12	1983	6-3	7-2	13-5	2001	6-4	5-2	11-6
1966	9-0	5-4	14-4	1984	6-3	4-5	10-8	2002	5-2	6-4	11-6
1967	1-8	2-7	3-15	1985	4-5	3-6	7-11	2003	7-3	5-2	12-5
1968	4-5	5-4	9-9	1986	7-2	7-2	14-4	2004	6-1	5-5	11-6
1969	5-4	4-5	9-9	1987	3-6	2-7	5-13	2005	8-1	4-3-1	12-4-1
1970	2-7	1-8	3-15	1988	5-4	4-5	9-9	2006	3-6	2-4	5-10
1971	7-2	6-3	13-5	1989	5-4	5-4	10-8	2007	3-3	8-1	11-4
1972	2-7	4-4	6-11	1990	5-4	2-7	7-11	2008	6-3	6-0	12-3
1973	4-5	3-6	7-11	1991	6-3	3-6	9-9	2009	2-5	2-7	4-12
1974	2-7	2-7	4-14	1992	6-3	2-7	8-10	2010	3-6	2-4	5-10
1975	3-6	2-7	5-13	1993	4-3	3-3	7-6	2011	3-3	3-6	6-9
1976	3-6	3-6	6-12	1994	2-1	4-3	6-4	2012	2-7	3-3	5-10
1977	7-2	6-3	13-5	1995	1-6	0-6	1-12	2013	0-3	-	0-3
1978	6-3	1-8	7-11	1996	3-3	3-4	6-7	2016	1-2	-	1-2
1979	7-2	3-6	10-8	1997	3-3	4-2	7-5	2019	-	0-3	0-3

ASTROS FRONT OFFICE

SCOUTING + PLAYER DEVELOPMENT

2023 OPPONENTS



at HOU: at COL:..

® HOUSTON★ASTROS **GOLDE**



MANAGER BUD BLACK

Seventh season in Colorado (417-453) Seventh season overall (1066-1166)

COLORADO IN 2022

Record:	68-94
Finish:	5th, NL West
	TIME OFFICE DECLITO

Overall:....

ASTROS RESULTS BY DECADE					
1990s:	33-41 (.445) 39-26 (.600) 21-15 (.583) 6-2 (.750)				
2000s:	39-26 (.600)				
2010s:	21-15 (.583)				
2020s:	6-2 (.750)				

.... 401-446 (.541)

Western Division | National League

COLORADO ROCKIES

Coors Field • 2001 Blake Street • Denver, CO 80205 (303) 292-0200 • rockies.com

Chairman & Principal Owner:	Richard I Monfort
President & COO:	
Senior Vice President & General Manager:	
Vice President, Communications and Mark	keting: Alyssa Bruno
Senior Director, Communications:	Cory Little
Direct Phone:	(303) 312-2232
Manager, Communications:	Shelby Cravens
Direct Phone:	(303)-312-2274
Coordinator, Communications:	Robert Livingston
Stadium (Year Opened):	Coors Field (1995)
Capacity/Dimensions:	50,398/347—415—350
SERIES RI	-CORDS
Longest Winning Streak, Astros:	9 (Aug. 15, 2018-Aug. 20, 2020)
Longest Winning Streak, Rockies:	
Largest Margin of Victory, Astros:	
Largest Margin of Victory, Rockies:	
Most Runs Scored by Astros:	16 (3x, last, July 28, 1999 at Colorado)

Most Runs Scored by Rockies: 19 (Sept. 25, 2011 at Houston)

Most Runs Scored by Both Teams:26 (May 13, 2009, Hou 15, COL 11)

ASTROS YEAR-BY-YEAR RESULTS YEAR HOME ROAD TOTAL YEAR HOME ROAD TOTAL YEAR HOME ROAD TOTAL YEAR HOME ROAD TOTAL 2000 4-5 1993 2-4 0-7 2-11 2-1 2-4 2007 1-2 4-3 2015 2-0 1994 4-3 1-2 5-5 2001 3-0 1-2 4-2 2008 3-3 2018 2-2 1-2 2-1 1-1 1-1 1995 3-2 1-2 4-4 2002 2-1 1-2 3-3 2009 3-1 2-1 5-2 2019 2-0 2-0 4-0 1996 4-3 1-5 5-8 2003 2-1 2-1 4-2 1-1 2010 3-1 4-2 2020 2-0 2-0 4-0 1997 4-2 2-3 6-5 2004 3-0 2-1 5-1 2011 2-2 0-3 2-5 2021 0-2 1998 4-2 1-4 5-6 2005 3-0 2-1 5-1 2012 2-1 0-4 2-5 1999 3-1 3-1 6-2 2006 2-1 0-3 2-4 2013 1-1

^{*} home team in CAPS



** HOUSTON*ASTROS *** GOLDEN **
REIGNING CHAMPS



MANAGER DAVE ROBERTS

Eighth season in Los Angeles (653-380) Eighth full season overall (653-381)

LOS ANGELES IN 2022

Record:	111-51
Finish:	1st, NL West
VOLDUG VIII.	TIME OFFICE DECLITO

A91K09 ATT-1IME 9EKIE9 KE90T19

Overall:	328-394
at HOU:	180-174
at LAD:	148-220

ASTROS RESULTS BY DECADE

1990s:	65-57 (.532)
2000s:	32-34 (.484)
2010s:	13-14 (.481)
	1-3 (.250)
	328-394 (.527)

Western Division | National League

LOS ANGELES DODGERS

Dodger Stadium • 1000 Vin Scully Ave • Los Angeles, CA 90012 (323) 224-1301 (Press Box) • dodgers.com

Chairman & Principal Owner:	
President & CEO:	
President of Baseball Operations:	Andrew Friedman
Vice President, Communications and Public Relations	Nicole Chayet Singer
Direct Phone:	(323) 224-1549
Senior Director, Public Relations:	Joe Jareck
Direct Phone:	(323) 224-1549
Director, Player Relations & Publicity:	Juan Dorado
Direct Phone:	(323)-224-1342
Stadium (Year Opened):	Dodger Stadium (1962)
Capacity/Dimensions:	56,000/330—395—330
Senor Director, Team Travel:	Scott Akasaki

SFRIFS RECORDS

KEUUKUS
9 (June 22, 1966-May 8, 1967)
14 (Aug. 26, 2003, HOU 18, Lad 4)
12 (2x, last, Sept. 14, 1973, Lad 13, HOU 1)
18 (Aug. 26, 2003 at Houston)
16 (Apr. 5, 1983 at Houston)
26 (Sept. 17, 1972, HOU 15, Lad 11)
22 (June 3, 1989 at Florida)

^{*} home team in CAPS

YEAR	HOME	ROAD	TOTAL												
1962	2-7	4-5	6-12	1976	3-6	2-7	5-13	1990	5-4	4-5	9-9	2004	0-2	1-3	1-5
1963	4-5	1-8	5-13	1977	5-4	4-5	9-9	1991	5-4	3-6	8-10	2005	3-0	1-2	4-2
1964	3-6	4-5	7-11	1978	4-5	3-6	7-11	1992	8-1	5-4	13-5	2006	2-1	1-2	3-3
1965	3-6	2-7	5-13	1979	5-4	5-4	10-8	1993	4-2	5-2	9-4	2007	2-1	2-2	4-3
1966	3-6	4-5	7-11	1980	6-3	3-7	9-10	1994	1-2	0-6	1-8	2008	1-3	3-0	4-3
1967	5-4	5-4	10-8	1981	3-3	1-5	4-8	1995	1-1	2-1	3-2	2009	2-1	2-2	4-3
1968	6-3	5-4	11-7	1982	3-6	4-5	7-11	1996	4-2	2-4	6-6	2010	2-2	0-2	2-4
1969	4-5	2-7	6-12	1983	4-5	2-7	6-12	1997	4-1	3-3	7-4	2011	2-1	2-4	4-5
1970	3-6	5-4	8-10	1984	5-4	4-5	9-9	1998	1-2	2-4	3-6	2012	1-2	1-2	2-4
1971	4-5	4-5	8-10	1985	2-7	4-5	6-12	1999	4-2	2-1	6-3	2015	3-0	-	3-0
1972	3-6	4-5	7-11	1986	7-2	3-6	10-8	2000	1-2	2-4	3-6	2018	-	2-1	2-1
1973	6-3	5-4	11-7	1987	7-2	5-4	12-6	2001	2-1	0-3	2-4	2020	0-2	1-1	1-3
1974	3-6	2-7	5-13	1988	4-5	5-4	9-9	2002	1-2	2-1	3-3	2021	1-1	1-1	2-2
1975	5-4	1-8	6-12	1989	6-3	4-5	10-8	2003	2-1	2-1	4-2				





MANAGER SKIP SCHUMAKER

First season in Miami (---) First season overall (---)

MIAMI IN 2022

Record:	69-93
Record:Finish:	4th, NL East
ASTROS ALL-TIME S	
Overall:at HOU:at MIA:	83-80
at HOU:	50-32
at MIA:	33-48

ASTROS RESULTS BY DECADE

1990s:	39-32 (.549)
2000s:	34-30 (.531)
2010s:	9-16 (.375)
2020s:	1-2 (.333)
Total:	

Eastern Division | National League

Marlins Park • 501 Marlins Way • Miami, FL 33125 (305) 480-1300 • (305) 480-3631 (Press Box) • marlins.com CEMENT THE DY

Chairman & Principal Owner:	Bruce Sherman
General Manager:	Kim Ng
President of Business Operations:	Caroline O'Connor
Senior Vice President, Communications and Outreach: .	Jason Latimer
Direct Phone:	(305) 812-3564
Director, Communications:	Jon Erik Alvarez
Direct Phone:	(305) 281-8559
Coordinator, Media Relations:	Gali Sharoni
Direct Phone:	(305)-480-1392
Stadium (Year Opened):	LoanDepot Park (2012)
Capacity/Dimensions:	37,442/344—400—335
Director, Team Travel & Clubhouse Operations:	Max Thomas

SERIES REC	URDS
Longest Winning Streak, Astros:	7 (5/29/93-8/25/93)
Longest Winning Streak, Marlins:	7 (7/15/96-9/27/96)
Largest Margin of Victory, Astros:	12 (7/15/06, Hou 12, FLA 0)
Largest Margin of Victory, Marlins:	
Most Runs Scored by Astros:	14 (8/12/09 at Florida)
Most Runs Scored by Marlins:	15 (7/15/96 at Florida)
Most Runs Scored by Both Teams:	20 (2x, last, 8/12/09, Hou 14, FLA 6)
Longest Game, Innings:	16 (8/20/99 at Florida)
* home team in CAPS	

2022 SEASON REVIEW										
Date	G	Орр	Score	Rec	Pos	GB	Astros POR	Braves POR	Save	Attend
6/10	58	MIA	L 4-7	36-22	1st	(9.0)	Garcia (0-1)	Sulser (0-1)	Scott (1)	34,163
6/11	59	MIA	L 1-5	36-23	1st	(8.0)	Valdez (0-1)	Garrett (1-0)	-	31,379
6/12	60	MIA	W 9-4	37-23	1st	(8.5)	Verlander (1-0)	Cabrera (0-1)	-	29,341

	ASTROS YEAR-BY-YEAR RESULTS														
YEAR	HOME	ROAD	TOTAL	YEAR	HOME	ROAD	TOTAL	YEAR	HOME	ROAD	TOTAL	YEAR	HOME	ROAD	TOTAL
1993	4-2	5-1	9-3	1999	2-2	5-0	7-2	2005	2-2	1-2	3-4	2011	1-2	0-4	1-6
1994	2-1	2-1	4-2	2000	3-1	2-2	5-3	2006	2-1	2-2	4-3	2012	1-2	1-2	2-4
1995	3-3	1-5	4-8	2001	1-2	2-1	3-3	2007	2-0	1-2	3-2	2014	0-3	0-0	0-3
1996	5-1	0-6	5-7	2002	2-1	1-2	3-3	2008	2-1	0-3	2-4	2021	-	3-0	3-0
1997	3-2	1-5	4-7	2003	3-0	2-1	5-1	2009	2-1	1-3	3-4	2022	1-2	-	1-2
1998	5-1	1-2	6-3	2004	1-2	2-1	3-3	2010	2-1	1-2	3-3				



© HOUSTON * ASTROS - GOLDEN



MANAGER CRAIG COUNSELL

Ninth season in Milwaukee (615-555) Ninth full season overall (615-555)

MILWAUKEE IN 2022

Record:	86-76
Finish:	2nd, NL Central

ASTROS ALL-TIME SERIES RESULTS

Overall:	130-116
at HOU:	77-45
at MIL:	53-71

ASTROS RESULTS BY DECADE

1990s:	18-9 (.666)
2000s:	88-74 (.543)
	24-33 (.410)
Total:	130-116 (528)

Central Division | National League

MILWAUKEE BREWER

American Family Field • 1 Brewers Way • Milwaukee, WI 53214 (414) 902-4400 • brewers.com

Chairman & Principal Owner:	Mark Attanasio
President, Business Operations:	Rick Schlesinger
SVP, General Manager:	Matt Arnold
SVP, Communications & Affiliate Operations:	Tyler Barnes
Direct Phone:	(414) 687-5216
Senior Director, Media Relations:	Mike Vassallo
Direct Phone:	(414) 687-5540
Manager, Media Relations:	Andrew Gruman
Direct Phone:	(414)-336-1569
Stadium (Year Opened):	American Family Field (2001)
Capacity/Dimensions:	41,700/344—400—345
Manager, Team Travel and Clubhouse Operatiosn:	Joe Swanhart

SERIES RECORDS

OZIIIIZO	TILL OUT TO
Longest Winning Streak, Astros:	
Longest Winning Streak, Brewers:	
Largest Margin of Victory, Astros:	
Largest Margin of Victory, Brewers:	
Most Runs Scored by Astros:	
Most Runs Scored by Brewers:	. 14 (2x) Last, (April 22, 2011 at Milwaukee)
Most Runs Scored by Both Teams:	25 (April 18, 2006, HOU 13, Mil 12)
Longest Game, Innings:	16 (May 22, 2000, Game 1 at Milwaukee)

^{*} home team in CAPS

YEAR	HOME	ROAD	TOTAL	Y	AR	HOME	ROAD	TOTAL	. 1	YEAR	HOME	ROAD	TOTAL
1997	1-2	0-0	1-2	20	03	4-3	5-5	9-8		2009	4-5	1-5	5-10
1998	6-0	3-2	9-2	20	04	8-2	5-4	13-6		2010	5-1	3-6	8-7
1999	5-2	3-3	8-5	20	05	7-2	3-3	10-5		2011	2-7	1-5	3-12
2000	4-2	3-4	7-6	20	06	5-1	5-4	10-5		2012	5-3	3-6	8-9
2001	5-2	7-3	12-5	20	07	3-6	2-7	5-13		2016	-	1-2	1-2
2002	6-3	4-5	10-8	20	800	4-2	3-6	7-8		2019	1-1	1-1	2-2



⊕ HOUSTON *ASTROS < GOLDEN



MANAGER BUCK SHOWALTER

Second season in New York (101-61) 22nd season overall (1652--1578)

NEW YORK IN 2022

Record:	101-61
Finish:	2nd, NL East

ASTROS ALL-TIME SERIES RESULTS

Overall:	316-260-1
at HOU:	181-108-1
at NYM:	135-152

ASTROS RESULTS BY DECADE

1960s:	87-49-1 (.640)
1970s:	61-59 (.508)
1980s:	61-56 (.521)
1990s:	61-46 (.570)
2000s:	28-39 (.418)
2010s:	14-11 (.560)
2020s:	4-0 (1.000)
Total:	316-260-1 (.548)

@NYM

W 2-0

47-27

Eastern Division | National League

HEAVY IS THE HEAD THE WEIGHT THE WEIGHT

NEW YORK METS

Citi Field • 41 Seaver Way • Flushing, NY 11368 (718) 565-4330 • (718) 507-4518 (Press Box) • mets.com

THE DYNASTY

COLDEN ERA 3000 HO

Owner, Chairman and CEO:	Steven A. Cohen						
General Manager:	Billy Eppler						
Chief Communications Officer:	Nancy Elder						
Direct Phone:	(917) 856-0426						
Senior Director, Communications:	Ethan Wilson						
Direct Phone:							
Director, Communications & Publications:	Zach Weber						
Direct Phone:	(516) 642-6718						
Manager, Communications:	Alan Suriel						
Direct Phone:							
Stadium (Year Opened):	Citi Field (2009)						
Capacity/Dimensions:	41,922/335—408—330						
Manager, Team Travel:	Edgardo Suero						
OEDIEO DEGODDO							

SERIES RECORDS

SEKIES KI	COKDO
Longest Winning Streak, Astros:	10 (5/23/69-5/29-70)
Longest Winning Streak, Mets:	7 (7/17/66-7/27/66)
Largest Margin of Victory, Astros:	13 (2x, last, 7/30/02, Hou 16, NYM 3)
Largest Margin of Victory, Mets:	16 (8/30/99, Nym 17, HOU 1)
Most Runs Scored by Astros:	16 (3x, last, 7/30/02 at New York)
Most Runs Scored by Mets:	17 (8/30/99 at Houston)
Most Runs Scored by Both Teams:	22 (5/6/73, Hou 14, NYM 8)
Longest Game, Innings:	24 (4/15/68 at Houston)
nome team in en i	

Smith (0-1)

Pressly (1)

29,230

	2022 SEASON REVIEW										
Date	G	Орр	Score	Rec	Pos	GB	Astros POR	Braves POR	Save	Attend	
6/21	67	NYM	W 8-2	42-25	1st	(10.0)	Urquidy (1-0)	Williams (0-1)	-	35,140	
6/22	68	NYM	W 5-3	43-25	1st	(10.0)	Garcia (1-0)	Carrasco (0-1)	Pressly (1)	35,415	
6/28	73	@NYM	W/ 9-1	46-27	1st	(10.0)	Valdez (1-0)	Carrasco (0-1)	_	36 673	

(11.0) Verlander (1-0)

ASTROS YEAR-BY-YEAR RESULTS

YEAR	HOME	ROAD	TOTAL													
1962	7-1	6-2	13-3	1976	3-3	3-3	6-6	1990	4-2	1-5	5-7	2004	1-2	1-2	2-4	
1963	7-2	6-3	13-5	1977	4-2	2-4	6-6	1991	3-3	4-2	7-5	2005	3-1	2-4	5-5	
1964	7-2	2-7	9-9	1978	4-2	3-3	7-5	1992	3-3	2-4	5-7	2006	1-2	1-2	2-4	
1965	7-2	7-2	14-4	1979	5-1	4-2	9-3	1993	6-0	5-1	11-1	2007	2-2	0-3	2-5	
1966	4-5	3-6	7-11	1980	5-1	3-3	8-4	1994	2-1	1-2	3-3	2008	3-0	2-2	5-2	
1967	8-1	3-6	11-7	1981	5-1	1-2	6-3	1995	3-3	3-3	6-6	2009	1-2	0-3	1-5	
1968	5-4	5-4	10-8	1982	4-2	4-2	8-4	1996	4-2	4-2	8-4	2010	2-2	1-2	3-4	
1969	6-0	4-2	10-2	1983	4-2	5-1	9-3	1997	3-2	4-2	7-4	2011	1-2	2-1	3-3	
1970	4-2	2-4	6-6	1984	1-5	3-3	4-8	1998	3-3	2-1	5-4	2012	3-0	1-2	4-2	
1971	3-3	3-3	6-6	1985	2-4	2-4	4-8	1999	1-2	3-3	4-5	2014	0-0	1-2	1-2	
1972	3-3	2-4	5-7	1986	4-2	1-5	5-7	2000	1-3	1-2	2-5	2017	3-0	-	3-0	
1973	2-4	4-2	6-6	1987	3-3	3-3	6-6	2001	2-1	1-2	3-3	2022	2-0	2-0	4-0	
1974	4-2	2-4	6-6	1988	4-2	1-5	5-7	2002	2-1	2-1	4-2					
1075	3-3	1-5	1-8	1989	3-3	3-3	6-6	2002	1.2	1 2	2.4					

6/29

2023 OPPONENTS



MANAGER ROB THOMSON

™ HOUSTON * ASTROS

First full season in Philadelphia (65-46) First full season overall (65-46)

PHILADELPHIA IN 2022

Record:	87-75
Finish:	3rd, NL East

ASTROS ALL-TIME SERIES RESULTS

Overall:	281-294
at HOU:	162-124
at DHI:	110-170

ASTROS RESULTS BY DECADE

1960s:	51-87 (.370)
1970s:	59-61 (.492)
1980s:	
1990s:	62-43 (.590)
2000s:	39-27 (.591)
2010s:	11-14 (.440)
2020s:	2-1 (.666)
Total:	281-294 (488)

PHILADELPHIA PHI

Citizens Bank Park • One Citizens Bank Way • Philadelphia, PA 19148 (215) 463-6000 • (215) 218-5264 (Press Box) • phillies.com

Managing Partner:	John Middleton
President, Baseball Operations:	Dave Dombrowski
Executive Vice President	David Buck
Vice President/General Manager	Sam Fuld
Vice President, Baseball Communications:	Kevin Gregg
Direct Phone:	(215) 218-5297
Vice President, Communications:	Bonnie Clark
Direct Phone	(215) 218-5371
Manager, Baseball Communications:	Chris Ware
Direct Phone:	(215) 218-5245
Stadium (Year Opened):	Citizens Bank Park (2004)
Capacity/Dimensions:	43,651/330—401—329
Manager, Team Travel:	Jameson Hall

SERIES RECORDS

Longest Winning Streak, Astros:	
Longest Winning Streak, Phillies:	
Largest Margin of Victory, Astros:	
Largest Margin of Victory, Phillies:	
Most Runs Scored by Astros:	17 (5/13/02 at Houston)
Most Runs Scored by Phillies:	
Most Runs Scored by Both Teams:	
Longest Game, Innings:	16 (2x, last, 8/24/10 at Philadelphia)
* home team in CAPS	

2022 SEASON REVIEW											
Date	G	Орр	Score	Rec	Pos	GB	Astros POR	Phillies POR	Save	Attend	
10/3	160	PHI	L 0-3	104-56	1st	(16.5)	McCullers Jr. (0-1)	Nola (1-0)	Eflin (1)	32,324	
10/4	161	PHI	W 10-0	105-56	1st	(16.0)	Verlander (1-0)	Suarez (0-1)	-	32,032	
10/5	162	PHI	W 3-2	106-56	1st	(16.0)	Valdez (1-0)	Plassmeyer (0-1)	Pressly (1)	32,432	

	2022 WORLD SERIES REVIEW										
Date	G	Орр	Score	Rec	Pos	GB	Astros POR	Phillies POR	Save	Attend	
10/28	WS (1)	PHI	L 5-6	0-1	-	-	Garcia (0-1)	Dominguez (1-0)	Roberston (1)	42,903	
10/29	WS (2)	PHI	W 5-2	1-1	-	-	Valdez (1-0)	Wheeler (0-1)	-	42,926	
11/1	WS (3)	@PHI	L 0-7	1-2	-	-	McCullers Jr. (0-1)	Suarez (1-0)	-	45,712	
11/2	WS (4)	@PHI	W 5-0	2-2	-	-	Javier (1-0)	Nola (0-1)	-	45,693	
11/3	WS (5)	@PHI	W 3-2	3-2	-	-	Verlander (1-0)	Syndergaard (0-1)	Pressly (1)	45,693	
11/5	WS (6)	PHI	W 4-1	4-2	-	-	Valdez (1-0)	Wheeler (0-1)	Pressly (1)	42,958	

YEAR	HOME	ROAD	TOTAL												
1962	1-8	0-9	1-17	1976	3-3	1-5	4-8	1990	3-3	2-4	5-7	2004	3-0	3-0	6-0
1963	6-3	2-7	8-10	1977	4-2	0-6	4-8	1991	4-2	3-3	7-5	2005	3-0	3-0	6-0
1964	3-6	2-7	5-13	1978	5-1	1-5	6-6	1992	4-2	4-2	8-4	2006	0-3	2-1	2-4
1965	2-7	4-5	6-12	1979	2-4	3-3	5-7	1993	2-4	3-3	5-7	2007	2-1	1-2	3-3
1966	5-4	2-7	7-11	1980	2-4	1-5	3-9	1994	3-0	2-1	5-1	2008	2-2	1-2	3-4
1967	5-4	2-7	7-11	1981	4-0	0-6	4-6	1995	1-5	4-2	5-7	2009	4-0	2-2	6-2
1968	6-3	3-6	9-9	1982	4-2	3-3	7-5	1996	5-1	5-1	10-2	2010	0-3	4-0	4-3
1969	5-1	3-3	8-4	1983	1-5	3-3	4-8	1997	2-4	2-3	4-7	2011	2-1	0-3	2-4
1970	3-3	1-5	4-8	1984	3-3	3-3	6-6	1998	3-0	4-2	7-2	2012	2-1	1-2	3-3
1971	4-2	4-2	8-4	1985	3-3	1-5	4-8	1999	2-1	4-0	6-1	2014	0-0	0-3	0-3
1972	6-0	3-3	9-3	1986	3-3	3-3	6-6	2000	3-3	2-1	5-4	2017	0-0	2-1	2-1
1973	3-3	4-2	7-5	1987	2-4	4-2	6-6	2001	1-2	2-1	3-3	2022	2-1	-	2-1
1974	4-2	2-4	6-6	1988	5-1	3-3	8-4	2002	3-0	0-3	3-3	1			
1975	4-2	2-4	6-6	1989	6-1	3-2	9-3	2003	1-2	1-2	2-4				



⊕ HOUSTON *ASTROS < GOLDEN



MANAGER DEREK SHELTON

Fourth season in Pittsburgh (142-242) Fourth season overall (142-242)

PITTSBURGH IN 2022

Record:	62-100
Finish:	5th, NL Centra

ASTROS ALL-TIME SERIES RESULTS

Overall:	343-366
at HOU:	204-148
at PIT:	139-218

ASTROS RESULTS BY DECADE

1990s:	67-54 (.553)
	0= 44 (440)
2010s·	27-32 (457)
2020s:	
Total·	

Central Division | National League

PITTSBURGH PIRATES

PNC Park • 115 Federal Street • Pittsburg, PA 15212 (412) 323-5000 • pirates.com CEMENT THE DY

Chairman:	Bob Nutting
President:	Travis Williams
General Manager:	Ben Cherington
Director, Baseball Communications:	Patrick Kurish
Director, Media Relations:	Dan Hart
Director, Communications:	Melissa Strozza
Stadium (Year Opened):	PNC Park (2001)
Capacity/Dimensions:	38,075/325—399—320
Manager, Team Travel:	Ryan Denlinger

SERIES RECORDS

SERIES I	REGURDS
Longest Winning Streak, Astros:	
Longest Winning Streak, Pirates:	9 (3x, last, May 12-July 8, 2012)
Largest Margin of Victory, Astros:	14 (Aug. 14, 2000, HOU 16, Pit 2)
Largest Margin of Victory, Pirates:	13 (2x, last, July 23, 1967, PIT 15, Hou 2)
Most Runs Scored by Astros:	19 (May 11, 1999 at Houston)
Most Runs Scored by Pirates:	
Most Runs Scored by Both Teams:	27 (May 11, 1999, HOU 19, Pit 8)
Longest Game, Innings:	18 (May 27, 2006 at Pittsburgh)
* home team in CAPS	

YEAR	номе	ROAD	TOTAL	YEAR	номе	ROAD	TOTAL	YEAR	HOME	ROAD	TOTAL	YEAR	НОМЕ	ROAD	TOTAL
1962	2-7	5-4	7-11	1976	7-2	3-6	10-8	1990	7-2	3-6	10-8	2004	1-2	1-2	2-4
1963	5-4	3-6	8-10	1977	4-5	5-4	9-9	1991	4-5	5-4	9-9	2005	2-2	1-2	3-4
1964	5-4	2-7	7-11	1978	5-4	1-8	6-12	1992	7-2	5-4	12-6	2006	0-3	1-2	1-5
1965	2-7	1-8	3-15	1979	3-6	4-5	7-11	1993	1-6	2-4	3-10	2007	2-1	0-3	2-4
1966	5-4	1-8	6-12	1980	8-1	3-6	11-7	1994	5-1	3-1	8-2	2008	4-0	3-1	7-1
1967	5-4	1-8	6-12	1981	4-2	5-4	9-6	1995	3-1	2-2	5-3	2009	1-2	1-2	2-4
1968	5-4	3-6	8-10	1982	4-5	1-8	5-13	1996	4-2	4-2	8-4	2010	2-4	0-3	2-7
1969	8-1	2-7	10-8	1983	6-3	6-3	12-6	1997	2-3	1-5	3-8	2011	2-1	2-2	4-3
1970	7-2	3-6	10-8	1984	7-2	5-4	12-6	1998	4-2	2-1	6-3	2012	0-3	1-5	1-8
1971	5-4	4-5	9-9	1985	8-1	7-2	15-3	1999	2-1	3-3	5-4	2015	1-1	1-1	2-2
1972	5-4	8-1	13-5	1986	5-4	4-5	9-9	2000	0-6	1-2	1-8	2016	-	2-1	2-1
1973	6-3	5-4	11-7	1987	7-2	3-6	10-8	2001	0-3	3-0	3-3	2019	1-2	-	1-2
1974	5-4	5-4	10-8	1988	2-7	5-4	7-11	2002	1-2	0-3	1-5				
1975	1-8	4-5	5-13	1989	6-3	2-7	8-10	2003	1-2	1-2	2-4				

2023 OPPONENTS





at SD:

O HOUSTON *ASTROS GOLDEN ON HOUSTON *ASTROS



MANAGER BOB MELVIN

Second season in San Diego (89-73) 20th season overall (1435-1345)

SAN DIEGO IN 2022

Finish:	2nd, NL West
	ASTROS ALL-TIME SERIES RESULTS
Overall:	316-290

ASTROS RESULTS BY DECADE

1990s:	62-67 (.480)
2000s:	
2010s:	13-16 (.448)
2020s:	
Total:	

Western Division | National League

SAN DIEGO PADRES

Petco Park • 100 Park Boulevard • San Diego, CA 92101 (619) 795-5000 • (619) 795-5267 (Press Box) • padres.com

Chairman: Chief Executive Officer:	
President of Baseball Operations & General Manager:	
Vice President, Communications:	Craig Hughner
Director, Business Communications & Spanish Media Re	lations: . Danny Sanchez
Direct Phone:	(619) 371-6228
Director, Media Relations & Baseball Information:	Darren Feeney
Direct Phone:	(619) 309-6996
Stadium (Year Opened):	Petco Park (2004)
Capacity/Dimensions:	39,909/344—400—335

SERIES RECORDS

Longest Winning Streak, Astros:	9 (June 22, 1979-Sept. 17, 1979)
Longest Winning Streak, Padres:	8 (2x, last, July 29, 1990-Sept. 18, 1990)
Largest Margin of Victory, Astros:	12 (Sept. 16, 1997, HOU 15, Sd 3)
Largest Margin of Victory, Padres:	15 (Apr. 7, 1996, Nym 17, HOU 2)
Most Runs Scored by Astros:	15 (Sept. 16, 1997 at Houston)
Most Runs Scored by Padres:	18 (July 29, 2007 at Houston)
Most Runs Scored by Both Teams:	29 (July 29, 2007, Hou 11, SD 18)
Longest Game, Innings:	21 (Sept. 24, 1971 at San Diego)
* home team in CAPS	

YEAR	HOME	ROAD	TOTAL	YEAR	HOME	ROAD	TOTAL	YEAR	номе	ROAD	TOTAL	YEAR	номе	ROAD	TOTAL
1969	8-1	2-7	10-8	1981	4-1	7-2	11-3	1993	4-2	4-3	8-5	2005	3-1	1-2	4-3
1970	7-2	7-2	14-4	1982	5-4	4-5	9-9	1994	4-3	1-2	5-5	2006	1-2	2-1	3-3
1971	4-5	6-3	10-8	1983	7-2	4-5	11-7	1995	4-1	3-3	7-4	2007	2-2	2-1	4-3
1972	4-1	8-1	12-2	1984	4-5	2-7	6-12	1996	2-4	4-2	6-6	2008	2-0	1-3	3-3
1973	6-3	4-3	10-6	1985	8-1	4-5	12-6	1997	2-4	4-1	6-5	2009	3-0	3-1	6-1
1974	6-3	5-4	11-7	1986	5-4	5-4	10-8	1998	2-1	3-3	5-4	2010	1-2	1-3	2-5
1975	4-5	5-4	9-9	1987	4-5	1-8	5-13	1999	6-0	2-1	8-1	2011	2-2	1-3	3-5
1976	7-3	3-5	10-8	1988	4-5	2-7	6-12	2000	0-3	2-4	2-7	2012	2-2	1-3	3-5
1977	4-5	4-5	8-10	1989	5-4	3-6	8-10	2001	1-5	2-1	3-6	2015	-	3-0	3-0
1978	5-4	3-6	8-10	1990	3-6	1-8	4-14	2002	2-1	2-1	4-2	2018	2-1	-	2-1
1979	8-1	6-3	14-4	1991	4-5	2-7	6-12	2003	1-2	2-1	3-3	2020	-	0-3	0-3
1980	4-5	7-2	11-7	1992	6-3	1-8	7-11	2004	1-2	1-2	2-4	2021	1-2	1-2	2-4



⊕ HOUSTON *ASTROS < GOLDEN



MANAGER GABE KAPLER

Fourth season in San Francisco (217-167) Sixth season overall (378-330)

SAN FRANCISCO IN 2022

Record:.	81-81
Finish:	81-81 3rd, NL Wes
	ASTROS ALL-TIME SERIES RESULTS

Overall: at HOU: .. 202-165 at SF:...

150-215

	SOULS BY DECADE
1990s:	
2000s:	24-42 (.353)
2010s:	13-20 (.393)
2020s:	3-3 (.500)
Total:	352-380 (.480)

Western Division | National League

SAN FRANCISCO GIANTS

Oracle Park • 24 Willie Mays Plaza • San Francisco, CA 94107 (415) 972-2000 • (415) 972-2450 (Press Box) • sfgiants.com

CEMENT THE DY

President & Chief Executive Officer:	
President of Baseball Operations:	Farhan Zaidi
General Manager:	Pete Putila
Vice President, Media Relations:	Matt Chisholm
Direct Phone:	(415) 519-8846
Senior Manager, Media Relations:	Megan Brown
Direct Phone:	(925) 890-3125
Senior Manager, Baseball Information:	Mike Passanisi
Direct Phone:	(707)-799-8483
Stadium (Year Opened):	Oracle Park (2000)
Capacity/Dimensions:	41,331/339—404—421

GEDIEG DECODOS

SERIES I	KEUUKUS
Longest Winning Streak, Astros:	
Longest Winning Streak, Giants:	11 (Sept. 22, 1964-May 22, 1965)
Largest Margin of Victory, Astros:	14 (July 7, 1971, Hou 18, SF 4)
Largest Margin of Victory, Giants:	
Most Runs Scored by Astros:	
Most Runs Scored by Giants:	
Most Runs Scored by Both Teams:	24 (July 15, 1995, Hou 15, SF 9)
Longest Game, Innings:	
* 1	

^{*} home team in CAPS

	ASTROS YEAR-BY-YEAR RESULTS														
YEAR	HOME	ROAD	TOTAL	YEAR	HOME	ROAD	TOTAL	YEAR	HOME	ROAD	TOTAL	YEAR	номе	ROAD	TOTAL
1962	2-7	5-4	7-11	1976	7-2	3-6	10-8	1990	7-2	3-6	10-8	2004	1-2	1-2	2-4
1963	5-4	3-6	8-10	1977	4-5	5-4	9-9	1991	4-5	5-4	9-9	2005	2-2	1-2	3-4
1964	5-4	2-7	7-11	1978	5-4	1-8	6-12	1992	7-2	5-4	12-6	2006	0-3	1-2	1-5
1965	2-7	1-8	3-15	1979	3-6	4-5	7-11	1993	1-6	2-4	3-10	2007	2-1	0-3	2-4
1966	5-4	1-8	6-12	1980	8-1	3-6	11-7	1994	5-1	3-1	8-2	2008	4-0	3-1	7-1
1967	5-4	1-8	6-12	1981	4-2	5-4	9-6	1995	3-1	2-2	5-3	2009	1-2	1-2	2-4
1968	5-4	3-6	8-10	1982	4-5	1-8	5-13	1996	4-2	4-2	8-4	2010	2-4	0-3	2-7
1969	8-1	2-7	10-8	1983	6-3	6-3	12-6	1997	2-3	1-5	3-8	2011	2-1	2-2	4-3
1970	7-2	3-6	10-8	1984	7-2	5-4	12-6	1998	4-2	2-1	6-3	2012	0-3	1-5	1-8
1971	5-4	4-5	9-9	1985	8-1	7-2	15-3	1999	2-1	3-3	5-4	2015	1-1	1-1	2-2
1972	5-4	8-1	13-5	1986	5-4	4-5	9-9	2000	0-6	1-2	1-8	2018	2-0	2-0	4-0
1973	6-3	5-4	11-7	1987	7-2	3-6	10-8	2001	0-3	3-0	3-3	2020	2-1	-	2-1
1974	5-4	5-4	10-8	1988	2-7	5-4	7-11	2002	1-2	0-3	1-5	2021	0	1-2	1-2
1975	1-8	4-5	5-13	1989	6-3	2-7	8-10	2003	1-2	1-2	2-4				

2023 OPPONENTS



O HOUSTON * ASTROS - COLDEN E COLDEN E



MANAGER OLI MARMOL

2nd season in St. Louis (93-69) 2nd season overall (93-69)

ST. LOUIS IN 2022

Record:	93-69
Finish:1	st, NL Central

ASTROS ALL-TIME SERIES RESULTS

Overall:	331-380
at HOU:	183-176
at CTL :	149 207

ASTROS RESULTS BY DECADE

1960s:	59-79-1 (.428)
1970s:	56-64-1 (.467)
1980s:	56-58 (.491)
1990s:	60-62 (.492)
2000s:	76-85 (.472)
2010s:	24-32 (.428)
2020s:	

Central Division | National League

ST. LOUIS CARDINALS

Busch Stadium • 700 Clark Street • St. Louis, MO 63102 (314) 345-9600 • cardinals.com

Chairman and CEO:	William O. DeWitt, Jr.
President:	Bill DeWitt III
President of Baseball Operations:	John Mozeliak
Vice President and General Manager:	Michael Girsch
Director, Communications:	Brian Bartow
Direct Phone:	(314) 960-0027
Assistant Director, Communications:	Michael Whitty
Direct Phone:	(417) 664-0444
Manager, Baseball Communications & Media Services	Chris Tunno
Direct Phone:	(561) 254-2625
Stadium (Year Opened):	Busch Stadium (2006)
Capacity/Dimensions:	44,158/336—400—335
Traveling Secretary:	Ernie Moore

SERIES RECORDS

Longest Winning Streak, Astros:	5 (7x, Sept. 13-24, 2006)
Longest Winning Streak, Cardinals:	10 (June 6-Sept. 25, 2012)
Largest Margin of Victory, Astros:	17 (Sept. 20, 2007, Hou 18, STL 1)
Largest Margin of Victory, Cardinals:	15 (May 19, 1981, Stl 15, HOU 0)
Most Runs Scored by Astros:	18 (2x, last, Aug. 3, 2010 at St. Louis)
Most Runs Scored by Cardinals:	19 (Sept. 30, 1965 at Houston)
Most Runs Scored by Both Teams:	28 (July 18, 2001, HOU 17, Stl 11)
Longest Game, Innings:	18 (May 27, 1983 at Houston)
* home team in CAPS	

YEAR	HOME	ROAD	TOTAL												
1962	2-7	5-4	7-11	1976	7-2	3-6	10-8	1990	7-2	3-6	10-8	2004	1-2	1-2	2-4
1963	5-4	3-6	8-10	1977	4-5	5-4	9-9	1991	4-5	5-4	9-9	2005	2-2	1-2	3-4
1964	5-4	2-7	7-11	1978	5-4	1-8	6-12	1992	7-2	5-4	12-6	2006	0-3	1-2	1-5
1965	2-7	1-8	3-15	1979	3-6	4-5	7-11	1993	1-6	2-4	3-10	2007	2-1	0-3	2-4
1966	5-4	1-8	6-12	1980	8-1	3-6	11-7	1994	5-1	3-1	8-2	2008	4-0	3-1	7-1
1967	5-4	1-8	6-12	1981	4-2	5-4	9-6	1995	3-1	2-2	5-3	2009	1-2	1-2	2-4
1968	5-4	3-6	8-10	1982	4-5	1-8	5-13	1996	4-2	4-2	8-4	2010	2-4	0-3	2-7
1969	8-1	2-7	10-8	1983	6-3	6-3	12-6	1997	2-3	1-5	3-8	2011	2-1	2-2	4-3
1970	7-2	3-6	10-8	1984	7-2	5-4	12-6	1998	4-2	2-1	6-3	2012	0-3	1-5	1-8
1971	5-4	4-5	9-9	1985	8-1	7-2	15-3	1999	2-1	3-3	5-4	2015	1-1	1-1	2-2
1972	5-4	8-1	13-5	1986	5-4	4-5	9-9	2000	0-6	1-2	1-8	2016	0-2	2-0	2-2
1973	6-3	5-4	11-7	1987	7-2	3-6	10-8	2001	0-3	3-0	3-3	2019	-	1-2	1-2
1974	5-4	5-4	10-8	1988	2-7	5-4	7-11	2002	1-2	0-3	1-5				
1975	1-8	4-5	5-13	1989	6-3	2-7	8-10	2003	1-2	1-2	2-4	I			



⊕ HOUSTON *ASTROS - GOLDEN



MANAGER DAVE MARTINEZ

Sixth season in Washington (321-387) Sixth season overall (321-387)

WASHINGTON IN 2022

	Record:55-107
ı	Finish:5th, NL East

ASTROS ALL-TIME SERIES RESULTS

Overall:	246-208
at HOU:	129-97
at WSH:	17-111

ASTROS RESULTS BY DECADE

1960s:	11-1 (.917)
1970s:	71-49 (.592)
1980s:	60-55 (.522)
1990s:	
2000s:	36-31 (.537)
2010s:	9-20 (.310)
2020s:	2-1 (.666)
Total:	246-208 (541)

Eastern Division | National League

WASHINGTON NATIONALS

Nationals Park • 1500 South Capitol St., SE • Washington, DC 20003 (202) 640-7000 • (202) 640-7150 (Press Box) • nationals.com

Managing Principal Owner:	
Assistant General Manager and Vice President:	Michael DeBartolo
Senior Vice President, Chief Communications Officer:	Jennifer Giglio
Direct Phone:	(202) 640-7701
Director, Communications:	Kyle Brostowitz
Direct Phone:	(202) 640-7439
Manager, Communications:	Daniel Kurish
Direct Phone:	(202) 640-7099
Stadium (Year Opened):	Nationals Park (2008)
Capacity/Dimensions:	41,408/336-402-370
$\label{lem:vice President} \textbf{Vice President, Clubhouse Operations and Team Travel:} \dots \\$	Rob Mcdonald

SERIES RECORDS

OLIVIED NEOK	ספווע
Longest Winning Streak, Astros:	9 (7/18/97-4/18/98)
Longest Winning Streak, Nationals:	8 (8/6/12-6/18/14)
Largest Margin of Victory, Astros:	15 (4/26/98, Hou 15, MON 0)
Largest Margin of Victory, Nationals:	16 (6/17/79, MON 19, Hou 3)
Most Runs Scored by Astros:	
Most Runs Scored by Nationals:	
Most Runs Scored by Both Teams:	22 (6/17/79, MON 19, Hou 3)
Longest Game, Innings:	
* home team in CAPS	

2022 SEASON REVIEW

Date	G	Орр	Score	Rec	Pos	GB	Astros POR	Nationals POR	Save	Attend
5/13	33	@WSN	W 6-1	22-11	1st	(0.5)	Valdez (1-0)	Gray (0-1)	-	18,433
5/14	34	@WSN	L 6-13	22-12	T-1st	-	Javier (0-1)	Rogers (1-0)	-	22,949
5/15	35	@WSN	W 8-0	23-12	T-1st	-	Verlander (1-0)	Corbin (0-1)	-	25,915

YEAR	HOME	ROAD	TOTAL	VFAR	HOME	ROAD	TOTAL	YEAR	HOME	DOVD	TOTAL	YEAR	HOME	DOVD	TOTAL	
										NOAD				NOAD		
1969	6-0	5-1	11-1	1981	2-1	3-1	5-2	1993	3-3	2-4	5-7	2005	2-1	3-1	5-2	
1970	4-2	4-2	8-4	1982	2-4	2-4	4-8	1994	1-2	1-2	2-4	2006	3-1	1-3	4-4	
1971	1-5	3-3	4-8	1983	5-1	3-3	8-4	1995	3-3	6-0	9-3	2007	1-3	1-2	2-5	
1972	4-2	4-2	8-4	1984	4-2	3-3	7-5	1996	2-4	2-5	4-9	2008	2-1	2-1	4-2	
1973	4-2	2-4	6-6	1985	4-2	2-4	6-6	1997	5-1	3-2	8-3	2009	3-1	0-2	3-3	
1974	1-5	5-1	6-6	1986	5-1	3-3	8-4	1998	2-1	5-1	7-2	2010	3-1	1-3	4-4	
1975	5-1	3-3	8-4	1987	4-2	3-3	7-5	1999	4-2	3-0	7-2	2011	2-1	1-2	3-3	
1976	5-1	5-1	10-2	1988	2-4	4-2	6-6	2000	2-1	2-4	4-5	2012	0-4	1-3	1-7	
1977	4-2	4-2	8-4	1989	1-5	3-3	4-8	2001	3-0	3-0	6-0	2014	0-2	0-2	0-4	
1978	4-2	2-4	6-6	1990	3-3	2-4	5-7	2002	3-3	1-2	4-5	2017	1-2	-	1-2	
1979	5-1	2-4	7-5	1991	2-4	0-6	2-10	2003	2-1	1-2	3-3	2022	-	2-1	2-1	
1980	2-4	3-3	5-7	1992	4-2	4-2	8-4	2004	1_2	1-2	2-4					

HISTORY — AND RECORDS

READYEREIGN

HISTORY AND RECORDS TABLE OF CONTENTS

HEAVY IS THE HEAD THE WEIGHT THE WEIGHT

NT THE DYNASTY

Attendance Records37	78
All-Star Games in Houston41	13
All-Star Selections39	91
All-Time Roster	
By Name39	94
By Uniform Number39	
Coaches39	8
Awards	
BBWAA Awards38	88
Cy Young38	39
Gold Glove Winners39	90
Most Valuable Player38	39
Players of the Month39	91
Players of the Week39	90
Other Awards38	
Rookie of the Year36	55
Best Records by Game Number37	77
Broadcasting32	29
Cycles36	55
Doubleheaders37	74
Hitting Streaks36	53
Home Runs	
At Minute Maid Park40)5
Career Grand Slams36	55
Career Leadoff Homers36	55
Career Pinch-hit36	
Career Walk-off36	
Grand Slams36	6
	All-Star Games in Houston

⊕ HOUSTON *ASTROS < GOLUEN

Inside the Park	370
Opponent Grand Slams	367
Walk-off Home Runs	369
Last Time it Happened	335
Last Trade With	405
Managerial History	376
Media Wall of Honor	331
Minute Maid Park Records	
All-Time Batting Leaders	405
All-Time Pitching Leaders	406
Extra-Inning Games	408
Game Time	408
Longest/Shortest Home Runs	406
Opponent Career Records	406
Single Game Records	407
Record by Roof Status	407
Month-by-Month Records	374
No-Hitters	373
Offensive Top 10 Charts	355
Opening Day	
Lineups	383
Start Leaders by Position	385
Year-by-Year	
Pitching Top 10 Charts	
Postseason	
Game-by-Games	409
Retired Numbers	

Rookie Records	
Double Digit Rookie Homers36	3
Team Records35	0
Slowest Starts	7
Stadium History32	6
Sweeps37	5
Team Records	
Defensive Records35	1
Individual Batting34	1
Individual Pitching34	4
Leaders by Position38	5
Team Batting34	б
Team Pitching34	8
Team Pinch-Hitting35	0
Triple Plays37	3
Uniform History32	
Win-Loss Records35	2
Year-by-Year	
Batting Leaders35	9
Final Records37	
Games Played Leaders by Position38	б
League Leaders37	1
Pitching Leaders36	0
Summaries31	б
Team Batting36	1
Team Pitching36	
20-Game Winners37	3

COLDEN ERA SOSO HO

ASTROS RETIRED NUMBERS




32 • JIM UMBRICHT

(#32 RETIRED ON APRIL 12, 1965)



(#40 RETIRED ON APRIL 13, 1975)





25 • JOSE CRUZ

(#25 RETIRED ON OCT. 3, 1992)

33 • MIKE SCOTT

(#33 RETIRED ON OCT. 3, 1992)





34 · NOLAN RYAN

(#34 RETIRED ON SEPT. 29, 1996)

49 · LARRY DIERKER

(#49 RETIRED ON MAY 19, 2002)



THE WEIGHT

⊕ HOUSTON *ASTROS < GOLDEN

24 · JIMMY WYNN

(#24 RETIRED ON JUNE 25, 2005)

5 • JEFF BAGWELL

(#5 RETIRED ON AUG. 26, 2007)



TROS GOLDEN



7 • CRAIG BIGGIO

(#7 RETIRED ON AUG. 17, 2008)

42 • JACKIE ROBINSON

(#42 RETIRED PRIOR TO THE 1997 SEASON)



SCOUTING + PLAYER DEVELOPMENT

ASTROS HALL OF FAME PRESENTED BY HOUSTON METHODIST

The Astros Hall of Fame presented by Houston Methodist was established in 2019, and resides in Hall of Fame Alley on the main concourse of Minute Maid Park in left-center field. The Astros Hall of Fame was created to give Astros fans an opportunity to celebrate and connect with the greatest individuals and moments in Astros franchise history.


The inaugural Astros Hall of Fame class of 2019 featured 16 individuals: the nine Astros with retired numbers, as well as the members of the Astros Walk of Fame located on Texas Ave. outside Minute Maid Park. Each member of the Astros Hall of Fame has their own custom plaque on display inside Hall of Fame Alley.

In 2023, the Astros will induct another two franchise icons into the Astros Hall of Fame as the Class of 2023: Bill Doran and Bill Brown.



HISTORY AND RECORDS

AINUTE MAID



O HOUSTON * ASTROS

14 • 3B BOB ASPROMONTE (1956, 1960-71) CLASS OF 2019

An original member of the Colt .45s franchise, Aspromonte took the first plate appearance in Houston franchise history, as he was the leadoff hitter in the club's inaugural game on April 10, 1962. Aspromonte recorded the first hit, run and stolen base in Houston franchise history, and was an Opening Day starter in all seven of his seasons with Houston. He established a franchise record for grand slams (6), and in 1965 he tallied 14 game-winning hits and a team-high 11 game-winning RBI. Aspromonte also recorded the first regular season homer by an Astros player in the Astrodome on April 24, 1965.



5 • 1B JEFF BAGWELL (1991-2005) CLASS OF 2019

One of two players inducted into the National Baseball Hall of Fame as a member of the Astros, Bagwell played his entire 15-year career with Houston, leading the club to six playoff appearances, four division titles and a National League Pennant (2005). He became the first player in Astros history to be named MVP of his league (1994), and was the first Astros player to win Rookie of the Year (1991). The franchise leader in homers (449), walks (1401) and RBI (1529), Bagwell was also an elite defensive player, winning a Gold Glove Award in 1994. He is the only first baseman in MLB history to record 200 steals and 400 homers.



7 • 2B CRAIG BIGGIO (1988-2007)

CLASS OF 2019

The first player to be inducted into the National Baseball Hall of Fame as a member of the Astros, Craig Biggio played all 20 of his Major League seasons with the Astros. He is the only player in Astros history to reach 3,000 total hits, and is the MLB modern-day all-time leader in hit by pitches (285) and ranks third all-time in leadoff home runs (53). Biggio was named to seven All-Star teams, won five Silver Slugger Awards and four Gold Gloves. Biggio impacted the community off the field as well with his lifelong dedication to the Sunshine Kids organization, and in 2007 he won MLB's Roberto Clemente Award for his efforts in the community.



25 • LF JOSE CRUZ (1975-87) CLASS OF 2019

Jose "Cheo" Cruz played 19 total seasons in the Majors, including 13 seasons with the Astros where he was a fan favorite. Cruz played in 1,870 games with the Astros, batting .292 with 335 doubles, a franchise-record 80 triples, 138 home runs, 942 RBI and 288 stolen bases. Cruz was a two-time All-Star and two-time Silver Slugger Award winner with Houston. In 1980, he finished third in the NL MVP voting and led Houston to its first-ever division title and postseason berth. Cruz spent 13 seasons as the Astros Major League first base coach and over a decade in the front office.



49 • RHP LARRY DIERKER (1964-76)
CLASS OF 2019

In addition to pitching 13 seasons in the Majors with Houston, Larry Dierker impacted the Astros for over 40 years as a broadcaster, front office executive and as one of the greatest managers in franchise history. The franchise-leader in innings pitched, complete games, shutouts and starts, Dierker was a two-time All-Star, posting a 137-117 record and a 3.28 ERA in 345 career games (320 starts) with the Astros. Dierker became the sixth manager in MLB history to lead his club to a division title in his first season, and led the Astros to four division titles in his five seasons. In 1998, Dierker was named the NL Manager of the Year.



HOUSTON * ASTROS


BROADCASTER • GENE ELSTON (1962-86) CLASS OF 2019

Gene Elston broadcast Major League games in Houston for 25 years as the Voice of the Astros from 1962-86. He was behind the mic for the first game in franchise history on April 10, 1962, when the Colt .45s defeated the Chicago Cubs. Elston was the first play-by-play broadcaster fo the Houston franchise, and a generation of baseball fans received their introductions to both the Astros and MLB by his broadcasts. Elston broadcast baseball 47 years, and in 2006 was honored with the Ford C. Frick Award from the National Baseball Hall of Fame and Museum for his significant and lasting contributions to the game of baseball.



BROADCASTER • MILO HAMILTON (1985-2012) CLASS OF 2019

Milo Hamilton, the 1992 recipient of the Ford C. Frick Award, broadcast Major League baseball for close to 60 years, including 28 seasons with the Astros. Hamilton was behind the mic for some of the greatest moments in Astros franchise history, including the club's National League pennant run in 2005, Craig Biggio's 3,000th hit, Nolan Ryan's 4,000th strikeout and six postseason appearances. Hamilton was also a tremendous ambassador for the Astros away from the booth, dedicating his time to numerous charitable endeavors and fundraising activities.



8 • 2B JOE MORGAN (1963-71, 1980)

CLASS OF 2019

Before going on to win two NL MVP Awards and two World Series Championships with the Big Red Machine in Cincinnati, Joe Morgan kickstarted a Hall of Fame career with the Houston Colt .45s and Astros from 1963-71. A two-time All-Star with Houston, Morgan finished second in the NL Rookie of the Year Award voting in 1965, winning the Sporting News Rookie of the Year award. Morgan returned to the Astros in 1980 and helped the club reach its first playoff berth and division title in franchise history. Morgan still ranks among the top five Astros all-time in triples (2nd, 63), OBP (4th, .374) and stolen bases (5th, 219).



36 • RHP JOE NIEKRO (1975-85) CLASS OF 2019

The Astros all-time franchise leader in career wins with 144, Joe Niekro pitched in 11 seasons with the Astros as part of a 22-year career in the Majors. While the knuckleballer found moderate success prior to joining the Astros, he blossomed into a true ace with Houston. Over a seven-year stretch from 1977-83, Niekro was one of the game's elite pitchers, leading the National League in innings pitched (1,857) while ranking second in strikeouts (1,228) in that span. Niekro set a new single-season franchise record for wins in 1979, going 21-11 with a 3.00 ERA while being named to the NL All-Star team.



37 • RHP SHANE REYNOLDS (1992-2001) CLASS OF 2019

Shane Reynolds led the Astros starting rotation during the final years of the Astrodome and the first years of Minute Maid Park, helping the Astros reach the playoffs four times in his 11 seasons with the club. An All-Star in 2000, Reynolds went 103-86 with a 3.95 ERA and 1,309 strikeouts in 274 career games (248 starts) in his Astros career. Reynolds led the NL in starts in back-to-back years from 1998-99, and eclipsed 200.0 innings pitched in three out-of-four seasons from 1996-99. He won 19 games while posting a 3.51 ERA and 209 strikeouts in 1998, propelling the Astros to a second-straight division title.



® HOUSTON ★ASTROS

50 • RHP J.R. RICHARD (1971-80) CLASS OF 2019

J.R. Richard was one of the most imposing pitchers of his era. In 10 seasons with Houston, he went 107-71 with a 3.15 ERA, 76 complete games, 19 shutouts and 1,493 strikeouts in 238 games. Richard won the NL ERA title in 1979 with a 2.71 mark over 38 starts while also setting a new single-season club record for strikeouts with 313. In 1978, he became the first pitcher in franchise history to lead the Majors in strikeouts in a single season (303). Richard's 1,493 strikeouts are the third-most in club history. Richard was named to the NL All-Star team in 1980, but suffered a career-ending stroke on July 30, 1980.



34 • RHP NOLAN RYAN (1980-88) CLASS OF 2019


Major League Baseball's strikeout king spent nine seasons pitching at the top of Houston's rotation, his most among any of the four teams he played for in a 27-year career. In 282 starts with the Astros, Ryan went 106-94 with a 3.13 ERA, 1,866 strikeouts, 38 complete games and 13 shutouts. The all-time franchise leader in career strikeouts, Ryan also owns the top career ERA in Astros history. A two-time All-Star with Houston, he led the NL in both ERA (2.76) and strikeouts (270) as a 40-year-old in 1987. In 1980, his first year with Houston, he helped pitch the club to their first National League West Division title.



33 • MIKE SCOTT (1984-91)

CLASS OF 2019

Mike Scott pitched nine seasons with Houston, tallying a 110-81 record with a 3.30 ERA and 1,318 strikeouts in 263 games. He became the first pitcher in MLB history to throw a no-hitter in a clinching situation when he shut down San Francisco, 2-0, to help the Astros wrap up the NL West title on Sept. 25, 1986. Scott won the NL Cy Young Award that season after leading the National League in ERA (2.22), innings pitched (275.1) and strikeouts (306). A three-time All-Star with Houston, Scott became the first player ever to win NLCS MVP honors while pitching for the losing team in 1986.



32 • RHP JIM UMBRICHT (1962-63)

CLASS OF 2019

Jim Umbricht was an original member of the Houston Colt .45s. He opened the 1962 season with the Colts and was one of the top relief pitchers in the NL, posting a 4-0 record with a 2.01 ERA. Umbricht was diagnosed with cancer in 1963, and made a remarkable comeback. Following a cancer operation in mid-March of 1963, Umbricht came back to the Astros and pitched in 35 games, making three starts, posting a 4-3 record with a 2.61 ERA. Umbricht died on April 8, 1964 at the age of 33. His number, 32, was officially retired by the Astros on April 12, 1965.



40 • RHP DON WILSON (1966-74) CLASS OF 2019

CLASS OF 2019

Don Wilson compiled a 103-92 record in nine seasons with the Astros, posting a 3.15 ERA with 78 complete games and 20 shutouts. He was named to the NL All-Star team and named the Astros Team MVP in 1971 after going 16-10 with a 2.45 ERA in 268.0 innings pitched. Wilson is the only pitcher to throw two no-hitters in a Houston uniform. On July 14, 1968, he established the franchise record for strikeouts in a single game with 18, eight of which were consecutive. He died on January 5, 1975, and his number, 40, was retired by the Astros on April 13, 1975.



HOUSTON*ASTROS


24 • OF JIMMY WYNN (1963-73) CLASS OF 2019

Jimmy Wynn spent the first 11 years of his 15-year Major League career with Houston, the first two as a member of the Colt .45s. Despite his small frame (5'9"), Wynn boasted enormous power and a strong throwing arm, earning him the nickname "The Toy Cannon". In 11 years with Houston, he hit .255 with 228 doubles, 32 triples, 223 homers, 719 RBI and an .806 OPS in 1,426 games, the majority of which were played in the pitcher-friendly Astrodome. Wynn was named to the 1967 All-Star Team after clubbing 37 home runs with 107 RBI



17 • 1B LANCE BERKMAN (1999-2010) CLASS OF 2020

One of the greatest pure hitters in baseball over his 15-year Major League career, Lance Berkman was a five-time All-Star in 12 seasons with Houston, including four seasons in which he finished in the top-five of the National League MVP voting. A first-round pick by the Astros out of Rice University in 1997, Berkman went on to become the Astros all-time leader in career on-base percentage (.410) slugging percentage (.549) and OPS (.959). Berkman, affably known as "Big Puma" during his time in Houston, helped lead the Astros to three playoff appearances, including the club's first appearance in the World Series in 2005.



28 • CÉSAR CEDEÉO (1970-81) CLASS OF 2020

After bursting into the Major Leagues with a fourth-place finish in the 1970 NL Rookie of the Year voting as a 19-year-old, César Cedeño quickly became one of the top outfielders in baseball and one of the best young players in Major League history. The ultimate five-tool player, Cedeño hit .285 with 199 homers, 436 doubles, 60 triples and 550 stolen bases across his 17-year Major League career, with 12 of his years spent in Houston. In 1972 at age 21, he began a stretch in which he received five consecutive Gold Glove awards (1972-76) while being named to four National League All-Star teams in that five-year stretch.



FOUNDER & OWNER • ROY HOFHEINZ (1962-76) CLASS OF 2020

One of the founding fathers of the Astros, Judge Roy Hofheinz was the first owner of the Houston franchise. A state legislator at age 22, a Harris County judge at age 24 and the mayor of Houston at age 40, Hofheinz played an instrumental role in getting the Colt .45s to Houston in 1962, and in 1965 renamed the club the Astros to coincide with the opening of the first domed stadium in professional sports history, the iconic Astrodome. Hofheinz revolutionized baseball and the sports industry in many ways, including his decision to utilize an artificial playing surface in 1966 which he dubbed "AstroTurf".




44 • RHP ROY OSWALT (2001-10) CLASS OF 2020

Roy Oswalt ushered in a new era of Astros baseball as the club's first bona-fide ace to pitch inside their new ballpark in downtown Houston, Minute Maid Park. After debuting as a rookie in 2001 with a 14-3 record and a 2.73 ERA, good for a runner-up finish in the NL Rookie of the Year voting, Oswalt went on to win 143 games with a 3.24 ERA in 303 games (291 starts) in an Astros uniform. A 23rd-round pick in the 1996 draft out of Holmes Community College in Ridgeland, Miss., Oswalt ranks second in franchise history in career wins, second in strikeouts (1593), third in innings pitched (1932.1) and fifth in ERA.



13 • LHP BILLY WAGNER (1995-2003) CLASS OF 2020

A seven-time All-Star and one of the most dominating closers in Major League history, Billy Wagner spent the first nine years of his standout 16-year MLB career with Houston, posting 225 saves and 694 strikeouts in 464 games with the Astros. Wagner was selected by Houston in the first round of the 1993 draft, and within four years became Houston's shutdown closer at the Major League level. He set an Astros single-season franchise record for saves in 1999 (39 saves), before topping his own club-record mark in 2003 with 44 saves. In 1999, Wagner finished fourth in the NL CY Young Award race.



27 • 1B BOB WATSON (1966-79) CLASS OF 2020

Bob Watson spent 14 of his 19 MLB seasons with the Astros, making two All-Star teams while batting .297 with 241 doubles, 139 homers, 782 RBI and an .808 OPS in 1,381 games. He scored MLB's one millionth run on May 4, 1975, and became the first player in MLB history to hit for the cycle in both leagues. Following his playing career, Watson became the second African-American General Manager in Major League history when he was named GM of the Astros in 1994. In 1996, Watson became the first African-American GM to win a World Series when he did so as GM of the New York Yankees.



21 • OF TERRY PUHL (1977-90) CLASS OF 2022

Longtime Astros outfielder Terry Puhl, who spent the first 14 seasons of his 15-year Major League career in an Astros uniform, is in the top 10 all-time in franchise history in multiple categories, including games played, hits, doubles, triples and runs scored. His 14 seasons as an Astro are topped only by Craig Biggio (20 seasons) and Jeff Bagwell (15 seasons). In addition to his offensive production, Puhl was considered a talented, all-around player that provided strong defense and speed on the basepaths.



FRONT OFFICE EXECUTIVE • TAL SMITH (1960-73, 1975-80, 1994-2011)
CLASS OF 2022

Covering three different stints, Tal Smith spent 35 of his 54 years in Major League Baseball with the Houston Colt. 45s/Astros franchise. In that span, Smith played a major role in many different aspects of the organization's growth, development and success, both on and off the field. Among other accomplishments, as a front office executive, he held leadership roles in the construction of both the Astrodome and Minute Maid Park and in the creation of Astroturf. On the field, he was an architect for both the first Astros team to advance to the postseason and for the first Astros team to play in the World Series.



BROADCASTER • BILL BROWN (1987-2016)
CLASS OF 2023

CLASS OF 2023

For 30 seasons, Bill Brown served as the primary television voice of the Astros. His professionalism and knowledge of the game, along with his powerful voice and relentless preparation, made him one of the top play-by-play men of his generation. Over the years, Brown has received many well-deserved honors in his career, including an induction into the Texas Baseball Hall of Fame and an induction into the Astros Media Wall of Honor. He was also honored with the National Sportscasters Association Texas Sportscaster of the Year Award and the Fred Hartman Award for Long and Meritorious Service, which is given out annually by the Houston Chapter of the Baseball Writers Association of America.

19 · 2B BILL DORAN (1982-1990) CLASS OF 2023

Bill Doran was a fan favorite among Astros players in the 1980's. He was a tough, hardnosed player that was admired for both his hustle and ferocity and for his production on
the field. As a player, he was one of the top, all-around second basemen in the National
League and one of the best at that position in franchise history. During the 1980's, the
switch-hitting Doran led all Astros players in runs scored, stolen bases and walks, was second in hits and third in games played. Among all NL second basemen in the 1980's, he
ranked first in walks, second in runs scored and fourth in stolen bases. On the Astros alltime franchise lists, Doran ranks in the top 10 in hits, runs, stolen bases, walks, at-bats and
triples. Among switch-hitters, he ranks second only to Lance Berkman in most significant
categories in franchise history. Doran was voted as the Team MVP on two occasions (1985,
1987). Defensively, he ranks third in franchise history in assists and fourth in double plays
turned.

ASTROS FRONT OFFICE

1962 The Houston Colt .45s play their first Major League game on April 10, defeating the Chicago Cubs 11-2.

HOUSTON * ASTROS

- **1963** Bob Bruce one-hits the Cincinnati Reds on April 26...Don Nottebart no-hits the Phillies on May 17.
- 1964 Ken Johnson becomes the first Major Leaguer to lose a nine-inning no-hitter on April 23 with a 1-0 loss to the Cincinnati Reds.



- 1965 The Houston Colt .45s become the Houston Astros and inaugurate indoor baseball with a 2-1 exhibition win over the New York Yankees on April 9 in the Astrodome...rookie Joe Morgan sets club marks for at-bats, runs, hits and triples.
- 1966 Mike Cuellar sets a club mark with a 2.22 ERA...home attendance mark, which stood for 22 years, was set on June 22 as 50,908 fans watch Sandy Koufax and the Dodgers down Houston 5-2.
- 1967 Don Wilson fires a no-hitter vs. the Atlanta Braves, 2-0, on June 18, striking out Hank Aaron for the final out... Jimmy Wynn sets club records with 37 home runs and 107 RBI.
- 1968 Don Wilson strikes out 18 Cincinnati Reds in a 6-1 win on July 14...four Houston hurlers win 10-or-more games:

 Don Wilson (13), Larry Dierker (12), Dave Giusti (11) and Denny Lemaster (10)...the Astros down the Mets 1-0 in 24 innings on April 15.
- 1969 Cincinnati's Jim Maloney no-hits the Astros on April 30 and the next night, May 1, Don Wilson returns the favor by no-hitting the Reds, 4-0...Larry Dierker becomes Houston's first 20-game winner...the club records its first .500 season (81-81).
- **1970** Fred Gladding appears in 63 games, setting a club mark...three Astros hit over .300 (Cesar Cedeno, .310; Jesus Alou, .306; Denis Menke, .304).
- 1971 Cesar Cedeno leads the league with 40 doubles and Roger Metzger and Joe Morgan share the league lead with 11 triples each...during the 1971 winter meetings, Houston acquires Lee May, Tommy Helms and Jimmy Stewart from the Reds for Joe Morgan, Jack Billingham, Denis Menke, Cesar Geronimo and Ed Armbrister.
- 1972 Astros finish in second place with their best record to date (84-69)... Jerry Reuss and Larry Dierker hurl back-to-back one hitters on June 18 against Philadelphia and June 19 vs. New York, respectively...Cesar Cedeno hits for the cycle on Aug. 2 vs. the Reds.
- 1973 Cesar Cedeno becomes the first player in history to steal 50 bases and hit 20 home runs in successive seasons...Roger Metzger leads the league with 14 triples...Lee May hits safely in a club record 21 straight games.
- 1974 Rookie Greg Gross leads the club with a .314 average, and sets a club mark with 185 hits...Ken Forsch appears in a then-club record 70 games...Cliff Johnson has five pinch-hit home runs.



- 1975 Bob Watson leads the Astros with a .324 average, 157 hits and 85 RBI...Dierker leads the staff with 14 win.
- **1976** J.R. Richard becomes Houston's second 20-game winner...Cesar Cedeno sets a club mark with 58 stolen bases and earns his fifth-straight Gold Glove.
- 1977 Three Astros steal 40 bases (Cesar Cedeno, 61; Jose Cruz, 44; Enos Cabell, 42)...Watson sets a new club record with 110 RBI.
- 1978 J.R. Richard strikes out 303 to become the first National League righthander to strike out 300 batters in a season...Enos Cabell sets club marks for at-bats (660), games (162) and hits (195).

1979 Houston finishes in second, just a game-and-a-half behind the Reds...J.R. Richard improves upon his 1978 strikeout total by fanning 313...Joe Niekro sets a club mark with 21 wins...Ken Forsch no-hits the Braves on April 7...Bill Virdon is named Manager of the Year.

HOUSTON * ASTROS

1980 Houston claims its first title as the Astros win the NL West with a 93-70 record, defeating Los Angeles in a one-game playoff...Niekro wins 20 games again...Joe Morgan returns to Houston to add leadership in the pennant drive...Houston falls to Philadelphia, 2-3, in a thrilling five-game NLCS.



- 1981 Houston gets off to a slow start, but takes advantage of the split season created by the player's strike to win the "second season" with a 33-20 mark, earning a spot in the playoffs...Nolan Ryan hurls his Major League record fifth no-hitter, blanking the Dodgers on Sept. 26...Ryan also leads the league with a 1.69 ERA...Art Howe establishes a then-club record 23-game hitting streak.
- 1982 Ray Knight, an offseason acquisition from Cincinnati for Cesar Cedeno, remains among the league leaders in hitting for most of the season, finishing with a .294 mark...Bob Lillis takes over as interim manager on Aug. 10 and the Astros finish 28-23 under Lillis.
- 1983 The Astros rebound from an 0-9 start with one of their finest seasons, finishing 85-77, the third-highest win total in club history...Jose Cruz battles for NL batting title to the last day and finishes third...Nolan Ryan surpasses Walter Johnson's all-time strikeout mark.
- 1984 The Astros bounce back from another slow start, finishing second in the NL West...1983 All-Star Dickie Thon is lost for the season in the fifth game after being hit in the head by a pitch from the Mets' Mike Torrez...Cruz repeats as the club MVP by posting a .312 average and a career-high 95 RBI.




- 1985 The Astros celebrate the Astrodome's 20th Anniversary with a 2-1
 Opening Day victory over the Dodgers in front of 42,876 fans....Joe Niekro becomes Houston's all-time winningest pitcher with his 5-0 shutout of San Francisco on June 9...Nolan Ryan becomes first player to record 4,000 strikeouts in a career when he fans Danny Heep on July 11 at the Astrodome...Jose Cruz reaches the 2,000 hit plateau on Sept. 15.
- 1986 A Silver Anniversary season turns golden as the Astros win their second NL West title...Rookie skipper Hal Lanier guides the team to a club-record 96 regular season wins, earning Manager of the Year notice from four different press associations...right-hander Mike Scott becomes Houston's first ever Cy Young Award winner, leading the league in ERA (2.22) and strikeouts (306), and winning 18 games for the second straight year.
- 1987 Houston finishes the season with the third-highest attendance total in baseball (1,909,902)...Nolan Ryan leads the Majors in strikeouts with 270 and ties for the lead in ERA with a 2.76 mark...Mike Scott is named the NL starter for the All-Star game and throws 2.0 scoreless innings.
- 1988 Houston wins its 2,000th game, 6-3, over San Diego on Opening Night...Mike Scott comes within one out of his second career no-hitter on June 12 vs. Atlanta...Bob Knepper tosses a one-hitter on Sept. 21 vs. the Braves.
- 1989 Mike Scott becomes the fourth Houston pitcher to win 20 games and wins his second Astros MVP award...the Astros win 10 straight on the road from May 7-31 to set a club record...their 10-game winning streak from May 26 to June 4 ties another club mark...Glenn Davis hits a career-high 34 homers.
- 1990 Danny Darwin posts a league-leading 2.21 ERA, becoming the third Houston pitcher in five years to lead the NL in ERA...Franklin Stubbs sets club mark for left-handers with 23 home runs...Houston ties a league record by playing in 27 extra-inning games...on May 17, Eric Anthony becomes the first Astro to hit an upper deck home run since 1970.



1991 Jeff Bagwell becomes the Astros first BBWAA Rookie of the Year after hitting .294 with 15 homers and a club rookie record of 82 RBI...Craig Biggio leads the club in hitting for the second straight year (.295) and joins Pete Harnisch on the NL All-Star team.

HOUSTON * ASTROS

1992 Despite a grueling 26-day road trip made necessary when the Astrodome played host to the Republican National Convention, the Astros rally in the second half to post the club's first non-losing season since 1989...Craig Biggio became the first MLB player to make the All-Star team at both catcher (1991) and second base (1992)...Doug Jones is named to the All-Star team and sets the club single-season record with 36 saves.



- 1993 The club establishes several club offensive records including batting average (.267), HR (138) and doubles (288)...paced by Craig Biggio's career-high 21 round-trippers, seven Houston players total double figures in homers for the first time in club history...Mark Portugal sets a club record by winning his final 12 decisions... Darryl Kile posts a nine-game win streak and tosses the ninth no-hitter in Astros history on Sept. 8 vs. NYM.
- 1994 Jeff Bagwell becomes the first Houston player to win the NL Most Valuable Player award...Bagwell becomes a unanimous selection for only the third time in league history after batting .368 and setting club records with 73 extra base hits, 39 homers and 116 RBI...Bagwell earns All-Star honors along with Craig Biggio, Ken Caminiti, Doug Drabek and rookie John Hudek...Rookie skipper Terry Collins guides the club to a 66-49 mark, one-half game behind Cincinnati. before a players' strike ends the season on Aug. 12.
- 1995 The Astros take the chase for the NL's first-ever Wild Card playoff berth to the final day of the season before finishing one game behind Colorado...Craig Biggio earns the vote for the NL's starting second baseman in the All-Star Game and slugs a solo homer...he later receives team MVP honors and wins a second consecutive Rawlings Gold Glove Award.
- 1996 A two-and-a-half game lead at the end of August slips away and denies Houston a shot at the NL Central title... the Astros suffer through an 8-17 September, which includes a nine-game losing streak to fall out of the playoff chase...Jeff Bagwell slugs 31 homers and sets single season records with 48 doubles and 120 RBI...Derek Bell knocks in 113 runs, marking the first time the Astros have two 100-plus RBI players in the same season...Craig Biggio collects his third consecutive Rawlings Gold Glove Award...Shane Reynolds wins 16 games, while he and Darryl Kile each top the 200-mark in strikeouts.
- 1997 The Astros capture their first NL Central title and their first division title in 11 years...Jeff Bagwell hits 43 homers and swipes 31 bases to become Houston's first "30-30" player...Craig Biggio becomes the first player in Major League history to play a 162-game season without grounding into a double play...fans select Bagwell and Biggio to play in the 1997 All-Star Game...Darryl Kile wins a team-high 19 games and also gets selected to the All-Star Team...Larry Dierker becomes one of only six skippers in Major League history to win a division title in his first year as manager.
- 1998 Houston wins its second consecutive NL Central title en route to a 102-win season...Larry Dierker gets voted NL Manager of the Year by the BBWAA and Baseball America...General Manager Gerry Hunsicker is named The Sporting News Executive of the Year...Biggio and Moises Alou represent the Astros in the 1998 All-Star Game in Denver...Biggio breaks Cesar Cedeno's record for the most runs scored by an Astro...he and Alou each receive Silver Slugger Awards...five Astros starting pitchers, including Randy Johnson who is acquired just minutes before the July 31 non-waiver trading deadline, finish the season with double figures in wins.
- 1999 The Astros bid adieu to the Astrodome in dramatic fashion, clinching their third straight NL Central title...the pitching staff produces two 20-game winners for the first time in club history in Mike Hampton (22-4) and Jose Lima (21-10)...Hampton and Jeff Bagwell both receive Silver Sluger Awards...four Astros get selected to represent the National League in the 70th annual All-Star Game (Bagwell, Hampton, Lima, Billy Wagner)...Wagner is the recipient of the 1999 Rolaids Relief Man Award.



2000 The doors of sparkling-new Minute Maid Park open for the first time on March 30 before an exhibition game with the New York Yankees... a record 3,056,139 fans pass through the turnstiles during the Astros inaugural season at their new ballpark...Houston finishes the season with a disappointing 72-90 record...Bagwell ends the season with 310 career homers and becomes only the 87th Major Leaguer to reach the 300-homer plateau... Shane Reynolds is named to the All-Star team, marking his first selection to the Midsummer Classic.

- 2001 The Astros clinch their fourth division title in five years with a 9-2 win over the Cardinals on Oct. 7 in St. Louis... play stops throughout the sports world following the tragic terrorist attacks on September 11; the regular season gets extended a week....Moises Alou, Billy Wagner and Lance Berkman represent the Astros at the 72nd Midsummer Classic...Jeff Bagwell becomes the sixth player in MLB history to have 30 homers, 100 RBI and 100 runs scored in six consecutive seasons...manager Larry Dierker resigns following the season and is replaced by former Red Sox skipper Jimy Williams...the Astros are named Organization of the Year by SportsTicker, Topps, Baseball America and Baseball Weekly...Brad Ausmus receives a Gold Glove award.
- 2002 By Houston standards, the 2002 season is a disappointment after the club finishes with an 84-78 record...Wade Miller and Roy Oswalt combine for 34-13 on the year while stringing together 12 and nine-game winning streaks, respectively...Astros hurlers throw 10 shutouts at home to contribute to a 47-34 record at home...in May, the Astros retire Larry Dierker's No. 49 in a pregame ceremony...Lance Berkman represents the Astros at the 2002 All-Star Game...Houston's ballpark is re-christened Minute Maid Park when the Astros announce an agreement with the local beverage giant for naming rights on June 5...Brad Ausmus wins his second consecutive Gold Glove Award.
- 2003 Houston ends the season in second place, one game behind the division champ Chicago Cubs...on June 11 at Yankee Stadium, six Astros pitchers combine to no-hit the Yankees for an 8-0 win: Roy Oswalt, Pete Munro, Kirk Saarloos, Brad Lidge, Octavio Dotel and Billy Wagner...it is the first time in MLB history that a team used five-or-more pitchers in throwing a no-hitter...Wagner records a career-high and franchise-record 44 saves on the season and represents the team at the All-Star Game...Jeriome Robertson sets the franchise rookie record with 15 wins, leading all MLB rookies.
- 2004 Minute Maid Park hosts the 2004 All-Star Game...Roger Clemens comes out of retirement and returns to his hometown to pitch winning his first nine decisions, and on May 5, claiming the No. 2 slot on the all-time strikeout list with his 4,137th career strikeout...on May 8, Craig Biggio collects his 2,500th career hit...the Astros acquire outfielder Carlos Beltran on June 24, who finishes with a combined 38 home runs and 42 stolen bases between Houston and Kansas City...four Astros are named All-Stars: Clemens, Beltran, Lance Berkman, and Jeff Kent...on July 14, Phil Garner replaces Jimy Williams as manager...Houston claims the NL Wild Card and wins its first postseason series in franchise history, defeating the Atlanta Braves in Game 5 of the NLDS...the NLCS gets pushed to Game 7 before St. Louis defeats Houston...Clemens claims his unprecedented seventh Cy Young Award.
- 2005 The Astros advance to the World Series for the first time in franchise history after defeating St. Louis, 4-2, in a rematch of the 2004 NLCS...the Chicago White Sox go on to sweep the Astros in four games...the Astros host the first World Series game in the state of Texas, and Game 3 on Oct. 25 turns into the longest game in World Series history as the White Sox win in 14 innings, 7-5...Houston wins the NL Wild Card for the second season in a row, finishing in second place in the NL Central Division with a record of 89-73...the Astros win the longest game in postseason history, defeating Atlanta in the NLDS, 7-6, in 18 innings after a Chris Burke solo home run in the bottom of the 18th, while Roger

HOUSTON * ASTROS



Clemens tosses 3.0 scoreless innings of relief...the club starts the season with a 2-21 record on the road, and overcomes a 15-30 record on May 24 to become the first team since the 1914 Boston Braves to make the postseason after falling to 15 games under .500...on June 29, Craig Biggio is hit by a pitch for the 268th time of his career, setting the modern MLB record...Roger Clemens returns to the Astros for a second year and finishes 13-8 with a career-best 1.89 ERA...Roy Oswalt posts his second consecutive 20-win season, finishing 20-12 with a 2.94 ERA...Andy Pettitte wins 17 games and records a career-low 2.39 ERA...for the second season in a row, four Astros are named to the All Star squad: Clemens, Oswalt, Brad Lidge and Morgan Ensberg...Ensberg sets career-highs in home runs and RBI, and takes home the National League Silver Slugger Award at third base...Willy Taveras makes the jump from Double A to the Majors and leads all NL rookies in hits, runs and steals...Taveras also leads the Majors with 70 infield hits and 29 bunt singles.

The Astros finish 82-80, in second place, and 1.5 games behind the World Champion St. Louis Cardinals, giving Houston its sixth consecutive winning season...Lance Berkman makes his fourth All-Star appearance and sets the single-season franchise record with 136 RBI...Roy Oswalt wins the ERA crown with a 2.98 mark, while winning 15 games...he is also the runner-up in the NL Cy Young Award voting...Adam Everett records the fourth-best fielding percentage by a shortstop in Major League history, holding down a .990 mark at the position...the Astros finish .500 or better for the 14th time in 15 years, and their second-place finish marks the 12th time in 13 years that the club claimed first or second place in the NL Central.

2007 The Astros finish 73-89, their lowest winning percentage since 2000 (.451)...the Astros draw 3,000,000 fans to Minute Maid Park for the fourth time in franchise history...OF Carlos Lee is named team MVP after driving in a career-best 119 runs...Hunter Pence becomes the first rookie in Major League history to lead a league in hitting at the All-Star Break (.342)...Pence sets Houston franchise rookie records in doubles, extra-base hits, hitting, and slugging...on June 28, franchise icon Craig Biggio reaches the 3,000-hit plateau, all collected in an Astros uniform...on Sept. 20, Ed Wade is named the club's new General Manager, replacing Tim Purpura...just eight days later on Sept. 28, Wade and the Astros promote interim manager Cecil Cooper to the club's full-time managerial position...Cooper is originally named interim manager on Aug. 27, replacing Phil Garner.

HOUSTON * ASTROS



2008 The club finishes 86-75, in third place in the NL Central and 11.0 games behind division-champion Chicago...Houston finishes 3.5 games behind Milwaukee in the NL Wild Card race and is not eliminated from playoff contention until the season's 159th game...Jose Valverde leads the NL with 44 saves and ties Billy Wagner's franchise single-season saves record...Roy Oswalt goes 17-10 and wins 10 of his last 12 starts... Houston pitchers compile 13 shutouts, leading NL staffs...in May, Lance Berkman wins the NL Player of the Month Award after enjoying a 50-at-bat span in which he hits .620 (31x50)...the Astros commit 67 errors, the fewest errors for any team in National League history, anchored by shortstop Miguel Tejada.

2009 The Astros play well through their first four months of the season, topping out at 49-46 and just 1.0 game out of first place on July 22...three new Astros emerge as club leaders, including center fielder Michael Bourn, right fielder Hunter Pence and left-handed starter Wandy Rodriguez...Bourn is named the Astros team MVP and is awarded a Gold Glove for his defensive work in the field...he becomes the first Astros center fielder to win a Gold Glove since Cesar Cedeño won the award in five straight seasons from 1972-76...he is also named as the recipient of the Cool Papa Bell Award from the Negro Leagues Baseball Museum after leading the National League in stolen bases...Pence is elected to his first career All-Star Game and leads all Major League outfielders with 16 outfield assists...he also becomes the first right fielder in club history to record consecutive 25+ homer seasons...Rodriguez has a career year, leading the Astros pitching staff with a 3.02 ERA in 33 starts...other major contributors include Lance Berkman, Carlos Lee and Ivan "Pudge" Rodriguez, who become the first trio of teammates in MLB history to reach their 300th career home runs in the same season...Pudge also contributes to the record books by setting a new MLB record for games caught in a career when he catches his 2,227th game on June 17 at TEX.

2010 Despite their disappointing record, the Astros show steady improvement under first-year manager Brad Mills...the team loses its first eight games of the season, marking the second-slowest start in franchise history...the club bottoms out on May 31, dropping to 17-34 and in last place in the NL Central...Mills then guides the club to a 59-52 record through the remaining four months of the season...Jeff Bagwell joins the club as hitting coach at the All-Star Break...Roy Oswalt and first baseman Lance Berkman are both dealt in midseason trades...a free agent signing in the offseason, Brett Myers begins his campaign with a franchise record-setting 32 consecutive starts of 6.0-or-more innings...Chris Johnson earns Astros Rookie of the Year honors after leading all Major League rookies in batting average (min. 300 ABs)...for the second consecutive year, center fielder Michael Bourn wins a Gold Glove and leads the National League in stolen bases.

2011 The Astros continue their rebuilding efforts in 2011, this time dealing Michael Bourn, Jeff Keppinger and Hunter Pence in July for a return of 10 prospects...Jose Altuve begins his season at High A Lancaster, hits a combined .389 in the minor leagues and makes a rapid ascent to Houston in July...J.D. Martinez posts 28 RBI in August, his first full month in the Majors...following the season, the club is officially purchased by Houston businessman Jim Crane.

- 2012 The Astros make a number of trades in an effort to build a pipeline of young talent, acquiring 10 prospects by trading veterans Carlos Lee, Brett Myers, Wandy Rodriguez and Chris Johnson...Jose Altuve shines after leading the club in runs, hits, doubles, triples, extra-base hits and stolen bases while posting a .340 on-base percentage...Altuve is the lone Astro to be named to the All-Star Team...Justin Maxwell leads the club in homers with 18 in his first season as an Astro...Lucas Harrell leads the club in wins, innings pitched and starts as a rookie, going 11-11...Tony DeFrancesco replaces manager Brad Mills on an interim basis after Mills is let go during the season...on Sept. 27, the Astros announce that Bo Porter will serve as the club's manager for the 2013 season.
- 2013 After 51 seasons in the National League, the Astros become an American League team...they are the first team in MLB history to move from the NL to the AL...the club makes its AL debut by defeating the Texas Rangers, 8-2, at Minute Maid Park on MLB Opening Night on March 31...Jason Castro becomes the first Astros catcher to make the All-Star team since Craig Biggio in 1991...Castro sets club records for a catcher in homers (18), doubles (35), slugging (.485), and OPS (.835), and also wins two Player of the Week awards...Houston has 14 players make their Major League debuts...RHP Jarred Cosart becomes the first pitcher in franchise history to throw 8.0 shutout innings in his Major League debut (July 12 at TB)...Brandon Barnes hits for the cycle on July 19 vs. SEA, going 5x5...the Astros purchase the Double A Corpus Christi Hooks on Sept. 30.
- The Astros make a 19-game improvement, winning 70 games on the year...a core of young stars begin to emerge as Jose Altuve (24), George Springer (25), Dallas Keuchel (26), and Collin McHugh (27) all turn in excellent seasons...Altuve wins the first batting title in club history, leading the Majors in batting average (.341)...Altuve establishes a single-season franchise record for hits (225), surpassing Craig Biggio's mark of 210 set in 1998...his 225 hits are the most in a season for a second baseman since Charlie Gehringer (227) in 1936, and the most ever for a Venezuelan-born player...Altuve represents the Astros at the All-Star Game... he is the first MLB player since 1945 to lead his league in hits, batting and steals, and becomes the first player to reach 220+ hits, 40+ doubles, and 50+ stolen bases in one season since Ty Cobb (1917)...Keuchel becomes the first pitcher in club history to win a Gold Glove Award, and posts a 12-9 record with a 2.93 ERA from the mound...Springer blasts 20 home runs, one shy of the Astros rookie record...he also earns AL Rookie of the Month honors in May after becoming the second rookie player in baseball's modern era to hit seven home runs over a seven-game span...McHugh leads AL rookies in ERA (2.73, min. 100IP)...Chris Carter finishes second in the Majors in homers with 37.
- 2015 The Astros snap a 10-year postseason drought, defying outside expectations by going 86-76 (.531) in AJ Hinch's first season as Astros manager...franchise icon Craig Biggio gets inducted into the National Baseball Hall of Fame...the Astros spend the majority of the season in first place (139 days) in the AL West division, ultimately finishing in second by 2.0 games...the club clinches an AL Wild Card spot on the final day of the season...Houston then defeats the Yankees at Yankee Stadium, 3-0, in the AL Wild Card Game before taking the eventual World Series Champion Kansas City Royals to five games in a back-and-forth ALDS...the Astros get off to a scorching start

HOUSTON * ASTROS



and post franchise-best records through several game numbers early in the season, including game 25 (18-7) and 55 (34-21)...the pitching staff leads the AL in ERA (3.57) while posting the second-highest strikeout total in club history (1,280)...11 Astros hit double digit homers, which ties a Major League record set by Detroit in 2004...the club leads the AL in steals (121) and ranks second in MLB in home runs (230)...Dallas Keuchel becomes the third pitcher in franchise history to win a Cy Young Award after leading the AL with 20 wins and ranking second in ERA (2.48)...Keuchel also wins three AL Pitcher of the Month awards and his second consecutive Rawlings Gold Glove Award...Carlos Correa makes his MLB debut in June and wins AL Rookie of the Year honors, setting a club rookie-record and leading all MLB shortstops in homers with 22...Jose Altuve, Keuchel and Hinch represent Houston at the All-Star Game...Altuve wins a Silver Slugger Award and a Gold Glove Award...Lance McCullers leads all AL rookies in WAR (2.8), posting a 3.22 ERA in 22 starts...Mike Fiers throws the first no-hitter in Minute Maid Park history on Aug. 21 vs. the Dodgers...Collin McHugh wins 19 games.

The Astros post consecutive winning records for the first time since 2005-06, but miss the postseason by 5.0 games after finishing 84-78...an abysmal April (7-17) hamstrings the club throughout the season, as the Astros 77-61 (.558) finish over their final 138 games fails to push them into the playoffs...Jose Altuve is named the *Sporting News* Player of the Year and finishes third in the AL MVP voting after hitting .338 with 42 doubles, 24 homers, 96 RBI and a .928 OPS...Altuve wins his second batting title, second Silver Slugger and is named to his fourth All-Star Team (second start)...Dallas Keuchel wins his third consecutive Rawlings Gold Glove Award...Will Harris is named to the All-Star Game for the first time in his career...Carlos Correa hits 20 home runs, becoming the franchise leader in career home runs by a shortstop...George Springer plays in all 162 games, while hitting a career-high 29 homers, eight of which were leadoff shots (ties a club record)...Evan Gattis sets a franchise record for home runs hit by a catcher with 19...Chris Devenski finishes fourth in the AL Rookie of the Year voting after setting club rookie records for a reliever in ERA (2.16) and WHIP (0.81).

In the Astros 56th season of play, the club wins its first World Series Championship after winning 101 regular season games...Houston also takes home its first division title since 2001...Jeff Bagwell is inducted into the National Baseball Hall of Fame...the Astros down the Red Sox in the ALDS (four games), the Yankees in the ALCS (seven games) and the Dodgers in the World Series (seven games) in one of the most thrilling postseason runs in recent memory...the Astros were dominant at home in the postseason, going 8-1 and becoming the second team in MLB history to win

HOUSTON * ASTROS

2016

2017



eight home games in a single postseason...Houston hit 27 postseason home runs, tying the 2002 Giants for the MLB record...15 of those 27 homers were hit during the World Series, which set a new MLB record...Jose Altuve is named the American League Most Valuable Player, joining Jeff Bagwell (1994) as the only players in club history to win an MVP award...Altuve is also named the Sports Illustrated Sportsperson of the Year, the Baseball America MLB Player of the Year, and the AL Hank Aaron Award winner after winning his third batting title and recording his fourth 200-hit season... Altuve posts a 1.021 OPS and seven home runs in the postseason, which ties him for the fourth-most homers ever hit in a single postseason in MLB history... Altuve hits three of those homers in Game 1 of the ALDS vs. Boston, becoming the ninth player in MLB history to hit three homers in a postseason game...George Springer is named World Series MVP after homering in four consecutive World Series games, becoming the first player to do so in a single World Series...on Aug. 31. Astros GM Jeff Luhnow orchestrates one of the biggest trades in franchise history when he acquires RHP Justin Verlander from the Tigers...Verlander goes on to win ALCS MVP honors following two dominating performances over the Yankees (2-0, 0.56 ERA, 1ER/16IP, 21 strikeouts)...in 11 combined games between the postseason and regular season, Verlander goes 9-1 with a 1.66 ERA...the World Series victory gives an emotional boost to a hurricane-ravaged city of Houston...Hurricane Harvey makes landfall in Houston in late-August, prompting the Astros to play three home games against the Texas Rangers at Tropicana Field in St. Petersburg, Fla. from Aug. 29-31...it marks the second time in club history that the Astros are forced to play a home game outside of Houston...in the regular season, the Astros win the AL West Division by 21 games, marking the largest division win in club history...the club sets a franchise record for the best 34-game start to a season (23-11), continuing that run through game number 117 (72-45)...the Astros offense leads the Majors in runs (896), hits (1581), doubles (346), average (.282), OBP (.346), SLG (.478) and OPS (.823) while striking out fewer than any other club (1087)...the Astros set club records in doubles (346), average (.282) and slugging percentage (.478)...this marks the first time in franchise history for the Astros to lead the Majors in runs...the Astros become the seventh team in Major League history to post the league's highest slugging percentage and fewest strikeouts in a single season...the Astros have six players at the All-Star Game, which leads all AL teams and marks the most in a single season in franchise history...they are represented by starters 2B Jose Altuve, SS Carlos Correa and OF George Springer, and pitchers RHP Chris Devenski, LHP Dallas Keuchel and RHP Lance McCullers Jr...George Springer and Jose Altuve win Silver Slugger Awards.

2019

*ASTROS



since the 2002-04 Yankees, and the fifth defending World Series Champion to win over 100 games dating back to 1970...Houston finished with the best run differential in the Majors at +263, which ranked second in the expansion era (since 1961) of Major League Baseball, trailing only the 2001 Mariners...the club went 57-24 in road games, also good for second all-time in the expansion era...en route to their 103, the Astros tied their franchise record win streak, ripping off 12 straight from June 6-18, which included a 10-0 road trip, marking just the seventh undefeated road trip of 10-or-more games in the Majors dating back to the 1953 season...the club's pitching staff combined for 1,687 strikeouts, the most in Major League history, and also allowed only 534 runs, the fewest allowed by an AL team in a non strike-shortened season since the DH started being used in 1973...the group also led the Majors in virtually every significant category, including ERA (3.11), opponent average (.217), WHIP (1.10), starter's ERA (3.16) and bullpen ERA (3.03)...RHP Justin Verlander led the staff, as the second-year Astro finished second in the AL in Cy Young voting...Verlander (290K) and RHP Gerrit Cole (276K) finished first and second in the AL in strikeouts and became the first pair of right-handed pitchers in the modern era (since 1900) to each surpass 250 strikeouts in a season for the same club...Verlander and Cole headlined a six-player group of Astros All-Stars, which also included 2B Jose Altuye, 3B Alex Bregman, RHP Charlie Morton and OF George Springer, who were managed and coached by the Astros Major League staff...Altuve was the Astros only starter, as he was elected to his sixth-career All-Star Game by leading all of Major League Baseball in fan votes with 4,849,630...the Astros shined in the Midsummer Classic, as Bregman and Springer hit back-to-back home runs in the 10th inning, to give the AL a victory and give Bregman the MVP honors...the Astros sold out Minute Maid Park 17 times in 2018, their most since 2007, which included six sellouts on dates in which the club distributed Replica World Champions Rings at Minute Maid Park...the Astros distributed over 250,000 replica rings this season, which is believed to be the biggest giveaway of a single item in Major League Baseball history.

The Astros captured their third pennant in franchise history, and second in a three-year span, falling just short of their second World Series Championship in seven games to the Washington Nationals...in the postseason, Houston defeated the Rays in a five-game ALDS and the Yankees in a six-game ALCS...during the regular season, the Astros set a franchise record with 107 wins, making them the fifth organization in MLB history to win 100-plus games in three consecutive seasons...the Astros led the Majors in run differential for the second consecutive season with a club record mark of +280...



the Astros led the Majors with a 60-21 home record...the offense set a MLB record for slugging (.495) while posting the fewest strikeouts in the league...their pitching staff posted 1,671 strikeouts, the most in the Majors, making Houston the first team in MLB history to finish a season with the fewest offensive strikeouts and the most strikeouts by their pitching staff...the Astros won their third-consecutive AL West Division title by 10.0 games, going 56-20 against divisional opponents...at the trade deadline, the Astros executed a five-player deal that brought ace right-handed pitcher Zack Greinke to Houston...Houston tossed two no-hitters during the season: a six-pitcher combined no-hitter on Aug. 3 vs. SEA and Justin Verlander's third-career no-hitter on Sept. 1 at TOR...Verlander won his second-career AL Cy Young Award in a season in which he surpassed 3,000 career strikeouts, while reaching the 300-strikeout plateau for the first time in his career...Gerrit Cole finished second in the Cy Young race, setting a franchise record with 326 strikeouts...Yordan Alvarez burst onto the MLB scene in June, setting a club rookie record for homers (27) and becoming the third Astro to win Rookie of the Year honors...Alex Bregman led the offense, finishing second in the AL MVP race after leading the AL in WAR (8.4)...six Astros players made the All-Star team for the third-straight year (Verlander, Cole, Bregman, Michael Brantley, Ryan Pressly, George Springer)...Ryan Pressly completed an MLB record 40-game scoreless streak... Springer led MLB with 12 leadoff homers, one shy of the Major League record... the Astros Hall of Fame was created with an inaugural 16-member class...in May, the Astros swept the Angels in Monterrey, Mexico, their first regular season games played outside of the U.S. or Canada in club history.

COACHING STAFF

FRONT OFFICE ASTROS

SCOUTING + PLAYER DEVELOPMENT

HISTORY AND RECORDS

HOUSTON MAJOR LEAGUE HISTORY

In perhaps the strangest year in Major League history, MLB completes a 60-game regular season in the midst of the COVID-19 pandemic...after navigating a tumultuous offseason, a Spring Training shutdown and a three-month hiatus, the Astros return to the field in July and advance all the way to the American League Championship Series for their fourth straight season, this time under new Manager Dusty Baker and new General Manager James Click...their postseason run, which included series wins over the Twins and Athletics, followed a 29-31 regular season record in the truncated season...the club overcame huge blows just to make the postseason, as the Astros got just one start out of reigning AL Cy Young winner Justin Verlander and just two games out of reigning AL Rookie of the Year Yordan Alvarez...Houston also loses four keys from their bullpen, three to season-ending injuries and one to an opt out... outfielder Kyle Tucker established himself as an everyday player, after leading the club in extra-base hits, while starter Framber Valdez leads the club in innings pitched in a breakout campaign...Houston ties a Major League record by using 15 rookie pitchers, including 10 to make their MLB debut...Cristian Javier leads that group, as the young starter



finishes third in the AL Rookie of the Year voting...despite down regular season offensive numbers, Carlos Correa and Jose Altuve lead the club on their postseason run, with Correa totaling six homers and 17 RBI in his 13 postseason games...George Springer chips in four postseason homers, giving him 19 in his career, which ties him for fourth in MLB postseason history...like most of baseball, the Astros do not host fans at their home stadium in 2020, but still hold home field advantage with a 20-8 record at Minute Maid Park... Astros Opening Day is held on July 24 vs. Seattle, the latest Opening Day in franchise history...Houston wins the opener, 8-2, extending their franchise record winning streak on Opening Day to eight games.

The Astros captured their fourth pennant in franchise history and, third in a five-year span, falling short of their second World Series Championship in six games to the Atlanta Braves...in the postseason, Houston defeated the White Sox in a four-game ALDS...advanced to play in the ALCS for the fifth consecutive season becoming ...the third team in MLB history to advance to record this feat (since 1969), joining... the Braves (1991-99) and A's (1971-75)... Houston would go on to defeat the

HOUSTON * ASTROS

2020



Red Sox in six games...Yordan Alvarez was named the ALCS MVP after batting .522 during the series...Jose Altuve hit 5 home runs during the postseason and has recorded 23 career postseason home runs, which ranks second all-time in MLB history...Altuve also tied the Major League record with 21 runs scored in a single postseason, matching CF Carlos Beltran, who also scored 21 for the Astros in 2004...Kyle Tucker led all players in RBI this postseason with 15...during the regular season, the Astros led the AL in runs (863), hits (1,496), OBP (.339) and average (.267)...Houston won their fourth AL West division title in the last five seasons...Carlos Correa and Yuli Gurriel each won the Rawlings Gold Glove Award for their respective positions while Correa was also awarded the Rawlings AL Platinum Glove Award...the Astros also won the Rawlings AL Glove Team Award...Alvarez and Tucker were named to the All-MLB Second Team...Astros manager Dusty Baker became the first manager in MLB history to win division titles with five different clubs (Astros, Nationals, Reds, Cubs and Giants)...Gurriel earned his first career batting title and became the second player in club history to win a batting title, joining Altuve...he also was the second Cuban-born player to win a batting title, joining Tony Oliva and the eighth-oldest player in MLB history to win a batting title...rookie starter Luis Garcia had a phenomenal season, posted a 3.30 ERA with a 11-8 record on his way to finishing second in the AL Rookie of the Year award...Lance McCullers Jr. had his best season as a pro, reaching career highs in wins (13), starts (28), innings (162.1) and strikeouts (185), while also posting the best ERA (3.16) and opponent batting average (.205) of his six-year career...Altuve, Michael Brantley, Correa and Ryan Pressly were selected to the All-Star Game... Houston was on the road in Oakland for Opening Day defeating the Oakland Athletics, 8-1...the Astros have won nine straight games on Opening Day (2013-21), which ties the modern Major league record, also reached by the Mariners (2007-15), Reds (1983-91), Mets (1975-83) and St. Louis Browns (1937-45)...per Elias, the only MLB team to post a longer winning streak on Opening Day was the 1887-1896 Boston Beaneaters (current Braves franchise), with a 10-game streak.

ON * ASTROS



Alvarez hit a 450-foot three-run home run to give the Astros a 3-1 lead in the clinching Game 6...Houston starting pitcher and 2022 Cy Young Award winner Justin Verlander capped his remarkable season at age 39 with his first World Series win in Game 5 against the Phillies...the Astros began the postseason with a remarkable 7-0 record that was helped immensely by two clutch home runs from Alvarez and rookie Jeremy Peña in the ALDS against the Seattle Mariners...Alvarez hit a walk-off 3-run homer in Game 1 against Seattle while a Peña solo shot help end an 18-inning game, clinching Game 3 for the Astros, which ended up tying the record for the longest postseason game in MLB history...the Astros 7-0 start to the playoffs, which is tied for the second-best ever, was fueled by three-and-four game sweeps of Seattle and the New York Yankees, respectively...the Astros faced 1-0 and 2-1 deficits in the World Series against Philadelphia before winning three-straight games to earn the title...Peña became just the third rookie in MLB history to win World Series MVP, as the shortstop hit .400 with a home run and three RBI against the Phillies...his postseason overall saw him hit .345 with four homers and eight RBI...the World Series win was the first for Astros manager Dusty Baker, who filled perhaps the only missing hole in his historic and illustrious 25-year career as a skipper... Houston's pitching staff turned in a remarkable playoff performance, indicated best by the bullpen, which allowed the lowest ERA in MLB postseason history among staffs that threw 35 innings or more (0.83)... Astros starter Framber Valdez went 3-0 in the playoffs while posting a 1.44 ERA, while Javier allowed just a single earned run in 12.2 innings...the postseason was a mirror of the regular season for the Astros, who had the best bullpen ERA (2.80) in MLB and the second-best rotation ERA (2.95)...spearheading the Astros rotation was Verlander, who earned his third career Cy Young award in his first year back from Tommy John Surgery at age 39 after posting a 18-4 record and a MLB-best 1.75 ERA among starters...he is the 4th oldest pitcher ever to earn the award...Valdez also engineered a historic 2022 season, posting a 17-6 record and a 2.82 while breaking the MLB record for most consecutive quality starts in a single-season with 25...Valdez also set the MLB record for most consectuive quality starts by a left-handed pitcher (22) while shattering the Astros previous franchise record of 19...Valdez's streak ended at 25, which is now the 2nd-longest in MLB history...the pitching staff also saw Javier engineer his first hitless outing of the year on June 25 in New York against the Yankees, whom the Astros pitched a combined no-hitter against for their first of the year.... relievers Hector Neris and Ryan Pressly helped Javier in the effort, each throwing one frame...the regular season also saw the Astros throw two immaculate innings in a single game, one by starter Luis Garcia and another by reliever Phil Maton on June 15 against the Rangers in Arlington...both were caught by catcher Martín Maldonado, who was also on the receiving end of the combined no-hitter just 10 days later..2022 also saw Ryan Pressly's 33 save season for Houston's pitching staff, which shot him up the leaderboard among the Astros' all-time franchise leaders...he ranked T-4th with Fred Gladding in saves in Astros with 76 at the end of the regular season after being T-13th entering the year...Pressly also now is the Astros all-time leader in postseason saves after earning his 11th in Game 6 of the World Series...other notable moments included Lance McCullers Jr. returning from a forearm injury that kept him out until August, where he was incredible in his return, going 4-2 with a 2.27 ERA, and Ryne Stanek posting the 2nd-best ERA in MLB this year among qualified relievers with a 1.15 ERA, which also set a new Astros franchise record...at the plate, Houston hit the 4th-most home runs in baseball, lead in part by Alvarez's 37-homer year, which ranked 6th in MLB...Alavrez finished as an AL MVP finalist, hitting .306 with a .613 slugging percentage, which was the 2nd-best mark in baseball...the Astros also saw Jose Altuve hit .300 for the sixth time in his career, while the second baseman swatted 28 home runs and stole 18 bases...Kyle Tucker had a remarkable year as well, hitting 30 home runs, driving in 107 RBI and a career-high 25 stolen bases...he was the only player in baseball to hit 30 homers and record 25 steals...he joined Jeff Bagwell as the only other Astro in history to reach each number, who did it in 1997 and 1999...Tucker's back-to-back 30 home run seasons made him the first Astro since Lance Berkman accomplished the feat in 2001-02...Five Astros made the 2022 All-Star Game at Dodger Stadium in Los Angeles: Altuve, Alvarez, Tucker, Verlander and Valdez.

ASTROS COACHING STAFF

ASTROS FRONT OFFICE

ASTROS

PLAYER DEVELOPMENT

IN REVIEW

2023 OPPONENTS

HISTORY AND RECORDS

TRAINING

FORMATION

PARK

ASTROS STADIUM HISTORY



○ HOUSTON ★ ASTROS

Colt Stadium served as the home to Houston's first Major League Baseball franchise: the Colt .45s. The outdoor, single-deck facility was constructed as a temporary home until a domed stadium was completed. It was in operation for three seasons, from 1962-1964, and was witness to two no-hitters, both by the Colts: Don Nottebartin 1962 and Ken Johnson in 1963. High heat and humidity moved many games to late afternoon starts and pushed the National League to lift its ban on Sunday night games. It was located in what is now the Astrodome's north parking lot.

By the time the Astrodome opened on April 9, 1965, for an exhibition game between the Houston Astros and New York Yankees, it was already heralded as the "Eighth Wonder of the World." The largest structure of its kind and the world's first multi-purpose domed stadium, the Astrodome came to symbolize the futuristic home of professional sports in America. In honor of Houston's significance to the country's space program, it was appropriately named the Astrodome, and to maintain the theme, the Colt. 45s were proudly renamed the Astros. AstroTurf was developed and installed to start the 1966 campaign after natural grass was unsuccessful. It served as the Astros home for 35 seasons.

COLT STADIUM

First Game: April 10, 1962 Last Game: September 27, 1964

Capacity: 32,601 (1962); 33,010 (1964)

Dimensions: Foul lines: 360 ft; power

alleys: 395 ft; center field: 420 ft; deepest corners in center field, just left and right of straightaway center: 427 ft; backstop:

60 ft.

Fences: Left & right field: 8 ft; center field screen: 30 ft.

Surface: Grass
Cost: \$2 million

Location: South Houston, in what

is now the Astrodome parking lot (north lot).

Current status: The stadium was dismantled in the 1970s and moved to Torreon, Mexico, where it was reassembled and became home to a Mexican League baseball team.

ASTRODOME

 First Game:
 April 12, 1965

 Last Game:
 October 9, 1999

 Capacity:
 42,217 (1965);

54,816 (1990) **Dimensions:** Foul lines: 325 ft; power

alleys: 375 ft; center field: 400 ft; backstop: 52 ft; apex of dome: 208 ft.

Fences: Left & right field: 10 ft; center field: 10 ft.

Surface: Grass (1965);

Astroturf (1966-1999)

Cost: \$35 million (1965); \$60

million (1989 expansion)

Location: South Houston



















THE HISTORY OF THE ASTROS UNIFORM

EAVY IS THE HEAD COVY THE WEIGHT



HOME ROAD

⊕ HOUSTON *ASTROS < GOLDEN

ALTERNATES

GOLDEN E

HOUSTON ASTROS • 2000-2012









ASTROS BROADCAST HISTORY

ASTROS ENGLISH BROADCASTERS*

Radio and Television full-time broadcasters

Al Helfer	1962
Guy Savage	
Loel Passe	
Gene Elston	
Harry Kalas	
Bob Prince	
Dewayne Staats	
Larry Dierker	
Jerry Trupiano	
Milo Hamilton	
Bill Worrell	
Dave Hofferth	
Bill Brown	
Bruce Gietzen	
Enos Cabell	1989-1994
Vince Cotroneo	1991-1997
Jim Deshaies	
Alan Ashby	1998-2005; 2013-16
Brett Dolan	
Dave Raymond	2006-2012
Geoff Blum	
Robert Ford	2013-present
Steve Sparks	
Todd Kalas	

^{* -} prior to the 2000 season, it was standard practice for Astros english broadcasters to switch between radio and television assignments

ASTROS RADIO BROADCASTERS

English broadcasts, 2000-present

Steve Sparks	2013-present	
Robert Ford	2013-present	
Dave Raymond		
Brett Dolan	2006-2012	
Alan Ashby	1998-2005	
Milo Hamilton	1985-2012	

ASTROS SPANISH RADIO BROADCASTERS

Radio full-time broadcasters

Rene Cardenas	1962-1976
Orlando Sanchez Diago	1962-1976, 1987-1992
Rolando Beccera	1987-1992
Manny Lopez	1993
Francisco Ernesto Ruiz	1993-2007
Danny Gonzalez	1994-1996
Alex Trevino	1996-present
Francisco Romero	2008-present

ASTROS TELEVISION BROADCASTERS

English broadcasts, 2000-present

Todd Kalas	2017-present
Geoff Blum	
Alan Ashby	
Larry Dierker	
Bill Worrell	
Jim Deshaies	
Bill Brown	

ASTROS FRONT OFFICE







ASTROS FORD C. FRICK AWARD WINNERS

The Ford C. Frick Award is presented annually by the Baseball Hall of Fame to a broadcaster for "major contributions to baseball." The award, named after the late broadcaster, National League President, Commissioner, and Hall of Famer, has been presented annually since 1978. Frick was a driving force behind the creation of the Hall of Fame in Cooperstown and he helped foster the relationship between radio and the game of baseball.

The Ford C. Frick Award is presented annually during the Hall of Fame Induction Ceremony. Each award recipient (not to be confused with an inductee) is presented with a calligraphy of the award during the Hall of Fame Induction Ceremony and is recognized in the "Scribes & Mikemen" exhibit in the Library of the National Baseball Hall of Fame.

GENE ELSTON (Astros broadcaster from 1962-1986)



HOUSTON * ASTROS

Gene Elston's baseball broadcasting career spanned 47 years, primarily as a radio announcer. The 2006 recipient of the Ford C. Frick Award, delivered baseball to a new legion of fans as the lead voice of the expansion Houston Astros for 25 years, from their beginnings as the 1962 Colt .45s, through their 1986 National League West Division championship. While his voice became a beacon to fans in Texas and the Southwest, Elston's broadcasting responsibilities also included numerous national assignments. Elston broke into radio as a high school basketball broadcaster in 1941 in Fort Dodge, Iowa. After serving in the Navy during World War II, he returned to the small midwest stations he knew so well. His break came in 1945 when he handled color commentary for the National Football League's Cleveland Rams. His entry into baseball came in 1946, when Elston was hired to call games for the Waterloo White Hawks of the Three I League. Three years later, he was named play-by-play for Des Moines of the Western League. In 1954 he made the major leagues as the number two man for the Chicago Cubs. In 1958, Elston was chosen to work with Bob Feller for Mutual's Game of the Day, which aired over 350 stations across the country, a position he held through 1960. In 1961, as baseball was expanding, he was the first announcer to handle play-by-play duties for the Houston franchise. He went on to work the CBS Radio Game of the Week from 1987-1995 and CBS postseason games from 1995-1997. A Texas Baseball Hall of Fame inductee, Elston also created a unique scorebook, Gene Elston's Stati-Score Baseball Scorebook, and authored two books, including the 2001 release, A Stitch in Time: A Baseball Chronology, 1845-2000.

MILO HAMILTON (Astros broadcaster from 1985-2012)



Milo Hamilton, the 1992 recipient of the Ford C. Frick Award, broadcast Major League baseball for more than 40 years. His big league on-air career included stops with the St. Louis Browns (1953), St. Louis Cardinals (1954), Chicago Cubs (1956-57 and 1980-84), Chicago White Sox (1962-65), Atlanta Braves (1966-75), Pittsburgh Pirates (1976-79), and Houston Astros (1985-2012). It was no coincidence that he was behind the microphone for more historic baseball events than any other announcer. His smooth style appealed to his listeners and his knowledge of the game has earned him the respect of his peers. Among the milestones he broadcast were Hank Aaron's 715th home run, Ernie Banks' fifth grand-slam of the 1955 season, seven no-hitters and Roger Maris' 61st homer (recreated on Western Union ticker). He was also on the Cardinals' broadcast crew when Stan Musial hit his record-breaking fifth home run in a doubleheader and he was doing the play-by-play 18 years later when San Diego's Nate Colbert duplicated Musial's feat. Wherever he has been, Hamilton involved himself in fund-raising activities, and over the years he helped raise over \$1.5 million for local charities. Born in Fairfield, lowa, on Sept. 2, 1927, Hamilton graduated from the University of Iowa with a degree in radio speech. Milo shared the broadcast booth with numerous other Frick Award winners, including Jack Brickhouse, Bob Elson, Harry Caray and Jack Buck.

AL HELFER (Astros broadcaster in 1965)



Al Helfer, who was big in stature, big in personality and a big league mainstay in broadcast booths across the country for four decades, was named the 2018 recipient of the Ford C. Frick Award. The burly 6-foot-4 Helfer worked behind a microphone in the Majors for eight different clubs, the Pirates (1933-34), Reds (1935-36), Yankees (1937-38, 1945), Brooklyn Dodgers (1939-41, 1955-57), New York Giants (1945, 1949), Phillies (1958), Colt. 45s (1962) and Athletics (1968-69), and gained a national following as a radio broadcaster for Mutual Broadcasting System's Game of the Day in the 1950's. For a five-year period between 1950 and '54, he was traveling to a different ballpark six days a week. A rewarding but exhausting assignment, it was due to this Game of the Day exposure – the broadcasts carried by approximately 400 stations in non-MLB markets and around the world by the Armed Forces Radio Network – which Helfer became one of the nation's best-known baseball broadcasters. It was said that his audience reached 80 million at times. In 1962, Helfer was a member of the Colt. 45s original broadcast crew, along with other Astros greats, Gene Elston, Loel Passe and Rene Cardenas.

ASTROS FORD C. FRICK AWARD WINNERS

HARRY KALAS (Astros broadcaster from 1965-1970)



HOUSTON * ASTROS

Harry Kalas, longtime announcer for the Philadelphia Phillies, was the 2002 recipient of the Ford C. Frick Award. A native of Naperville, Ill., Kalas graduated from the University of lowa in 1959 with a Bachelor of Arts degree in Speech, Radio, and Television. The affable broadcaster was drafted into the military on graduation day and spent the following two years in Hawaii with the U.S. Army. In 1961, he served as sports director of radio station KGU and also began broadcasting for the Pacific Coast League's Hawaii Islanders as well as the University of Hawaii. An original member of the Astros broadcast team in 1965, he called games for Houston until 1970. In 1971, he moved to the Phillies broadcast booth, where he shared the microphone with Hall of Fame outfielder Richie Ashburn for 26 seasons. Kalas was honored as Pennsylvania Sportscaster of the Year 18 times. He also broadcast Big Five basketball and Notre Dame football. Kalas, revered for his uncanny ability to connect with his listeners, whether on radio or television, called more than 5,000 Phillies games. His passion for the game was unsurpassed, and his powerful, soothing voice was a summertime tradition throughout Pennsylvania, Delaware and New Jersey.

THE HOUSTON BASEBALL MEDIA WALL OF HONOR

Each season, the Houston Baseball Media Wall of Honor, located on the club level at Minute Maid Park, inducts a current or former Houston media member who has made significant and lasting contributions to the landscape of Houston baseball through their work in journalism or broadcasting.

ANITA MARTINI (inaugural, 2007 inductee)



The inaugural inductee into the Houston Baseball Media Wall of Honor was the late Anita Martini, a pioneer in the sports media field. Martini, a native of Galveston, was a pioneer for women in sports journalism. Martini began her career with Houston radio station KTRH during the 1960s and became the nation's first woman sports anchor in the early 1970s, at Houston television station KPRC. In 1974, she challenged Major League Baseball for the right to join her male colleagues in the clubhouse for post-game interviews with the players. Martini won her fight when she interviewed Jimmy Wynn in the Los Angeles Dodgers clubhouse after a game at the Houston Astrodome. By the 1980s, she was hosting one of the first call-in sports shows on Houston AM radio station KPRC. She died of cancer in 1993 at the age of 54. Martini also is an inductee of the Texas Baseball Hall of Fame.

GENE ELSTON (2008 inductee)



Elston broadcast Major League Baseball games in Houston for 25 years as the Voice of the Astros from 1962-1986. He was behind the microphone for the first game in franchise history on April 10, 1962, when the Colt .45s defeated the Chicago Cubs. Elston was the first play-by-play broadcaster for the Houston franchise, and a generation of baseball fans received their introductions to both the Astros and Major League Baseball by his broadcasts. Elston broadcast baseball for 47 years, beginning with Waterloo of the Triple I League in 1947. After nine seasons broadcasting minor league baseball, Elston made his Major League debut with the Chicago Cubs in 1954. He also called the Mutual "Game of the Week" from 1958-60 and the CBS Radio "Game of the Week" from 1987-97. In 2006, Elston was honored with the Ford C. Frick Award from the National Baseball Hall of Fame and Museum for his significant and lasting contributions to the game of baseball through his work in broadcasting. Among the highlights of Elston's career with the Astros included calling eight of the team's no-hitters, two Astros NL Western Division Championships (1980, 1986), and Nolan Ryan breaking Walter Johnson's all-time strikeout record in 1983. He was inducted in the Texas Baseball Hall of Fame in 1993.

NEIL HOHLFELD (2009 inductee)



Hohlfeld covered the Houston Astros as the beat writer for the Houston Chronicle from 1979 until 1995. He served as president of the Houston chapter of the Baseball Writers Association of America in 1993. In 1996, Hohlfeld went on to cover other sports, including Texas A&M athletics and NASCAR, through 2006 before assuming an editing assignment for the Chronicle. In 2007, he returned to his first love as a baseball analyst for F5 Houston's pre- and post-game shows. Hohlfeld graduated from the University of Missouri with a Bachelor of Journalism in 1973 and began his career in Hannibal, Mo. He worked for the Chicago Tribune from 1974-79 before joining the Chronicle in 1979. Hohlfeld passed away on July 19, 2008 at the age of 56. He was honored by the Houston chapter of the BBWAA as the recipient of the 2008 Fred Hartman Long and Meritorious Service Award.

THE HOUSTON BASEBALL MEDIA WALL OF HONOR

MICKEY HERSKOWITZ (2010 inductee)



○ HOUSTON ★ ASTROS

Herskowitz was one of Houston's original beat writers and columnists, having covered the team since its inception in 1962. He wrote for both the Houston Post and Houston Chronicle. A graduate of the University of Houston, at age 26, Herskowitz became the nation's youngest sports editor of a major newspaper and later received international recognition for his coverage of the terrorist tragedy at the 1972 Munich Olympics. He was the first writer to win national first place awards in three Associated Press categories in one year, 1968. In addition to his journalism career, Herskowitz has authored books on historical figures, such as Gene Autry, Nolan Ryan, Paul "Bear" Bryant and Prescott Bush. He was also the ghostwriter of several autobiographies, including Dan Rather and Mickey Mantle. A former Marine, he has been inducted into the Houston Chamber of Commerce Hall of Fame, and received the national Headliners Award for excellence in sports writing. Herskowitz is also a former executive with the American Football League; a New York magazine editor; an original partner in the Houston Rockets; and a journalism professor at Sam Houston State University. He was inducted into the Texas Baseball Hall of Fame in 1997.

BILL BROWN (2011 inductee)



Bill Brown was the Houston Astros play-by-play announcer for 30 seasons. Brown, also known as "Brownie," was inducted into the Texas Baseball Hall of Fame on Nov. 12, 2004. He joined the Astros in 1987 after working as senior producer and anchor of the Financial News Network's SCORE program. Prior to that assignment, he was the sports director of the Sports Time Cable Network, which televised select Reds, Royals and Cardinals games. He spent one year with HSE in Pittsburgh and was the television voice of the Cincinnati Reds from 1976-82. Brown, who began his broadcast career on radio at 18 years old, graduated from the University of Missouri in 1969 and became a U.S. Army broadcast specialist, working as a sportscaster for the Armed Forces Vietnam Network in Saigon from 1970-71. After leaving the service in 1971, Brown completed one semester of graduate school at Central Missouri State College in 1971 and then earned a job at WLWT-TV in Cincinnati. Brown has broadcast for two teams in the World Series, the 1976 Reds and the 2005 Astros. He also called Craig Biggio's historic 3,000th hit in 2007, as well as many other memorable moments during both his Astros broadcasting tenure and overall broadcasting career.

MILO HAMILTON (2012 inductee)



Hall of Fame broadcaster Milo Hamilton spent a total of 59 seasons broadcasting Major League Baseball, which ranked as the second-longest broadcasting career in the game's history. A member of the Texas Baseball Hall of Fame, Hamilton has also been recognized by the National Baseball Hall of Fame, Hamilton has also been recognized by the National Baseball Hall of Fame, having won the Ford C. Frick Award in 1992. As an Astros broadcaster, he called many of the greatest moments in franchise history, including Nolan Ryan's 4,000th strikeout in 1985, the final out of Mike Scott's dramatic, division-clinching no-hitter in 1986, the Astros historic, six-pitcher, combined no-hitter at Yankee Stadium in 2003, the Astros 2005 Game 6 NLCS clincher, and Craig Biggio's 3,000th hit in 2007. Prior to joining Houston, Hamilton had already established himself as a top broadcaster in the game, having called Hank Aaron's historic 715th home run on April 8, 1974. His career accomplishments also include calling games at 59 Major League ballparks, being behind the mic for 11 no-hitters and broadcasting for the Pirates during their 1979 World Series championship season. At the conclusion of the 2012 campaign, he retired from his position as "The Voice of the Astros", having established himself as one of the all-time great broadcasters in Major League Baseball history.

RENE CARDENAS (2013 inductee)



Cardenas, a native of Managua, Nicaragua, started his professional baseball broadcast career with the Los Angeles Dodgers in 1958, becoming one of the first members of a Spanish radio broadcast team in the history of Major League Baseball. In the coming years, Cardenas further made history as a pioneer, as he and his team became the first Spanish radio broadcast team to call a World Series (1959) and an All-Star Game (1961). Cardenas was brought into the Houston organization by Judge Roy Hofheinz in 1962 as the Director of the Spanish Division for the Colt. 45's, and stayed with the Astros through 1975. He also spent time with the Texas Rangers organization, where he started their very first Spanish radio broadcast. Following his time in Arlington, Cardenas returned to LA where he did Spanish radio and TV broadcasts for the Dodgers in the 1980s. Cardenas returned to Houston in 2000 where he began writing for the club. He returned to Spanish radio broadcast in 2007 and in 2008, became a television broadcaster for the team. He now writes for La Prensa, as well as the Astros Gameday Magazine and La Voz. Among his many honors are a place in both the Texas Rangers and former LA Dodgers Walks of Fame, and three nominations for the Ford C. Frick award in 1993, 2010 and 2011.



USTON * ASTROS

Alex Treviño became a distinguished member of the Houston Baseball Media Wall of Honor on Thursday, Sept. 18, 2014, in what was his 19th year in the Astros Spanish radio booth. He joined the broadcast team in 1996 and has called over 3,000 Astros games and six postseason appearances, including the 2005 World Series run. As of 2014, his 19 seasons in the broadcast booth were the second-most in franchise history by a Spanish broadcaster, trailing only Orlando Sanchez Diago's 21 years. Prior to joining the broadcast staff, Treviño spent 13 seasons in the Majors, primarily as a catcher, including the 1988-90 seasons with the Astros. He also spent time with the Mets, Reds, Braves, Giants and Dodgers in his Major League career. Treviño finished his playing career in the Mexican League, playing three seasons (1993-95) in his hometown of Monterrey, Mexico. Treviño was a member of the 1972 Pony League World Series championship team, which hailed from Monterrey. He later would become one of seven Mexican-born players to play for the Astros, and was inducted into the Hispanic Heritage Baseball Museum Hall of Fame in 2003.

HARRY SHATTUCK (2015 inductee)



Long-time sportswriter for the Houston Chronicle, Harry Shattuck, was inducted into the Houston Baseball Media Wall of Honor on Sept. 23, 2015. Shattuck covered the Astros beat for the Houston Chronicle for several seasons. Shattuck worked in the newspaper business for the Houston Chronicle for parts of four decades from 1970-2009. He began covering the Astros in 1970 and served as the Chronicle's beat writer from 1972-1985. He moved on to serve as the Chronicle's national baseball writer (1985-88), the assistant sports editor (1989-93) and the travel editor (1993-09) before his retirement. In his distinguished career, Shattuck covered 14 World Series, was the former chairman of the Houston Chapter of the BBWAA and voted for the Baseball Hall of Fame for over 30 years. While on the Astros beat, Shattuck covered the team during the tumultuous change in team ownership in 1976 and during the Astros 1980's playoff appearances.

MARK BERMAN (2016 inductee)



On Monday, Sept. 26, 2016, long-time sports director at KRIV-TV Mark Berman was inducted into the Houston Baseball Media Wall of Honor. Berman has spent over 30 years at KRIV-TV in Houston, having joined the Houston FOX affiliate in 1986 and being named the station's sports director in 1988. In his role, Berman covers all sports in the Houston area, including professional, collegiate and high school athletics. A leader in his industry, Berman is best known for his relentless work ethic, his professionalism and his accuracy in breaking stories. Since joining the Houston media, Berman has covered every Astros playoff team in franchise history (1980-81, 1986, 1997-99, 2001, 2004-05, 2015), including the club's World Series appearance in 2005. Berman grew up in Hempstead, Texas, and graduated from the University of Houston with a degree in communications.

BOB ALLEN (2017 inductee)



Houston sports anchor and director Bob Allen was inducted into the Houston Baseball Media Wall of Honor on Sept. 17, 2017. One of the most iconic members of the Houston media market, Allen sadly passed away in October of 2016 after a lengthy battle with cancer. Allen spent 38 years as sports director at ABC13 News (KTRK) after getting named to the post in 1975, making him the longest tenured major market sports anchor in the country. He also spent two years as sports director at KHOU 11 News following his run with KTRK. During his career, Allen covered virtually all of the Astros postseason runs, all five ownership groups in the history of the Houston franchise, the construction and opening of Minute Maid Park, the Astros first appearance in a World Series and Craig Biggio's 3,000th hit and Hall of Fame selection. A native of Houston, Allen was committed to giving back to his community, as he was an enthusatic supporter and board member of both the Sunshine Kids organization and the Special Olympics.

ASTROS FRONT OFFICE

THE HOUSTON BASEBALL MEDIA WALL OF HONOR

KAREN WARREN (2018 inductee)



○ HOUSTON ★ASTROS

Longtime Houston Chronicle photojournalist Karen Warren was inducted into the Houston Baseball Media Wall of Honor on Sept. 14, 2018, becoming the first photojournalist to receive this honor since the award's inception in 2007. With over 20 years as a staff photographer at the Houston Chronicle, Warren has covered some of the best years in the history of the Astros franchise and has become a fixture in the Houston media market. Since joining the Houston Chronicle in 1997, she has shot a multitude of Astros regular season and postseason games, and has traveled to Spring Training in Florida to cover the team for close to 20 seasons. In addition to her coverage of the Astros, Warren has also covered the Houston Texans and Houston Rockets during her time at the Chronicle. Warren began her career in photojournalism at the Austin American-Statesman in 1987, where she spent nine years before joining the St. Louis Post-Dispatch in 1996. She joined the Houston Chronicle staff in 1997. A graduate of the University of Texas at Austin, Warren has shot or edited 14 Super Bowls, two World Series runs, the 2004 NLCS, the 2003 College World Series and the 2010 Little League World Series.

LARRY DIERKER (2019 inductee)



Franchise icon Larry Dierker was inducted into the Houston Baseball Media Wall of Honor on Sept. 22, 2019, his 73rd birthday and the 55th anniversary of his Major League debut, which came as a 17-year old for the Houston Colt .45s. Dierker debuted with Houston in 1964 and had a remarkable 14-year playing career, including 13 seasons with the Astros (1964-77). After his playing days, Dierker was hired to the club's radio and television broadcast teams in 1979. He worked on both platforms for a total of 20 seasons (1979-96, 2004-05) over two stints in the booth. Dierker has the distinction of moving directly from the broadcast booth to the managerial position, which he did in 1997. He went on to lead the Astros to four playoff appearances (1997-99, 2001) in his five seasons as manager. Since 2005, Dierker has filled a variety of roles with the Astros, including appearances on club broadcasts, writing for team publications and serving as an Astros Community Outreach Executive and as a Special Advisor to the club. Earlier this year, he was inducted into the Astros Hall of Fame, as a member of the inaugural class.

KEVIN ESCHENFELDER (2020 inductee)



Longtime Houston broadcaster and native Houstonian Kevin Eschenfelder was inducted into the Houston Baseball Media Wall of Honor on July 24, 2021. He was celebrating his 25th season in 2021 as the Astros pre and postgame host for their television rightsholder, AT&T SportsNet Southwest. Eschenfelder has over 30 years experience working in the Houston media market, originally getting his start in 1991 at Fox Sports Net, covering all three of Houston's major professional sports teams. He began hosting the Astros and Rockets pre and postgame shows in 1997 for Fox Sports Southwest, before continuing in that role for FS Houston, Comcast SportsNet Houston and AT&T SportsNet SW. In addition to his pre and postgame duties for Astros games, Eschenfelder fills in on the Astros television broadcasts as a play-by-play announcer. A graduate of the University of Houston, Eschenfelder has been the radio voice of the University of Houston Football team since 2013.

JAMIE HILDRETH (2022 inductee)



Longtime Astros executive Jamie Hildreth was inducted into the the Houston Baseball Media Wall of Honors on October 3rd, 2022. Hildreth last served as the Astros Senior Vice President of Broadcasting and Alumni Relations before sadly passing away in Spring Training of 2017. Hildreth originally joined the Astros in 1987 as the club's Director of Broadcasting and would remain with the Astros for 30 seasons serving in various roles within the organization. Working behind the scenes, rather than in front of the microphone, Hildreth worked alongside longtime Astros broadcasters Alan Ashby, Bill Brown, Jim Deshaies, Larry Dierker, Milo Hamilton, Alex Treviño, Bill Worrell and others. Hildreth also had a hand in the hiring of the current Astros broadcast teams in the television and radio booths. Prior to joining the Astros, Hildreth was already a fixture in the Houston media market after having a successful career in radio, which included stops at KRBE and KTRH in Houston and KTRM/KALO in Beaumont, TX. Hildreth had a highly decorated career, which included winning the 2014 Fred Hartman Award, given annually by the Houston Chapter of the Baseball Writers Association of America. Additionally, in 2021, he was inducted into the Texas Radio Hall of Fame. A native Texan, Hildreth was a graduate of the University of Houston, majoring in radio and television.

GOLDEN

THE LAST TIME IT HAPPENED: INDIVIDUAL BATTING (For regulation nine-inning games unless noted /* Denotes club record)

○ HOUSTON ★ ASTROS

AT-BATS

Two At-Bats in an Inning Seven At-Bats in a Game.....

Eight Af-Bats in a Game	Seven At-Bats in a Game	George Springer, Sept. 8, 2019 vs. Seattle
Reach Base Twice in an Inning		
TWO Runs in an Inning		
Two Runs in an Inning	Reach Base Twice in an Inning6/17/22 vs. C	.WS, Alex Bregman (6th, BB, BB), Kyle Tucker (6th, 2B, HR), Yordan Alvarez (6th, HR, 1B)
Two Runs in an Inning		
Four Runs in a Game		
Five Purs in a Game		
HITS Two Hits in an Inning		
Two Hits in an Inning Yordan Alvarez, Kyle Tucker, June 17, 2021 vs. CHW (6th inn.; single, HR, double, HR)* Five Hits in a Game Josh Reddick, Sept. 26, 2019 at Los Angeles AL Six Hits in a Game — George Springer, May 7, 2018 at Oakland* Five Consecutive Hits in a Game — George Springer (6), May 7, 2018 at Oakland* Six Consecutive Hits in a Game — George Springer (6), May 7, 2018 at Oakland* Seven Consecutive Hits, One or More Games — Jose Altuve (10), May 25-27, 2018* Eight Consecutive Hits, One or More Games — Jose Altuve (10), May 25-27, 2018* Eight Consecutive Hits, One or More Games — Jose Altuve (10), May 25-27, 2018* Eight Consecutive Hits, One or More Games — Jose Altuve (10), May 25-27, 2018* Eight Consecutive Hits, One or More Games — Jose Altuve (10), May 25-27, 2018* Eight Consecutive Hits, One or More Games — Jose Altuve (10), May 25-27, 2018* Eight Consecutive Games — George Springer, June 10, 2015 at Chicago (AL)* Two Doubles in an Inning — Yuli Gurriel, Sept. 16, 2021 at Texas (4th inn.; single, single)* Five Singles in a Inning — Yordan Alvarez, Sept. 8, 2019 vs. SEA (3rd inn.) and Cesar Cedeno, April 8, 1973 (6m.) 4th (10); May 25-27, 2018* Two Doubles in a Game — George Springer, June 10, 2015 at Chicago (AL)* Two Doubles in a Game — George Springer, June 10, 2015 at Chicago (AL)* Two Doubles in a Game — George Springer, June 10, 2015 at Chicago (AL)* Two Triples in a Game — Five May 10, 10, 10, 10, 10, 10, 10, 10, 10, 10,	Five Runs in a Game	George Springer, May 12, 2019 vs. Texas
Two Hits in an Inning Yordan Alvarez, Kyle Tucker, June 17, 2021 vs. CHW (6th inn.; single, HR, double, HR)* Five Hits in a Game Josh Reddick, Sept. 26, 2019 at Los Angeles AL Six Hits in a Game — George Springer, May 7, 2018 at Oakland* Five Consecutive Hits in a Game — George Springer (6), May 7, 2018 at Oakland* Six Consecutive Hits in a Game — George Springer (6), May 7, 2018 at Oakland* Seven Consecutive Hits, One or More Games — Jose Altuve (10), May 25-27, 2018* Eight Consecutive Hits, One or More Games — Jose Altuve (10), May 25-27, 2018* Eight Consecutive Hits, One or More Games — Jose Altuve (10), May 25-27, 2018* Eight Consecutive Hits, One or More Games — Jose Altuve (10), May 25-27, 2018* Eight Consecutive Hits, One or More Games — Jose Altuve (10), May 25-27, 2018* Eight Consecutive Hits, One or More Games — Jose Altuve (10), May 25-27, 2018* Eight Consecutive Games — George Springer, June 10, 2015 at Chicago (AL)* Two Doubles in an Inning — Yuli Gurriel, Sept. 16, 2021 at Texas (4th inn.; single, single)* Five Singles in a Inning — Yordan Alvarez, Sept. 8, 2019 vs. SEA (3rd inn.) and Cesar Cedeno, April 8, 1973 (6m.) 4th (10); May 25-27, 2018* Two Doubles in a Game — George Springer, June 10, 2015 at Chicago (AL)* Two Doubles in a Game — George Springer, June 10, 2015 at Chicago (AL)* Two Doubles in a Game — George Springer, June 10, 2015 at Chicago (AL)* Two Triples in a Game — Five May 10, 10, 10, 10, 10, 10, 10, 10, 10, 10,		
Five Hits in a Game		
Six Hits in a Game	Two Hits in an Inning	Yordan Alvarez, Kyle Tucker, June 17, 2021 vs. CHW (6th inn.; single, HR, double, HR)*
Five Consecutive Hits in a Game	Five Hits in a Game	Josh Reddick, Sept. 26, 2019 at Los Angeles-AL
Six Consecutive Hits in a Game	Six Hits in a Game	George Springer, May 7, 2018 at Oakland*
Seven Consecutive Hits, One or More Games Light Consecutive Hits, One or More Games Jose Altuve (10), May 25-27, 2018* Hit Safely in 20 or More Consecutive Games 23, Hunter Pence, May 19-June 13, 2011 SINGLES/DOUBLES/TRIPLES Two Singles in an Inning Single in an Inning Seorge Springer, June 10, 2015 at Chicago (AL)* Two Doubles in a Game George Springer, June 10, 2015 at Chicago (AL)* Two Doubles in an Inning Three Doubles in a Game Jeff Bagwell, June 14, 1996 at San Francisco* Two Triples in a Game Jeff Bagwell, June 14, 1996 at San Francisco* Two Triples in a Inning Were Accomplished Two Triples in a Game Lord Reprolets May 16, 1917 Triple in Three Consecutive Games Jeff Bagwell, June 24, 1994 vs. Los Angeles (AL) (6th inn.)* Two Home Runs in an Inning Jeff Bagwell, June 24, 1994 vs. Los Angeles (AL) (6th inn.)* Two Home Runs in a Game Available of Marking Consecutive Games Jeff Bagwell, June 24, 1994 vs. Los Angeles (AL) (6th inn.)* Two Home Runs in a Game, Each Side of Plate Marwin Gonzalez, May 2, 2017 vs. Texas Three Home Runs in Gonsecutive Games Jeff Bagwell, June 24, 1994 vs. Los Angeles (AL) (6th inn.)* Two Home Runs in Consecutive Games Jeff Bagwell, June 24, 1994 vs. Los Angeles (AL) (6th inn.)* Two Home Runs in Gonzalez, May 2, 2017 vs. Texas Three Home Runs in Gonzecutive Games Juli Gurriel July 2-7, 2019 Home Run in Four Consecutive Games Juli Gurriel July 2-7, 2019 Home Run in Five Consecutive Games Juli Gurriel July 2-7, 2019 Home Run in Five Consecutive Games Juli Gurriel July 2-7, 2019 Home Run in Five Consecutive Games Juli Gurriel July 2-7, 2019 Home Run in Five Consecutive Games Juli Gurriel July 2-7, 2019 Home Run in Five Consecutive Games Juli Gurriel July 2-7, 2019 Home Run in Five Consecutive Games Juli Gurriel July 2-7, 2019 Home Run in Four Consecutive Games July 2-7, 2019 Home Run in Five Consecutive Games July 2-7, 2019 Home Run in Four Consecutive Games July 2-7, 2019 Home Run in Four Consecutive Games July 2-7, 2019 Home Run in Four Consecutive Games July 2-7, 2019 Home Run in F		
Eight Consecutive Hits, One or More Games		
Hit Safely in 20 or More Consecutive Games		
SINGLES/DOUBLES/TRIPLES Two Singles in an Inning		
Two Singles in a Innining "Yuli Gurriel, Sept. 16. 2021 at Texas (4th inn.; single, single)* Five Singles in a Game George Springer, June 10, 2015 at Chicago (AL)* Two Doubles in a Game Yordan Alvarez, Sept. 8, 2019 vs. SEA (3rd inn.) and Cesar Cedeno, April 8, 1973 (Gm 1) at ATL (6th inn.)* Three Doubles in a Game Jeff Bagwell, June 14, 1996 at San Francisco* Two Triples in an Innining Never Accomplished Two Triples in a Game Will of Triples in a Game Will of Triples in a Game Will of Triples in a Game Game Game Game Game Game Game Ga	Hit Safely in 20 or More Consecutive Games	23, Hunter Pence, May 19-June 13, 2011
Two Singles in a Innining "Yuli Gurriel, Sept. 16. 2021 at Texas (4th inn.; single, single)* Five Singles in a Game George Springer, June 10, 2015 at Chicago (AL)* Two Doubles in a Game Yordan Alvarez, Sept. 8, 2019 vs. SEA (3rd inn.) and Cesar Cedeno, April 8, 1973 (Gm 1) at ATL (6th inn.)* Three Doubles in a Game Jeff Bagwell, June 14, 1996 at San Francisco* Two Triples in an Innining Never Accomplished Two Triples in a Game Will of Triples in a Game Will of Triples in a Game Will of Triples in a Game Game Game Game Game Game Game Ga	SINGLES/DOUBLES/TRIBLES	
Five Singles in a Game		Well Countried Comp. 16, 2021 at Town (Att Inc. of the Law
Two Doubles in a Game	Iwo Singles in an Inning	""
Three Doubles in a Game		
Four Doubles in a Game		
Two Triples in a Game	Three Doubles in a Game	
Two Triples in a Game		
Three Triples in a Game		
Triple in Three Consecutive Games		
Two Home Runs in an Inning		
Two Home Runs in an Inning	Imple in Tillee Consecutive dames	4x, last, Luke Scott, Sept. 10-20, 2000 vs. Cilicililati
Two Home Runs in an Inning	HOME RUNS	
Two Home Runs in a Game, Each Side of Plate		loff Paguell, June 24, 1004 vs. Los Angeles (AL) (6th inn.)*
Three Home Runs in a Game		
Four Home Runs, Two Consecutive Games		
Home Run in Four Consecutive Games		
Home Run in Five Consecutive Games		
Home Run in Six Consecutive Games		
Leadoff Home Run		
Walkoff Home Run		
Pinch-Hit Home Run		
Inside-the-Park Home Run	Pinch-Hit Home Run	Kyle Tucker, April 28, 2022 vs. TEX (off Matt Rush)
Multi-Homer Opening Day		
HR in First At-bat as an Astro	Multi-Homer Opening Day	leff Bagwell, April 1, 2003 vs. Colorado (both off Jason Jennings)
HR in First At-bat as an Astro and 1st Career At-bat	HR in First At-bat as an Astro	
HR in First At-bat as an Astro and 1st Career Plate AppearanceMark Saccomanno, Sept. 8, 2008 vs. Pittsburgh (5th inn. off Ian Snell) Multiple Home Run Season, as a Pitcher		
Multiple Home Run Season, as a Pitcher Brandon Backe (2, May 3, 2008 vs. Milwaukee, Aug. 1, 2008 vs. New York (NL) GRAND SLAMS Pinch-Hit Grand Slam. Brian Bogusevic, Aug. 16, 2011 vs. Chicago (NL) (off Carlos Marmol, 9th inn.) Two Grand Slams in a Game. Never Accomplished Two Grand Slams in a SeasonKyle Tucker, 2022, May 17 vs. BOS, August 12 vs OAK, Aledmys Diaz, May 8, 2022 vs. DET, August 9, 2022 vs. TEX Three Grand Slams in a Season Jose Altuve, 2021, June 15 vs. TEX, July 1 at CLE, July 30 at SF* EXTRA BASE HITS Two Extra Base Hits in an Inning Kyle Tucker, June 6, 2022 vs. CWS (6th inn. double, homer)* Four Extra Base Hits in a Game Alex Bregman, August 18, 2022 at CWS (two doubles, two home runs)* RUNS BATTED IN Four RBI in an Inning Alex Bregman, Sept. 11, 2022 vs, Los Angeles-AL (3rd inn.)* Five RBI in a Game Alex Bregman (6), Aug. 18, 2022 at CWS Six RBI in a Game Alex Bregman (6), Aug. 18, 2022 at CWS Seven RBI in a Game Yuli Gurriel (8), Aug. 7, 2019 vs. Colorado and J.R. Towles, Sept. 20, 2007 at St. Louis*	HR in First At-bat as an Astro and 1st Career Pla	ate Appearance Mark Saccomanno, Sept. 8, 2008 vs. Pittsburgh (5th inn. off Ian Snell)
Pinch-Hit Grand Slam	Multiple Home Run Season, as a Pitcher	
Pinch-Hit Grand Slam		
Two Grand Slams in a Game	GRAND SLAMS	
Two Grand Slams in a SeasonKyle Tucker, 2022, May 17 vs. BOS, August 12 vs OAK, Aledmys Diaz, May 8, 2022 vs. DET, August 9, 2022 vs. TEX Three Grand Slams in a Season	Pinch-Hit Grand Slam	Brian Bogusevic, Aug. 16, 2011 vs. Chicago (NL) (off Carlos Marmol, 9th inn.)
Three Grand Slams in a Season	Two Grand Slams in a Game	
EXTRA BASE HITS Two Extra Base Hits in an Inning	Thurs Grand Slams in a SeasonKyle lucker, 20.	22, May 17 vs. BOS, August 12 vs OAK, Aledmys Diaz, May 8, 2022 vs. DE1, August 9, 2022 vs. IEX
Two Extra Base Hits in an Inning	Three Grand Slams in a Season	Jose Aituve, 2021, June 15 vs. 1EX, July 1 at CLE, July 30 at SF*
Two Extra Base Hits in an Inning	EXTRA BASE HITS	
Four Extra Base Hits in a Game		Kida Turdon hara 6 2022 as CNG (6th : 1 11 11 1)
RUNS BATTED IN Four RBI in an Inning Alex Bregman, Sept. 11, 2022 vs, Los Angeles-AL (3rd inn.)* Five RBI in a Game Alex Bregman (6), Aug. 18, 2022 at CWS Six RBI in a Game Alex Bregman (6), Aug. 18, 2022 at CWS Seven RBI in a Game Yuli Gurriel (8), Aug. 7, 2019 vs. Colorado* Eight RBI in a Game Yuli Gurriel (8), Aug. 7, 2019 vs. Colorado and J.R. Towles, Sept. 20, 2007 at St. Louis*		
Four RBI in an Inning	FOUI EXTIA DASE FITS III à Gaille	Alex breginan, August 16, 2022 at CW3 (two doubles, two nome runs)
Four RBI in an Inning	RUNS BATTED IN	
Five RBI in a Game Alex Bregman (6), Aug. 18, 2022 at CWS Six RBI in a Game Alex Bregman (6), Aug. 18, 2022 at CWS Seven RBI in a Game Yuli Gurriel (8), Aug. 7, 2019 vs. Colorado and J.R. Towles, Sept. 20, 2007 at St. Louis* Eight RBI in a Game Yuli Gurriel (8), Aug. 7, 2019 vs. Colorado and J.R. Towles, Sept. 20, 2007 at St. Louis*		Alox Brogman Sont 11 2022 vs Los Angolos Al (3rd inn.)*
Six RBI in a Game	Five DPI in a Camp	Alox Program (6) Aug. 19, 2022 at CMC
Seven RBI in a Game		
Eight RBI in a Game		
Lative berkindi, Julie zo-July 6, 2002 (19 kbl)*		
	TIDITITIO CONSECUTIVE GAINES	Lance Derkindi, June 20-July 0, 2002 (19 RDI)

IM	ΔΙ	K	9

N*ASTRUS CHAMPS	T WEARS THE DYNASTY COLDEN ERA © 0 ©
ALKS	3 * CENTRAL HOUSTON XASTACULA MPS
Two Walks in an Inning	Alex Bregman, June 17, 2022 vs. CWS*
	Yordan Alvarez, Aug. 20, 2019 vs. Detroit
Six Walks in a Game	
Four Consecutive Walks in a Game	Yordan Alvarez, Aug. 20, 2019 vs. Detroit
Five Consecutive Walks in a Game	Joe Ferguson, June 24, 1978 at San Diego (10 inn., 3 intentional)*
Walk in 11 Consecutive Games Alex Bregma	n, April 20-30, 2019 (13 walks) and Joe Morgan, July 6-20, 1970 (14 walks)*
	Never Accomplished
Three Intentional Walks in a Game	Lance Berkman, Sept. 27, 2006 at Pittsburgh (15 inn.)*

CEMENT THE DY

MOST STRIKEOUTS

Two Strikeouts in an Inning	Jeremy Peña, May 11, 2022 at Minnesota (6th inn.)*
Four Strikeouts in a Game	Chas McCormick, Aug. 10, 2022 vs. TEX
Five Strikeouts in a Game	Gerrit Cole, May 4, 2018 at ARI*
Strikeouts in 10 Consecutive At Bats	Rick Ankiel, April 2-8, 2013

SACRIFICE HITS/SACRIFICE FLIES

Three Sacrifice Hits in a GameAndy Pettitte, Ju	aly 15, 2006 at Florida*
Two Sacrifice Flies in a Game	June 21, 2021 at BAL*

HIT BY PITCH/GROUND INTO DOUBLE PLAY

Two Hit by Pitch in an Inning	Never Accomplished
Three Hit by Pitch in a Game	Richard Hidalgo, April 19, 2000 at Los Angeles (AL)*
Two GIDP in a Game	Trey Mancini, Oct. 5, 2022 vs. PHI
Three GIDP in a Game	Miguel Tejada, Sept. 10, 2009 vs. Atlanta*

STOLEN BASES

Two Stolen Bases in an Inning	Jose Altuve, Aug. 17, 2022 at Chicago (A.L.) (1st inn.)
Three Stolen Bases in a Game	Myles Straw, June 2, 2019 at Oakland
Four Stolen Bases in a Game	
Steal of Home	Jose Altuve, July 31, 2022 vs. Seattle (1st inn)
Steal of Home by an Opponent	Jimmy Paredes, May 27, 2015 at Baltimore (4th inn. off Collin McHugh)
Stolen Base as a Pitcher	Brandon Backe, May 25, 2005 at Chicago (N.L)

HITTING FOR THE CYCLE

Astro Hitting for the Cycle	Brandon Barnes, July	19, 2013 vs	. Seattle
Opponent Hitting for the Cycle	Adrian Beltre.	Aua. 3, 201	5. Texas

THE LAST TIME IT HAPPENED: INDIVIDUAL PITCHING

WINS/LOSSES

Win Five or More Consecutive Decisions	5, Framber Valdez, Aug. 5-Aug. 30, 2022
Win Eight or More Consecutive Decisions	9, Justin Verlander, June 24-Sept. 16, 2022*
Win 10 or More Consecutive Decisions	16, Gerrit Cole, May 27-Sept. 29, 2019*
Win 16 or More Consecutive Decisions	16, Gerrit Cole, May 27-Sept. 29, 2019*
Lose Five or More Consecutive Decisions	5, Cristian Javier, July 6-Aug. 14, 2022
Lose Eight or More Consecutive Decisions	10, Brett Oberholtzer, Sept. 7 2013-May 6, 2014
Lose Ten or More Consecutive Decisions	10, Brett Oberholtzer, Sept. 7 2013-May 6, 2014
Lose 13 Consecutive Decisions	

COMPLETE GAMES/SHUTOUTS

Pitch Two Consecutive Complete Games	Dallas Keuchel, May 25-30, 2015 (at BAL, vs. CWS)
Pitch Nine Consecutive Complete Games	
Pitch Three Consecutive Shutouts	J.R. Richard, 1980 (May 31 at SF/June 6 vs. SF/June 11 vs. CHI (NL))*
Complete-Game Shutout thrown by a Rookie	Brett Oberholtzer, Sept. 1, 2013 vs. Seattle

SAVES/RELIEF APPEARANCES

Save Two Consecutive Games Played by the Team	Ryan Pressly, Sept. 20-21, 2022
Save Three Consecutive Games Played by the Team	
Save Four Consecutive Games Played by the Team	
Save, 3.0 innings-or-more	Brandon Bielak, Sept. 6, 2021 vs. SEA (3.0 IP, 11-2 W)
Pitch in Nine Consecutive Games Played by the Team	Tom Dukes, July 3-12, 1968*
Saves in Three Consecutive Appearances	
Saves in Six Consecutive Appearances	
Saves in Fifteen Consecutive Appearances	Jose Valverde, Aug. 9-Sept. 10, 2008*

INNINGS PITCHED

Pitch Nine Innings in a Game, Starter	Framber Valdez, Sept. 12, 2022 at DET
Pitch More Than Nine Innings in a Game, Starter	10.0, Mark Portugal, July 11, 1991 at CHI (NL)
Pitch Five or More Innings, Reliever	8.2, Kent Emanuel, April 24, 2021 vs. Los Angeles (AL)

GRAND SLAMS ALLOWED

Allow Grand Slam in a Game......Luis Garcia, July 26, 2022 vs. OAK (3rd inn. to Chad Pinder) Allow Two Grand Slams in a Game Brandon Backe, Aug. 16, 2008 vs. Arizona (1st inn. to Miguel Montero, 6th inn. to Chris Young) Allow Pinch-Hit Grand SlamBrooks Raley, Sept. 24, 2021 at OAK (7th inn. to Chad Pinder)

WALKS ALLOWED

STRIKEOUTS

Strike out Three Batters in an Inning on Nine Pitches.....Luis Garcia, Phil Maton, June 15, 2022 at Texas (2nd, 7th inn.)* Strike out Four Batters in an Inning......Lance McCullers Jr., May 22, 2021 at Texas (1st inn.)* Strike out Eight Consecutive Batters in a Game......(2x), last, Justin Verlander, Oct. 4, 2022 vs. PHI*

HIT BATTERS/WILD PITCHES

Hit Three Batters in a GameFramber Valdez, Aug. 21, 2018 at Seattle

LAST TIME IT HAPPENED: TEAM BATTING

RUNS SCORED

Score 20 or More Runs in a Game......21, Aug. 18, 2022 at CWS*

INFORMATION

PLAYER DEVELOPMENT

2022 SEASON IN REVIEW

OPPONENTS

HISTORY AND RECORDS

TRAINING

HITS

® HOUSTON ★ASTROS GOLDEN

WINGCHAMPS	HAT WEARS THE THE DYNASTY GOLDEN BRA SO
ITS HE HEAD WAY THE WEIGH	ES & CEMENT THE HOUSTON * ASTROS LIAMPS
Six or More Hits in an Inning	6, Sept. 17, 2022 vs. OAK (1st inn.)
Eight or More Hits in an Inning	
Ten Hits in an Inning	May 31, 1975 at Philadelphia (8th inn.)*
Eight Consecutive Hits in an Inning	June 2, 1966 at Cincinnati (12th inn.)*
Nineteen or More Hits in a Game	
Twenty or More Hits in a Game	25, Aug. 18, 2022 at CWS
Twenty-Five Hits in a Game3x, Aug. 18, 2022 at	t CWS, Aug. 10, 2019 at Baltimore and July 2, 1976 (Gm 1) at Cincinnati (14 inn.)*
	June 13, 2012 at San Francisco, (L, 0-10) —By Matt Cain (9.0)
One Hit in a Game April 20, 2022 vs. Los Angele	s - AL, (L, 0-6)— By Shohei Ohtani (6.0), Ryan Tepera (2.0) and Rasiel Iglesias (1.0)

DOUBLES/TRIPLES

Five or More Doubles in a Game	5, Oct. 4, 2022 vs. PHI
Eight or More Doubles in a Game	11, Sept. 8, 2019 vs. Seattle
Eleven Doubles in a Game	Sept. 8, 2019 vs. Seattle*
Two Triples in a Game	Aug. 13, 2022 vs. Oakland
Three Triples in a Game	Aug. 23, 2013 vs. Toronto*

HOME RUNS

Three Consecutive Home Runs in an InningJuly 19, 2019	Sept. 27, 2022 vs. Arizona – By Hensley, Bregman (off Ian Kennedy) vs. Texas (3rd inn.)* By Altuve, Bregman, Alvarez (off Mike Minor) d inn.)* –- By Y. Alvarez, K. Tucker, J. Peña, M. Brantley and Y. Gurriel
Six or More Home Runs in a Game	
Home Runs in 10 or More Consecutive Games	18, July 19-Aug. 8. 2021 (32 total home runs)
Home Runs in 15 or More Consecutive Games	
Home Runs in 25 or More Consecutive Games	27, Sept. 1-July 25, 2020 (61 total home runs)*

GRAND SLAM HOME RUNS

Two Grand Slams in an Inning	July 30, 1969 at New York (9th inn.)—By Denis Menke and Jimmy Wynn*
Two Grand Slams in a Game	3x, last, April 12, 2019 at Seattle —By Jose Altuve and Yuli Gurriel*

EXTRA BASE HITS

Ten or More Extra Base Hits in a Game	
Thirteen or More Extra Base Hits in a Game	

WALKS/INTENTIONAL WALKS

Ten or More Walks in a Game	10, June, 28, 2021 vs. BAL
Twelve or More Walks in a Game	12, May 11, 2016 vs. Cleveland
Fifteen or More Walks in a Game	17, Aug. 20, 1999 at Florida (16 inn.)*
Seventeen Walks in a Game	Aug. 20, 1999 at Florida (16 inn.)*
Seven Intentional Walks in a Game	July 15, 1984 vs. Philadelphia (16 inn.)*

STRIKEOUTS

Seventeen or More Strikeouts in a Game	18, May 27, 2018 at Cleveland
Twenty Strikeouts in a Game	May 6, 1998 at Chicago (NL)*
Twenty or More Strikeouts in a Game (Extra Innings)	, Aug. 20, 1999 at Florida (16 inn)*

SACRIFICE HITS/SACRIFICE FLIES

Three Sacrifice Hits in an Inning	June 26, 2005 vs. Texas (10 innings) (7th inn.)*
Four Sacrifice Hits in a Game	July 7, 2007 vs. New York Mets (17 inn.)*
Two Sacrifice Flies in an Inning	July 24, 2021 vs. TEX (3rd inn.)
Four Sacrifice Flies in a Game	May 3, 2009 at Atlanta

HIT BY PITCH/GROUNDED INTO DOUBLE PLAY

Three Hit by Pitches in an Inning	Aug. 13, 2008 Vs. San Francisco (6th inn.)*
Five Hit by Pitches in a Game	April 19, 2000 at Los Angeles (NL)*
Five GIDP in a Game	6, Aug. 21, 2018 at Seattle*

STOLEN BASES/CAUGHT STEALING

Steal rive bases or wore in a dame	5, Sept. 6, 2022 vs. Texas
Steal Eight Bases in a Game	May 23, 1990 vs. Pittsburgh*
Caught Stealing Two Times in an Inning	2, Aug. 23, 2019 vs. Los Angeles-AL (6th inn.)
Caught Stealing Three Times in a Game	April 10, 2016 at MIL
Caught Stealing Four Times in a Game	Aug. 11, 2011 at Arizona

LAST TIME IT HAPPENED: TEAM PITCHING

.....Aug. 3-4, 2001 (Shane Reynolds vs. Montreal, Roy Oswalt vs. Montreal)

COMPLETE GAMES/SHUTOUTS
Two Consecutive Complete Games.......

Inside-the-Park Home Run......

Last Caught Stealing

STOLEN BASES/CAUGHT STEALING
Last Stolen Base.....

Six Consecutive Complete Games	Aug. 27-Sept. 1, 1976*
	2, Sept. 19-20, 2022 (5-0 at Tampa Bay, 4-0 at Tampa Bay)
SAVES	
	4, Aug. 28 - Sept. 2, 2022
	4, Aug. 28 - Sept. 2, 2022
Six Consecutive Games with a Save	2x, April 8-14, 2019 and April 12-18, 1976 (vs. SF, vs. SD)*
HITS ALLOWED	
Allow No filts III a Gaille	Julie 23, 2022 at NTT (W, 5-0) by Clistian Javiel, nector Netis, nyah riessiy
RUNS ALLOWED	
	8, Aug. 29, 2021 at Texas (5th inn.)
	Aug. 3, 1989 at Cincinnati (1st inn.)*
	21, Sept. 10, 2019 vs. Oakland (L, 7-21)
	21 5 10 2010 0-14 1 (1 7 21)
	21, Sept. 10, 2019 vs. Oakland (L, 7-21)
	21, Sept. 10, 2019 vs. Oakland (L, 7-21) 21, Sept. 10, 2019 vs. Oakland (L, 7-21) June 3, 1987 at Chicago (L, 7-22)*
HOME RUNS ALLOWED/GRAND SLAM	HOME RUNS ALLOWED
Allow a Walk-Off Home Run	June 26, 2022 at NYY (Aaron Judge)
Allow Two Consecutive Home Runs	Oct. 3, 2022 vs. Philadelphia - (Bryson Stott, Kyle Schwarber) (8th inn.)
	Aug. 19, 2016 at Baltimore (Manny Machado, Chris Davis and Mark Trumbo)
	5, July 31, 2021 at San Francisco
	The second secon
Allow Two Grand Slams in a Game	
WALKS ALLOWED	
	14 July 11 2021 - New Verly ALX
Allow 13 Walks III a Nille-IIIIIIIg Gaille	14, July 11, 2021 vs. New York - AL*
STRIKEOUTS	
	May 22, 2021 at Texas(1st inn.)*
	15, Oct. 5, 2022 vs. Philadelphia
	20 July 3 2022 vs I AA
	June 12, 2019 vs. Milwaukee
HIT BATTERS	
Hit Three Batters in an Inning	
	R CP
LAST TIME IT H	IAPPENED: PITCHERS BATTING
HOME RUNS	
Home Run, Home	J.A. Happ, May 29, 2011 vs. Arizona (5th inn. off Josh Collmenter)
	Jordan Lyles, Sept. 30, 2012 at Milwaukee (5th inn. off Mike Fiers)
Incide the Deule House Deur	Dutch Hanny May 0 1002 at Dittahungh (2nd inn off Days Duchals)

......Butch Henry, May 8, 1992 at Pittsburgh (2nd inn. off Doug Drabek)

Brandon Backe, May 25, 2005 at Chicago (NL)

....Zack Greinke, Sept. 3, 2019 vs. Milwaukee

PINCH-HITTING/PINCH-RUNNING

Last Pinch-Hit Appearance Last Pinch-Running AppearanceLucas Harrell, June 22, 2013 at Chicago (NL) (9th inning)Lance McCullers Jr., Aug. 22, 2021 vs. Seattle (10th inning)

LAST TIME IT HAPPENED: TEAM FIELDING

ERRORS

® HOUSTON ★ASTROS ◀ GOLDEN

Four or More Errors in a Game	4, Sept. 10, 2021 vs. Los Angeles - AL
Five Errors in a Game	5, Apr. 24, 2014 vs. Oakland
Six Errors in a Game	
Seven Errors in a Game	July 30, 1979 vs. San Francisco*
12 or More Consecutive Errorless Games	15, Aug. 6-22, 2021
14 or Mara Consocutiva Errorloss Games	15 Aug 6-22 2021

DOUBLE PLAYS/TRIPLE PLAYS

Five Double Plays in a Game	6, Aug. 19, 2017 vs. Oakland
Six Double Plays in a Game	Aug. 19, 2017 vs. Oakland
Seven Double Plays in a Game	May 4, 1969 vs. San Francisco*
Triple Play	May 23, 2015 at Detroit (5th inn.)
	Grounded into by Ian Kinsler — Jonathan Villar to Jose Altuve to Chris Carter
Triple Play vs. the Astros	

LAST TIME IT HAPPENED: WON-LOSS RECORDS

Grounded into by Jake Marisnick - Yoan Moncada to Yolmer Sanchez to Jose Abreu

WINS

Ten or More Consecutive Wins	
Twelve Consecutive Wins	12, June 6-18, 2018*
Seven or More Consecutive Wins, Home	7, Aug. 11-Aug. 25, 2022
Eight or More Consecutive Wins, Home	9, June 19-July 5, 2022
Ten or More Consecutive Wins, Home	18, Aug. 23-Oct. 3, 2004*
18 Consecutive Wins, Home	Aug. 23-Oct. 3, 2004*
Five or More Consecutive Wins, Road	7, Sept. 4-21, 2022
Eight or More Consecutive Wins, Road	11, June 7-28, 2018*
10 Consecutive Wins, Road	11, June 7-28, 2018*
11 Consecutive Wins, Road	11, June 7-28, 2018*

LOSSES

Five or More Consecutive Losses	6, April 9-16, 2021
Eight or More Consecutive Losses	15, Sept. 14-29, 2013*
Ten or More Consecutive Losses	
Twelve Consecutive Losses	15, Sept. 14-29, 2013
Five or More Consecutive Losses, Home	5, April 9-14, 2021
Seven or More Consecutive Losses, Home	9, July 15-Aug. 14, 2018
Eleven Consecutive Losses, Home	July 23-Aug. 17, 1966*
Five or More Consecutive Losses, Road	9, Aug. 21-Sept. 8, 2020
Eight or More Consecutive Losses, Road	9, April 13-28, 2013
Ten or More Consecutive Losses, Road	10, July 17-Aug. 3, 2012
Thirteen Consecutive Losses, Road	13, June 15-July 15, 2013*

TIES

DOUBLEHEADERS

Doubleheader—Win Both Games, Home	July 21, 2022 vs. NYY
Doubleheader—Win Both Games, Road	
Doubleheader—Lose Both Games, Home	
Doubleheader—Lose Both Games, Road	Sept. 5 at Los Angeles (AL)
Doubleheader—Split, Home	Aug. 25, 2020 vs. Los Angeles (AL)
Doubleheader—Split, Road	June 26, 2021 at Detroit
Day-Night Doubleheader	July 21, 2022 vs. New York (2-0)

EXTRA-INNING GAMES

Play in Two Consecutive Extra-Inning Games	Sept. 17-18, 2021 (W, 4-3, 10 inn.; L, 4-6, 10 inn.) July 31-Aug. 2, 2001 vs. New York (2-1)*
Win Two Consecutive Extra-Inning Games	June 28-29, 2019 vs. Seattle (W, 2-1, 10 inn.; W, 6-5, 10 inn.)
Lose Two Consecutive Extra-Inning Games	
Lose Three Consecutive Extra-Inning Games	Sept. 27-29, 1995 (1 vs. Pittsburgh, 2 at Chicago)
Play 10-Inning Game	Sept. 28, 2022 vs. Arizona (L 2-5)
Play 11-Inning Game	Sept. 25, 2022 at Baltimore (W, 6-3)
Play 12-Inning Game	Sept. 3, 2022 at Los Angeles-AL (L 1-2)
Play 13-Inning Game	Aug. 7, 2020 at Oakland (L, 2-3)
Play 14-Inning Game	June 12, 2019 vs. Milwaukee (L, 3-6)
Play 15-Inning Game	Aug. 5, 2014 at Philadelphia (L, 1-2)
Play 16-Inning Game	May 11, 2016 vs. Cleveland (W, 5-3)
Play 17-Inning Game	July 6, 2008 at Atlanta (L, 6-7)
Play 18-Inning Game	Aug. 15, 2006 vs. Chicago (NL) (L, 6-8)
Play 19-Inning Game	July 7, 1985 vs. Montreal (L, 3-6)
Play 20-Inning Game	Aug. 15, 1980 at San Diego (W, 3-1)
Play 21-Inning Game	Sept. 24, 1971 (1st Gm) at San Diego (W, 2-1)
Play 22-Inning Game	June 3, 1989 vs. Los Angeles (W, 5-4)
Play 23-Inning Game	Never Accomplished
Play 24-Inning Game	July 31-Åug. 2, 2001 vs. New York (2-1)* "June 28-29, 2019 vs. Seattle (W, 2-1, 10 inn.; W, 6-5, 10 inn.) May 28-29, 2021 (L, 3-10, 11 inn.; L, 8-11, 12 inn.) "Sept. 27-29, 1995 (1 vs. Pittsburgh, 2 at Chicago) ———————————————————————————————————

ONE-RUN GAMES/1-0 GAMES

Play in Three or More Consecutive One-Run Games	
Play in Five or More Consecutive One-Run Games	Sept. 14-19, 2011 (2-3)
Play in Seven Consecutive One-Run Games	
Lose Three or More Consecutive One-Run Games	Sept, 4-5, 2020
Win 1-0 Game Lose 1-0 Game	

MARGIN OF VICTORY

Win a Game by 16 or More Runs	16, Aug. 18, 202 at CWS (W, 21-5)
Win a Game by 17 or More Runs	20, Sept. 8, 2019 vs. Seattle (W, 21-1)
Win a Game by 18 Runs	20, Sept. 8, 2019 vs. Seattle (W, 21-1)

MARGIN OF DEFEAT

Lose a Game by 10 or More Runs	10, April 15, 2022 at SEA (L, 1-11)
Lose a Game by 12 or More Runs	12, Sept. 24, 2021 at OAK. (L, 2-14)
Lose a Game by 16 Runs	Sept. 25, 2011 vs. Colorado (L, 3-19)*

COMEBACKS/BLOWN LEADS

Comeback to Win, Trailing by Five Runs or More5, Ju	ly 4, 2022 vs. KC, Trailed 5-0 in the 3rd inn, 6-3 in 8th inn, W 7-6 in 9 inn
Comeback to Win, Trailing by 11 Runs	
Blow Lead to Lose, Leading by Five Runs or More	7, July 26, 2021 at Seattle (Led 7-0 in the 4th inn., L 8-11)
Blow Lead to Lose, Leading by Seven Runs or More	7, July 26, 2021 at Seattle (Led 7-0 in the 4th inn., L 8-11)

INDIVIDUAL BATTING RECORDS - CAREER (MIN. 3,000 PA)

Most Years	
Most Games	2850, Craig Biggio, 1988-2007
Most Consecutive Games	494, Craig Biggio, August 1, 1995-August 4, 1998
Highest Batting Average	
Highest On-Base Pct	410, Lance Berkman, 1999-2010
Highest Slugging Pct	549, Lance Berkman, 1999-2010
Most At-Bats	
Most Runs Scored	1844, Craig Biggio, 1988-2007
Most Hits	3060, Craig Biggio, 1988-2007
Most Singles	
Most Doubles	
Most Triples	
Most Home Runs	
Most Home Runs, Home	234, Jeff Bagwell, 1991-2005
at Colt Stadium	21, Bob Aspromonte, 1962-64
at Astrodome	
at Minute Maid Park	
Most Home Runs, Road	215, Jeff Bagwell, 1991-2005
Most HR, Right-handed hitter	
Most HR, Left-handed hitter	
Most HR, Switch-hitter	
Most Grand Slam Home Runs	10876, Craig Biggio, 1988-2007 1844, Craig Biggio, 1988-2007 3060, Craig Biggio, 1988-2007 3060, Craig Biggio, 1988-2007 2046, Craig Biggio, 1988-2007 668, Craig Biggio, 1988-2007 80, Jose Cruz, 1975-87 449, Jeff Bagwell, 1991-2005 234, Jeff Bagwell, 1991-2005 21, Bob Aspromonte, 1962-64 126, Jeff Bagwell, 1991-2005 215, Jeff Bagwell, 1991-2005 449, Jeff Bagwell, 1991-2005 449, Jeff Bagwell, 1991-2005 349, Jeff Bagwell, 1991-2005 349, Jeff Bagwell, 1991-2005 349, Jeff Bagwell, 1991-2005 350, Lance Berkman, 1991-2005 360, Lance Berkman, 1999-10 77, Carlos Lee, 2007-12

	: b:uent int
Most Extra-Base Hits	
Most Total Bases	4711, Craig Biggio, 1988-2007
Most Runs Batted In	
Most Walks	
Most Intentional Walks	155, Jeff Bagwell, 1991-2005
Most Strikeouts	1753, Craig Biggio, 1988-2007
Most Sacrifice Hits	
Most Sacrifice Flies	102, Jeff Bagwell, 1991-2005
Most Hit by Pitch	
Most Ground into Double Play	221, Jeff Bagwell, 1991-2005 487, Cesar Cedeno, 1970-81
Most Stolen Bases	487, Cesar Cedeno, 1970-81
Most Caught Stealing	
Most Plate Appearances	
Most Times on Base	4505, Craig Biggio, 1988-2007
Most Times Reached on Error	
Most Multi-Hit Games	841, Craig Biggio, 1988-07
Most Three-Hit Games	
Most Four-Hit Games	34, Craig Biggio, 1988-2007, Jose Altuve, 2011-2022
Best At-Bat/Home Run Ratio	17.06, Lance Berkman, 1999-2010
Best At-Bat/RBI Ratio	5.10, Jeff Bagwell, 1991-2005
Most Steals of Third Base	
Most Steals of Home	3, Jeff Bagwell, 1991-2005, Cesar Cedeno, 1970-81, Jose Altuve, 2011-2022
Highest Stolen Base Percentage	82.5%, Michael Bourn (193SB/234ATT), 2008-11
	# - indicates modern MLB record

O HOUSTON *ASTROS O GOLDEN WAS TO BE TO HOUSTON *ASTROS OF HAMPS

INDIVIDUAL BATTING RECORDS - SEASON

(avg. leaders based on 3.1 plate appearances times games played by team)	
Most Games	
Highest Batting Average	
Highest On-Base Percentage	
Highest Slugging Percentage	750, Jeff Bagwell, 1994
Most At-Bats	660, Jose Altuve, 2014, and Enos Cabell, 1978
	152, Jeff Bagwell, 2000
Most Consecutive Games with a Run Scored	15, Lance Berkman, April 26-May 12, 2008, and Carlos Beltran, Aug. 23-Sept. 7, 2004
Most Hits	
	30, Willy Taveras, July 27-Aug. 27, 2006
Most Consecutive Games with a Hit to Start a Season	16, Billy Hatcher, April 6-23, 1987
Most Consecutive AB, no Hits	40, Brad Ausmus, June 19-July 5, 2006
Most Consecutive Plate Appearances, Reaching Base	13, Bill Spiers, June 3-11, 1997 (nine walks, three singles, one hit by pitch)
Most Singles	
Most Doubles	56, Craig Biggio, 1999
Most Triples	14, Roger Metzger, 1973
Most Home Runs	47, Jeff Bagwell, 2000
Most Home Runs, Home	28, Jeff Bagwell, 2000
at Colt Stadium	12, Roman Mejias, 1962
at Astrodome	23, Jeff Bagwell, 1994
at Minute Maid Park	28, Jeff Bagwell, 2000
Most Home Runs, Road	30, Jeff Bagwell, 1999
Most HR, Right-handed hitter	47, Jeff Bagwell, 2000
Most HR, Left-handed hitter	37, Yordan Alvarez, 2022
Most HR, Switch-hitter	45, Lance Berkman, 2006
Most HR, By Position	
Catcher	19, Evan Gattis, 2016
First Base	47, Jeff Bagwell, 2000
Second Base	31, Jose Altuve, 2021
Shortstop	26, Carlos Correa, 2021
Third Base	41, Alex Bregman, 2019
Left Field	
Center Field	
Right Field	
Pitcher	
Designated Hitter	
Most Home Runs, Month	
Most Home Runs, vs. One Club	9, (4x), last, George Springer, 2019 vs. Los Angeles-AL
Most Grand Slam Home Runs	3 (2x), last, Jose Altuve, 2021 (June 15 vs. TEX, July 1 at CLE, July 30 at SF)
Most Runs Batted In	
Most Runs Batted In, by Position	
Catcher	
	133, Jeff Bagwell, 1997
	-1,-1,-1,-1,-1,-1,-1,-1,-1,-1,-1,-1,-1,-

NIU USER TO THIS IN	ENLDEN ENLASTY COLDEN ENLASTY
THE HEAD WAY THE WEIGHT	CEMENT THE DYNASTY CEMENT THE DYNASTY LOG, Jeff Kent, 2004 93, Carlos Correa, 2016
Second Base	
	212, Chris Carter, 2013
	34, Craig Reynolds, 1979
	32, Miguel Tejada, 2008
	27, Gerald Young, 1988
	1.000, Carlos Beltran, 2004 (28/28)
ost At Bats (9 innings)	7 (3x), George Springer, Sept. 8, 2019 vs. Seattle George Springer, Oct. 2, 2015 at Arizona
	Julio Gotay, June 7, 1967 at St. Louis
lost At-Bats, (extra innings)	
	5 (7x), last, George Springer, May 12, 2019 vs. Texas
	6, Joe Morgan, July 8, 1965 at Milwaukee (12 innings, ties NL record)
	10, Jose Altuve, May 25-27, 2018
lost Singles	5 (12x), last, George Springer, June 10 at Chicago (AL)
ast Daublas	
ost Doubles	4, Jeff Bagwell, June 14, 1996 at San Francisco (ties Major League record)
ost Triples	4, Jeff Bagwell, June 14, 1996 at San Francisco (ties Major League record)
ost Triplesost Home Runs	
ost Triplesost Home Runs	4, Jeff Bagwell, June 14, 1996 at San Francisco (ties Major League record)
ost Triplesost Home Runs	
ost Triplesost Home Runs	4, Jeff Bagwell, June 14, 1996 at San Francisco (ties Major League record) 3, Craig Reynolds, May 16, 1981 vs. Chicago Cubs 3 (15x), last, Yordan Alvarez Sept. 16, 2022 vs. Oakland (Adrian Martinez, 3) 4 (8x), Jimmy Wynn, June 15, 1967 vs. San Francisco (3) and June 16, 1967 vs. Atlanta (1) Doug Rader, July 20-21, 1970 vs. New York Mets (2 and 2) Glenn Davis, June 1-2, 1990 at San Francisco (3 and 1)
ost Triplesost Home Runs	4, Jeff Bagwell, June 14, 1996 at San Francisco (ties Major League record) 3, Craig Reynolds, May 16, 1981 vs. Chicago Cubs 3 (15x), last, Yordan Alvarez Sept. 16, 2022 vs. Oakland (Adrian Martinez, 3) 4 (8x), Jimmy Wynn, June 15, 1967 vs. San Francisco (3) and June 16, 1967 vs. Atlanta (1) Doug Rader, July 20-21, 1970 vs. New York Mets (2 and 2)
ost Triplesost Home Runs	
ost Triplesost Home Runs	4, Jeff Bagwell, June 14, 1996 at San Francisco (ties Major League record) 3, Craig Reynolds, May 16, 1981 vs. Chicago Cubs 3 (15x), last, Yordan Alvarez Sept. 16, 2022 vs. Oakland (Adrian Martinez, 3) 4 (8x), Jimmy Wynn, June 15, 1967 vs. San Francisco (3) and June 16, 1967 vs. Altanta (1) Doug Rader, July 20-21, 1970 vs. New York Mets (2 and 2) Glenn Davis, June 1-2, 1990 at San Francisco (3 and 1) Moises Alou, Aug. 13 at Philadelphia (2) and Aug. 14, 2000 vs. Pittsburgh (2)
ost Triplesost Home Runs	
ost Triplesost Home Runsost Home Runsost Home Runs, Two Consecutive Games	
ost Triples	
lost Triples	

Most Consecutive Games, Walk ..

Most Intentional Walks

Most Consecutive Games, no Strikeouts

Most Sacrifice Hits (9 innings).....

Most Consec. Walks, one or more Games.....

Joe Ferguson, June 24, 1978 at San Diego (10 inn., three intentional)

......11 (3x), last, Alex Bregman, April 20-30, 2019 (13 walks)

...... 3 (9x), last, Lance Berkman, Sept. 27, 2006 at Pittsburgh

.......... 3 (5x), last, Andy Pettitte, July 15, 2006 at Florida

. 3, Johnny Temple, May 24, 1963 at Chicago Cubs (12 inn.) Most Sacrifice Hits (extra innings) Most Sacrifice Flies..... ... 2 (several times), last, Yuli Gurriel, June 21, 2021 at Baltimore Most Hit by Pitch3 (twice), Glenn Davis, April 9, 1990 vs. Cincinnati; Richard Hidalgo, April 19, 2000 at Los Angeles Dodgers Most Stolen Bases (9 innings)4 (5x), last, Craig Biggio, Sept. 16, 1995 at Montreal 4 (2x), Roger Cedeno, April 22, 2000 vs. San Diego (10 inn.) Most Stolen Bases (extra innings)..... Brian Hunter, Sept. 28, 1995 at Chicago Cubs (11 innings)

INDIVIDUAL BATTING RECORDS - INNING

Most At-Bats	
Most Runs Scored	
Most Hits	
	2 (several times), last, Yuli Gurriel, Sept. 16, 2021 at Texas (4th inn.)
Most Doubles	2 (2x), Yordan Alvarez, Sept. 8, 2019 vs. Seattle (3rd inn.) and Cesar Cedeno, April 8, 1973 (Gm 1) at Atlanta (6th inn.)
Most Triples	
Most Home Runs	
	Lee May, April 29, 1974 vs. Chicago Cubs (6th inn., Hooton, Kremmel)
Most Total Bases	8 (twice), Jeff Bagwell, June 24, 1994 vs. Los Angeles (6th inn., two home runs)
	Lee May, April 29, 1974 vs. Chicago Cubs (6th inn., two home runs)
Most Runs Batted In	4, accomplished many times
Most Walks	2 (several times), last, Alex Bregman, June 17, 2022 vs. CWS (6th inn.)
Most Intentional Walks	1 (several times)
Most Strikeouts	
Most Sacrifice Hits	
Most Sacrifice Flies	
Most Hit by Pitch	Lee May, April 29, 19/4 vs. Chicago Cubs (6th inn., two home runs) 4, accomplished many times 2 (several times), last, Alex Bregman, June 17, 2022 vs. CWS (6th inn.) 1 (several times) 2 (4x), last, Jeremy Peña, May 11, 2022 at Minnesota (6th inn.) 1 (several times) 1 (several times) 1 (several times) 2 (several times), last, Jose Altuve on Aug. 17, 2022 at CWS (1st inn.)
Most Stolen Bases	

INDIVIDUAL PITCHING RECORDS - CAREER

Most Seasons	13, Larry Dierker, 1964-76
Most Seasons Most Games	563, Dave Smith, 1980-90
Most Starts	320, Larry Dierker, 1964-76
Most Complete Games	106, Larry Dierker, 1964-76
Lowest Earned Run Average	3.13, Nolan Ryan, 1980-88 (min. 1500 innings)
Most Wins	144, Joe Niekro, 1975-85
Most Losses	117, Larry Dierker, 1964-76
Most Saves	225, Billy Wagner, 1996-2003
Highest Winning Percentage	636 (143-82), Roy Oswalt, 2001-10 (min. 140 decisions)
Most Shutouts	
Most Innings Pitched	2294.1, Larry Dierker, 1964-76
Most Hits Allowed	
Most Runs Allowed	
Most Earned Runs Allowed	837, Larry Dierker, 1964-76
Most Home Runs Allowed	177, Larry Dierker, 1964-76
Most Grand Slams Allowed	4, Joe Niekro, 1975-85
Most Walks Allowed	
Most Walks Allowed. Most Intentional Walks Allowed	58, Ken Forsch, 1970-80
Most Strikeouts	1866, Nolan Ryan, 1980-88
Most Strikeouts Most Hit Batters Most Wild Pitches	
Most Wild Pitches	
Most Balks	27, Jim Deshaies, 1985-91

INDIVIDUAL PITCHING RECORDS - SEASON

WOST Garries	
Most Consecutive Games (reliever)	9, Tom Dukes, July 3-12, 1968
Most Starts	
Most Complete Games	
Consecutive Complete Games	
Lowest Earned Run Average	1.69, Nolan Ryan, 1981 (min. one IP per games played by team)
Highest Winning Pct	
Most Wins	
Most Consecutive Wins	
Most Wins over One Team	
	Wade Miller, 2001 vs. Milwaukee (5-0)

- Shane Reynolds, 2001 vs. Chicago Cubs (5-0)
- Mike Scott, 1989 vs. Los Angeles Dodgers (5-2)
 - Jim Golden, 1962 vs. New York Mets (5-0) Joe Niekro, 1979 vs. San Diego (5-0)
 - 18, Mike Hampton, 1999 (MLB record)

92 Octavio Dotal 2002

Most Wins over Different Teams...... ..20, Turk Farrell, 1962 **○ HOUSTON** ★ASTROS ← GOLDE

INDIVIDUAL PITCHING RECORDS - GAME

Ken Forsch, Sept. 29, 1971 at Los Angeles Dodgers Fewest Walks Allowed in Shutout (9 innings) (several times), last, Dallas Keuchel, May 30, 2015 vs. Chicago (AL) Ken Forsch, Sept. 24, 1971 at San Diego (Game 1, no-decision, 21 inn.) Most Runs Allowed12 (2x), Wade Miller, Aug. 23, 2000 vs. Chicago Cubs (8ER/4.2IP); Jose Lima, April 27, 2000 vs. Chicago Cubs (12ER/5IP) Most Walks Allowed 11, J.R. Richard, May 4, 1975 at San Francisco (Game 2) Most Consecutive Strikeouts.......8 (3x), Justin Verlander, 10/04/22 vs. PHI, Don Wilson, 7/14/68 at CIN; Jim Deshaies, 9/23/86 at Los Angeles

INDIVIDUAL PITCHING RECORDS - INNING

FRONT OFFICE

PLAYER DEVELOPMENT

2023 OPPONENTS

HISTORY AND RECORDS Brandon Backe, Astros, April 15, 2004 vs. MIL Shane Reynolds, Astros, July 15, 1999 vs. DET Randy Johnson, Astros, Sept. 2, 1998 at ATL Mike Magnante, Astros, Aug. 22, 1997 vs. COL Pete Harnisch, Astros, Sept. 6, 1991 vs. PHI Bob Bruce, Colt Astos, April 19, 1964 vs. STL Most Hit Batters.

Most Wild Pitches

Lowest Inherited Runners Scored Pct (min 100 IR)

...... 20.8, Trever Miller, 1998-2007

INDIVIDUAL RELIEF PITCHING RECORDS - CAREER		
Most Games. 56 Most Wins. 5 Most Losses 4 Most Innings Pitched 76	2, Dave Smith, 1980-90	
Most Wins	3, Dave Smith, 1980-90	
Most Losses	7, Dave Smith, 1980-90	
Most Innings Pitched	0, Dave Smith, 1980-90	
Most Earned Runs Allowed	1, Dave Smith, 1980-90	
Most Hits Allowed 64	2, Dave Smith, 1980-90	
Most Walks	8, Dave Smith, 1980-90	
Most Strikeouts	Billy Wagner, 1995-2003	
Most Saves	Billy Wagner, 1995-2003	
Most Save Chances	Billy Wagner, 1995-2003	
Highest Save Pct	Billy Wagner, 1995-2003	
Most Games Finished 40	0, Dave Smith, 1980-90	
Most Harned Runs Allowed 21 Most Hits Allowed 64 Most Walks 25 Most Strikeouts 694, E Most Saves 225, E Most Save Chances 263, E Highest Save Pct 85.6, E Most Games Finished 40 Most Blown Saves 4 Most Inherited Runners 30	6, Dave Smith, 1980-90	
Most Inherited Runners	2, Dave Smith, 1980-90	
Most Inherited Runners Scored	5, Dave Smith, 1980-90	

INDIVIDUAL RELIEF PITCHING RECORDS - SEASON		
Most Games Most Consecutive Games (reliever) Most Wins Most Losses Most Innings Pitched Most Runs Allowed Most Earned Runs Allowed Most Hits Allowed Most Walks Most Strikeouts Most Saves Most Save Chances Highest Save Pct Most Games Finished Most Blown Saves Most Inherited Runners Scored Lowest Inherited Runners Scored Pct Most Inherited Runners Scored Pct Most Inherited Runners, None Scoring	83, Octavio Dotel, 2002	
Most Consecutive Games (reliever)	9, Tom Dukes, July 3-12, 1968	
Most Wins	11 (5x), last, Doug Jones, 1992	
Most Losses		
Most Innings Pitched	122, Danny Darwin, 1989	
Most Runs Allowed	50, Jim Ray, 1972	
Most Earned Runs Allowed	44 (3x), last, Brad Lidge, 2006	
Most Hits Allowed		
Most Walks	52, Todd Jones, 1995	
Most Strikeouts	157, Brad Lidge, 2004	
Most Saves	44 (2x), last, Jose Valverde, 2008	
Most Save Chances	51, Jose Valverde, 2008	
Highest Save Pct	95.1, Billy Wagner, 2001	
Most Games Finished	71, Jose Valverde, 2008	
Most Blown Saves	9 (6x), last, Billy Wagner, 2000	
Most Inherited Runners	70, Ken Forsch, 1974	
Most Inherited Runners Scored	22 (2x), last, Ricky Stone, 2003	
Lowest Inherited Runners Scored Pct	3.0, Wilton Lopez, 2010 (1IRS/33IR)	
Most Inherited Runners, None Scoring	11, Jose Valverde, 2009	

TEAM OFFENSIVE RECORDS - SEASON		
Most Total Players Used	50 (2x), last, 2013 32, 1972 282, 2017 220, 1963	
Fewest Total Players Used		
Highest Batting Average	282, 2017	
Lowest Batting Average	220, 1963	
Most .300 Hitters	4, 1998 (Craig Biggio .325, Derek Bell .314, Moises Alou, .312, Jeff Bagwell .304)	
Highest Slugging Percentage	495, 2019	
Lowest Slugging Percentage	301, 1963	
Most At-Bats		
Fewest At-Bats	3693, 1981 938, 2000	
Most Runs Scored	938, 2000	
Fewest Runs Scored		
Most Runs Scored, Month		
Most Consecutive Games Scoring, Season		
Most Consecutive Games Scoring, One or More Seasons	122, June 13, 2001-April 25, 2002	
Most Consecutive Games, Shut Out		
Most Consecutive Innings, Shut Out		
Most Hits		
Fewest Hits	984, 1981	
Most Singles	1097, 1984	
Fewest Singles		
Most Doubles		
Fewest Doubles	160, 1981	

	3 TI : 2: Be Lut THE DIMILION - PROC -
ost Triples	GOLDEN EMASTY GENERAT THE DYNASTY 67 (2x), last, 1984 14, 2021
west Triples	14, 2021
ost Home Runs	
	82,1998
	43, 2019 vs. Los Angeles (AL)
	9 (2x), 1962 vs. Milwaukee/Atlanta and Los Angeles
at Astrodome	11, 1966 vs. Chicago Cubs
at Minute Maid Park	
	23, 2019 at Los Angeles
	45, 1981
	25, 1963
	Angeles, New York Mets, Philadelphia, Chicago Cubs, St. Louis, Cincinnati, Pittsburgh
	0 (several times), last, 1998 vs. Los Angeles, Atlanta and Colorado
	0 (several times), last, 2014 vs. Cleveland and Washington
	0 (several times), last, 2014 at Arizona, Washington, New York Mets and Seattle
ost Total Bases	2781, 2019
	1313, 1981
	900, 2000
west Sacrifice Hits	9,(2x, 2021-2022)
	61 (2x), 2017 and 2000
	39, 1963
	AP
TEAM OFFE	NSIVE RECORDS - GAME
ost Total Players Used Both Teams	53, Sept. 2, 1986 at Chicago Cubs (CHC 27, HOU 26) (NL Record)

Most At-Bats (9 innings).....

Most Hits (9 innings) Most Hits (extra innings).....

Most Singles Most Doubles... MINUTE MAID

.....51, (2x, last, Aug. 18, 2022 at CWS)

.25, July 2, 1976 at Cincinnati (Gm 1) (14 inn.)23, May 30, 1976 at Atlanta (Gm 2)

.....11, Sept. 8, 2019 vs. Seattle

TEAM	OFFENSI	VE BECO	DDC -	CAME
IEAM	OFFENSI	VE RECU	スレラー	GAME

O HOUSTON * ASTROS - COLDEN E

Most Triples	
Most Home Runs, Road (9 innings)	
Most Home Runs, Both Teams-Road (9 innings)	
	9, June 21, 2001 vs. Cincinnati (CIN 4HR, HOU 5HR) (11 inn.)
Most Home Runs, Both Teams-Road (extra innings)	8, Aug. 29, 2005 at Atlanta (HOU 5HR, ATL 3HR)
Most Grand Slams	2 (3x), April 12, 2019 at Seattle (Jose Altuve, Yuli Gurriel)
	June 8, 2014 at Minnesota (Chris Carter, Jon Singleton)
	July 30, 1969 at New York Mets (Gm 1) (Denis Menke, Jimmy Wynn) (ties NL record)
Most Grand Slams, Both Clubs	
Most Extra Base Hits	13 (2x), last, Sept. 8, 2019 vs. Seattle (11 doubles, two home runs)
Most Total Bases	
	21, (2x, Aug. 18, 2022 at CWS and Aug. 10, 2019 at Baltimore)
	14, April 29, 2000 at Milwaukee
Most Walks (extra innings)	
	26, May 4, 1975 (Game 2) at San Francisco (13 each) (NL record)
	25, Aug. 20, 1999 at Florida (16 inn.) (HOU 17BB, FLA 8BB)
	7, July 15, 1984 vs. Philadelphia (16 inn.) (ties MLB record)
	21, Aug. 20, 1999 at Florida
	4 (several times), last, July 7, 2007 vs. New York Mets
	4 (4x), last, June 13, 2021 at Minnesota
	5, April 19, 2000 at Los Angeles Dodgers (ties MLB record)
	6 (2x), last, June 9, 2018 at Texas (TEX 0HBP, HOU 6HBP)
•	6, Aug. 21, 2018 at Seattle
	25, July 11, 1970 vs. San Francisco (14 inn.)
	4, October 2, 1991 at San Francisco
wost Caugnt Stealing (extra innings)	4, Aug. 11, 2011 at Arizona

TEAM OFFENSIVE RECORDS - INNING

....... 13, May 31, 1975 at Philadelphia (8th inn.)

Most Runs	: Philadelphia (8th inn.)	
Most Hits	Philadelphia (8th inn.)	
Most Consecutive Hits	ati (7 singles, 1 double)	
Most Singles	at Cincinnati (12th inn.)	
Most Consecutive Singles8, June 2, 1966 a	at Cincinnati (12th inn.)	
Most Home Runs5, May 17, 2022 at Boston (2nd inn. Alvarez, Tucker,	Peña, Brantley, Gurriel)	
Most Consecutive Home Runs	n., Cabell, Garner, Cruz)	
June 14, 2000 at Colorado (8th inn., A	Alou, Hidalgo, Eusebio)	
July 19, 2003 at Cincinnati (1st inn., Berkn		
Aug. 31, 2004 at Cincinnati (5th inn., Berk		
May 2, 2008 vs. Milwaukee (6th inn.,	, Tejada, Berkman, Lee)	
June 20, 2018 vs. Tampa Bay (6th inn., Sprir	nger, Bregman, Altuve)	
July 19, 2019 vs. Texas (3rd inn., Altu		
Most Grand Slams 2, July 30, 1969 at New York Mets (9th inn., Menke, W Most Runs Batted In 12, May 31, 1975 at	Vynn) (ties MLB record)	
Most Sacrifice Hits 3 (3x), June 26, 2005 vs. Texas (7th inn.) April 29, 1975 at San Diego (7th inn.) and July 6, 1975 at Atlanta; (9th inn.) (ties MLB rec		
Most Hit by Pitch 3 (2x), Sept. 13, 1997 vs. Los Angeles (1st inn.) and August 13, 2008 vs. San Francisco (6th inn.) (tie		
Most Caught Stealing	Angeles (AL) (6th inn.)	

TEAM PITCHING RECORDS - SEASON

Most Pitchers Used	31, 2021
Fewest Pitchers Used	
Most Complete Games	
Fewest Complete Games	1 (2x), 2017 and 2003
Most Consecutive Complete Games	
Lowest Earned Run Average	
Highest Earned Run Average	5.41, 2000
Most Saves, Season	
Fewest Saves, Season	
Most Shutouts, Season	
Most Consecutive Shutouts	
Most Hits Allowed	
Fewest Hits Allowed	
Fewest Hits Allowed, Two Consecutive Gam	es2 (3x), last, Sept. 24-25, 1986 vs. San Francisco (2 hits, 0 hits)

HOUSTON

.....9, Sept. 25, 2006 at Philadelphia

TEAM PITCHING RECORDS - SEASON

○ HOUSTON * ASTROS

Most Pitchers Used (9 innings)......

	944, 200 331, 198
	wice), Aug. 15-17 (Gm 2), 1980 (over three games); July 6-12, 1997 (over four gms
	wice), Aug. 13-17 (Gm 2), 1980 (over three games); July 6-12, 1997 (over four gms
	864, 200
	293, 198
	44, 196
	71, 199
	18 (2x), 2001 vs. Cnicago Cubs and Cincinna
	21, 1987 vs. San Francisc
	119, 1962-
	1481, 1965-
	2159, 2000-
	4437, 1962-20
	9, 198
	9, 198
ewest Home Runs Allowed, Road	
	ries)
	ies)0 (several times), last, 1992 vs. Los Angeles Dodge
	17, May 11-29, 19
	176, May 10-30, 19
	679, 19
	94, 19
	0, 20
	99, 19
	1671, 20
	610, 198
	98, 20

TEAM PITCHING RECORDS - GAME

Wost riteriers osed (5 minings)	
Most Pitchers Used (extra innings)	
Most Pitchers Used in Game, Both Teams (9 innings)	16 (2x), Sept. 25, 2006 at Philadelphia (HOU 9, PHI 7)
	Sept. 28, 2002 at San Francisco (HOU 8, SF 8)
Most Pitchers Used in Game, Both Teams (extra innings)	
Most Hits Allowed	
Fewest Hits Allowed	
Most Runs Allowed	22, June 3, 1987 at Chicago Cubs
Most Earned Runs Allowed	22, June 3, 1987 at Chicago Cubs
Most Home Runs Allowed	
Most Grand Slams 2 (5x), May 7, 2019 vs. Kansas City (3rd innRya	n O'Hearn off Collin McHugh, 7th innWhit Merrifield off Framber Valdez)
	guel Montero off Brandon Backe, 6th innChris Young off Brandon Backe)
	nnHank Blalock off Tim Redding, 9th innMark Teixiera off Chad Harville)
	nBrian Dayett off Bob Knepper, 6th innKeith Moreland off Julio Solano)
	nGraig Nettles off Aurelio Lopez, 7th inning-Dion James off Julio Solano)
Most Walks (9 innings)14, July 11, 2021 vs. New Yo	ork - AL (Framber Valdez 6, Bryan Abreu 1, Blake Taylor 4, Ralph Garza Jr. 3)
Most Walks (extra innings)	
Most Sacrifice Flies Allowed	4 (2x), last, May 5, 1982 at Cincinnati
Most Strikeouts	24, June 12, 2019 vs. Milwaukee (14 inn.)
Most Hits Allowed in Shutout (9 innings)	
Most Hits Allowed in Shutout (extra innings)	11 (2x), last, June 16, 1972 vs. Philadelphia (11 inn.) (Wilson 5, Griffin 6)

TEAM PITCHING RECORDS - GAME

O HOUSTON *ASTROS - COLDEN E

Fewest Hits Allowed in Shutout (9 innings)	0 (11x), last, June 25, 2022 at NYY (Javier, Neris, Pressly)
Fewest Hits Allowed in Shutout (extra innings)	
Most Walks Allowed in Shutout (9 innings)	8, April 26, 1980 vs. New York Mets (Joe Niekro 6, Frank LaCorte 2)
Most Walks Allowed in Shutout (extra innings)	10, July 6, 1976 vs. New York Mets (J.R. Richard 10) (10 inn) (Ties NL Record)
Fewest Walks Allowed in Shutout (9 innings)	
Fewest Walks Allowed in Shutout (extra innings)	
Most Hit Batters	6, June 9, 2018 at Texas
Most Wild Pitches	6, April 10, 1979 vs. Los Angeles Dodgers

TEAM PITCHING RECORDS - INNING

Most Hits Allowed	16, Aug. 3, 1989 at Cincinnati (1st inn.) (Modern MLB record)
Most Runs Allowed	14, August 3, 1989 at Cincinnati (1st inn.)
Most Strikeouts 4 (several times), last,	McCullers Jr May 22, 2021 at Texas (1st inn. Lowe, Garcia, Gallo, Davis) (ties MLB record)
Most Hit Batters	3, Aug. 3, 1998 at Florida (8th inn., Nitkowski, consecutive) (ties MLB record)

INDIVIDUAL PINCH-HITTING RECORDS

Most Games, Season	
Highest Batting Average, Career	
Most At-Bats, Season	
Most At-Bats, Career	
Most Hits Season	20 (2y) Orlando Palmeiro, 2006 and Ken Roswell, 1976
Most Hits, Career	82, Denny Walling, 1977-92
Most Consecutive Pinch-Hits	6, Phil Garner, July 27-Aug. 21, 1985
Most Runs Batted In, Game	4 (several times), last, Brian Bogusevic, Aug. 16, 2011 vs. Chicago Cubs
Most Runs Batted In, Season	17, Orlando Merced, 2001
Most Runs Batted In, Career	63, Denny Walling, 1977-92
Most Home Runs, Season	5, Cliff Johnson, 1974
Most Home Runs, Career	9, Cliff Johnson, 1974-77 11 (4x), last, Jason Michaels, 2009
Most Walks, Career	34, Denny Walling, 1977-92

TEAM PINCH-HITTING RECORDS - SEASON

Highest Average	
Most At-Bats	
Most Hits	
Most Consecutive At-Bats, No Hit	35, May 10-June 24, 1980
Most Consecutive Plate App., No Hits	44, May 10-June 24, 1980
Most Runs Batted In	51, 1995
Most Home Runs	9, 1995
Most Walks	44, 1991

TEAM ROOKIE HITTING RECORDS

Most Games	157, Joe Morgan, 1965
Highest Batting Average	
Most At-Bats	
Most Runs Scored	
Most Hits, Game	6, Joe Morgan, July 8, 1965 at Milwaukee, (12 inn.) (Ties National League Record)
Most Hits	
Most Singles	160, Sonny Jackson, 1966
Most Doubles	43, Yuli Gurriel, 2017
Most Triples	12, Joe Morgan, 1965
Most Home Runs	
Home Run in First MLB At-Bat (rookies only)	(4x), Mark Saccomanno, Sept. 8, 2008 vs. PIT
	Charlton Jimerson, Sept. 4, 2006 at PHI
	Dave Matranga, June 27, 2003 vs. TEX
	Jose Sosa, July 30, 1975 vs. SD
Most Grand Slams	1 (several players), last, Yordan Alvarez, 2019
Most Extra-Base Hits	
Most Total Bases	
Most Runs Batted In	
Most Walks	Jose Sosa, July 30, 1975 vs. SD 1 (several players), last, Yordan Alvarez, 2019 62, Yuli Gurriel, 2017 257, Yuli Gurriel, 2017 82, Jeff Bagwell, 1991 97, Joe Morgan, 1965 135, Jeremy Peña, 2022
Most Strikeouts	
Mark Chalas Danna	40 Conny Jackson 1066

TEAM ROOKIE PITCHING RECORDS

Most Games	78 (2x), Ricky Stone, 2002, and Brad Lidge, 2003		
Most Starts			
Most Complete Games	9, Joaquin Andujar, 1976		
Lowest Earned Run Average	2.53, Ken Forsch, 1971 (min. 1IP/Team Game)		
Highest Win Pct., Left-hander			
Most Wins			
Most Wins, Left-hander			
Most Wins, Right-hander			
Most Losses			
Most Saves			
Most Shutouts			
Last Rookie Shutout	Brett Oberholtzer, Sept. 1, 2013 vs. Seattle		
Most Innings Pitched			
Most Hits Allowed			
Most Home Runs Allowed			
Most Walks Allowed			
Most Strikeouts, Game	23 (2x), Jeriome Robertson, 2003; Ezequiel Astacio, 2005 ———————————————————————————————————		
	Don Wilson, June 18, 1967 vs. Atlanta		
Most Strikeouts, Major League Debut			
Most Strikeouts, Season			

INDIVIDUAL DEFENSIVE RECORDS

	162 (3x), last, Craig Biggio and Jeff Bagwell, 199
	162, Jeff Bagwell, 199
	158, Miguel Tejada, 200
	160, Steve Finley, 1992, Jose Cruz, 1983-84, Lance Berkman, 200
	83, Octavio Dotel, 200
	1404, Jeff Bagwell, 19
Catcher	1135, Johnny Edwards, 196
First Base	1404, Jeff Bagwell, 19
Second Base	361, Craig Biggio, 199
Third Base	150, Bob Aspromonte, 196
Shortstop	275, Roger Metzger, 193
Outfield	
Pitcher	
	81, John Bateman, 196
	22, Richard Hidalgo, 200
	37, Wike Hampton, 19
	14, Jose Cruz, 1979 and Jesus Alou, 196
	1221, Johnny Edwards, 196
	1552, Jeff Bagwell, 199
	867, Joe Morgan, 196
	522, Doug Rader, 193
	76, Mike Hampton, 19
	141, Jeff Bagwell, 19
Catcher	
First Base	141, Jeff Bagwell, 199
Second Base	117, Craig Biggio, 19
Third Base	39, Doug Rader, 19
Shortstop	
	9, Shane Reynolds, 19

*ASTROS GOLDEN BIRDS	HEAVY IS THE HEAD DOWN THE WEIGHT
WERE USED TO	BUILT A LIEUWASTY COLDEN ERA
st Triple Plays, Season	2, Roger Metzger, 1971 and 1978
Catcher	
First Base	
Second Base	1 (8X), Iss, CHIS CATE, 2015 1 (6X), Isst, Jose Altuve, 2015 1 (6x), Isst, Jonathan Villar, 2015 2 (2x), Roger Metzger, 1971 and 1978 1, Mike Simms, 1991 no Astros pitcher has been involved in a triple play
Third Base	
Shortstop	
Outfield	1, Mike Simms, 1991
Pitcher	no Astros pitcher has been involved in a triple play
hest Fielding Percentage, Season (minimum	108 games)
Catcher	999, Brad Ausmus-2005
First Base	996, Lance Berkman, 2008, Yuli Gurriel (2019, 2022), Glenn Davis, 1988 and Lee May, 1972
Second Base	993, Jose Altuve, 2015
Third Base	983, Alex Bregman, 2022
Shortstop	
Outfield	
Outriciu	
Pitcher	

HE DYNASTY

NO HOUSTON * ASTROS

O HOUSTON * ASTRON

O HOUSTON * ASTROS

O HOUSTON * ASTROS

O HOUSTON * ASTROS

O HOUSTON * A

	NSIVE RECORDS
Highest Fielding Percentage, Season	
Lowest Fielding Percentage, Season	
Most Putouts, Season	4448, 1980
Fewest Putouts, Season	2970, 1981
Most Assists, Season	1880, 1975
Fewest Assists, Season	1206, 1981
Most Errors, Game	
Most Errors, Season	
Fewest Errors, Season	
Most Games, No Errors, Season	55, 2018 113, 2008 15, Aug - 6-22, 2021
Most Consecutive Games, No Errors, Season	
Most Consecutive Innings, No Errors, Season	148, June Aug. 5-23 (7th inn.), 2021 (over 17 games)
Most Total Chances, Season	
Fewest Total Chances, Season	4263, 1981
Most Double Plays, Game	
Most Double Plays, Season	I/3, I999
AA-+Trial- Divis C	2 (2x), 1971 and 1991
Most Passad Palls Camp	
Most Passed Palls Cassan	
Forest Passed Balls Coasan	4 (2v) 2001 2002 and 2004
Most Errorloss Total Changes Soason	4 (3x), 2001, 2003, and 2004
Fowert Errorless Total Changes Season	4176, 1981
rewest Lituiess total Charices, 3845011	41/0, 1901

ASTROS WIN-LOSS RECORDS		
Highest Winning Percentage, Season		
Lowest Winning Percentage, Season		
Most Wins, Month	23, Sept./Oct. 2004 (23-7), 1986 (23-9), 1985 (23-12)	
Most Wins, Season		
Fewest Wins, Month	2, April 1995 (2-3)	
Fewest Wins, Full Month		
Fewest Wins, Season	51, 2013 (51-111)	
Fewest Wins, Season-Home		
Fewest Wins, Season-Road		
	6, April 6-12, 1987	
Most Games without Three Consecutive Wins, Start of Season	99, April 4-July 24, 2000	
Most Losses, Month	24 (2x), July 1962 (5-24), July 2012 (3-24)	
Most Losses, Season	111, 2013 (51-111)	
	5, April 1980 (13-5)	
Fewest Losses, Season-Home		
Most Consecutive Losses, Season		
	11, July 23-August 17, 1966	
Most Consecutive Losses, Road	14 (2x), Sept. 1, 1996-April 9, 1997 and Sept. 29, 1968-April 30, 1969	

Most Night Games, Season.....

FRONT OFFICE

PLAYER DEVELOPMENT

OPPONENTS

	THE STREET THE STREET ACTROS
Most Night Games Won, Season	78, 2019 (78-41)
	38, 1962 (38-63)
Most Night Games Lost, Season	
Most Extra-Inning Games, Season	
	8, 2005 (4-4) and 2008 (5-3)
	3 (6x), last, July 31-August 2, 2001 (2-1)
	4, May 2, July 31-August 2, 2001 vs. New York (3-1) (Ties MLB Record)
	tra-inning postseason games vs. Philadelphia in the 1980 NLCS, October 8-12)
	16, 1992 (16-5)
Fewest Extra-Inning Games Won, Season	
Most Extra-Inning Games Lost, Season	16, 1965 (6-16)
Fewest Shutout Games, Season	
	19 (3x), 1979 (19-15), 1981 (19-9), and 1986 (19-6)
	2, 2000 (2-3)
	23, 1963 (16-23)
	3 (3x), 2000 (2-3), 2001 (6-3), 2004 (13-3)
Most One-Run Games, Season	75, 1971 (32-43) (MLB Record)
	7 (2x), April 23-30, 1971 (2-5) and May 12-19, 1984 (2-5)
	13, 1994 (13-17)
Most One-Run Games Lost, Season	43, 1971 (32-43) (NL Record)
Fewest One-Run Games Lost, Season	
Most 1-0 Games, Season	
Fewest 1-0 Games, Season	0 (4x), 1970, 1999, 2008
	9, 1976 (9-2)
	99 (0-0), 2000 (0-1), 2003 (0-1), 2008 (0-0), 2010 (0-2), 2013 (0-1), 2014 (0-2), 2015 (0-2), 2019 (0-1)
	6 (twice), 1964 (4-6) and 1969 (0-6)
Longest 1-0 Game Won, Innings	24, April 15, 1968 vs. New York Mets, (MLB Record-Longest 1-0 night game)
Longest 1-0 Game Lost, Innings	
Largest Margin of Victory	
Home	
Road	21, Aug. 10 at BAL (W, 23-2)
Largest Margin of Victory, Shutout Game	15, April 26, 1998 at Montreal (W, 15-0)
Largest Margin of Defeat	
Home	
	uis (Trailed 11-0 after 3rd inn., W 15-12) (Ties NL Record for largest comeback)
Largest Comeback to Win, Road	
	Aug. 13, 1991 at San Diego (Trailed 9-2 after 4th inn., W 12-9)
A STATE OF THE STA	7 14 22 2000 1141 1 (1 10 2 10 10 10 10 1

......7, May 22, 2000 at Milwaukee (Led 9-2, L 9-10 in 10 inn.)

HE DYNASTY

HE DYNASTY

HOUSTON ** ASTROS

HOUSTON ** ASTROS

CHAMPS

Largest Ninth-Inning Lead Lost to Lose

Single-Season Games			
162G	eorge Springe	r2016	
162	Carlos Lee	2007	
162	Jeff Bagwell	1999	
162	Jeff Bagwell	1997	
162	Craig Biggio	1997	
162	Jeff Bagwell	1996	
162	Craig Biggio	1996	
162	Jeff Bagwell	1992	
162	Craig Biggio	1992	
162	Steve Finley	1992	
162	Bill Doran	1987	
162	Enos Cabell	1978	

Single-Season Triples			
	1419	973	
	1319	993	
	1319	992	
	1319	984	
	12Michael Bourn20	009	
	12Craig Reynolds19		
	1219	965	
	11Evan Gattis20	015	
	11Bill Doran19	984	
	11Craig Reynolds19		
	11Omar Moreno19	983	
	11Roger Metzger19	971	
	1119	971	
	1119	967	

Single-Season Stolen Base	es
65Gerald Young	1988
64Eric Yelding	1990
61Michael Bourn	2009
61Cesar Cedeno	1977
58Cesar Cedeno	1976
57Cesar Cedeno	1974
56Jose Altuve	2014
56Cesar Cedeno	1973
55Cesar Cedeno	1972
53Billy Hatcher	1987
ĺ	

Sina	le-Sea	ason	At-I	Bats

660	Jose Altuve	2014
660	Enos Cabell	1978
646	Craig Biggio	1998
644	George Springer	2016
640	Jose Altuve	2016
641	Roger Metzger	1972
639	Craig Biggio	1999
638	Jose Altuve	2015
635	Miguel Tejada	2009
633	Craig Biggio	2004

Singl	le-Season	Home	Runs
-------	-----------	------	------

47	Jeff Bagwell	2000
45	Lance Berkman	2006
44	Richard Hidalgo	2000
43	Jeff Bagwell	1997
42	Lance Berkman	2002
42	Jeff Bagwell	1999
41	Alex Bregman	2019
39	George Springer	2019
39	Jeff Bagwell	2003
39	Jeff Bagwell	2001
39	Jeff Bagwell	1994

Sinal	e-S	eason	Walks
Jiligi	6-2	cason	waiks

149	Jeff Bagwell	1999
148	Jimmy Wynn	1969
135	Jeff Bagwell	1996
127	Lance Berkman	2004
127	Jeff Bagwell	1997
119	Alex Bregman	2019
110	Joe Morgan	1969
109	Jeff Bagwell	1998
107	Lance Berkman	2003
107	Lance Berkman	2002

Jiligie	Season Rans Sc	oreu
152	Jeff Bagwell	2000
146	Craig Biggio	1997
143	Jeff Bagwell	1999
126	Jeff Bagwell	2001
124	Jeff Bagwell	1998
123	Craig Biggio	1999
123	Craig Biggio	1998
123	Craig Biggio	1995
122	Alex Bregman	2019
118	Craig Biggio	2001

Single-Season Runs Batted In

136	Lance Berkman	2006
135	Jeff Bagwell	1997
132	Jeff Bagwell	2000
130	Jeff Bagwell	2001
128	Lance Berkman	2002
126	Lance Berkman	2001
126	Jeff Bagwell	1999
124	Moises Alou	1998
122	Richard Hidalgo	2000
120	Jeff Bagwell	1996

Single-Season Strikeouts		
212	Chris Carter	2013
182	Chris Carter	2014
178	George Springer	2016
154	Colby Rasmus	2015
151	Chris Carter	2015
151	Jason Castro	2014
145	Lee May	1972
145	Yordan Alvarez	2021
142	Jimmy Wynn	1969
140	Michael Bourn	2009

Single-Season Hits

Jiligie	- Jeason into	
225	Jose Altuve	2014
216	Jose Altuve	2016
210	Craig Biggio	1998
204	Jose Altuve	2017
200	Jose Altuve	2015
199	Miguel Tejada	2009
198	Derek Bell	1998
195	Enos Cabell	1978
191	Lance Berkman	2001
191	Craig Biggio	1997

Single-Season Extra-Base Hits

94	Lance Berkman	2001
89	Richard Hidalgo	2000
86	Jeff Bagwell	2001
85	Jeff Bagwell	2000
85	Jeff Bagwell	1997
83	Alex Bregman	2018
81	Jeff Bagwell	1996
80	Alex Bregman	2019
79	Lance Berkman	2008
79	Lance Berkman	2002
77	Jeff Bagwell	1999

Single-Se	ason On-Base	Percentage
.454	Jeff Bagwell	1999
.451	Jeff Bagwell	1994
.451	Jeff Bagwell	1996
.450	Lance Berkman	2004
.436	Jimmy Wynn	1969
.430	Lance Berkman	2001
.425	Jeff Bagwell	1997
.424	Jeff Bagwell	2000
.424	Jeff Bagwell	1998
.423	Alex Bregman.	2019

Single-Season Doubles

56	Craig Biggio	1999
55	Lance Berkman	2001
51	Craig Biggio	1998
51	Alex Bregman	2018
48	Jeff Bagwell	1996
47	Jose Altuve	2014
47	Craig Biggio	2004
46	Miguel Tejada	2009
46	Lance Berkman	2008
44	Craig Biggio	2003
44	Craig Biggio	1994
44	Rusty Staub	1967
	A STATE OF THE PARTY OF THE PAR	

Jiligie	- Season Datting A	werage
.368	Jeff Bagwell	1994
.355	Moises Alou	2000
.346	Jose Altuve	2017
.341	Jose Altuve	2014
.338	Jose Altuve	2016
.334	Derek Bell	1995
	Rusty Staub	
.331	Moises Alou	2001
.331	Lance Berkman	2001
.325	Carl Everett	1999
.325	Craig Biggio	1998

Single	-season siugging Per	centage
.750	Jeff Bagwell	1994
.636	Richard Hidalgo	2000
.623	Moises Alou	2000
.621	Lance Berkman	2006
.620	Lance Berkman	2001
.615	Jeff Bagwell	2000
.613	Yordan Alvarez	2022
.592	Alex Bregman	2019
.592	Jeff Bagwell	1997
.591	George Springer	2019

Note: Based on 3.1 plate appearances times number of games played by team.

HISTORY AND RECORDS

ASTROS ALL-TIME TOP 10 BATTING CHARTS: CAREER

Caree	r Games	NAST
2850	Craig Biggio	1988-2007
2150	Jeff Bagwell	1991-2005
1870	Jose Čruz	1975-87
1592	Lance Berkman.	1999-2010
1578	Jose Altuve	2011-2022
1516	Terry Puhl	1977-90
1512	Cesar Cedeno	1970-81
1426	Jimmy Wynn	1963-73
1381	Bob Watson	1966-79
1259	Rrad Ausmus	1997-2008

Care	er Triples	
80	Jose Cruz	1975-87
63	Joe Morgan	1963-80
62	Roger Metzger	1971-78
56	Terry Puhl	1977-90
55	Craig Biggio	1988-2007
55	Craig Reynolds	1979-89
55	Cesar Cedeno	1970-81
45	Enos Cabell	1975-85
41	Steve Finley	1991-94
2 =		

35...... Bill Doran 1982-90

Care	er Stolen Bases	
487	Cesar Cedeno	1970-81
414	Craig Biggio	1988-2007
	Jose Cruz	
279	Jose Altuve	2011-22
219	Joe Morgan	1963-80
217	Terry Puhl	1977-90
202	Jeff Bagwell	1991-2005
193	Michael Bourn	2008-11
191	Enos Cabell	197585
191	Bill Doran	1982-90

Career At-Bats

⊕ HOUSTON * ASTROS ■ GOLDEN

10876 Craig Biggio 1988-2007
7797 Jeff Bagwell 1991-2005
66291975-87
63052011-22
5732 Cesar Cedeno 1970-81
5560Lance Berkman 1999-2010
5063 Jimmy Wynn 1963-73
4883 Bob Watson1966-79
48371977-90
42641982-90

Career Home Runs

	monie mans	
449	Jeff Bagwell	. 1991-2005
326	Lance Berkman	. 1999-2010
291	Craig Biggio	. 1988-2007
223	Jimmy Wynn	1963-73
192	Jose Altuve	2011-22
1740	George Springer	2014-20
166	Glenn Davis	1984-90
163	Cesar Cedeno	1970-81
140	Alex Bregman	2016-22
139	Bob Watson	1966-79

Career	Walks
career	vvaiks

Careei	waiks	
1401	Jeff Bagwell	1991-2005
1160	Craig Biggio	1988-2007
1040	Lance Berkman.	1999-2010
847	Jimmy Wynn	1963-73
730	Jose Cruz	1975-87
678	Joe Morgan	1963-80
585	Bill Doran	1982-90
534	Cesar Cedeno	1970-81
509	Jose Altuve	2011-22
508	Bob Watson	1966-79

Career Runs Scored

1844	Craig Biggio	1988-2007
1517	Jeff Bagwell	1991-2005
1008	Lance Berkman.	1999-2010
986	Jose Altuve	2011-22
890	Cesar Cedeno	1970-81
871	Jose Cruz	1975-87
829	Jimmy Wynn	1963-73
676	Terry Puhl	1977-90
640	Bob Watson	1966-79
611	Bill Doran	1982-90

Career Runs Batted In

1529	Jeff Bagwell	1991-2005
1175	Craig Biggio	1988-2007
1090	Lance Berkman	1999-2010
942	Jose Cruz	1975-87
782	Bob Watson	1966-79
778	Cesar Cedeno	1970-81
719	Jimmy Wynn	1963-73
696	Jose Altuve	2011-22
600	Doug Rader	1967-75
546	Ken Čaminiti	1987-2000

Career Strikeouts

Caree	Juneouts	
1753	Craig Biggio	1988-2007
1558	Jeff Bagwell	1991-2005
1121	Lance Berkman	1999-2010
1088	Jimmy Wynn	1963-73
848	Doug Rader	1967-75
841	Jose Cruz	1975-87
840	Jose Altuve	2011-22
785	. George Springer	2014-20
735	Cesar Cedeno	1970-81
715	Jason Castro	2010-22

Career Hits

Careering
3060Craig Biggio1988-2007
2314 Jeff Bagwell 1991-2005
19371975-87
19352011-22
1659 Cesar Cedeno 1970-81
1648Lance Berkman 1999-2010
1448 Bob Watson1966-79
1357 Terry Puhl 1977-90
1291 Jimmy Wynn 1963-73
11391982-90

Career Extra-Base Hit

Career	Extia-Dase II	163
1014	Craig Biggio	1988-2007
969	Jeff Bagwell	1991-2005
727	Lance Berkman	1999-2010
600	Jose Altuve	2011-22
561	.Cesar Cedeno	1970-81
553	Jose Cruz	1975-87
483	Jimmy Wynn	1963-73
410	Bob Watson	1966-79
359	Alex Bregman	2016-22
355	Doug Rader	1967-75

Career On-Base Percentage

Career Oil-Dase reiteillage
.410 Lance Berkman 1999-2010
.408Jeff Bagwell 1991-2005
.375Alex Bregman 2016-22
.3741963-80
.364 Bob Watson 1966-79
.363Craig Biggio 1988-2007
.3622011-22
.362 Jimmy Wynn 1963-73
.361 George Springer 2014-20
.3591975-87

Career Doubles

668	Craig Biggio	1988-2007
488	Jeff Bagwell	1991-2005
379	Jose Altuve	2011-22
375	Lance Berkman	1999-2010
343	Cesar Cedeno	1970-81
335	Jose Cruz	1975-87
241	Bob Watson	1966-79
228	Jimmy Wynn	1963-73
226	Terry Puhl	1977-90
207	Alex Bregman	2016-22

Career Batting Average

.307	Jose Altuve	2011-22
.297	Jeff Bagwell	1991-2005
.297	Bob Watson	1966-79
.296	Lance Berkman	1999-2010
.292	Jose Cruz	1975-87
.289	Cesar Cedeno	1970-81
.286	Carlos Lee	2007-12
.284	Yuli Gurriel	2016-22
	Craig Biggio	
.281	Enos Cabell	1975-85

Career Slugging Percentage

.549	Lance Berkman	.1999-2010
.540	Jeff Bagwell	.1991-2005
.501	Richard Hidalgo	.1997-2004
.497	Alex Bregman	2016-22
.491	George Springer	2014-20
.483	Glenn Davis	1984-90
.481	Carlos Correa	2015-21
.479	Carlos Lee	2007-12
.468	Jose Altuve	2011-22
.454	Cesar Cedeno	1970-81

TRANSPORT OF THE PARTY OF THE P	CULUEN
le-Season Appearances	Single-Season

Single-Season Appearances		
83	Octavio Dotel	2002
82	*Juan Agosto	1990
81	Chad Qualls	2006
81	Joe Boever	1992
80	Brad Lidge	2004
80	Doug Jones	1992
79	Brandon Lyon	2010
79	Chad Qualls	2007
78	Brad Lidge	2006
78	Billy Wagner	2003
78	Brád Lidge	2003
78	Ricky Stone	2002

Defeats

	111
20Turk Farrell	1962
18Doug Drabek	1993
18 Bob Bruce	1965
17Lucas Harrell	2013
17*Bob Knepper	1987
17*Denny Lemaster	1969
17Ken Johnson	1963
16 Accomplished 10 times	
· ·	

Single-Season Earned Runs

ASTROS FRONT OFFICE

J	Deason Lainea	
145	Jose Lima	2000
123	Chris Holt	2000
116	*Jerry Reuss	1973
116	Larry Dierker	1970
112	Brandon Backe	2008
110	Woody Williams	2007
107	Brett Myers	2011
104	*Bob Knepper	1987
103	Scott Elarton	2000
103	Larry Dierker	1975
103	Dave Giusti	1967

Single-Season Games Started

Jiligic	Scason Games	Juited
40	*Jerry Reuss	1973
39	J.R. Richard	1976
38	*Bob Knepper	1986
38	Joe Niekro	1984
38	Joe Niekro	1983
38	Joe Niekro	1979
38	J.R. Richard	1979
37	Mike Scott	1986
37	*Bob Knepper	1985
37	Larry Dierker	1969
37	*Denny Lemaster	1969

Single-Season Walks

151	J.R. Richard	1976
141	J.R. Richard	1978
138	J.R. Richard	1975
117	*Jerry Reuss	1973
109	Nolan Ryan	1982
107	Joe Niekro	1979
104	J.R. Richard	1977
101	Mike Hampton	1999
101	Joe Niekro	1983
101	Nolan Ryan	1983
	•	

Single	Single-Season Home Kuns		
	Jose Lima		
36	Justin Verlander	2019	
36	Brandon Backe	2008	
35	Woody Williams	2007	
34	Jose Lima	1998	
32	Mike Fiers	2017	
31	Brett Myers	2011	
31	Wade Miller	2001	
31	Larry Dierker	1970	
30	Jose Lima	1999	
30	Zack Greinke	2021	

Single-Season Complete Games		
20Larry Dierker	1969	
19J.R. Richard	1979	
18Don Wilson	1971	
17 Larry Dierker	1970	
16Joe Niekro	1982	
16J.R. Richard	1978	
16*Mike Cuellar	1967	
14J.R. Richard	1976	
14 Larry Dierker	1975	
13J.R. Richard	1977	
13Don Wilson	1972	
13Don Wilson	1969	

Jiligie-Jeason Jilikeouts		
326	Gerrit Cole	2019
313	J.R. Richard	1979
306	Mike Scott	1986
303	J.R. Richard	1978
300	Justin Verlander	2019
290	Justin Verlander	2018
276	Gerrit Cole	2018
270	Nolan Ryan	1987
245	Nolan Ryan	1982
235	Don Wilson	1969

Single-Season Shutouts

6	*Dave A. Roberts	1973
5	Mike Scott	1988
5	Mike Scott	1986
5	*Bob Knepper	1986
5	Joe Niekro	1982
5	*Bob Knepper	1981
5	Joe Niekro	1979
5	Larry Dierker	1972
	. Accomplished 11 time	

Single-Season Innings Pitched

Jiligic	ocason minings	
305.1	Larry Dierker	1969
292.1	J.R. Richard	1979
291.0	J.R. Richard	1976
279.1	*Jerry Reuss	1973
275.1	Mike Scott	1986
275.1	J.R. Richard	1978
270.0	Joe Niekro	1982
269.2	Larry Dierker	1970
268.0	Don Wilson	1971
267.0	J.R. Richard	1977

Single-Season Hits Allowed

271	*Jerry Reuss	1973
268	Joe Niekro	1980
264	*Dave A. Roberts.	1973
263	Larry Dierker	1970
257	Shane Reynolds	1998
256	Jose Lima	1999
253	*Bob Knepper	1985
251	Jose Lima	2000
250	Shane Reynolds	1999
247		2000

Single-Season Saves		
44	Jose Valverde	2008
44	*Billy Wagner	2003
42	Brad Lidge	2005
39	*Billy Wagner	2001
39	*Billy Wagner	1999
38	Roberto Osuna	2019
36	Doug Jones	1992
35	*Billy Wagner	2002
34	Ken Giles	2017
33	Ryan Pressly	2022
33	Dave Smith	1986
Single-Season FRA		

Single-Season Victories

22	*Mike Hampton	1999
21	Justin Verlander	2019
21	Jose Lima	1999
21	Joe Niekro	1979
20	Gerrit Cole	2019
20	*Dallas Keuchel	2015
20	Roy Oswalt	2005
20	Roy Oswalt	2004
20	Mike Scott	1989
20	Joe Niekro	1980
20	J.R. Richard	1976
20	Larry Dierker	1969

Single-Season Runs Allowed

152	Jose Lima	2000
131	Chris Holt	2000
124	Larry Dierker	1970
123	*Jerry Reuss	1973
119	*Bob Knepper	1985
119	Joe Niekro	1980
119	Don Wilson	1969
118	*Bob Knepper	1987
117	Scott Elarton	2000
116	Brett Myers	2011

Single-Season ERA		
1.69Nolan Ryan		
1.75 Justin Verlander	2022	
1.87 Roger Clemens	2005	
2.18*Bob Knepper	1981	
2.21 Danny Darwin	1990	
2.22*Mike Cuellar	1966	
2.22Mike Scott	1986	
2.33 Larry Dierker	1969	
2.39*Andy Pettitte	2005	
2.45Don Wilson	1971	

Note: ERA based on one inning pitched times number of games played by club. * - denotes left-handed pitcher

ASTROS ALL-TIME TOP 10 PITCHING CHARTS: CAREER

151:1	: MULL THE DY	
Career Appearances		
563	Dave Smith	1980-90
464	*Billy Wagner	1995-2003
421	Ken Forsch	1970-80
397	Joe Niekro	1975-85
380	Chad Qualls	2004-15
378	Brad Lidge	2002-07
353	*Joe Sambito	1976-84
345	Larry Dierker	1964-76
309	Will Harris	2015-19

Career Appearances	Career Defeats	
563 Dave Smith 1980-90	117 1964-76	
464*Billy Wagner 1995-2003	1161975-85	
421 Ken Forsch1970-80	100 *Bob Knepper 1981-89	
3971975-85	94 Nolan Ryan 1980-88	
380 Chad Qualls 2004-15	92 Don Wilson 1966-74	
3782002-07	86Shane Reynolds 1992-2002	
353*Joe Sambito 1976-84	84 *Wandy Rodriguez 2005-12	
345 Larry Dierker 1964-76	82 Roy Oswalt 2001-10	
309 Will Harris 2015-19	81 1970-80	
303 Roy Oswalt 2001-10	81 1983-91	

Care	er Earned Runs	
837	Larry Dierker	1964-76
811	Joe Niekro	1975-85
712	Shane Reynolds	1992-2002
706	*Bob Knepper	1981-89
696	Roy Oswalt	2001-10
645	Nolan Ryan	1980-88
625	Mike Scott	1983-91
611	Don Wilson	1966-74
587	.*Wandy Rodrigue	z 2005-12
562	J.R. Richard	1971-81

Career Games Started

® HOUSTON ★ASTROS ◀ GOLDEN

320	Larry Dierker	1964-76
301	Joe Niekro	1975-85
291	Roy Oswalt	2001-10
282	Nolan Ryan	1980-88
267	*Bob Knepper	1981-89
259	Mike Scott	1983-91
248	Shane Reynolds	1992-02
245	Don Wilson	1966-74
221	J.R. Richard	1971-81
218	. *Wandy Rodriguez	2 2005-12

_					-
Ca	re	er	W	al	ks

carcer	Waiks	
818	Joe Niekro	1975-85
796	Nolan Ryan	1980-88
770	J.R. Richard	1971-81
695	.Larry Dierker	1964-76
640	Don Wilson	1966-74
562	Darryl Kile	1991-97
521	*Bob Knepper	1981-89
505	Mike Scott	1983-91
454*W	andy Rodriguez.	2005-12
446	Roy Oswalt	2001-10

Career Hollie Rulls
1771964-76
171 Shane Reynolds 1992-2002
167Roy Oswalt2001-10
148 *Bob Knepper 1981-89
147 *Wandy Rodriguez 2005-12
144 Mike Scott 1983-91
139 Joe Niekro 1975-85
1331997-00
119 Don Wilson1966-74
115 *Dallas Keuchel 2012-18

Career	Complete de	aiiies
106	Larry Dierker	1964-76
82	Joe Niekro	1975-85
78	Don Wilson	1966-74
76	J.R. Richard	1971-81
42	Mike Scott	1983-91
41	*Bob Knepper	1981-89
41	Turk Farrell	1962-67
38	Nolan Ryan	1980-88
38	*Mike Cuellar	1965-68
36	Ken Forsch	1970-80

Career Strikeouts

1866	Nolan Ryan	1980-88
1593	Roy Oswalt	2001-10
1493	J.R. Richard	1971-81
1487	Larry Dierker	1964-76
1318	Mike Scott	1983-91
1309	Shane Reynolds	1992-2002
1283	Don Wilson	1966-74
1178	Joe Niekro	1975-85
1093	*Wandy Rodriguez	2005-12
973	Darryl Kile	1991-97

Career Shutouts

Cuic	CI Dilatouts	
25	Larry Dierker	1964-76
21	Mike Scott	1983-91
21	Joe Niekro	1975-85
20	Don Wilson	1966-74
19	J.R. Richard	1971-81
18	*Bob Knepper	1981-89
13	Nolan Ryan	1980-88
11	*Dave A. Roberts.	1972-75
9	Tom Griffin	1969-76
9	Ken Forsch	1970-80

Career Innings Pitched

2294.1	Larry Dierker	1964-76
2270.0	Joe Niekro	1975-85
1932.1	Roy Oswalt	2001-10
1854.2	Nolan Ryan	1980-88
1748.1	Don Wilson	1966-74
1738.0	*Bob Knepper	1981-89
1704.0	Mike Scott	1983-91
1622.1	Shane Reynolds	1992-2002
1606.0	J.R. Richard	1971-81
1493.2	Ken Forsch	1970-80

Caree	r nits Allowed	
2090	Larry Dierker	1964-76
2052	Joe Niekro	1975-85
1865	Roy Oswalt	2001-10
1748	*Bob Knepper	1981-89
1738	.Shane Reynolds	. 1992-2002
1479	Don Wilson	1966-74
1444	Mike Scott	1983-91
1441	Nolan Ryan	1980-88
1439	Ken Forsch	1970-80
1295*	Wandy Rodriguez	2005-12

Care	ei Javes	
225	*Billy Wagner	1995-2003
199	Dave Smith	1980-90
123	Brad Lidge	2002-07
76	Ryan Pressly	2018-22
76	Fred Gladding	1968-73
72	*Joe Sambito	1976-84
69	Jose Valverde	2008-09
62	Doug Jones	1992-93
61	Ken Giles	2016-18
50	Roberto Osuna	2018-19

Career Victories

144	Joe Niekro	1975-85
143	Roy Oswalt	2001-10
137	Larry Dierker	1964-76
110	Mike Scott	1983-91
107	J.R. Richard	1971-81
106	Nolan Ryan	1980-88
104	Don Wilson	1966-74
103	Shane Reynolds	1992-2003
93	*Bob Knepper	1981-89
80	. *Wandy Rodriguez	2005-12

Care	er nulls Alloweu	
934	Joe Niekro	1975-85
927	Larry Dierker	1964-76
812	*Bob Knepper	1981-89
785	Shane Reynolds.	1992-2002
747	Roy Oswalt	2001-10
739	Nolan Ryan	1980-88
698	Don Wilson	1966-74
694	Mike Scott	1983-91
664	*Wandy Rodriguez	z 2005-12
625	J.R. Richard	1971-81

Career ERA

	Career Litt		
	3.13	Nolan Ryan	1980-88
	3.15	Don Wilson	1966-74
1	3.15	J.R. Richard	1971-80
	3.22	Joe Niekro	1975-85
	3.24	Roy Oswalt	2001-10
	3.28	Larry Dierker	1964-76
	3.30	Mike Scott	1983-91
	3.66	*Bob Knepper	1981-89
	3.95	Shane Reynolds	.1992-2002
ı	The Character, and the		

GOLDE

*ASTROS

	PITCHING LEADERS YEAR-BY-YEAR										
K j	YEAR	THE DYNAS	WI	NS	LOS	SES	IP	THE REAL PROPERTY THE	ERA^		
	1962	Bruce/Farrell	10	Farrell	20*	Farrell	241.2	Farrell	3.01		
	1963	Farrell	14	Johnson	17	Johnson	224.0	Johnson	2.65		
	1964	Bruce	15	Johnson	16	Johnson	218.0	Bruce	2.76		
	1965	Farrell	11	Bruce	18	Bruce	229.2	Farrell	3.50		
	1966	Giusti	15	Giusti	14	Cuellar	227.1	Cuellar	2.22		
	1967	Cuellar	16	Giusti	15	Cuellar	246.1	Wilson	2.79		
	1968	Wilson	13	Wilson	16	Giusti	251.0	Cuellar	2.74		
	1969	Dierker	20	Lemaster	17	Dierker	305.1*	Dierker	2.33		
	1970	Dierker	16	Griffin	13	Dierker Wilson	269.2 268.0	Dierker Wilson	3.87 2.45		
	1971	Wilson	16	Billingham	16 13	Wilson	228.1	Wilson	2.45		
	1972 1973	Dierker/Wilson Roberts	15 17	Reuss Wilson	16	Reuss	279.1	Roberts	2.85		
	1973	Griffin	14	Wilson	13	Dierker	223.2	Dierker	2.90		
	1974	Dierker	14	Dierker	16	Dierker	232.0	Dierker	4.00		
	1975	Richard	20	Richard	15	Richard	291.0	Richard	2.75		
	1977	Richard	18	Lemongello	14	Richard	267.0	Richard	2.97		
	1978	Richard		Lemongello/Niekro	14	Richard	275.1	Richard	3.11		
	1979	Niekro	21	Richard	13	Richard	292.1	Richard	2.71		
	1980	Niekro	20	Forsch	13	Niekro	256.0	Forsch	3.20		
	1981	Ryan/Sutton	11	Niekro/Sutton	9	Niekro	166.0	Ryan	1.69*		
	1982	Niekro	17	Knepper	15	Niekro	270.0	Niekro	2.47		
	1983	Niekro	15	Niekro	14	Niekro	263.2	Ryan	2.98		
	1984	Niekro	16	Niekro	12	Niekro	248.1	Niekro	3.04		
	1985	Scott	18	Knepper	13	Knepper	241.0	Scott	3.29		
	1986	Scott	18	Knepper	12	Scott	275.1	Scott	2.22		
	1987	Scott	16	Knepper	17	Scott	247.2	Ryan	2.76		
	1988	Knepper/Scott	14	Deshaies	14	Ryan	220.0	Scott	2.92		
	1989	Scott	20	Clancy	14	Scott	229.0	Deshaies	2.91		
	1990	Darwin/Portugal	11	Gullickson	14	Deshaies		Darwin	2.21		
	1991	Harnisch	12	Deshaies, Portugal	12	Harnisch	216.2	Harnisch	2.70		
	1992	D. Jones	11	Harnisch/Kile	10	Harnisch	206.2	Harnisch	3.70		
	1993	Portugal	18	Drabek	18	Drabek		Portugal	2.77		
	1994	Drabek	12	Swindell	9	Drabek	164.2	Drabek	2.84		
	1995	Drabek	10	Kile	12	Reynolds	189.1	Hampton	3.35		
		Reynolds	10								
		Swindell	10			D	220.0	D I.I.	2.65		
	1996	Reynolds	16	Kile	11 12	Reynolds	239.0	Reynolds	3.65		
	1997	Kile	19	Holt		Kile	255.2 233.1	Kile Hampton	2.57		
	1998	Reynolds	19	Bergman	9 14	Lima/Reynolds Lima	246.1	Hampton	3.36 2.90		
	1999 2000	Hampton Elarton	22* 17	,	16	Holt	207.0	Elarton	4.81		
	2000	Miller	16	Holt/Lima Reynolds	11	Miller	212.0	Miller	3.40		
	2001	Oswalt	19	Mlicki	10		233.0	Oswalt	3.01		
	2002	Robertson	15	Redding	14	Miller	187.1	Redding	3.68		
	2003	Oswalt	20	Oswalt	10	Oswalt	237.0	Clemens	2.98		
	2005	Oswalt	20	Oswalt	12	Oswalt		Clemens	1.87		
	2006	Oswalt	15	Pettitte	13	Oswalt		Oswalt	2.98		
	2007	Oswalt	14	Williams	15	Oswalt		Oswalt	3.18		
	2008	Oswalt	17	Backe	14	Oswalt	208.2	Oswalt	3.54		
	2009	Rodriguez	141	Moehler/Rodriguez	12	Rodriguez	205.2	Rodriguez	3.02		
	2010	Myers		Oswalt/Rodriguez	12	Myers	223.2	Myers	3.14		
	2011	Rodriguez	11	Нарр	15	Myers	216.0	Rodriguez	3.49		
	2012	Harrell	11	Norris	13	Harrell	193.2	Harrell	3.76		
	2013	Lyles	7	Harrell	17	Harrell/ Keuchel	153.2	N/A			
	2014	Keuchel	12	Oberholtzer	13	Keuchel	200.0	Keuchel	2.93		
	2015	Keuchel	20	Keuchel	8	Keuchel		Keuchel			
	2016	McHugh	13	Fister	13	McHugh		McHugh			
	2017	Keuchel/Morton	14	Fiers	10	Fiers	153.1	N/A			
	2018	Verlander	16	Keuchel	11	Verlander		Verlander	2.52		
	2019	Verlander	21	Valdez	7	Verlander		Cole			
	2020	Javier/Valdez		Multiple Players	3	Valdez		Valdez			
	2021	McCullers Jr.	13	Garcia		Greinke		McCullers Jr.			
	2022	Verlander		Javier			201.1	Verlander	1.75		
			*-	المسجوعين جاريات مجفوعينا	۸	valifying players or	L.				

ROS GOLDEN E

HE DYNASTY GOLDEN

700	HEAD TOU	THEW	EIGHT	TEAM	BAT	TING	DEMEN.	-BY	-YEAR	ASTROS	G	LDEN E	allillin	ASTROS FRONT OFFICE
'ear	AVG.	AB	R	Н	2B	3B	HR	RBI	S-SF	BB-I	so	SB-CS	E	
962	.248	5558	592	1370	170	47	105	549	75-34	493-37	805	42-30	173	
963	.220	5384	464	1184	170	39	62	420	86-27	456-39	938	39-30	162	
964	.229	5303	495	1214	162	41	70	452	87-39	381-44	872	40-48	149	8
965	.237	5483	569	1299	188	42	97 112	523	57-34	502-46	877	90-37 90-47	166	ASTROS
966 967	.255 .249	5511 5506	612 626	1405 1372	203 259	35 46	112 93	570 581	97-37 65-43	491-61 537-88	885 934	88-38	174 159	ASTROS
968	.249	5336	510	1233	205	28	93 66	473	97-34	479-81	988	44-51	156	8
969	.240	5348	676	1233	208	40	104	618	68-40	699-70	972	101-58	153	
970	.259	5574	744	1446	250	47	129	694	63-43	598-81	911	114-41	140	
971	.240	5492	585	1319	230	52	71	547	65-41	481-40	888	101-51	106	
972	.258	5268	708	1360	233	38	134	661	62-51	525-67	915	109-47	117	HOUSTON
973	.251	5532	681	1391	216	35	134	634	83-36	469-72	662	92-47	116	Sno
974	.263	5489	653	1441	222	41	110	603	83-48	471-49	864	108-65	113	Ξ
975	.254	5515	664	1401	218	54	84	606	97-44	523-71	762	133-62	137	
976	.256	5464	625	1401	195	50	66	571	57-39	530-54	719	150-57	140	
977	.254	5530	680	1405	263	60	114	638	76-39	515-60	839	187-72	142	1
978	.256	5458	603	1408	231	45	70	557	76-44	434-67	734	178-59	133	scouting +
979	.256	5394	583	1382	224	52	49	542	109-43	461-75	745	190-95	138	NI
980 981	.261 .257	5566 3693	637 394	1455 984	231 160	67 35	75 45	599 369	89-45 79-35	540-73 340-49	755 488	194-74 81-43	140 87	SCOUTING +
982	.237	5440	569	1342	236	33 48	45 74	533	68-46	435-67	830	140-61	136	
983	.257	5502	643	1412	239	60	97	615	81-54	517-71	869	164-95	147	•
984	.264	5548	693	1465	222	67	79	640	87-55	494-57	837	105-61	133	
985	.261	5582	706	1457	261	42	121	666	66-44	477-63	873	96-56	159	
986	.255	5441	654	1388	244	32	125	613	53-41	536-78	916	163-75	130	SEASON
987	.253	5485	648	1386	238	28	122	603	58-50	526-52	936	162-46	116	022 SEASO
988	.244	5494	617	1338	239	31	96	575	77-44	474-67	840	198-71	138	2022
989	.239	5516	647	1316	239	28	97	598	83-44	530-62	860	144-62	142	•
1990	.242	5379	573	1301	209	32	94	536	79-41	548-64	997	179-83	131	
1991	.244	5504	605	1345	240	43	79	570	63-43	502-45	1027	125-68	161	
1992	.246	5480	608	1350	255	38	96	582	88-40	506-65	1025	139-54	114	,
1993	.267	5464	716	1459	288	37	138	656	82-47	497-58	911	103-60	126	2023
994	.278	3955	602	1099	252	25	120	573	73-35	394-58	718	124-44	76	2023
995 996	.275	5097	747 752	1403	260	22	109 129	694	78-47	556-58	992	176-60	121	č
996	.262 .259	5508 5502	753 777	1445 1427	297 314	29 40	133	703 720	68-55 74-53	554-64 633-63	1057 1085	180-63 171-74	138 131	
1997	.239	5641	874	1578	326	28	166	818	58-49	621-52	1122	155-51	108	
999	.267	5485	823	1463	293	23	168	784	79-58	728-57	1138	166-75	106	
2000	.278	5570	938	1547	289	36	249	900	57-61	673-57	1129	114-52	133	HISTORY
2001	.271	5528	847	1500	313	29	208	805	71-56	581-52	1119	64-49	110	HISTORY
2002	.262	5503	749	1441	291	32	167	719	64-37	589-57	1120	71-27	83	= 5
2003	.263	5583	805	1466	308	30	191	763	61-38	557-44	1021	66-30	95	
2004	.267	5468	803	1458	294	36	187	756	98-52	590-54	999	89-30	128	
2005	.256	5462	693	1400	281	32	161	654	82-42	481-43	1037	115-44	89	
2006	.255	5521	735	1407	275	27	174	708	100-46	585-54	1076	79-36	102	. (
2007	.260	5605 5451	723	1457 1432	293	30	167 167	700	77-40 57-41	547-40 449-42	1043	65-33 114-52	103	RING
2008	.263	5436	712 643	1432	284 270	22 32	167 142	684 616	66-45	449-42	1051 990	113-44	67 78	SPRING
2010	.247	5452	611	1348	252	25	108	577	75-29	415-27	1025	100-36	103	
2011	.258	5598	615	1442	309	28	95	579	66-37	401-34	1164	118-33	116	
2012	.236	5407	583	1276	238	28	146	545	54-30	463-19	1365	105-46	118	
013	.240	5457	610	1307	266	16	148	566	46-38	426-17	1535	110-61	125	:
014	.242	5447	629	1317	240	19	163	596	36-58	495-27	1442	122-37	106	MEDIA
015	.250	5459	729	1363	278	26	230	691	28-43	486-22	1392	121-48	85	MED
016	.247	5545	724	1367	291	29	198	689	27-31	554-31	1452	102-44	77	-
017	.282	5611	896	1581	346	20	238	854	11-61	509-27	1087	98-42	99	
018	.255	5453	797	1390	278	18	205	763	14-45	565-19	1197	71-26	63	
019	.274	5613	920	1538	323	28	288	891	10-57	645-17	1166	67-27	71	
2020	.240	1992	279	487	103	12	69	268	19-13	192-5	440	22-11	20	9
2021	.267	5593	863	1496	299	14	221	934	63-54	569-25	1222	53-16	69	MINUTE MAID
022	.248	5409	737	1341	284	13	214	715	51-42	528-18	1179	83-22	72	- 5 '

ONX	ASTROS	HA	MP				HEAVY	IS THE HEA	10 SP A	LEG	ACY			33	CENE
MI		TH TH					20	* BU	TLT A	HE DY	IASTI	LASTE	05	GOLDEN	SIMIL
			-crass	Т	EAN	1 PIT	СНІ	NG YE	AR-E	3Y-YI	EAR				4200
ear	W-L	ERA	G	GS		SHO	SV	1P	1446	R 717	ER	HR	HB	BB-I	50
962 963	64-96 66-96	3.83 3.44	160 162	160 162	34 36	9	NA NA	1453.2 1450.1	1446 1341	717 640	618 554	113 95	37 35	471-19 378-23	1047 937
964	66-96	3.41	162	162	30	9	29	1428.0	1421	628	541	105	28	353-53	852
965	65-97	3.84	162	162	29	7	20	1461.1	1459	711	624	123	40	388-68	931
966	72-90	3.76	162	162	34	13	21	1443.2	1468	695	603	130	34	391-44	929
967	69-93	4.03	162	162	35	8	17	1445.2	1444	742	647	120	43	485-47	1060
968	72-90	3.26	162	162	50	12	17	1447.0	1362	588	524	68	36	479-85	1021
969	81-81	3.60	162	162	52	11	34	1436.0	1347	668	574	111	35	547-65	1221
970	79-83	4.23	162	162	36	6	35	1456.0	1491	763	685	131	41	577-45	942
971	79-83	3.13	162	162	43	10	25	1471.1	1318	567	512	75	60	476-51	914
972	84-69	3.78	153	153	38	14	31	1358.0	1339	639	581	114	38	498-31	972
973 974	82-80 81-81	3.78 3.46	162 162	162 162	45 36	14 18	25 18	1460.2 1450.2	1389 1396	672 632	662 558	111 84	29 37	575-64 601-56	907 738
974 975	64-97	4.03	161	161	39	6	25	1450.2	1436	711	653	106	38	679-43	839
976	80-82	3.56	162	162	42	17	29	1444.1	1349	657	571	82	25	662-43	780
977	81-81	3.54	162	162	37	11	28	1465.2	1384	650	576	110	25	545-33	871
978	74-88	3.63	162	162	48	17	23	1440.1	1328	634	581	86	31	578-54	930
979	89-73	3.19	162	162	55	19	31	1447.2	1278	582	514	90	24	504-24	854
980	93-70	3.10	163	163	31	18	41	1482.2	1367	589	511	69	25	466-26	929
981	61-49	2.66	110	110	25	19	25	990.0	842	331	293	40	11	300-24	610
982	77-85	3.42	162	162	37	16	31	1446.2	1338	620	549	87	33	479-40	899
983	85-77	3.45 3.32	162 162	162 162	22 24	14 13	48 29	1466.1 1449.1	1276 1350	646 630	562 534	94 91	27 17	570-49	904
984 985	80-82 83-79	3.66	162	162	17	9	42	1449.1	1393	691	593	119	25	502-58 543-50	950 909
986	96-66	3.15	162	162	18	19	51	1456.1	1203	569	509	116	23	523-60	1160
987	76-86	3.84	162	162	13	13	33	1441.1	1363	678	615	141	26	525-61	1137
988	82-80	3.41	162	162	21	15	40	1474.2	1339	631	558	123	37	478-73	1049
989	86-76	3.64	162	162	19	12	38	1479.1	1379	669	599	105	25	551-94	965
990	75-87	3.61	162	162	12	6	37	1450.0	1396	656	581	130	38	496-74	854
991	65-97	4.00	162	162	7	13	36	1453.0	1347	717	646	129	29	651-62	1033
992	81-81	3.72	162	162	5	12	45	1459.1	1386	668	603	114	38	539-60	978
993	85-77	3.49	162	162	18	14	43	1441.1	1363	630	559	117	41	476-52	1056
994 995	66-49 76-68	3.97 4.06	115 144	115 144	9	6 8	29 32	1029.2 1320.1	1043 1357	503 674	454 596	102 118	34 50	367-34 460-52	739 1056
996	82-80	4.37	162	162	13	4	35	1447.0	1541	792	702	154	70	539-60	1163
997	84-78	3.66	162	162	16	12	37	1459.0	1379	660	594	134	52	511-25	1138
998	102-60	3.50	162	162	12	11	44	1471.1	1435	620	572	147	42	465-25	1187
999	97-65	3.83	162	162	12	8	48	1458.2	1485	675	620	128	40	478-17	1204
000	72-90	5.42	162	162	8	2	30	1437.2	1596	944	865	234	60	598-25	1064
001	93-69	4.37	162	162	7	6	48	1454.2	1453	769	707	221	70	486-22	1228
002	84-78	4.00	162	162	2	11	43	1445.0	1423	695	643	151	55	546-78	1219
003	87-75	3.86	162	162	1	5	50	1450.0	1350	677	622	161	74 60	565-53	1139
004 005	92-70 89-73	4.05 3.51	162 163	162 163	2 6	13 11	47 45	1443.0 1443.0	1416 1336	698 609	650 563	174 155	68 59	525-61 440-29	1282 1164
005	82-80	4.08	162	162	5	12	42	1443.0	1425	719	666	182	54	480-65	1160
007	73-89	4.68	162	162	2	6	38	1464.2	1566	813	761	206	63	510-62	1100
008	86-75	4.36	161	161	4	13	48	1425.1	1453	743	691	197	50	492-53	1095
009	74-88	4.54	162	162	5	10	39	1430.0	1521	770	722	176	50	546-56	1144
010	76-86	4.09	162	162	4	11	45	1439.1	1446	729	654	140	40	548-39	1210
011	56-106	4.51	162	162	2	6	25	1435.0	1477	796	719	188	53	560-59	1191
	55-107	4.56	162	162	3	2	31	1423.1	1493	794	721	173	48	540-40	1170
013		4.79	162	162	2	1	32	1440.0	1530	848	766	191	56	616-32	1084
014	70-92	4.11	162	162	7	3	31	1438.2	1437	723	657	139	52	484-32	1137
015	86-76	3.57	162	162	5	13	39	1441.0	1308	618	572	148	43	423-17	1280
016	84-78 101-61	4.06	162	162	2	8 9	44 45	1468.0	1441	701	663	181	39 70	453-19 522-17	1396
	101-61 103-59	4.12 3.11	162 162	162 162	1	12	45 46	1446.0 1455.0	1314 1164	700 534	662 503	192 152	70 66	522-17 435-4	1593 1687
	103-59	3.66	162	162	2	14	47	1455.0	1205	640	595	230	41	448-0	1671
020	29-31	4.31	60	60	0	0	16	524.0	472	275	251	70	29	217-7	526
021	95-67	3.78	162	162	2	8	34	1445.0	1231	658	607	187	70	549-12	1456
	106-56	2.90	162	162	3	18	53	1445.1	1121	518	465	134	60	458-6	1524

HE DYNASTY

HE DYNASTY

HOUSTON * ASTROS

HOUSTON * ASTROS

HOUSTON * ASTROS

HE CALL THE PROPERTY OF THE PROP

1963 Al Spangler 14.

1976

HOUSTON * ASTROS - GOLDE

Walt Bond, Jerry Grote and Bob Aspromonte 11. 1964

Bob Aspromonte , Rusty Staub (twice) and Jimmy Wynn 12; Bob Aspromonte 11; Bob 1965 Aspromonte 10.

1966 Rusty Staub 17; Sonny Jackson 15; Bob Aspromonte 12; Sonny Jackson 11.

1967 Rusty Staub 20; Rusty Staub 14; Bob Aspromonte 12; Joe Morgan 11. 1968 Jim Wynn 16; Jose Herrera and Jim Wynn 11; Rusty Staub and Jim Wynn 10.

1969 Denis Menke 14; Jesus Alou 12; Joe Morgan and Denis Menke 11; Curt Blefary 10.

1970 Doug Rader 17; Cesar Cedeno 14; Denis Menke 11; Bob Watson and Jesus Alou 10.

1971

Joe Morgan 16; Jesus Alou (twice), Cesar Cedeno, Jimmy Wynn and Doug Rader 10. 1972 Cesar Cedeno 14; Tommy Helms 13; Lee May 12; John Edwards 10.

1973 Lee May 21; Bob Watson 19; Bob Gallagher 12; Cesar Cedeno (twice) and Roger Metzger 11; Tommy Helms and Bob Watson (twice) 10.

1974 Cesar Cedeno 13: Tommy Helms, Cesar Cedeno and Greg Gross 11.

Bob Watson 13; Bob Watson and Wilbur Howard 12; Greg Gross and Cesar Cedeno 11; Cesar 1975 Cedeno, Jose Cruz and Greg Gross 10. Cesar Cedeno 19; Rob Andrews 13; Jose Cruz and Cesar Cedeno 11; Enos Cabell 10.

1977 Cesar Cedeno 22; Terry Puhl 17; Jose Cruz 13; Art Howe and Jose Cruz 11; Enos Cabell 10. 1978

Terry Puhl 18; Bob Watson 17; Enos Cabell 14; Jose Cruz, Art Howe and Terry Puhl 11; Bob Watson 10. Enos Cabell, Jose Cruz and Craig Reynolds 15; Rafael Landestoy, Terry Puhl (twice) and Bob 1979

Watson 12; Art Howe and Jeff Leonard 10. 1980 Cesar Cedeno, Enos Cabell and Joe Morgan 11; Denny Walling and Enos Cabell 10.

1981 Art Howe 23; Tony Scott 12; Kiko Garcia, Phil Garner and Terry Puhl 10.

Dickie Thon 21; Ray Knight 16; Jose Cruz 14; Ray Knight (twice) 12; Ray Knight 11; Bill Doran 10. 1982

1983 Jose Cruz 19; Jose Cruz, Ray Knight and Dickie Thon 12; Jose Cruz 10.

Bill Doran 15; Craig Reynolds 14; Kevin Bass and Jose Cruz 12; Jose Cruz and Jerry Mumphrey 1984 11; Alan Ashby, Jose Cruz and Bill Doran 10.

1985 Jose Cruz, Jerry Mumphrey and Denny Walling 12; Bill Doran 11; Bill Doran 10.

1986 Kevin Bass 20; Billy Hatcher 15; Kevin Bass 13; Denny Walling 12; Bill Doran and Kevin Bass 11.

1987 Billy Hatcher 16; Bill Doran 14; Gerald Young 11; Glenn Davis and Gerald Young 10.

1988 Rafael Ramirez and Gerald Young 12; Glenn Davis (twice) 11; Bill Doran and Billy Hatcher 10.

1989 Craig Biggio 12; Ken Caminiti, Rafael Ramirez and Gerald Young 10.

1990 Craig Biggio 10.

1991 Jeff Bagwell 13; Jeff Bagwell 12; Jeff Bagwell, Craig Biggio and Steve Finley 10.

1992 Ken Caminiti 12; Jeff Bagwell and Steve Finley (twice) 11.

Jeff Bagwell and Luis Gonzalez 14; Jeff Bagwell (twice) 11; Jeff Bagwell and Ken Caminiti 1993 (twice) 10.

1994 Jeff Bagwell 18; Ken Caminiti 14; Jeff Bagwell 11; Craig Biggio and James Mouton 10.

1995 Jeff Bagwell, Brian Hunter and Tony Eusebio 12; Brian Hunter 11; Craig Shipley, Tony Eusebio, Orlando Miller and Mike Simms 10.

Jeff Bagwell 14; Derek Bell 11. 1996

Luis Gonzalez 23; Craig Biggio 14; Jeff Bagwell and Bill Spiers 12; Chuck Carr 11; Brad Ausmus 10. 1997

Derek Bell 14; Jeff Bagwell 13; Jeff Bagwell and Derek Bell 11; Craig Biggio and Derek Bell 10. 1998

1999 Jeff Bagwell and Ken Caminiti 14; Craig Biggio 13; Craig Biggio and Carl Everett 12; Carl Everett 11; Jeff Bagwell (twice) and Tim Bogar 10.

Tony Eusebio 24; Jeff Bagwell 18; Craig Biggio 16; Richard Hidalgo 15; Richard Hidalgo and Julio Lugo 14; Moises Alou and Jeff Bagwell 12; Jeff 2000 Bagwell (twice) and Bill Spiers 10.

2001 Moises Alou 23, Lance Berkman 21, Craig Biggio 18; Jeff Bagwell, Richard Hidalgo and Craig Biggio 12; Craig Biggio 11.

2002 Jeff Bagwell 15, Daryle Ward 15, Craig Biggio, Jose Vizcaino, Brad Ausmus and Jeff Bagwell 10.

2003 Lance Berkman 18, Geoff Blum 16, Jeff Kent (twice) 13; Lance Berkman and Craig Biggio 10.

2004 Jeff Kent 25; Craig Biggio 14; Jeff Bagwell, Craig Biggio and Adam Everett 11; Adam Everett 10.

2005 Lance Berkman, Chris Burke, and Morgan Ensberg 11; Willy Taveras 10.

2006 Willy Taveras 30*; Lance Berkman and Willy Taveras 11; Morgan Ensberg and Luke Scott 10.

2007 Mark Loretta 15: Lance Berkman 11: Lance Berkman, Carlos Lee, Mike Lamb, Morgan Ensberg and Luke Scott 10.

2008 Lance Berkman 17; Hunter Pence 16; Ty Wigginton 15; Hunter Pence and Miguel Tejada 13; Miguel Tejada 12; Carlos Lee (twice) and Hunter Pence 11; Lance Berkman, Kazuo Matsui and Miguel Tejada 10.

2009 Miguel Tejada 21; Miguel Tejada 17; Carlos Lee 12; Lance Berkman, Michael Bourn and Miguel Tejada 11; Carlos Lee 10.

2010 Chris Johnson 14; Hunter Pence 14; Michael Bourn 12; Jeff Keppinger 10; Carlos Lee 10; Hunter Pence 10; Angel Sanchez 10.

Hunter Pence 23; Hunter Pence 15; Carlos Lee 14; Michael Bourn 13; Michael Bourn 12; Michael Bourn, Hunter Pence, Humberto Quintero, and 2011 Brett Wallace 11; Jeff Keppinger and Carlos Lee 10.

2012 Justin Maxwell 10.

2013 Robbie Grossman 14; Jason Castro 12; Jose Altuve 11; Robbie Grossman 10.

2014 Jose Altuve 14; Chris Carter and Jose Altuve (twice) 12; George Springer 11; Robbie Grossman 10. 2015

Jose Altuve and George Springer 14; Chris Carter 12; Jake Marisnick and Jose Altuve 11.

2016 Carlos Correa and Marwin Gonzalez 13; Jose Altuve (twice) 12; Carlos Correa and Jose Altuve 11; George Springer, Alex Bregman, Jose Altuve and George Springer 10. 2017 Jose Altuve 19; Carlos Correa 15; Alex Bregman 14; George Springer 13; George Springer 12; Evan Gattis, Marwin Gonzalez (twice) and Yuli

Gurriel 11; Alex Bregman and Carlos Correa 10.

2018 Yuli Gurriel 13 (twice); Alex Bregman 12; Carlos Correa 12; Yuli Gurriel 12; Jose Altuve 11; Alex Bregman 11; Yuli Gurriel 11; Alex Bregman 10.

2019 Michael Brantley (19); Yuli Gurriel 18; Carlos Correa 16; Michael Brantley 12; Yuli Gurriel 11; Jose Altuve 10.

2020 George Springer (12)

2021 Jose Altuve (17; Jose Altuve (13); Alex Bregman (10) Yuli Gurriel (10), Kyle Tucker (10), Michael Brantley (10)

2022 Kyle Tucker (17); Kyle Tucker (15); Michael Brantley (12); Michael Brantley (11); Yordan Alvarez (10); Jose Altuve (10); Jeremy Peña (10)

**10 or more games *Franchise Record

TOP ALL-TIME HITTING STREAKS

FRONT OFFICE ASTROS

COACHING STAFF

HOUSTON

SCOUTING + PLAYER DEVELOPMENT

2022 SEASON IN REVIEW

Willy Taveras 30-2006
Jeff Kent 25-2004
Tony Eusebio 24-2000
Hunter Pence 23-2011
Moises Alou
Luis Gonzalez 23-1997
Art Howe
Cesar Cedeno
Miguel Tejada 21-2009
Lance Berkman 21-2001
Dickie Thon 21-1982
Lee May 21-1973
Kevin Bass 20-1986
Rusty Staub 20-1967

DOUBLE-DIGIT **ROOKIE HOMERS**

1.	Yordan Alvarez2/2019
2.	Jeremy Peña 2022
3.	Carlos Correa222015
4.	Lance Berkman 21 2000
5.	George Springer 20 2014
	Glenn Davis201985
6.	Yuli Gurriel182017
7.	Hunter Pence
8.	Jeff Bagwell151991
9.	Chas McCormick142021
	Jon Singleton142014
	Mitch Meluskey142000
	Joe Morgan141965
12.	Preston Tucker132015
	Luis Gonzalez131991
14.	Bob Aspromonte121962
15.	Chris Johnson112010
	Chris Truby112000
17.	Luke Scott
	Julio Lugo102000
	Cliff Johnson101974
	John Bateman 10 1963

HISTORY AND RECORDS

NFORMATION

MINUTE MAID

30 HOME RUNS • 100 RBI • 100 RUNS SCORED • .300 HITTERS

30 HOME RUN SEASONS

® HOUSTON ★ASTROS ◀ GOLDEN

1. 2.	Jimmy Wynn	1967
2. 3.	Glenn Davis 31	1009
4.	Glenn Davis 30	1988
5.	Glenn Davis 34	1989
6.	Jeff Bagwell 39	
7.	Jeff Bagwell 31	. 1996
8.	Jeff Bagwell 43	. 1997
9.	Moises Alou	1998
10. 11.	Jeff Bagwell 34	1000
12.	Jeff Bagwell 47	2000
13.	Richard Hidalgo 44	2000
14.	Jeff Bagwell 39	2001
15.	Lance Berkman 34	2001
16.	Lance Berkman 42	
17.	Jeff Bagwell 31	. 2002
18.	Jeff Bagwell	. 2003
19. 20.	Moises Alou 30	2001
21.	Morgan Enghard 36	2004
22.	Lance Berkman 45	2005
23.	Lance Berkman 34	
24.	Carlos Lee 32	
25.	Chris Carter 37	. 2014
26.	Evan Gattis 32	. 2016
27.	George Springer 34	. 2017
28. 29.	Alex Bregman 31 Jose Altuve 31	2018
29. 30.	Alex Bregman 41	2019
31.	Yuli Gurriel 31	2019
32.	George Springer 39	
33.	Yordan Alvarez 33	
34.	Jose Altuve 31	
35.	Kyle Tucker 20	. 2021
36.	Yordan Alvarez 37	. 2022
37.	Kyle Tucker 30	. 2022
]	100 RBI SEASON	s

The lists below include all instances in Houston franchise history in which a player has recorded 30 home runs, 100 RBI, 100 runs scored, or a .300 average (qualifiers only) in one season.

.300 AVERAGE SEASONS

1.	Rusty Staub	333	1967
2.	Denis Menke	304	1970
3.	Cesar Cedeno		
4.	Bob Watson	312	1972
5.	Cesar Cedeno		
5. 6.	Bob Watson	212	1973
	DOD Watson		19/3
7.	Greg Gross	314	1974
8.	Bob Watson	324	1975
9.	Bob Watson	313	1976
10.	Bob Watson Jose Cruz	315	1978
11.	Cesar Cedeno	309	1980
12.	Jose Cruz	302	1980
13.	Jose Cruz	318	1983
14.	Ray Knight	304	1983
15.	Jose Cruz	312	1984
16.	Terry Puhl	301	1984
17.	Jose Cruz	300	1985
18.	Kevin Rass	311	1986
19.	Kevin Bass Jeff Bagwell	320	1993
20.	Luis Gonzalez	200	1993
21.	Jeff Bagwell	300	1993
	Jeli bagweii		1994
22.	Craig Biggio	318	1994
23.	Derek Bell	334	1995
24.	Craig Biggio	302	1995
25.	Jeff Bagwell	315	1996
26.	Craig Biggio	309	1997
27.	Craig Biggio	325	1998
28.	Derek Bell		
29.	Moises Alou	312	1998
30.	Moises Alou Jeff Bagwell	304	1998
31.	Carl Everett	325	1999
32.	Jeff Bagwell	304	1999
33.	Moises Alou	355	2000
34.	Richard Hidalgo	21/	2000
35.	Jeff Bagwell	210	2000
36.	Moises Alou		
	Lance Berkman		2001
37.			
38.	Richard Hidalgo	309	2003
39.	Lance Berkman		
40.	Lance Berkman	315	2006
41.	Carlos Lee	303	2007
42.	Lance Berkman	312	2008
43.	Miguel Tejada	313	2009
44.	Carlos Leé	300	2009
45.	Jose Altuve	341	2014
46.	Jose Altuve	313	2015
47.	Jose Altuve	338	2016
48.	Jose Altuve	346	2017
49.	Josh Reddick	314	2017
50.	Marwin Gonzale	- 202	2017
51.	Jose Altuve	2.303	2017
52.	Michael Brantley		2010
	Mishael Brantley	.311	2019
53.	Michael Brantley		
54.	Yuli Gurriel	319	2021
55.	Michael Brantley	.311	2021
56.	Yordan Alvarez	306	2022
57.	Jose Altuve	300	2022

100 RUNS SCORED SEASONS

1.	Joe Morgan100	.1965
2.	Jimmy Wynn 102	.1967
3.	Jimmy Wynn 113	.1969
4.	Jimmy Wynn 102 Jimmy Wynn 113 Joe Morgan 102	.1970
5.	Jimmy Wynn 117	.1972
6.	Cesar Cedeno 103	.1972
7.	Enos Cabell101	.1977
8.	Jeff Bagwell104	.1994
9.	Craig Biggio123	.1995
10.	Craig Biggio 113	.1996
11.	Jeff Bagwell111	.1996
12.	Jeff Bagwell111 Craig Biggio146 Jeff Bagwell109	.1997
13.	Jeff Bagwell109	.1997
14.	Jeff Bagwell124	.1998
15.	Craig Biggio123	.1998
16.	Derek Bell111	.1998
17.	Derek Bell111 Moises Alou104	.1998
18.	Jeff Bagwell143	.1999
19.	Craig Biggio123	.1999
20.	Jeff Bagwell152 Richard Hidalgo118 Jeff Bagwell126	.2000
21.	Richard Hidalgo118	.2000
22.	Jeff Bagwell126	.2001
23.	Lance Berkman110	.2001
24.	Craig Biggio118	.2001
25.	Lance Berkman106	.2002
26.	Lance Berkman110	
27.	Jeff Bagwell109	
28.	Craig Biggio102	
29.	Jeff Bagwell104	.2004
30.	Lance Berkman 104 Craig Biggio 100	.2004
31.	Craig Biggio 100	.2004
32.	Lance Berkman114	.2008
33.	George Springer116	.2016
34.	Jose Altuve108 Jose Altuve112	.2016
35.	Jose Altuve112	.2017
36.	George Springer112	.2017
37.	Alex Bregman105	.2018
38.	George Springer 102	.2018
39.	Alex Bregman122 Jose Altuve117	.2019
40.	Jose Altuve117	.2021
41.	Carlos Correa104	
42.	Jose Altuve103	.2022

ELITE COMPANY

Jeff Bagwell hit 43 home runs and stole 31 bases in 1997. He also hit 42 HR with 30 SB in 1999. Bagwell joins Barry Bonds as the only two players in Major League history to record as many as two 40HR/30SB seasons. Bagwell is also the only first baseman in Major League history with a "30-30" season, thanks to his efforts in 1997 and 1999.

MOST VALUABLE PLAYER • CY YOUNG • ROOKIE OF THE YEAR

Jose Altuve (AL) and Jeff Bagwell (NL) are the only players in franchise history to win Most Valuable Player awards. Bagwell, Carlos Correa (AL) and Yordan Alvarez (AL) are the only players in club history who have captured the Jackie Robinson Rookie of the Year award. Astros pitchers have captured the Cy Young Award five times, Justin Verlander in 2019 (AL) and 2022 (AL), Dallas Keuchel in 2015 (AL), Roger Clemens in 2004 (NL) and Mike Scott in 1986 (NL). Listed below are all Astros who finished in the top 10 of the MVP voting or received consideration in one year for the circuit's Cy Young and Rookie of the Year honors.

CY YOUNG AWARD

HOUSTON * ASTROS

1976	7th
1978	
1979	2nd
1979	3rd
1980	4th
1980	T-5th
1986	1st
1987	T-5th
1987	7th
1989	<u>2</u> nd
1994	I-4th
1996	I-9th
1997	5tn
1999	Zna
1999	1-4111 5th
2001	T-4th
2002	1-4(1)
2004	3rd
2004	T-8th
2005	3rd
2005	T-5th
2006	4th
2010	T-10th
2015	1st
2018	2nd
2018	5th
2019	2nd
2022	5th
	1979 1979

MOST VALUABLE PLAYER

Cesar Cedeno Lee May Joe Niekro	1972	6th
Lee May	1972	9th
Joe Niekro	1979	6th
lose Cruz	1980	3rd
Jose Cruz	1983	6th
Jose Cruz Dickie Thon Jose Cruz	1983	7th
Jose Cruz	1984	8th
Glenn Davis	1986	2nd
Kevin Bass	1986	7th
Mike Scott	1986	10th
Kevin Bass Mike Scott Glenn Davis	1988	8th
Glenn Davis	1989	7th
Jeff Bagwell	1994	1st
Craig Biggio Jeff Bagwell Jeff Bagwell	1995	10th
Jeff Bagwell	1996	9th
Jeff Bagwell	1997	3rd
Craig Biggio	1997	4th
Moises Alou	1998	3rd
Craig Biggio	1998	5th
Craig Biggio Moises Alou Craig Biggio Jeff Bagwell	1999	2nd
Jeff Bagwell	2000	7th
Lance Berkman	2001	5th
Jeff Bagwell Lance Berkman Jeff Bagwell Lance Berkman	2001	7th
Lance Berkman	2002	3rd
Lance Berkman	2004	7th
Roger Clemens Morgan Ensberg	2004	8th
Morgan Ensberg	2005	4th
Lance Berkman	2006	3rd
Lance Berkman	2008	5th
Dallas Keuchel	2015	5th
Dallas Keuchel Jose Altuve Jose Altuve	2015	10th
Jose Altuve	2016	3rd
lose Altuve	2017	1 st
Alex Bregman Justin Verlander Alex Bregman	2018	5th
Justin Verlander	2018	10th
Alex Bregman	2019	2nd
George Springer	2010	7th
Gerrit Cole	2019	10th
Gerrit Cole Carlos Correa Yordan Alvarez	2021	5th
Yordan Alvarez	2022	3rd
Jose Altuve	2022	5th
Justin Verlander	2022	10th

ROOKIE OF THE YEAR

Joe Morgan	1965	2nd
Sonny Jackson	1966	2nd
Cesar Cedeno	1970	4th
Greg Gross	1974	2nd
Floyd Bannister	1977	4th
Jeffrey Leonard	1979	2nd
Dave Smith	1980	5th
Bill Doran		
Frank DiPino		
Glenn Davis		
Charlie Kerfeld		
Jim Deshaies		
Gerald Young		
Jeff Bagwell		
Brian Williams		
John Hudek	1994	<u>2</u> nd
Brian Hunter		
Mitch Meluskey		
Lance Berkman	2000	T-6th
Roy Oswalt	2001	2nc
Brad Lidge		
Jeriome Robertson.		
Willy Taveras	2005	2nd
Hunter Pence		
Collin McHugh	2014	4th
George Springer	2014	8th
Carlos Correa		
Chris Devenski	2016	4th
Yuli Gurriel		
Yordan Alvarez		
Cristian Javier	2020	3rd
Luis Garcia		
Jeremy Peña	2022	5th

PINCH-HIT HOME RUNS • WALKOFF HOME RUNS LEADOFF HOME RUNS • CYCLES • GRAND SLAMS

The following charts include the Houston franchise's career leaders in the pinch-hit HR, walk-off HR, leadoff HR, cycles, and grand slams. Craig Biggio is the NL career leader in leadoff home runs with 53 (2nd all-time).

CAREER PINCH-HIT HOME RUNS

Cliff Johnson	9
Mike Lamb	6
Denny Walling	6
Morgan Ensberg	5
Jason Lane	5
Orlando Merced	5
Daryle Ward	5
Kevin Bass	
Tony Eusebio	4

CAREER GRAND SLAMS

Carlos Lee	7
Bob Aspromonte	6
Jeff Bagwell	6
Jose Altuve	6
Lance Berkman	5
Yuli Gurriel	5
George Springer	5
Bob Watson	5

CAREER WALK-OFF HOME RUNS

Jose Cruz	6
Carlos Lee	4
9 players	3

CAREER CYCLES

8/2/72 Cesar Cedenovs. CIN
8/9/76 Cesar Cedeno at STL
6/24/77 Bob Watsonvs. SF
8/25/92Andujar Cedenovs. STL
7/18/01 Jeff Bagwellvs. STL
4/8/02Craig Biggioat COL
7/28/06Luke Scottvs. ARI
7/19/13Brandon Barnes vs. SEA

CAREER LEAD-OFF HOME RUNS

Craig Biggio	53
George Springer	
Jose Altuve	33

		005101	GRAND	ЭL	AM HOME R	0142 (176	,	
PLAYER	DATE	OPP	PITCHER IN	<u>IN</u>	PLAYER	DATE	OPP	PITCHER I
Buddin	6-10-62	LA	Moeller	6	Ramirez	8-29-89	@ CHI	Wilkins
Larker	6-20-62	@ SF	Marichal	3	Biggio	9-14-89	@ LA	Wetteland
Aspromonte	6-11-63	CHI		10	Bass	9-20-89	@ ATL	Eichhorn
Campbell	7-4-63 7-26-63	CIN	Jay	8	NONE	1990	CTI	D. C:4h
Aspromonte Aspromonte	6-11-64	NY CIN	Stallard Tsitouris	<u>1</u> 5	<u>Caminiti</u> Anthony	7-29-91 7-27-92	STL @ ATL	B. Smith Pena
Aspromonte	6-29-64	PHI	Mahaffey	1	Anthony	8-31-92	@ ATL	Baller
NONE	1965	1111	Mananey		NONE	1993	1111	Dallel
Aspromonte	8-11-66	@ CHI	Roberts	2	Mouton	4-23-94	@ STL	Palacios
Aspromonte	8-26-66	CHI	Koonce	9	Finley	7-17-94	@ PIT	Wagner
Harrison	9-16-66	PHI	Short	4	Biggio	7-24-94	PIT	Lieber
NONE	1967				Eusebio	5-19-95	MON	Cornelius
Miller	8-10-68	PIT	Face	9	Eusebio	6-28-95	STL	Parrett
Torres	4-27-69	@ SF	Sadecki	2	* D. May	9-5-95	CIN	Jarvis
Rader	5-27-69	PHI	Peraza	9	* Berry	6-13-96	@ SF	M. Leiter
Menke	7-30-69	@ NY	Koonce	9	Berry	6-25-96	@ SD	Bochtler
Wynn	7-30-69	@ NY	Taylor	9	Ausmus	7-14-97	@ CHI	Bottenfield
Rader	6-4-70	MON	McGinn	1	Gonzalez	7-20-97	@ MON	Daal
Pepitone	6-10-70	NY	Ryan	4	_Bagwell	9-8-98	CIN	Krivda
Menke	7-9-70	LA	Foster	1	Bell	6-13-99	SD	Murray
Watson	9-7-70	@ SD	Willis	6	Everett	6-20-99	MON	Urbina
Watson	9-17-70	@ LA	Brewe	7	Mieske	7-23-99	SD	Wall
Rader	5-16-71	STL	Reuss	1	Bagwell	7-28-99	@ COL	Porzio
Cedeno	9-2-71	LA	Osteen	5	Caminiti	8-31-99	NY	Wendell
Wynn	5-1-72	@ PIT	Blass	5	Hidalgo	4-4-00	@ PIT	Schmidt
L. May	5-6-73	@ NY	Sadecki	7	Bagwell	4-14-00	@ SD	Walker
Helms	6-21-73	@ SD	Corkins	4	Caminiti	5-9-00	COL	Karl
Cedeno	6-24-73	@ SF	Moffitt	7	Spiers	7-23-00	STL	Slocumb
L. May	7-4-73	@ ATL	Frisella	8	Truby	8-6-00	MON	Thurman
Watson	8-20-73	PIT_	Lamb	<u>5</u>	Ward	4-3-01	MIL	Haynes
* M. May	5-22-74	SD	Romo	-	Lugo	4-27-01	FLA	Penny
Cedeno * C. Johnson	6-11-74 6-15-75	PHI	Ruthven	<u>7</u> 9	Bagwell Bagwell	5-6-01	@MON @SD	Telford Eaton
Watson	8-14-76	@ STL PIT	Garman Candelaria	6	Castilla	5-21-01 6-1-01	@3D LA	Prokopec
Howe	8-15-77	@ ATL	Capra	1	Berkman	6-14-01	@MIN	Mays
Watson	9-4-77	@ MON	Brown	1	* Merced	7-20-01	CHI	Lieber
NONE	1978	W WIOIN	DIOWII		Berkman	6-20-02	@MIL	Wright
NONE	1979				* Zaun	6-27-02	ARI	Kim
Cedeno	8-26-80	@ STL	Kaat	5	Ward	7-6-02	PIT	Wells
Cruz	9-6-80	STL	Martin	3	Ausmus	4-4-03	@STL	Tomko
NONE	1981				Ensberg	6-3-03	BAL	Ligtenberg
Puhl	5-22-82	NY	Allen	9	Everett	7-9-03	CIN	Graves
Cruz	9-20-83	@ LA	Hooton	2	Kent	9-1-03	@LA	Myers
Cruz	8-22-84	@ CHI	Ruthven	2	Bagwell	4-9-04	@MIL	Kieschnick
Reynolds	9-6-84	@ SF	Laskey	_1	Berkman	4-11-04	@MIL	Davis
Pankovits	5-29-85	PIT	Candelaria	7	Ensberg	7-3-04	TEX	Rodriguez
Bailey	6-11-85	SD	Lefferts	6	Kent	9-1-04	@CIN	Wagner
Bailey	8-20-85	@ STL	Horton	3	Lamb	5-1-05	CHI	Prior
Ashby	10-5-85	@ SD	Wojna	2	Ensberg	6-28-05	@COL	Jennings
* Reynolds	4-12-86	ATL	Mahler	6	Ausmus	8-5-06	@ARI	Nippert
Puhl	5-4-86	@ MON	Smith	3	Lane	8-29-06	MIL	Kolb
Garner	6-14-86	SF	Robinson	7	Lee	4-13-07	@PHI	Myers
Bass	7-7-86	@ MON	Schatzeder		Biggio	4-20-07	@MIL	Aquino
Hatcher	8-5-86	@ LA	Powell	9	Pence	5-5-07	@STL	Dove
Hatcher	6-3-87	@ CHI	Sutcliffe	4	Lamb	6-17-07	SEA	Washburn
Ashby	6-10-87	SD	S. Davis	4	Lee	6-28-07	COL	Fuentes
Puhl	9-28-87	LA	Hershiser	5	Biggio	7-24-07	LAD	Seanez
* Bass	4-10-88	@ CIN	Perry	9	<u>* Lamb</u>	8-2-07	@ATL	Soriano
Ramirez	5-29-88	@ CHI	Capel	6	Pence	5-20-08	@CHI	Dempster
Bell	7-14-88	@ PHI	Rawley	1	Wigginton	7-6-08	@ATL	Morton
Doran	8-2-88	@ SF	Bockus	4	Lee	7-29-08	CIN	Arroyo
Meadows	6-4-89	LA	Belcher	5	*Loretta	8-1-08	NYM	Heilman
Doran	6-11-89	ATL	Puleo	2	Berkman	8-12-08	SF	Taschner
Bass	8-20-89	CHI	Williams	9	Tejada	9-10-08	PIT	Bautista

HE DYNASTY GOLDEN BOOK HOUSTON ASTROS GOLDEN BOOK HOUSTON ASTROS OF HAMPS

		To a				ICE
4				1111	Sos	
					AST	RONT

ASTROS COACHING STAFF

HOUSTON

SCOUTING + PLAYER DEVELOPMENT

2022 SEASON IN REVIEW

2023 OPPONENTS

HISTORY AND RECORDS

SPRING

MEDIA INFORMATION

	но	10T2U	N GRAND	SL	AM HOME R	UNS (178)			
PLAYER	DATE	OPP	PITCHER I	NN	PLAYER	DATE	OPP	PITCHER II	
Lee	6-5-09	PIT	Meek	6	Reddick	7-4-17	@ATL	Motte	9
Lee	7-21-09	STL	Walters	7	Springer	9-27-17 4-3-18	@TEX BAL	Barnette Cortes Jr.	_ <u>6</u> 7
Lee	6-9-10	@COL	Belisle	10	Reddick Reddick	4-3-18 4-21-18	@CWS	Giolito	2
Berkman	7-27-10	CHC	Cashner	7	Gattis	6-15-18	@KC	Junis	6
* Michaels	8-1-10	MIL	Braddock	7	Gurriel	6-24-18	KC	Hammel	2
Lee	7-25-11	@STL	Walters	8	Springer	7-21-18	@LAA	Ramirez	6
* Bogusevic	8-16-11	CHC	Marmol	9	Gonzalez Gurriel	8-24-18 9-21-18	@LAA LAA	Heaney	5 1
Schafer	4-22-12	LAD	Billingsley	2	Altuve	4-12-19	@SEA	Heaney Armstrong	<u>-</u> 6
Johnson	5-5-12	STL	Garcia	1	Gurriel	4-12-19	@SEA	Alaniz	8
J. Martinez	6-14-12	SF	Zito	3	Bregman	4-16-19	@OAK	Hendriks	4
Dominguez	6-18-13	MIL	Gorzelanny		Bregman	5-5-19	@LAA	Bedrosian	5
Castro	7-31-13	@BAL	Gonzalez	4	Diaz Chirinos	5-11-19	TEX TOR	Dowdy	6
Dominguez	9-13-13	LAA	Rasmus	5	White	6-14-19 6-23-19	@NYY	Pannone Happ	8
Carter	6-8-14	@MIN	Duensing	_ <u></u>	Gurriel	7-7-19	LAA	Bedrosian	6
Singleton	6-8-14	@MIN	Perkins	9	Altuve	7-14-19	@TEX	Bird	7
Carter	7-5-14	@LAA	Santago	3	Correa	7-27-19	@STL	Wacha	3
		~		2	Alvarez	8-10-19	@BAL	Scott	7
Altuve	8-17-14	@BOS TEX	Kelly Mendez	5	Maldonado Altuve	6-4-21 6-15-21	@TOR TEX	Ryu Evans	6 10
Castro	8-28-14			-	Altuve	6-24-21	@DET	Garcia	9
Conger	8-1-15	ARI	Hellickson	4	Altuve	7-1-21	@CLE	Mejia	9 5
Castro	8-3-15	@TEX	Lewis	4	Altuve	7-30-21	@SF	Jackson	6
Conger	9-4-15	MIN	Pelfrey	4	Tucker	8-13-21	@LAA	Sandoval	4
Lowrie	9-6-15	MIN	May	7	Meyers	8-14-21	@LAA	Guerra	6
Springer	4-6-16	@NYY	Pineda	2	<u>Gonzalez</u> Díaz	9-20-21 5-08-22	@LAA DET	<u>Marte</u> Hutchison	<u>9</u> 3
Rasmus	4-23-16	BOS	Buchholz	5	Tucker	5-06-22	@BOS	Danish	4
Springer	5-14-16	@BOS	Buchholz	2	Brantlev	6-17-22	CWS	Foster	6
Springer	6-24-16	@KC	Volquez	1	Maldonado	7-16-22	OAK	Koenig	2
Gomez	7-17-16	@SEA	Karns	7	Mancini	8-05-22	@CLE	Gaddis	3
Gonzalez	5-2-17	TEX	Kela	8	Díaz	8-09-22	TEX	Perez	4 5
Bregman	5-14-17 (2)	@NYY	Tanaka	1	Tucker	8-12-22	OAK LAA	Moll	5
Gurriel	5-15-17	@MIA	Tazawa	6	Bregman	9-11-22	LAA	Mayers	
		2		-					

* Pinch Hit

OPPONENT	GRAND S	LAMS	(181)
----------	---------	------	-------

		UFF	CINEINI	GRA
PLAYER	DATE	OPP	PITCHER	INN
* Robinson	7-8-62	@ CIN	Bruce	5
E. Bailey	4-10-63	SF	McMahon	8
Willey	7-15-63	@ NY	Johnson	2
G. Oliver	8-28-63	MIL	Farrell	8
Burton	8-31-63	@ CHI	Woodeshi	ck 9
Williams	5-1-64	CHI	Hoerner	1
Stargell	8-28-65	@ PIT	Dierker	1
White	8-3-66	@ PHI	Sembera	5
Pavletich	6-11-67	@ CIN	Schneider	9
Mays	6-13-67	SF	Latman	10
Aaron	6-27-67	@ ATL	Blasingam	ne 3
T. Davis	7-19-67	@ NY	Giusti	1
* Lock	8-14-68	@ PHI	Lemaster	3
Hiatt	4-25-69	@ SF	Schneider	13
Allen	5-8-69	@ PHI	Griffin	3
Clemente	6-11-69	PIT	Blasingam	ne 6
Burda	7-9-69	@ SF	Guinn	8
Hickman	8-23-69	@ CHI	Gladding	7
Aaron	4-10-70	ATL	Griffin	3
Santo	4-26-70	@ CHI	Dierker	6
Allen	8-1-70	STL	DiLauro	7
Webster	9-7-70	@ SD	Forsch	9
Marshall	5-11-71	@ NY	Culver	6
Simmons	5-10-72	@ STL	Roberts	3
* Foster	5-31-72	CIN	Roberts	3
McRae	6-1-72	CIN	Reuss	6
McCarver	6-2-73	@ STL	Gladding	8
Bonds	6-29-73	SF	Ray	7
Boccabella	7-6-73	@ MON	Crawford	6
NONE	1974			

PLAYER	DATE	OPP	PITCHER	INI
Cey	6-18-75	@ LA	Griffin	
Summers	8-23-75	@ CHI	York	
Yeager	9-27-75	@ LA	Forsch	
Tolan	5-5-76	@ PHI	Niekro	-
Murcer	5-25-76	@ SF	Richard	
Paciorek	6-22-76	@ ATL	Cosgrove	:
Morgan	9-6-76	@ CIN	Richard	:
Robinson	7-28-77	@ PIT	Larson	(
Carter	5-3-78	@ MON	Richard	3
Kingman	6-6-78	@ CHI	Zamora	
Foster	9-11-78	@ CIN	Sambito	
Freed	5-1-79	@ STL	Sambito	1
Garvey	9-28-79	@ LA	Ruhle	
Knight	9-17-80	@ CIN	Niekro	4
Schmidt	8-23-81	@ PHI	Knepper	
NONE	1982			
Sandberg	5-31-83	@ CHI	LaCorte	
Hubbard	6-20-83	ATL	LaCorte	
Lefebvre	7-20-83	@ PHI	Scott	
Templeton	7-29-84	@ SD	LaCoss	(
L. Smith	8-31-84	@ STL	Ryan	
Wallach	7-6-85	MON	Ryan	
Russell	7-22-85	@ PHI	Niekro	
Concepcion	8-17-85	CIN	Niekro	
NONE	1986			

MINUTE MAID PARK

		OPP	ONENT GRA	ND SLAMS (181)			
PLAYER	DATE	OPP	PITCHER INN	PLAYER	DATE	OPP	PITCHER IN	NN
Stillwell	4-17-87	@ CIN	Lopez 5	Garciaparra	4-24-06	LAD	Lidge	9
*Nettles	5-2-87	@ ATL	Lopez 6	Feliz	5-15-06	SF	Buchholz	3
James	5-2-87	@ ATL	Solano 7	Podsednik	6-23-06	@CWS	Pettitte	4
J.Clark	5-24-87	STL	Scott 1	Crede	6-24-06	@CWS	Qualls	7
Dawson	6-1-87	@ CHI	Solano 8	lguchi	6-25-06	@CWS	Lidge	9
Dayett	6-3-87	@ CHI @ CHI	Knepper 1	Valentin	7-21-06	@NYM	Buchholz	2
Moreland	6-3-87	-	Solano 6	Burrell	9-15-06	PHI		_1
Brenly Van Slyke	8-12-87 8-29-87	@ SF @ PIT	Scott 7 Andersen 8	J. Estrada J. Estrada	6-26-07 9-18-07	@MIL MIL	White Paulino	6 4
M. Williams	6-4-88	@ SF	Ryan 5	A. Dunn	7-28-08	CIN	Oswalt	3
Esasky	6-14-88	@ CIN	Darwin 5	Derosa	8-6-08	@CHI	Backe	3
C. James	7-16-88	@ PHI	Smith 8	Montero	8-16-08	ARI	Backe	1
Scioscia	6-4-89	LA	Forsch 1	Young	8-16-08	ARI	Backe	6
Templeton	9-11-89	@ SD	Darwin 6	Pujols	4-11-09	@STL	Oswalt	5
Bonds	5-22-90	PIT	Schatzeder 3	Stewart	5-12-09	@COL	Byrdak	5
Daniels	9-4-90	@ LA	Portugal 2	lannetta	5-13-09	@COL	Geary	9
McGriff	8-13-91	@ SD	Portugal 3	Soriano	7-27-09	@CHC	Sampson	13
McGriff	8-14-91	@ SD	Deshaies 1	Whiteside	8-5-09	SF	Moehler	6
Clark	8-20-91	SF	Mallicoat 7	<u>Feliz</u>	9-29-09	@PHI	Lopez	4
C. Hayes	8-28-91	@ PHI	Bowen 1	* Sutton	5-28-10	@CIN	Byrdak	6
ose	5-17-92	STL	Harnisch 3	Posada	6-12-10	@NYY	Rodriguez	3
Bean	8-11-93	@ SD	Kile 3	Posada	6-13-10	@ NYY	Daigle	5
Dorsett	5-5-94	@ CIN	Edens 9	* McCann	8-11-10	ATL		10
Hammond E.Williams	5-29-95	@ FLA	Reynolds 2 Brocail 7	Ramirez	10-2-10	CHC	Нарр	_ <u>4</u> 3
E.Williams G. Hill	7-9-95	SD @ SF	Brocail 7 Swindell 3	Sands	5-24-11 8-2-11	LAD CIN	Happ W. Badrigues	
a. HIII Sant	7-14-95 8-20-95	@ SF @ CIN	T. Jones 5	<u>Renteria</u> Cuddyer	5-30-12	COI	W. Rodriguez Harrell	1
Caminiti	4-6-96	SD	Morman 13	Freese	6-7-12	STL	Wright	7
Hill	4-10-96	SF	Kile 4	Dunn	6-9-12	CWS	Cruz	8
Sandberg	5-24-96	CHI	Swindell 7	Amarista	6-28-12	SD	Myers	9
(ing	8-22-96	PIT	Hernandez 9	Dirks	5-13-13	@DET	Norris	4
Bichette	9-10-97	@ COL	Hudek 7	Cruz	7-5-13	@TEX	Harrell	2
Piazza	4-10-98	@ LA	Magnante 8	Franklin	7-21-13	SEA	Lyles	2
Valker	5-29-98	@ COL	Henry 8	Encarnacion	7-26-13	@TOR	Ambriz	7
Hocking	6-4-99	@ MIN	Hampton 2	Colabello	9-2-13	MIN	Lo	9
Vomack	7-21-99	ARI	Wagner 8	Bruce	9-17-13	CIN	Lyles	4
McGwire	9-17-99	@ STL	Lima 4	Machado	6-1-14	BAL	Feldman	6
Howard	4-11-00	STL	Holt 7	Moss	7-24-14	@OAK	Bass	6
Rodriguez	4-27-00	CHI	Lima 4	Howard	8-7-14	@PHI	Sipp	8
Hundley	5-6-00	@ LA	Dotel 3	<u>McCann</u>	6-27-15	NYY	Oberholtze	
Boone	6-10-00	@ SD	Elarton 1	Cano	4-26-16	@SEA	Feliz	7
dmonds	9-20-00	STL	Holt 3 Cruz 5	Petit	6-20-16	LAA	Sipp	9
Hernandez /entura	4-12-01 5 1 01	@MIL @NY	J.Powell 7	McCann	7-31-16	<u>@DET</u> OAK	Keuchel	_ <u>1</u> 6
rentura .aRue	5-1-01 5-18-01	@NY CIN	Bottenfield 4	Healy Gardner	6-27-17 6-30-17	NYY	Hoyt Hoyt	7
anue Grudzielanek	6-1-01	LA	Cruz 7	Gregorius	7-1-17	NYY	Harris	6
.Rodriguez	6-9-01	@TEX	Lima 3	Upton	7-1-17	@DET	Sipp	7
Bell	6-27-01	@ARI	Elarton 2	Flores	9-2-17 (1)	NYM	Harris	7
Gonzalez	7-3-01	ARI	Elarton 3	Semien	9-8-17	@OAK		
D.Jackson	7-14-01	SD	Miller 6	* Vogelbach	9-17-18	SEA	Rondon	8
Giles	7-28-01(1)	@PIT	Wagner 9	O'Hearn	5-7-19	KC	McHugh	3
Ramirez	8-25-01	@PIT	Mlicki 1	Merrifield	5-7-19	KC	Valdez	7
Sierra	6-21-02	SEA	Hernandez 2	Tilson	5-22-19	CWS	James	6
Klesko	8-27-02	SD	Cruz 7	_McCann	8-14-19	@CWS	Pressly	8
Alfonzo	9-23-03	SF	Miller 2	Pujols	8-2-20	@LAA	James	3
Edmonds	4-21-04	STL	Stone 6	Cronenworth	8-22-20	@ SD	Castellanos	
loyd	5-14-04	NYM	Oswalt 3	Moore	7-26-21	@ SEA	Raley	8
Kendall	6-23-04	PIT	Weathers 7	Merrifield	8-25-21	KC	Javier	7
Blalock	7-4-04	TEX	Redding 6	Garcia	8-29-21	@ TEX	Abreu	5
Teixiera	7-4-04	TEX	Harville 9	Toro	8-31-21	@SEA	Graveman	8
<u>Johnson</u>	8-14-04	@MON	Qualls 7	<u>Pinder</u>	9-24-21	@OAK	Raley	7
Sanders	6-4-05	STL	Rodriguez 3	Garcia *Dia ab 11ib	7-26-22	@OAK	Pinder	3
Atkins J. Wilson	6-28-05	@COL	Springer 8	*Pinch Hit				
	8-14-05	PIT	Burns 8					

HE HEAD WYY WE'RE WEIGHT THE WEIGHT

GOLDEN BRA 90 00 HO

HE DYNASTY

WO HOUSTON *ASTROS - GOLDEN WITH CHAMPS

O HOUSTON *ASTROS CHAMPS

HOUSTON WALK-OFF HOME RUNS (101)

	1 173 1-1-	WIND IN		15-19
PLAYER	DATE	OPP	PITCHER	
Mejias	4/29/62	vs. MIL, W-3-2	McMahon	
Aspromonte	5/12/63	vs. CHC, W-2-1	Buhl	10
<u>Aspromonte</u>	6/11/63	vs. CHC, W-6-2	McDaniel	10
<u>Harrison</u>	9/26/65	vs. CIN, W-4-2	McCool	9
Gentile	5/29/66	vs. PIT, W-3-2	Face	11
Wynn	6/26/66	vs. STL, W-6-3	Hoerner	11
<u>Aspromonte</u>	8/26/66	vs. CHC, W-7-4	Koonce	9
Mathews	6/17/67	vs. ATL, W 4-3	Bruce	9
Harrison	9/26/67	vs. PHI, W-3-2	Boozer	9
Rader	5/27/69	vs. PHI, W-6-2	Peraza	9
Morgan	8/9/69	vs. MTL, W-5-3	Radatz	11
Menke	9/5/69	vs. SF, W-2-0	Perry	9
Lampard	9/19/69	vs. CIN, W-3-2	Granger	9
Rader	4/18/70	vs. SD, W-4-3	Ross	9
Morgan	9/19/71	vs. CIN, W-5-4	Carroll	11
Edwards	4/24/72	vs. CHC, W-3-2	Jenkins	11
Wynn	6/16/72	vs. PHI, W-1-0	Selma	11
May	8/29/72	vs. PHI, W-2-1	Scarce	9
Wynn	5/20/73	vs. SF, W-8-7	McDowell	9
Rader	5/8/74	vs. PIT, W-8-6	Sadowski	12
May	5/22/74	vs. SD, W-5-1	Romo	9
Ferguson	4/8/77	vs. ATL, W-3-2	Johnson	11
Cruz	8/1/77	vs. PIT, W-4-3	Gossage	11
Cruz	6/2/78	vs. STL, W-2-1	Denny	9
Cruz	7/17/78	vs. PHI, W-2-1	Eastwick	11
Cruz	9/10/80	vs. LA, W-6-5	Sutcliffe	12
Cruz	7/10/82	vs. STL, W-4-2	Forsch	9
Spilman	7/17/82	vs. PIT, W-4-3	Tekulve	10
Spilman	4/19/83	vs. CIN, W-6-5	Hume	9
Thon	8/10/83	vs. SD, W-4-3	DeLeon	14
Bailey	7/17/84	vs. NYM, W-3-2	Sisk	9
Bass	9/25/85	vs. LA, W-6-4	Niedenfuer	10
Davis	6/23/86	vs. CIN, W-7-6	Power	9
Reynolds	7/19/86	vs. NYM, W-5-4	McDowell	9
Davis	7/22/86	vs. MTL, W-1-0	Youmans	10
Cruz	9/6/86	vs. STL, W-7-6	Worrell	9
Doran	7/9/87	vs. NYM, W-4-3	Myers	9
Bass	8/3/87	vs. SF, W-5-3	Price	13
Davis	6/8/89	vs. SD, W-7-6	Davis	10
Bass	8/20/89	vs. CHC, W-8-4	Williams	9
Anthony	5/21/90	vs. PIT, W-3-2	Power	11
Wilson	6/8/90	vs. CIN, W-3-1	Myers	10
Bagwell	4/18/92	vs. SD, W-4-2	Myers	10
Jones	4/22/92	vs. SF, W-3-1	Jackson	12
Gonzalez	6/19/92	vs. LA, W-2-1	Gott	12
Anthony	7/1/92	vs. CIN, W-3-2	Bankhead	9
Guerrero	7/21/92	vs. PIT, W-4-3	Mason	12
Bagwell	9/15/92	vs. SF, W-9-6	Reed	11
Mouton	5/27/95	vs. ATL, W-3-2	Stanton	10
Biggio	6/5/95	vs. FLA, W-6-5	Nen	9
Montgomery	7/24/96	vs. SD, W-6-4	Villone	10
Montgomery	1/24/30	v3. 3D, vv-0=4	VIIIONE	10

*ASTROS

	EGACY Dynasty	GO	LDEN ERA		
- Wi Late	RUNS (10	CTRUD	IN RAI	Ш	ASTROS RONT OFFICE
200	CHIMARIII	OPP	DITCHED	ININI	E.
PLAYER	DATE		PITCHER		
Miller	7/28/96	vs. LA, W-3-2	Eischen	9	
Miller	8/24/96	vs. STL, W-3-1	Stottlemyre	10	
Bagwell Berry	6/3/97 7/26/97	vs. LA, W-4-3 vs. MTL, W-9-8	Radinsky Urbina	10	TAF
Berry	4/18/98	vs. MTL, W-4-3	Batista	9	ASTROS COACHING STAFF
Biggio	5/16/98	vs. ATL, W-3-2	Ligtenberg	9	A STI
Bell	9/15/98	vs. NYM, W-6-5	Tam	12	O A
Everett	9/10/99	vs. CHC, W-6-4	Ayala	13	0
Hidalgo	4/4/01	vs. MIL, W-8-6	Leskanic	12	
Hidalgo	6/1/01	vs. LA, W-10-9	Fetters	9	
Biggio	7/31/01	vs. NYM, W-3-2	Riggan	10	
Ward	4/7/02	vs. STL, W-7-6	Hackman	12	Z v
Vizcaino	5/18/02	vs. PIT, W-2-1	Lowe	9	HOUSTON
Zaun	6/27/02	vs. ARI, W-7-4	Kim	9	AS
Kent	4/11/03	vs. STL, W-3-2	Morris	9	_
Ensberg	6/11/05	vs. TOR, W-6-3	Batista	9	
Lamb	7/26/05	vs. PHI, W-2-1	Madson	9	
Scott	9/23/06	vs. STL, W-7-4	Johnson	9	-
Lee	5/15/07	vs. SF, W-6-5	Sanchez	10	SCOUTING + PLAYER DEVELOPMENT
Lee	6/28/07	vs. COL, W-8-5	Fuentes	11	0 0
Loretta	6/29/07	vs. COL, W-9-8	Fuentes	9	SCOUTING +
Pence	7/3/07	vs. PHI, W-5-4	Mesa	13	200
Tejada	4/7/08	vs. STL, W-5-3	McClellan	9	AYE
Pence	5/4/08	vs. MIL, W-8-6	Stetter	12	4
Berkman	8/29/08	vs. STL, W-3-2	Springer	9	
Erstad	9/26/08	vs. ATL, W-5-4	Tavarez	9	
Tejada	6/2/09	vs. COL, W-3-2	Fogg	11	,
Lee	5/5/10	vs. ARI, W-4-2	Gutierrez	9	1022 SEASON IN REVIEW
Lee	6/3/10	vs. WSH, W-6-4	Capps	9	222 SEASOI IN REVIEW
Bogusevic	8/16/11	vs. CHC, W-6-5	Marmol	9	0 2 2 N
Pena	6/20/13	vs. MIL, 7-4	Gonzalez	10	8
Carter	6/12/14	vs. ARI, 5-4	Putz	10	
Castro	6/27/14	vs. DET, 4-3	Hardy	11	
Castro	7/30/15	vs. LAA, 3-0	Salas	9	
Altuve	7/23/15	vs. BOS, 5-4	Breslow	9	LS
Gonzalez	8/18/15	vs. TB, 3-2	Boxberger	10	2 H
Castro	8/23/15	vs. LAD, 3-2	Hatcher	10	2023 OPPONENTS
Gonzalez	5/11/16	vs. CLE, 5-3	Anderson	16	õ
Springer	6/1/16	vs. ARI, 5-4	Clippard	11	
Valbuena	7/8/16	vs. OAK, 10-9	Madson	9	
Gattis	8/26/16	vs. TB, 5-4	Colome	9	
Springer	4/5/17	vs. SEA, 5-3	De Jong	13	
Bregman	6/27/18	vs. TOR, 7-6	Tepera	9	HISTORY IND RECORDS
White	8/29/18	vs. OAK, 5-4	Familia	9	HISTORY D RECOR
Kemp	4-27-19	vs. CLE, 4-3	Cimber	10	ΞŞ
Gurriel	6-28-19	vs. SEA, 2-1	Festa	10	4
Brantley	9-5-19	vs. SEA, 11-9	Wisley	13	
Tucker	8-16-20	vs. SEA 3-2	Swanson	9	
Altuve	6-15-21	vs. TEX 6-3	Evans	10	
Altuve	7-11-21	vs. NYY	Green	9	
Peña	4-24-22	vs. TOR	Romano	10	S S
Peña	7-03-22	vs. LAA	Tepera	9	SPRING
Alvarez	7-04-22	vs. KC	Barlow	9	S E

ASTROS HOME RUNS IN HOUSTON

On May 11, 1998, Jeff Bagwell hit his 98th Astrodome home run off the Marlins' Livan Hernandez to put the first baseman one ahead of outfielder Jimmy Wynn, whose 97 Houston homers were the most by any player in the history of the franchise. Bagwell eventually hit 126 home runs in the Astrodome before the Astros moved to Minute Maid Park in 2000. Wynn hit 93 of his roundtrippers in the Astrodome and four in Colt Stadium during his 11-year career which lasted from 1963-73. And, speaking of Colt Stadium, the record for Houston homers in that facility stands at 21 by Bob Aspromonte.

1.	Jeff Bagwell234
2.	Lance Berkman 153
3.	Craig Biggio 143
4.	Jose Altuve 105
5.	Jimmy Wynn97
6.	George Springer79
7.	Carlos Lee74
8.	Glenn Davis72
9.	Alex Bregman67
10.	Morgan Ensberg65

MINUTE MAID PARK

ALL-TIME INSIDE-THE-PARK HOME RUNS

ASTROS: 43

5-10-62 Roman Mejias vs. Don Drysdale (LA) at HOU 8-26-63 John Bateman vs. Hank Fischer (MIL) at HOU 7-4-64.....Joe Gaines vs. Bob Friend (PIT) at HOU 6-12-66 Rusty Staub vs. Dick Ellsworth (CHI) at HOU 6-21-66 Sonny Jackson vs. Don Sutton (LA) at HOU 6-25-66 Sonny Jackson vs. Ray Washburn (STL) at HOU 8-19-66 Sonny Jackson vs. Milt Pappas (CIN) at HOU 7-30-67Jimmy Wynn vs. Jack Fisher (NY) at HOU 5-30-69Tom Griffin vs. Bob Moose at PIT 8-4-69..... Doug Rader vs. Ferguson Jenkins (CHI) at HOU 9-13-70Joe Morgan vs. Rick Kester (ATL) at HOU 6-29-71Cesar Cedeno vs. Phil Niekro (ATL) at HOU 9-2-71.....Cesar Cedeno vs. Claude Osteen (LA) at HOU 7-18-72 Cesar Cedeno vs. Reggie Cleveland (STL) at HOU 8-31-74 Doug Rader vs. Jim Lonborg at PHI 5-10-77 Wilbur Howard vs. Mike Krukow (CHI) at HOU 6-20-79 Denny Walling vs. Craig Swan (NY) at HOU 8-14-79 Joaquin Andujar vs. Bill Lee (MON) at HOU 8-25-82Art Howe vs. Ed Lynch (NY) at HOU 7-3-83.....Terry Puhl vs. Tom Niedenfuer (LA) at HOU 7-25-85 Glenn Davis vs. Dwight Gooden at NY 4-22-87 Bill Doran vs. David Palmer (ATL) at HOU 6-19-87Bill Doran vs. Orel Hershiser (LA) at HOU 6-30-90Franklin Stubbs vs. Darrel Akerfelds at PHI 8-26-91Ken Caminiti vs. Sid Fernandez (NY) at HOU 5-8-92.....Butch Henry vs. Doug Drabek at PIT 9-1-92.....Ken Caminiti vs. Cliff Brantley (PHI) at HOU 5-22-93 Ken Caminiti vs. Andy Benes at SD 9-14-93 Steve Finley vs. Gary Wayne at COL 7-3-94..... Ken Caminiti vs. Dan Plesac (CHI) at HOU 7-1-97.....Tim Bogar vs. Albie Lopez (CLE) at HOU 7-11-97Derek Bell vs. Marc Wilkins at PIT 8-29-98Bill Spiers vs. Jason Schmidt (PIT) at HOU 7-2-99.....Carl Everett vs. Scott Sullivan at CIN 9-27-00Tim Bogar vs. Jimmy Anderson at PIT 6-17-02Lance Berkman vs. Jose Cabrera at MIL 8-6-03.... Adam Everett vs. Pedro Feliciano (NYM) at HOU 8-20-11 ... Jose Altuve vs. Madison Bumgarner (SFG) at HOU 8-2-14......Jon Singleton vs. Brett Cecil (TOR) at HOU 4-3-18......Carlos Correa vs. Mike Wright Jr. (BAL) at HOU 5-14-19 George Springer vs. Buck Farmer (DET) at DET 7-23-19Yuli Gurriel vs. Mike Fiers (OAK) at HOU

9-20-20...George Springer vs. Taylor Widener (ARI) at HOU

OPPONENTS: 48

6-23-62	Richie Ashburn vs. Dean Stone at NY
4-22-63	Bill White (STL) vs. Ken Johnson at HOU
4-21-64	Chico Ruiz (CIN) vs. Larry Yellen at HOU
6-7-64	Bill Mazeroski vs. Bob Bruce at PIT
9-1-64	Richie Allen vs. Dick Farrell at PHI
5-23-65	Jim Hart (SF) vs. Ken Johnson at HOU
6-11-65	Johnny Callison vs. Jim Owens at PHI
6-22-65	Tony Gonzalez (PHI) vs. Bob Bruce at HOU
5-14-66	Bill White vs. Larry Dierker at PHI
	Richie Allen vs. Jim Owens at PHI
6-30-67	
	Manny Mota vs. Dan Schneider at PIT
7-23-67	Donn Clendenon vs. Carroll Sembera at PIT
9-20-68	Leo Cardenas (CIN) vs. Larry Dierker at HOU
4-17-69	Sonny Jackson (ATL) vs. Wade Blasingame at HOU
	Al Oliver (PIT) vs. Tom Griffin at HOU
7-1-69	Manny Mota vs. Denny Lemaster at LA
	Willie Davis (LA) vs. Larry Dierker at HOU
5-3-70	Lou Brock vs. Tom Griffin at STL
7-9-70	Willie Davis (LA) vs. Jack Billingham at HOU
8-8-70	Lee Pitlock vs. Wade Blasingame at SF
	Adolfo Phillips (MON) vs. Ron Cook at HOU
5-30-72	Johnny Bench (CIN) vs. Don Wilson at HOU
	Dal Maxvill vs. Larry Dierker at STL
8-18-72	Larry Bowa vs. Dave Roberts at PHI
8-30-72	Terry Harmon (PHI) vs. Jerry Reuss at HOU
	Merv Rettenmund vs. Don Wilson at CIN
	Jose Cruz vs. Ken Forsch at STL
	Johnnie LeMaster (SF) vs. Joe Sambito at HOU
	Omar Moreno (PIT) vs. Vern Ruhle at HOU
	Andre Dawson vs. Joe Niekro at MON
	Tom Nieto vs. Bob Knepper at STL
5-22-85	Marvell Wynne vs. Bob Knepper at PIT
	Von Hayes vs. Nolan Ryan at PHI
	Bill Almon vs. Charley Kerfeld at PIT
	J.D. Drew (STL) vs. Trever Miller at HOU
	Tony Womack (ARI) vs. Billy Wagner at HOU
	Mike Redmond (FLA) vs. Dave Mlicki at FLA
	Hee-seop Choi (FLA) vs. Tim Redding at FLA
	W. Bloomquist (SEA) vs. W. Rodriguez at HOU
5-19-08	Geovany Soto (CHC) vs. Brian Moehler at HOU
7-21-08	Freddy Sanchez (PIT) vs. Tim Byrdak at HOU
8-7-10	Rickie Weeks (MIL) vs. Brett Myers at MIL
	Delino DeShields Jr. (TEX) vs. Dallas Keuchel at TEX
	Rougned Odor (TEX) vs. Justin Verlander at HOU
8-5-20	Kole Calhoun (ARI) vs. Lance McCullers Jr,. at ARI

AS	STROS LE	EAGUE ST	ATISTICAL LEADERS		
BATTING	NO.	YEAR	MELLE THE HE	NO.	YEAR
BATTING AVERAGE	MRK	HAME.	WALKS	HE R LIE	SIND II MIN
Jose Altuve (AL)	341	2014	Joe Morgan	97	1965
Jose Altuve (AL)	338	2016	Jimmy Wynn		
Jose Altuve (AL)	346	2017	Joe Morgan*		
Yuli Gurriel (AL)	319	2021	Jeff Bagwell		
RUNS			Alex Bregman (AL)	119	2019
eff Bagwell	104	1994	STRIKEOUTS		
Craig Biggio	123	1995	Jimmy Wynn	137	1967
Traig Biggio	146	1997	Lee May		
eff Bagwell	143	1999	Chris Carter (AL)	212	2013
eff Bagwell	152	2000	STOLEN BASES		
HITS			Craig Biggio	39	1994
lose Cruz*	189	1983	Michael Bourn		
ose Altuve (AL)			Michael Bourn		
ose Altuve (AL)			Jose Altuve (AL)		
ose Altuve (AL)	216	2016	Jose Altuve (AL)	38	2015
ose Altuve (AL)	204	2017	EXTRA BASE HITS		
OOUBLES			Jeff Bagwell	73	1994
Rusty Staub	44	1967	SLUGGING PCT.		
Cesar Cedeno			Jeff Bagwell	750	1004
Cesar Cedeno*	39	1972		/ 30	1994
Traig Biggio*	44	1994	OPS		
eff Bagwell	48	1996	Jeff Bagwell	1.201	1994
Traig Biggio	51	1998	WINS ABOVE REPLAC	EMENT	
Craig Biggio			Dickie Thon	7.4	1983
.ance Berkman			Jeff Bagwell	8.2	1994
ance Berkman*			Jeff Bagwell	7.4	1999
Aiguel Tejada			Jose Altuve (AL)		
Alex Bregman (AL)	51	2018	Bregman (AL)	8.4	2019
RIPLES			GAMES PLAYED		
loe Morgan, Roger Metzger*			Enos Cabell*	162	1978
Roger Metzger			Bill Doran	162	1987
Craig Reynolds*			J.Bagwell, S.Finley, C.Biggio*	162	1992
Dickie Thon			J.Bagwell, C.Biggio*		
Steve Finley			J.Bagwell, C.Biggio*		
(yle Tucker	6	2020	Jeff Bagwell*		
HOME RUNS		<u> </u>	Carlos Lee*		
none			George Springer (AL)*	162	2016
RBI			AT-BATS		
eff Bagwell	116	1994	Enos Cabell		
ance Berkman	128	2002	Jose Altuve (AL)	638	2015
TOTAL BASES			PLATE APPEARANCES	5	
eff Bagwell	300	1994	Craig Biggio		
HIT BY PITCH			Craig Biggio		
Glenn Davis	0	1000	Craig Biggio		
Jenn Davis Jeff Bagwell			Craig Biggio		
Craig Biggio			Craig Biggio		
Liary Diggio		1993	George Springer (AL)	744	2017

Craig Biggio......1996 Craig Biggio......1997

Craig Biggio......282001

.....2003

^{*} Tied for lead, ^-denotes Rookie

⁺NL Leaders unless otherwise indicated

THE W	ASTROS LEAG	UE ST	TATISTICAL LEADERS
PITCHING	NO.	YEAR	DE LIMITATION OF THE HE
EARNED RUN AVER			HIT BATSMEN
J.R. Richard	2.71	1979	Jack Billingham
Nolan Ryan			Jerry Reuss
Mike Scott	2.22	1986	Nolan Ryan
Nolan Ryan			Darryl Kile
Danny Darwin			•
Roger Clemens			Darryl Kile*
Roy Oswalt			Charlie Morton, Mike Fiers (AL)
Gerrit Cole (AL)			Charlie Morton (AL)*
Justin Verlander (AL)	1.75	2022	HOME RUNS ALLOWED
SHUTOUTS			Jose Lima
Joe Niekro*			Woody Williams
Mike Scott, Bob Knepper*			Brandon Backe
Pete Harnisch			
Dallas Keuchel (AL)*	2	2015	RUNS ALLOWED
Gerrit Cole (AL)*			Bob Knepper*
Framber Valdez (AL)*		2022	Jose Lima
Dallas Keuchel (AL)			EARNED RUNS ALLOW
Dallas Keuchel (AL)	5	2014	Jose Lima
Framber Valdez (AL)	3	2022	Brandon Backe
STRIKEOUTS			WINS ABOVE REPLACE
J.R. Richard			-
J.R. Richard			Mike Scott
Mike Scott			Roger Clemens
Nolan Ryan			Roy Oswalt
Nolan Ryan			Dallas Keuchel (AL)
Justin Verlander (AL)			Gerrit Cole (AL)
Gerrit Cole (AL)	326	2019	WHIP
VICTORIES Joe Niekro*			Ken Forsch
			Don Sutton
Mike Scott			Mike Scott
Mike Hampton			Danny Darwin
Roy Oswalt			,
Dallas Keuchel (AL) Justin Verlander (AL)			Dallas Keuchel (AL)
Justin Verlander (AL)			Justin Verlander (AL)
WINNING PERCENT		2022	Justin Verlander (AL)
Mark Portugal		1993	Justin Verlander (AL)
Mike Hampton			SAVES
^Roy Oswalt			Hal Woodeshick
Roger Clemens			Fred Gladding
Charlie Morton (AL)			Jose Valverde
Justin Verlander (AL)	818 (18-4)	2022	
APPEARANCES			Roberto Osuna (AL)
Juan Agosto			INNINGS PITCHED
Joe Boever	81	1992	Mike Scott
WALKS		Second Second	Dallas Keuchel (AL) Justin Verlander (AL)
Jerry Reuss			
J.R. Richard			Framber Valdez (AL)
J.R. Richard			AV.
J.R. Richard	141	1978	* Tied for lead, ^-denotes Rook
Nolan Ryan	98	1980	+NL Leaders unless otherwise
Nolan Ryan			
Darryl Kile			
Lucas Harrell (AL)			
Lance McCullers Jr	/6	2021	

HE DYNASTY GOLDEN ON HOUSTON ASTROS GOLDEN ON HOUSTON ASTROS PU A MPS

METALA IN THE	NO.	YEAR
HIT BATSMEN		
Jack Billingham	16	1971
Jerry Reuss		
Nolan Ryan	8	1982
Darryl Kile		
Darryl Kile*		
Charlie Morton, Mike Fiers (A		
Charlie Morton (AL)*		2018
HOME RUNS ALLOWE	ED	
Jose Lima	48	2000
Woody Williams		
Brandon Backe	36	2008
RUNS ALLOWED		
Bob Knepper*	119	1985
Jose Lima		2000
EARNED RUNS ALLO	WED	
Jose Lima	145	2000
Brandon Backe	112	2008
WINS ABOVE REPLAC	EMENT	
Mike Scott	8.4	1986
Roger Clemens		
Roy Oswalt		
Dallas Keuchel (AL)		
Gerrit Cole (AL)	7.4	2019
WHIP		
Ken Forsch		
Don Sutton		
Mike Scott		
Danny Darwin		
Dallas Keuchel (AL)		
Justin Verlander (AL)		
Justin Verlander (AL)		
Justin Verlander (AL)	0.830	2022
SAVES		
Hal Woodeshick		
Fred Gladding		
Jose Valverde		
Roberto Osuna (AL)	38	2019
INNINGS PITCHED		
Mike Scott		
Dallas Keuchel (AL)		
Justin Verlander (AL)		
Framber Valdez (AL)	201.1	2022

- * Tied for lead, ^-denotes Rookie
- +NL Leaders unless otherwise indicated

HOUSTON 20-GAME WINNERS								
I X BUILDYN	W-L	ERA	IP	H !	R	ER	BB	so
1969 Larry Dierker	20-13	2.33	305.1	240	97	79	72	232
1976J.R. Richard	20-15	2.75	291.0	221	105	89	151	214
1979Joe Niekro	21-11	3.00	263.2	221	102	88	107	119
1980Joe Niekro	20-12	3.55	256.0	268	119	101	79	127
1989Mike Scott	20-10	3.10	229.0	180	87	79	62	172
1999 Mike Hampton	22-4	2.90	239.0	206	86	77	101	177
1999 Jose Lima	21-10	3.58	246.1	256	108	98	44	187
2004Roy Oswalt	20-10	3.49	237.0	233	100	92	62	206
2005Roy Oswalt	20-12	2.94	241.2	243	85	79	48	184
2015Dallas Keuchel								
2019Gerrit Cole	20-5	2.50	212.1	142	66	59	48	326
2019 Justin Verlander.								

NO-HIT GAMES

BY HOUSTON PITCHERS: 13

1963	Don Nottebart vs. Philadelphia, May 174-1 Catcher: John Bateman
1964	Ken Johnson vs. Cincinnati, April 23Lost 1-0 Catcher: Jerry Grote
1967	Don Wilson vs. Atlanta, June 182-0 Catcher: Dave Adlesh
1969	Don Wilson at Cincinnati, May 14-0 Catcher: Don Bryant
1976	Larry Dierker vs. Montreal, July 96-0 Catcher: Ed Herrmann
1979	Ken Forsch vs. Atlanta, April 76-0 Catcher: Alan Ashby
1981	Nolan Ryan vs. Los Angeles, Sept. 265-0 Catcher: Alan Ashby
1986	Mike Scott vs. San Francisco, Sept. 252-0 Catcher: Alan Ashby
1993	Darryl Kile vs. New York, Sept. 87-1 Catcher: Scott Servais
2003	Oswalt, Munro, Saarloos, Lidge, Dotel, Wagner at New York (AL), June 118-0 Catcher: Brad Ausmus
2015	Mike Fiers vs. Los Angeles (NL), Aug. 213-0 Catcher: Jason Castro
2019	Sanchez, Harris, Biagini, Devenski vs. Seattle, Aug. 3
	Catcher: Martín Maldonado
2019	Verlander at Toronto, Sept. 12-0 Catcher: Robinson Chirinos
2022	Javier, Neris, Pressly at NYY, June 253-0 Catcher: Martín Maldonado

PITCHED AGAINST HOUSTON: 5

1963	Juan Marichal at San Francisco, June 15 1-0
	Catcher: Ed Bailey
1969	Jim Maloney at Cincinnati, April 3010-0
	Catcher: Johnny Bench
1997	Francisco Cordova (9.0)/Ricardo Rincon (1.0)
	at Pittsburgh, July 123-0
	Catcher: Jason Kendall
2008	CHI's (NL) Carlos Zambrano (9.0) at Miller Park in
	Milwaukee, Sept. 14 5-0
	Catcher: Geovany Soto
2012	Matt Cain (perfect game) at San Francisco, June
	1310-0
	Catchar Pustar Dasay

6	SY HU	0210	אי		
D	ATE	OPP	BATTER	PLAYERS INVOLVED	_
7/	/16/71	NYM	C. Jones	Morgan/Metzger/Rader	No + L
9/	/17/71	CIN	Chaney	Morgan/Metzger/Mayberry	N N
4/	/6/78	@CIN	Driessen	Sambito/Ferguson/Metzger	00 5
				Cabell/Metzger	S
4,	/21/78	@LAD	Cey	Watson/Metzger	-
9/	/15/87	@LAD	Garner	Doran/Reynolds/Davis	
9/	/21/90	@ATL	Cabrera	Caminiti/Rohde/Simms	
4/	/16/91	@ATL	Heath	Caminiti/Candaele/Bagwell	z
8/	/4/91	LAD	Griffin	Simms/Caminiti/Cedeno	EASO
8/	/19/04	@PHI	Pratt	Ensberg/Kent/Lamb	
5/	/23/15	@DET	Kinsler	Villar/Altuve/Carter	2022
1					

BY OF	PONI	ENTS		
DATE	OPP	BATTER	PLAYERS INVOLVED	_
5/17/64	PHI	Grote	Hernstein/Wine/Hernstein/Triandos	_
4/15/65	@NYM	Wynn	Lewis/Cannizzaro/McMillian	STS
5/30/69	@PIT	Edwards	Oliver/Mazeroski/Oliver/	2023 DPPONENTS
			Sanguillen	2
6/3/72	@MON	Helms	Humphrey/Bailey/Jorgensen/Bailey	0
5/8/77	@STL		Tyson/Kessinger/Hernandez	
8/16/88	@STL	Pankovits	Pendleton/Oquendo/Pagnozzi	
4/9/89	SD	Caminiti	Salazar/Alomar/Clark/Parent	
5/18/16	@CWS	Springer	Frazier/Lawrie/Abreu	, SQ
4/19/18	@SEA	Gattis	Seager/Canó/Vogelbach	800
5/22/19	vs. CWS	Marisnick	Moncada,/Sanchez/Abreu	HISTORY AND RECORDS

© HOUSTON * ASTROS - GOLDEN & REIGNINGCHAMPS 2022 & ALL-TIME MONTH-BY-MONTH

Y IS THE HEAD COVY WE'RE WEIGHT

CEMENT THE DY GOLDEN ERA 😞 00 🖘 00 HO

	2022	AII-	Time Hi	gh	AII-	Time Lo	w	All-Time	Total
Month	W-L PCT	W-L	PCT	Year	W-L	PCT	Year	 W-L	PCT
April	. 11-10, .524	13-5	722	1980	 4-20	167	1969	 .638-676	485
May	21-8, .724	20-6	769	1969	 9-20	310	2010	 .821-850	491
June	16-9, .640	20-8	714	1979	 8-21	276	1975	 .804-808	500
July	19-9, .679	22-7	759	2005	 3-24	111	2012	 .780-796	498
Aug	. 17-11, .607	22-7	759	1998	 5-22	185	2012	 .881-832	514
Sept	18-8, .692	21-6	778	2018	 7-20	259	2013	 .816-784	510
Oct	4-1, .800	5-0	. 1.000	1986	 0-3	000	1972	 63-49	562

DOUBLEHEADERS ALL-TIME						
	HOME W-L-S	ROAD W-L-S	TOTAL W-L-S			
Atlanta	5-1-4	4-11-4	9-12-8			
Baltimore	0-0-0	1-0-0	1-0-0			
Chicago (AL)	0-0-0	0-0-1	0-0-1			
Chicago (NL)	3-0-3	4-6-9	7-6-12			
Cincinnati	2-0-3	3-10-15	5-10-18			
Colorado	0-0-0	0-2-0	0-2-0			
Detroit	0-0-0	0-0-1	0-0-1			
Florida	0-0-1	0-0-0	0-0-1			
Los Angeles (AL)	0-0-1	0-1-0	0-1-1			
Los Angeles (NL)	0-3-0	2-4-1	2-7-1			
Milwaukee	0-0-0	0-1-0	0-1-0			
Minnesota	0-0-0	1-0-0	1-0-0			
Montreal	0-0-1	2-2-4	2-2-5			
New York (AL)	1-0-0	0-0-1	1-0-1			
New York (NL)	5-0-2	8-10-12	13-10-14			
Oakland	1-0-0	0-1-1	1-1-1			
Philadelphia	2-3-1	0-5-5	2-8-6			
Pittsburgh	0-2-2	4-9-10	4-11-12			
St. Louis	1-0-3	0-2-6	1-2-9			
San Diego	4-1-4	4-4-5	8-5-9			
San Francisco	0-1-7	3-9-11	3-10-18			
TOTALS	24-11-32	35-77-86	59-88-118			

g	
* · · · · · · · · · · · · · · · · · · ·	1.00
OCT DECENT ACTROC CWEEDS IN HOUSTON	

MOST RECENT ASTROS SWEEPS IN HOUSTON							
TEAM	2 GAMES	3 GAMES	4 GAMES				
ARI	6/11-12/14						
ATL	5/9-10/17	9/28-30/90	8/2-5/90				
BAL		6/21-23/21					
BOS		7/21-23/15					
CHC		5/21-23/12	6/4-6/76				
CIN		8/30-9/1/05	7/7-10/03				
COL	8/17-18/20	6/20-22/05					
CWS			6/17-20/21				
DET		5/13-15/19	5/5/22-5/8/22				
KC		6/29-7/1/15					
LAA	7/22-24/16	7/1/22-7/3/22					
LAD		8/21-23/15	6/1-4/89				
MIA/FLA		5/2-4/03					
MIL		7/30-8/1/10	8/10-13/98				
MIN		8/23/22-8/25/22					
NYM	6/21-22/22	9/2-3/17	6/24-27/65				
NYY	7/21/22 (DH)	4/8-10/19					
OAK		8/12-14/22					
PHI		7/25-27/05	9/4-7/09				
PIT		8/29-31/11	9/8-11/08				
SD *		5/8-10/09	8/2-5/85				
SEA		5/2-4/22	9/5-8/19				
SF	5/22-23/18	7/17-19/98	8/11-14/08				
STL		8/30-9/1/10	9/21-9/24/06				
TB	6/15-16/21	6/6-8/03					
TEX	9/17-18/19	7/23-25/21	5/13-16/21				
TOR		6/10-12/05	5/14-17/15				
WSH/MO	N	8/3-5/01	7/24-27/97				
*Houstor	n swept a five-c	game series from S	San Diego in				

*Houston swept a five-game series from San Diego Houston from 6/19-22/69

LAST TIME ASTROS WERE SWEPT AT HOME

LAST TIME ASTROS WERE SWEPT AT HOME						
TEAM	2 GAMES	3 GAMES	4 GAMES			
ARI		8/17-19/12				
ATL		6/10-12/11	7/16-19/92			
BAL		6/28-30/21				
BOS		7/1-3/11				
CHC		8/14-16/06	6/14-17/04			
CLE		5/19-21/17				
CIN		9/16-18/13	6/24-27/99			
DET		4/12-14/21	5/2-5/13			
KC		4/15-17/14				
LAA		6/28-30/13				
LAD	7/28-29/20					
MIA		7/25-27/14				
MIL		9/2-4/11				
NYY		9/27-29/13				
NYM		4/6-8/84				
OAK		5/24-26/13				
PHI		4/9-11/10				
PIT	1/2/20	6/14-16/11	4/7-10/83			
STL	8/16-17/16	7/7-9/06	6/3-6/68			
SD		5/21-23/01				
SF		8/28-30/12	7/25-27/75			
SEA		6/30-7/2/14	8/9-12/18			
TB		6/24-26/11				
TEX		7/27-29/18	8/9-12/13			
WSH/MON	4/29-30/14	8/8-10/95	8/6-9/12			

1	MOST	RECENT	ASTROS	SWEEPS	ON TH	E ROAD

ASTROS FRONT OFFICE

ASTROS COACHING STAFF

HOUSTON

SCOUTING + PLAYER DEVELOPMENT

2022 SEASON IN REVIEW

2023 OPPONENTS

HISTORY AND RECORDS

SPRING TRAINING

MEDIA INFORMATION

MOSTI	ECEIVI ASI	NOS SINEEL S O	W IIIL NOAD
TEAM	2 GAMES	3 GAMES	4 GAMES
ARI	5/30-31/16	6/2-4/95	6/19-21/64**
ATL	7/4-5/17	6/2-4/95	6/19-21/64**
CHC		5/30-6/01/11	
CIN		8/30-9/1/04	6/7-10/08
COL	8/19-20/20		
CWS		4/20-22/18	
DET		9/12/22-9/14/22	
KC		9/13-15/19	
LAA	5/4-5/19	8/24-26/18	5/31-6/3/13
LAD		5/9-11/08	
MIA/FLA		5/15-17/17	
MIN		5/10/22-5/12/22	
NYM	6/28-29/22	4/9-11/93	9/13-15/63
OAK	4/14/17	5/30-31-6/1/22	4/1-4/21
PHI		9/25-27/06	8/23-26/10
PIT		8/25-27/06	7/18-20/05
STL	6/14-15/16	5/11-13/10	
SD		4/27-29/15	8/14-17/80
SEA	9/24-25/19	7/22-24/22	
SF	8/6-7/18	9/18-20/01	
TB		9/19-21/22	
TEX	8/30-31/22	9/25-27/17	6/7-10/18
WSH/MO	N	5/4-6/01	

LAST TIME ASTROS WERE SWEPT ON THE ROAD

		WEKE SWEPT O	
TEAM	2 GAMES	3 GAMES	4 GAMES
ARI		8/28-30/09	7/20-22/12
ATL		8/3-5/12	5/5-8/05
BAL		6/17-19/08	
BOS			4/25-28/13
CHC		6/29-7/1/12	6/23-25/67
CIN		6/17-19/19	5/21-24/04
CLE			9/19-22/13
COL		8/22-24/11	5/28-31/12
CWS		8/8-10/17	
DET		7/29-31/16	
KC		6/7-9/13	
LAA			9/4-6/20
LAD		8/12-14/11	6/14-17/84
MIA/FLA		9/16-18/08	7/7-10/11
MIL		7/30-8/1/12	
MIN		8/2-4/13	
NYY		6/11-13/10	
NYM		10/2-4/09	6/2-5/75
OAK		7/25-27/22	9/8-10/17
PHI		8/5-7/14	
PIT		4/24-26/07	7/2-7/512
SD		8/21-23/20	8/6-9/92
SF		7/13-15/12	6/20-22/86
STL		9/18-20/12	8/18-21/83
TB		7/10-12/15	
TEX		5/21-23/21	9/14-17/15
TOR		6/5-7/15	
WSH/MON	l 6/17-18/14	5/19-21/00	
5. 10.0			

YEAR 1962 1963 1964 1965 1966 1967 1968 1969* 1970 1971 1972 1973 1974 1975 1976 1977 1978 1979 1980 1981*** 1982 1983 1984 1985 1986 1987	64				
1963 1964 1965 1966 1967 1968 1970 1971 1972 1973 1974 1975 1976 1977 1978 1978 1981*** 1982 1983 1984 1985 1986	66 96 66 97 65 97 72 90 69 93 72 90 81 81 79 83 84 69 82 80 81 81 81 81 79 83 79 83 84 97 80 82 89 73 93 70 28 29 33 20 77 85 85 77 80 82 83 79 86 82 87 996 66				Harry Craft Luman Harris (5-8) Luman Harris Grady Hatton Grady Hatton Grady Hatton (23-38 14 GB) Harry Walker (49-52) Harry Walker Harry
1964 1965 1966 1966 1967 1968 1970 1971 1972 1973 1974 1975 1976 1977 1978 1979 1980 1981 1982 1983 1984 1985 1986 1987	66		9		
1965 1966 1967 1968 1969* 1970 1971 1972 1973 1974 1975 1976 1977 1978 1979 1980 1981** 1982 1983 1984 1985 1986	65 97 72 90 69 99 81 81 79 83 84 69 82 80 81 81 64 97 80 82 81 81 74 88 89 73 93 70 28 29 33 20 77 85 85 77 80 82 85 77 80 82 87 85 88 99 89 79 80 82 81 81 82 81 83 79 84 85 85 77 86 82 87 85 88 99 89 99 80 82 81 99 82 99 83 99 84 99 85 99 86 99 87 99 87 99 88 99 89 99 89 99 89 99 89 99 80 82 80 82 80 82 80 99 80 90 80 90 80 90 80 90 80		9	32.032.5	Luman Harris (5-8) Luman Harris Luman Harris Grady Hatton Grady Hatton (23-38 14 GB) Harry Walker Harry Walke
1966 1967 1968 1970 1971 1972 1973 1974 1975 1976 1977 1978 1979 1980 1981*** 1982	72			23.0	Luman Harris Grady Hatton Grady Hatton Grady Hatton Grady Hatton (23-38 14 GB) Harry Walker (49-52) Harry Walker Salty Parker (1-0) Leo Durocher (16-15) Leo Durocher Preston Gomez Preston Gomez Preston Gomez Bill Virdon Bob Lillis
1966 1967 1968 1970 1971 1972 1973 1974 1975 1976 1977 1978 1979 1980 1981*** 1982	72			23.0	Grady Hattor Grady Hattor Grady Hattor Grady Hatton (23-38 14 GB Harry Walker (49-52) Harry Walker Debut Durocher (16-15) Leo Durocher (16-15) Leo Durocher (16-17) Heo Durocher (16-18) Bill Virdor
1968 1969* 1970 1971 1972 1973 1974 1975 1976 1977 1978 1978 1980 1981*** 1982 1983 1984 1985 1986	729081817983846982808281817488897339370282933207785857785857786082837996666669		10		Grady Hatton (23-38 14 GB Harry Walker (49-52) ———————————————————————————————————
1969* 1970 1971 1972 1973 1974 1975 1976 1977 1978 1978 1980 1981** 1982 1983 1984 1985 1986	81		5*4444	12.0	Harry Walker (49-52) Harry Walker Harry Walker Harry Walker Harry Walker Harry Walker For Salty Parker (1-0) Leo Durocher (16-15) Leo Durocher (16-15) Leo Durocher (16-16) Preston Gomez (47-80, 38 GB Bill Virdon (17-17) Bill Virdor
1970 1971 1972 1973 1974 1975 1976 1977 1978 1979 1980 1981** 1982 1983 1984 1985 1986	79		4		
1970 1971 1972 1973 1974 1975 1976 1977 1978 1979 1980 1981*** 1982 1983 1984 1985 1986	79		4		Harry Walker Harry Walker Harry Walker Harry Walker (67-54 9 GB) Salty Parker (1-0) Leo Durocher (16-15) Leo Durocher Preston Gomez Preston Gomez Preston Gomez Preston Gomez Hill Virdon Bill Virdon (49-62, 13 GB) Bob Lillis
1971 1972 1973 1974 1975 1976 1977 1978 1979 1980 1981*** 1982 1983 1984 1985 1986 1987	79		T-44463	17.021.043.522.017.021.0	Harry Walker Harry Walker (67-54 9 GB) Salty Parker (1-0) Leo Durocher (16-15) Leo Durocher (16-15) Preston Gomez Preston Gomez (47-80, 38 GB) Bill Virdon (49-62, 13 GB) Bob Lillis Bob Lillis
1972 1973 1974 1975 1976 1977 1978 1980 1981*** 1982 1983 1984 1984 1986 1987	82	549 506 500 398 494 500 457 549 571 491 623 475 525 495 525 496 593 593	2	10.517.021.043.522.017.017.015+1	Harry Walker (67-54 9 GB) Salty Parker (1-0) Leo Durocher (16-15)
1974 1975 1976 1977 1978 1979 1980 1981** 1982 1983 1984 1985 1986 1987	81 81 64 97 80 82 81 81 74 88 89 73 93 70 28 29 33 20 77 85 85 77 85 85 77 80 82 83 79 96 66 66	500 398 494 500 494 550 457 549 571 491 623 475 525 494 512 593	4	21.043.522.017.021.0	Leo Durocher (16-15) Leo Durocher Leo Durocher Preston Gomez (47-80, 38 GB) Bill Virdon (17-17) Bill Virdon Bill Sill Virdon Bill Sill Sill Sill Sill Sill Sill Sill
1974 1975 1976 1977 1978 1979 1980 1981** 1982 1983 1984 1985 1986 1987	81 81 64 97 80 82 81 81 74 88 89 73 93 70 28 29 33 20 77 85 85 77 85 85 77 80 82 83 79 96 66 66	500 398 494 500 494 550 457 549 571 491 623 475 525 494 512 593	4	21.043.522.017.021.0	Leo Durocher Preston Gomez Preston Gomez (47-80, 38 GB) Bill Virdon (17-17) Bill Virdon (49-62, 13 GB) Bob Lillis Bob Lillis
1974 1975 1976 1977 1978 1979 1980 1981** 1982 1983 1984 1985 1986 1987	81 81 64 97 80 82 81 81 74 88 89 73 93 70 28 29 33 20 77 85 85 77 85 85 77 80 82 83 79 96 66 66	500 398 494 500 494 550 457 549 571 491 623 475 525 494 512 593	4	21.043.522.017.021.0	Preston GomezPreston Gomez (47-80, 38 GB) Bill Virdon (17-17) Bill Virdor Bill Virdo
1975 1976 1977 1978 1978 1980 1981** 1982 1983 1984 1985 1986 1987	8082 8181 7488 8973 9370 2829 3320 7785 8577 8082 8379 9666	494 500 457 549 571 491 623 475 525 5525 593 593	6	43.522.0 17.01.5+1 8+1 12.0 6.0 12.0 12.0	Preston Gomez (47-80, 38 GB) Bill Virdon (17-17) Bill Virdon (49-62, 13 GB) Bob Lillis (28-23) Bob Lillis Bob Lillis
1976 1977 1978 1979 1980 1981** 1982 1983 1984 1985 1986 1987	80828174888970282933207785857785857785996666666	494 500 457 549 571 491 623 475 525 494 512	3351	22.0 17.0 21.0 1.5 +1 8 +1 12.0 6.0 12.0	Bill Virdon (17-17) Bill Virdon (49-62, 13 GB) Bob Lillis (28-23) Bob Lillis Bob Lillis
1977 1978 1979 1980 1981** 1982 1983 1984 1985 1986 1987	818181897393702829332077858577859966666	500457549571491623475475494512593	3 213 15 35 T-2	17.0 21.01.5 +1 8 +1 12.0 6.012.0	Bill Virdon (49-62, 13 GB) Bob Lillis (28-23) Bob Lillis Bob Lillis
1977 1978 1979 1980 1981** 1982 1983 1984 1985 1986 1987	818181897393702829332077858577859966666	500457549571491623475475494512593	3 213 15 35 T-2	17.0 21.01.5 +1 8 +1 12.0 6.012.0	Bill Virdon (49-62, 13 GB) Bob Lillis (28-23) Bob Lillis Bob Lillis
1979 1980 1981** 1982 1983 1984 1985 1986 1987	74 88 89 73 93 70 28 29 33 20 77 85 85 77 80 82 83 79 96 66	457549571491623475475494512593	5 13 15 55	21.0 1.5 +1 8 +1 12.0 6.0 12.0 12.0	Bill Virdon Bill Virdon Bill Virdon Bill Virdon Bill Virdon Bill Virdon (49-62, 13 GB) Bob Lillis Bob Lillis Bob Lills
1980 1981** 1982 1983 1984 1985 1986 1987	9370 2829 3320 7785 8577 8082 8379 9666	571 .491 623 475 525 494 512	1 3 15 5	+1 8 +1 12.0 6.0 12.0	Bill Virdon Bill Virdon Bill Virdon Bill Virdon Bill Virdon (49-62, 13 GB) Bob Lillis (28-23) Bob Lillis Bob Lillis Bob Lillis
1981** 1982 1983 1984 1985 1986 1987	28 29 33 20 77 85 85 77 80 82 83 79 96 66	491 623 475 525 494 512	3 5 3 T-2	8 +1 12.0 6.0 12.0	Bill Virdon Bill Virdon Bill Virdon (49-62, 13 GB) Bob Lillis (28-23) Bob Lillis Bob Lillis Bob Lillis
1982 1983 1984 1985 1986 1987	33 20 77 85 85 77 80 82 83 79 96 66	623 475 525 494 512	1 5 3 T-2 T-3	+1 12.0 6.0 12.0	Bill Virdon Bill Virdon (49-62, 13 GB) Bob Lillis (28-23) Bob Lillis Bob Lillis
1983 1984 1985 1986 1987	77 85 85 77 80 82 83 79 96 66	475 525 494 512	5 3 T-2 T-3	12.0 6.0 12.0	Bill Virdon (49-62, 13 GB) Bob Lillis (28-23) Bob Lillis Bob Lillis Bob Lillis
1983 1984 1985 1986 1987	85 77 80 82 83 79 96 66	525 494 512	3 T-2 T-3	6.0 12.0	Bob Lillis (28-23)Bob LillisBob LillisBob LillisBob Lillis
1984 1985 1986 1987	80 82 83 79 96 66	494 512 593	T-2 T-3	12.0 12.0	Bob Lillis Bob LillisBob LillisBob Lillis
1984 1985 1986 1987	80 82 83 79 96 66	494 512 593	T-2 T-3	12.0 12.0	Bob Lillis Bob LillisBob Lillis
1986 1987	96 66	593	T-3 1	12.0	Bob Lillis
1987			1		
	76 86				Hal Lanier
1988					Hal Lanier
1989					Hal Lanier
1969	75 87	331 463	⊃ T₌⊿	0.0 16 0	Art Howe
1991	65 97	401	1	29.0	Art Howe
1992	81 81	500	4	17.0	Art Howe
1993	85 77	525	3	19.0	Art Howe
1994***					Terry Collins
1995					Terry Collins
1996 1997					Terry Collins
1998	102 60	319 630	! 1	+3.0 ±12.5	Larry Dierkei
1999	97 65	599	1	⊥1 5	Larry Dierker
2000	72 90	444	4	23.0	Larry Dierker Larry Dierker Larry Dierker Jimy Williams
2001	93 69	574	T-1	****0	Larrý Dierker
2002	84 78	519	2	13.0	Jimy Williams
2003					Jimy Williams
2004#					Jimy Williams (44-44, 10.5 GB) Phil Garner (48-26)
2005#	89 73	549	2	11.0	Phil Garner (48-26) Phil Garner (48-26)
2006	82 80	506	2	1.5	Phil Garner
2007	73 89	451	4	12.0	Phil Garner (58-73, 9 GB)
					Cecil Cooper (15-16)
2008	86 75	534	3	11.0	Cecil Cooper (15-16) Cecil CooperCecil Cooper
2009	74 88	457	5	17.0	Cecil Cooper (70-79, 16.5 GB)
2010	76 06	460	4	15.0	Dave Clark (4-9)
2010	70 00 56 106	409 346	4	40.0	Brad Mills
2011	55 107	340	6	42.0	Brad Mills (39-82, 27.5 GB)
	33 107	15 .0			Tony DeFrancesco (16-25)
2013					Bo Porter
2014	70 92	432	4	28.0	Bo Porter (59-79, 25 GB)
		/	1 - /		Tom Lawless (11-13)
2015#	86 76	531	2	2.0	AJ Hinch
2016					AJ Hinch
2017^\$ 2018^					AJ Hinch AJ Hinch
2019^					AJ Hinch
2020#					Dusty Baker
2021^	95 67	586	1	(5.0)	Dusty Baker
2022^\$	106 56	654`			Dustý Baker
Totals	48314820	501			

⊕ HOUSTON *ASTROS < GOLDEN

MANAGERIAL CAREER RECORDS

HEAVY IS THE HEAD THE WEIGHT THE WEIGHT

CAREER RECORDS
1. Bill Virdon 544-522 (.510)
(1975-82)
2. AJ Hinch481-329 (.594)
(2015-19)
3. Larry Dierker435-348 (.556)
(1997-01)
4. Art Howe
(1989-1993) 5. Harry Walker 355-353 (.501)
(1968-72)
6. Phil Garner 277-252 (.524)
(2004-2007)
7. Bob Lillis
(1982-85)
8. Hal Lanier254-232 (.523)
(1986-88)
9. Dusty Baker 230-154 (.599)
(2020-22)
10. Terry Collins 224-197 (.532)
(1994-96)
11. Jimy Williams 215-197 (.522) (2002-04)
12. Harry Craft 191-280 (.406)
(1962-64)
13. Cecil Cooper 171-170 (.501)
(2007-09)
14. Brad Mills 171-274 (.384)
(2010-12)
15. Grady Hatton 164-221 (.426)
(1966-68)
16. Preston Gomez 128-161 (.443)
(1974-75)
17. Bo Porter 110-190 (.367)
(2013-14) 18. Leo Durocher 98-95 (.508)
(1972-73)
19. Luman Harris70-105 (.400)
(1964-65)
** Salty Parker was 1-0 as the
interim manager in 1972.
**Cecil Cooper was 15-16 as the
interim manager in 2007.
** Dave Clark was 4-9 as the interim
manager in 2009.
** Tony DeFrancesco was 16-25 as
the interim manager in 2012.

CHART SYMBOLS

*Start of Divisional Play (NL West)

** Tom Lawless was 11-13 as the interim manager in 2014.

**1981 Totals Reflect 1st & 2nd Half Standings

***Divisional Realignment (NL Central)

****Tied St. Louis for first place in NL Central

#Earned Wild Card Berth

^Won AL West

\$Won World Series

NIK NIK	HEAD LOVE WE'RE USED TO		THRY WERRS THE DULLT A LE	NASTY	GOLDEN ERA S	ASTROS FRONT OFFICE
	BEST	NON	I/LOST RECORDS	BY GA	ME	PRONT
G	W-L YEAR(S)	G	W-L YEAR(S)	G	W-L YEAR(S)	
1	1-0(32 times)	62	43-19 2017	123	78-45 2019, 2022	
2	2-0(18 times)	63	44-19 2017	124	79-45 2022	A H
3	3-0(8 times)	64	44-20 2017	125	80-45 2022	ASTROS COACHING STAFF
4	4-0(68,87,01,21)	65	44-21(17,19)	126	81-45 2022	ASTR
5	5-01987	66	44-22 (17, 19)	127	81-46 2019, 2022	OA .
6	6-0	67	45-22 (17,19)	128	81-47 2019, 2022	· ·
7	6-1(87,88,18,21)	68	46-22 2019	129	82-47 2019, 2022	
8	7-11988	69	46-23 (17,19)	130	83-47 2019. 2022	
9	7-2(72,80,87,88,03,18)	70	47-23 2019 48-23 2019	131	84-472019, 2022	-
10	8-2(72,18)	71 72		132	85-47 2019, 2022	HOUSTON
11 12	9-2(72,18)	72 73	48-24 (17,19) 49-24 2017	133	86-47 2019 87-47 2019	ASTI
	9-3(72,18)	73 74		134		-
13 14	9-4(8 times)		50-24 2017	135	87-48 2019, 2022	
15	10-4(72,79,86,88,06,18)	75 76	50-25 2017 51-25 2017	136	88-48 2019	
16	11-4(72,79)	76 77		137	88-49 2019, 2022	ż
17	12-4	77 78	52-25 2017 52-26 2017	138	89-49 2019, 2022	SCOUTING + PLAYER DEVELOPMENT
	12-5 (7 times) 13-5 (79,80,86,06)	78 79	53-26 2017	139	90-49 2019 90-50 2019, 2022	SCOUTING +
18 19	14-5 (79,80,80,00)	80	54-26 2017	140 141	91-50 2019, 2022	OUT
20	14-6 (79,80,86,06,17)	81	54-27 2017	141	92-50 2019, 2022	S A
21	15-6(79,80,86,06)	82	55-27 2017	143	93-50 2019, 2022	74
22	16-6 1980	83	56-27 2017	143	94-50 2019, 2022	
23	16-7 (80,15,18)	84	57-27 2017	145	95-50 2019, 2022	
24	17-7(80,15)	85	58-27 2017	146	95-51 2019, 2022	z.
25	18-7 2015	86	58-28 2017	147	96-51 2022	2022 SEASON IN REVIEW
26	18-8 2015	87	59-28 2017	148	97-51 2022	12 SE
27	18-9(80,06,15,17)	88	59-29 2017	149	98-51 2022	202
28	19-9(06,17)	89	60-29 2017	150	99-51 2022	
29	19-10 (7 times)	90	61-29 2017	151	99-52 2022	
30	20-10 (73,17,18)	91	61-30 2017	152	99-53 (2019, 22)	
31	20-11 (73,98,04,15,17,18,22)	92	62-30 2017, 2022	153	100-53 (2019, 22)	13
32	21-11 (73,04,17,22)	93	62-31 2017	154	101-53 (2019, 22)	2023 OPPONENTS
33	22-11 (73,17,22)	94	63-31 2017	155	102-53 (2019, 22)	8 0
34	23-112017	95	63-32 2017, 2022	156	102-54 2022	0
35	24-11 2017	96	64-32 2017, 2022	157	103-54 2019	
36	25-11 2017	97	65-32 2017	158	104-54 2019	
37	25-12 2017	98	65-33 2017	159	104-55 2019	
38	26-12 2017	99	66-33 2017	160	105-55 2019	RDS
39	27-12 2017	100	67-33 2017	161	106-55 2019	HISTORY AND RECORDS
40	28-12 2017	101	67-34 2017	162	107-55 2019	E S
41	29-12 2017	102	68-34 2017	163	93-70 1980	₹
42	29-13 2017	103	68-35 2017			
43	29-14 2017	104	68-36 2017			
44	29-15 (17, 19)	105	69-36 2017			
45	30-15 (17, 19)	106	69-37 2017			0 2
46	31-15 (17, 19)	107	69-38 2017, 2022			SPRING
47	31-16 (17, 19)	108	70-38 2022			TR.
48	32-16 (17, 19)	109	70-39 2017, 2022			
49	33-16 (17,19)	110	70-40 (17, 19, 22)			
50	34-16 2017	111	71-40 (17,19, 22)	/	SLOWEST STARTS	
51	35-16 2017	112	72-40 2019	1	W-L YR.	z
52	36-16 2017	113	73-40 2019	<u>G</u>	0-1 (28 times)	— ĕ
53	37-16 2017	114	74-40 2019	2	0-2 (18 times)	MEDIA INFORMATION
54	38-16 2017	115	75-40 2019	3	0-3 (12 times)	- ON
55	39-16 2017	116	76-40 2019	4	0-4 (69,78,81,83,90,07,10,11)	_
56	40-16 2017	117	77-40 2019	5	0-5 (60.78.83.10.11)	

HOUSTON * ASTROS

57

58

59

60

61

41-16...... 2017

42-16...... 2017

42-17.....2017

42-18...... 2017

43-18..... 2017

77-41..... 2019

78-41..... 2019

78-42..... 2019

78-43...... 2019

78-44...... 2019

118

119

120

121

(69,78,83,10,11) (83,10)

(83,10)

(83,10)

(83)

5 0-5

6 0-6

7 0-7

8 0-8

*0-9

*won 10th game in 1983

ASTROS ATTENDANCE RECORDS

Season: Home	3,087,872	2004	
Season: Road	2,647,485	2007	
Season: Home and Road	5,667,890	2007	
Opening Day: Home	51,668	April 6, 1999	Chicago (NL)
Single Game: Home	54,037	September 28, 1999	Cincinnati
Doubleheader: Home	45,115	August 4, 1979	Atlanta
Day-Night Doubleheader: Home			
Day	36,225		
Night	42,595		
Total	75,567	July 21, 2022	New York (AL)
Night Game: Home			
Day Game: Home	52,493	September 12, 1998	St. Louis
Weekday Game: Home			
Weekday Day Game: Home (non-opener)	43,727	July 1, 1999	St. Louis
Largest: Home	54,037	September 28, 1999	Cincinnati
Largest: Road			
Smallest: Home	0	*May 12, 1995	Philadelphia
Smallest: Astrodome	0	*May 12, 1995	Philadelphia
Smallest: Road	737	September 8, 1975	Atlanta
Largest Single Home Stand	446.087	May 17-June 1, 1965 16 date	25

^{*} zero tickets sold; all were given away free.

O HOUSTON * ASTROS O GOLDEN E

	YEAR	R-BY-YEA	R HOUST	ON AT	TENDANC	E DATA	
YEAR	HOME	ROAD	TOTAL	YEAR	HOME	ROAD	TOTAL
1962	924,456	925,345	1,849,801	1993	2,084,546	2,421,566	4,506,112
1963	719,502	765,720	1,485,222	1994	1,561,136	1,701,925	3,263,061
1964	725,773	853,254	1,579,027	1995	1,363,801	1,650,552	3,014,353
1965	2,151,470	952,749	3,104,219	1996	1,975,888	2,030,978	4,006,866
1966	1,872,108	1,109,584	2,981,692	1997	2,046,781	2,115,796	4,162,577
1967	1,348,303	1,088,450	2,436,753	1998	2,450,451	2,235,431	4,685,882
1968	1,312,887	877,059	2,189,946	1999	2,706,017	2,056,636	4,762,653
1969	1,442,995	913,628	2,356,623	2000	3,056,139	2,446,596	5,502,735
1970	1,253,444	1,155,731	2,409,175	2001	2,904,820	2,344,425	5,248,705
1971	1,261,589	1,186,238	2,447,827	2002	2,517,357	2,241,224	4,758,581
1972	1,469,247	1,261,515	2,730,762	2003	2,454,241	2,223,645	4,677,886
1973	1,394,004	1,239,188	2,633,192	2004	3,087,872	2,461,031	5,548,903
1974	1,090,728	1,214,237	2,304,965	2005	2,804,760	2,451,857	5,256,617
1975	858,002	1,161,573	2,019,575	2006	3,022,763	2,550,582	5,573,345
1976	886,146	1,211,254	2,097,400	2007	3,020,405	2,647,485	5,667,890
1977	1,109,560	1,505,319	2,614,879	2008	2,779,487	2,607,999	5,387,486
1978	1,126,145	1,417,063	2,543,208	2009	2,521,076	2,483,853	5,004,929
1979	1,900,312	1,588,414	3,488,726	2010	2,331,490	2,581,130	4,912,620
1980	2,278,217	1,838,719	4,116,936	2011	2,067,016	2,315,654	4,382,670
1981	1,321,282	1,168,379	2,489,661	2012	1,607,733	2,487,476	4,095,209
1982	1,558,555	1,585,541	3,144,096	2013	1,656,443	2,236,523	3,892,966
1983	1,351,962	1,640,827	2,992,789	2014	1,749,806	2,202,540	3,952,346
1984	1,229,862	1,526,616	2,756,478	2015	2,153,585	2,277,838	4,431,423
1985	1,184,314	1,645,925	2,830,239	2016	2,306,623	2,271,334	4,577,957
1986	1,734,276	1,816,220	3,550,496	2017	2,403,671	2,186,572	4,590,243
1987	1,909,902	1,894,294	3,804,196	2018	2,980,549	2,307,384	5,287,933
1988	1,933,505	1,909,916	3,843,421	2019	2,857,367	2,104,192	4,961,559
1989	1,834,908	1,996,660	3,831,568	2020	0	0	0
1990	1,310,927	1,831,131	3,142,058	2021	2,068,509	1,453,778	3,522,287
1991	1,196,152	2,039,738	3,235,890	2022	2,688,999	2,010,927	4,699,926
1992	1,211,412	1,946,653	3,158,065	TOTALS	112,249,116	108,543,474	220,792,590

MONTHLY ATTENDANCE RECORDS

April	574,763	2018	16 dates
May	641,054	2004	17 dates
June	617,990	2008	16 dates
July	603,102	2001	16 dates
	572,262		
September	573,129	2000	16 dates
	170,003		

HE HEAD WYY THE WEIGHT

GOLDEN

HOUSTON*ASTROS

PLAYER DEVELOPMENT

ASTROS ATTENDANCE RECORDS IN HOUSTON

THE HEAD COVE THE WEIGHT

GOLDEN ER

⊕ HOUSTON *ASTROS < GOLDEN

20 X BUILD THE	Largest	Smallest 14,923 - 8/19/12	Largest Season
Atlanta	51,526 - 5/16/98	2,600 – 10/1/85	252,479 - 2000
Baltimore	42,675 - 4/2/18	14,644 - 6/6/13	110,454 - 2018
		21,620 - 8/6/13	
		13,870 - 6/17/13	
		3,427 - 6/9/75	
		3,317 - 9/4/73	
		16,417 - 9/18/14	
Colorado	43,279 - 10/2/04	11,974 - 5/28/13	167,297 - 1994
Detroit	41,177 - 7/17/99	16,624 - 5/2/13	133,179 - 2022
		11,238 - 6/5/95	
Kansas City	42,585 - 7/8/00	12,302 - 5/22/13	125,299 - 2022
Los Angeles (AL)	43,264 - 9/21/19	12,906 5/8/13	370,060 - 2018
Los Angeles (NL)	52,062 - 10/2/99	5,323 - 9/25/64	347,332 - 1965
		13,330 - 6/18/13	
Minnesota	43,769 - 6/22/06	13,500 - 9/3/13	117,297 - 2017
New York (AL)	43,409 - 6/14/08	23,145 - 4/2/14	139,485 - 2015
		1,638 - 9/8/62	
		14,094 - 8/25/14	
		2,231 - 9/21/63	
Pittsburgh	48,176 - 4/21/79	2,782 - 9/26/63	362,542 - 2004
St. Louis	52,493 - 9/12/98	2,551 - 4/23/63	331,409 - 2004
San Diego	43,591 - 8/12/06	3,044 - 9/7/74	226,301 - 1999
		3,621 - 9/9/85	
Seattle	43,144 - 9/17/18	11,686 - 4/24/13	331,243 - 2018
Tampa Bay	43,409 - 6/20/18	12,722 - 7/1/13	114,974 - 2018
Texas	43,277 - 6/17/01	3,385 - 8/31/17 (game played at TB)	341,040 - 2018
Toronto	42,174 - 6/16/19	17,423 - 7/31/14	117,537 - 2017
Washington/Montreal.	46,215 - 4/29/78	6,195 - 6/13/77	182,989 - 1999

ASTROS ATTENDANCE RECORDS ON THE ROAD

	Largest	Smallest	Largest Season
Arizona	44,076 - 9/6/98	Smallest 12,660 - 4/13/22	251,765 - 1998
		737 - 9/8/75	
		16,401 - 5/27/15	
Boston	38,065- 8/14/14	29,312 - 4/26/13	149,450 - 2014
Chicago (AL)	38,576 - 6/25/06	11,836 - 6/8/99	103,261 - 2007
		1,572 - 9/10/64	
Cincinnati	55,205 - 4/8/91	2,002 - 9/29/66	308,028 - 1977
Cleveland	43,222 - 6/26/98	10,821 - 7/7/15	129,391 - 1998
Colorado	60,864 - 6/12/93	7,120 - 4/21/21	303,666 - 1993
Detroit	40,315 - 5/15/13	10,871 - 6/9/98	147,071 - 2015
Florida/Miami	43,290 - 4/12/94	5,175 - 4/23/02	206,000 - 1993
		12,776 - 6/5/22	
Los Angelés (AL)	44.723 - 4/07/22	11,122 - 4/6/21	373.549 - 2013
		8,928 - 8/27/68	
Milwaukee	44,613 - 6/1/08	3,913 - 5/22/00	371,008 - 2008
Minnesota	39.659 - 6/21/09	12,280 - 6/14/01	106,587 - 2009
		29,905 - 6/11/03	
		1,481 - 9/20/62	
		3,469 - 5/31/22	
		2,113 - 5/8/69	
		1,951 - 9/29/67	
St. Louis	48.787 - 5/20/88	4.348 - 9/21/65	372,220 - 2009
San Diego	60.516 - 7/31/91	1,413 - 9/11/73	224.047 - 2000
		1,016 - 9/10/75	
		8,959 - 4/18/21	
		6,169 - 4/30/21	
		16.469 - 4/26/22	
		13,123 - 4/8/14	
		5,035 - 5/8/73	

HOME SERIES ATTENDANCE RECORDS						
Total One Series		July 28-31, 2005	New York Mets			
One-Day Series		April 12, 1965	Philadelphia			
One-Game Series		April 12, 1965	Philadelphia			
Two-Day Series	106,279	September 28-29, 1999	Cincinnati			
Two-Game Series	106,279	September 29-29, 1999	Cincinnati			
Three-Day Series	157,017	September 11-13, 1998	St. Louis			
Three-Game Series		September 11-13, 1998	St. Louis			
Four-Day Series	172,835	July 28-31, 2005	New York Mets			
Four-Game Series	172,835	July 28-31, 2005	New York Mets			
Five-Game Series*	101,566	May 26-29, 1966	Pittsburgh			
*Includes one DH						

WEAD TO THE	WEIGH,	20 * BUILT A LEWASTY
	WWIST -	AR SEASON HOME CROWDS
		Sept. 28, 1999Cincinnati
		Aug. 7, 1998Philadelphia
		Oct. 2, 1999Los Angeles
	52,033	Oct. 3, 1999Los Angeles
	52,010	
		May 16, 1998Atlanta June 22, 1966Los Angeles
		Oct. 1, 1999 Los Angeles
		July 18, 1999Cleveland
		July 18, 1965Los Angeles
	,	
		July 20, 1996Atlanta
		Sept. 5, 1965Los Angeles
	49,035	June 19, 1993San Francisco
	TOP 10 POS	TSEASON HOME CROWDS
53,688	Oct. 3, 1997	
		New York Game 6 Championship Series
		San Diego
TOP 10	MINUTE MAID	PARK CROWDS (REGULAR SEASON)
		San Francisco Opening Day 2010
43,827	April 6, 2009	Chicago (NL)
		Atlanta Craig Biggio's final game
		Pittsburgh Opening Day 2007
		MinnesotaRoger Clemens returns from retirement
43,753	April 6, 2015	ClevelandOpening Day 2015
43,753	April 6, 2015 Oct. 4, 2001	
43,753 43,734 43,704	April 6, 2015	
43,753 43,734 43,704 43,666	April 6, 2015	ClevelandOpening Day 2015 San FranciscoBarry Bonds goes for home run record St. Louisfinal home game of '06; Astros make run at playoffs FloridaOpening Day 2006
43,753 43,734 43,704 43,666 43,630	April 6, 2015	ClevelandOpening Day 2015 San FranciscoBarry Bonds goes for home run record St. Louisfinal home game of '06; Astros make run at playoffs FloridaOpening Day 2006 San FranciscoBarry Bonds goes for home run record
43,753 43,734 43,704 43,666 43,630	April 6, 2015	ClevelandOpening Day 2015 San FranciscoBarry Bonds goes for home run record St. Louisfinal home game of '06; Astros make run at playoffs FloridaOpening Day 2006
	April 6, 2015	
43,753 43,734	April 6, 2015	ClevelandOpening Day 2015San FranciscoBarry Bonds goes for home run recordSt. Louisfinal home game of '06; Astros make run at playoffsFloridaOpening Day 2006San FranciscoBarry Bonds goes for home run record ID PARK CROWDS (POSTSEASON)AtlantaNLDS Game 3AtlantaNLDS Game 3
	April 6, 2015	ClevelandOpening Day 2015 San FranciscoBarry Bonds goes for home run record St. Louisfinal home game of '06; Astros make run at playoffs FloridaOpening Day 2006 San FranciscoBarry Bonds goes for home run record ID PARK CROWDS (POSTSEASON) AtlantaNLDS Game 3
	April 6, 2015	ClevelandOpening Day 2015San FranciscoBarry Bonds goes for home run recordSt. Louisfinal home game of '06; Astros make run at playoffsFloridaOpening Day 2006San FranciscoBarry Bonds goes for home run record ID PARK CROWDS (POSTSEASON)AtlantaNLDS Game 3AtlantaNLDS Game 3
	April 6, 2015	Cleveland

HE DYNASTY

W HOUSTON *ASTROS GOLDEN BY

CHAMPS

HOUSTON OPENING DAY GAMES

THE HEAD THE WEIGHT

CEMENT THE DY

HE DYNASTY GOLDEN

님	TOTAL: 33-2	8 AT HOUST	ON: 23-19	THE HEAD	ROAD: 10-9
YEAR	SITE	SCORE	WIN	LOSS	ATTENDANCE
1962	Houston	Houston 11, Chicago 2	SHANTZ	Cardwell	25,323
1963	Houston	SF 9, Houston 2	Sanford	Farrell	19,591
1964	Cincinnati	Houston 6, Cincinnati 3	Johnson	Maloney	27,878
1965	Houston	Phil. 2. Houston 0	SHORT	Bruce	42,652
1966	Los Angeles	Los Angeles 3, Houston 2	OSTEEN	Roberts, R.	34,520
1967	Houston	Houston 6, Atlanta 1	CUELLAR	Kelley	26,001
1968	Houston	Houston 5, Pittsburgh 4	DIERKER	Pizarro	21,320
1969	San Diego	San Diego 2, Houston 1	SELMA	Wilson	23,370
1970	San Francisco	Houston 8, SF 5	Dierker	Perry	30,933
1971	Houston	Houston 5, Los Angeles 2	DIERKER	Singer	22,421
1972	Houston	SF 5. Houston 0	Marichal	Wilson	23,021
1973	Atlanta	Houston 2, Atlanta 1 (13)	Gladding	Upshaw	23,385
1974	San Francisco	SF 5, Houston 1	Bradley	Roberts, D.	17,527
1975	Houston	Houston 6, Atlanta 2	DIERKER	Niekro	14,959
1976	Cincinnati	Cincinnati 11, Houston 5	Nolan	Richard	52,949
1977	Houston	Houston 3, Atlanta 2 (11)	Forsch	Johnson	25,781
1978	Cincinnati	Cincinnati 11, Houston 9	Borbon	Richard	52,378
1979	Houston	Houston 2, Atlanta 1	Richard	Niekro, P.	29,658
1980	Houston	Houston 3, Los Angeles 2	Richard	Hooton	33,270
1981	Los Angeles	Los Angeles 2, Houston 0	VALENZUELA	Niekro	50,511
1982	Houston	St. Louis 14, Houston 3	Forsch	Ryan	33,521
1983	Houston	LA 16, Houston 7	Pena	LaCorte	27,343
1984	Houston	Montreal 4, Houston 2	Lea	Niekro	28,105
1985	Houston	Houston 2, Los Angeles 1	Ryan	Valenzuela	42,876
1986	Houston	SF 8, Houston 3	Krukow	Ryan	22,935
1987	Houston	Houston 4, Los Angeles 3	Scott	Hershiser	44,585
1988	Houston	Houston 6, San Diego 3	Scott	McCullers	39,906
1989	Houston	Houston 10, Atlanta 3	Scott	Smith, Z.	27,989
1990	Houston	Cincinnati 8, Houston 4 (11)	Myers	Kerfeld	38,324
1991	Cincinnati	Cincinnati 6, Houston 2	Browning	Scott	55,205
1992	Houston	Atlanta 2, Houston 0	GLAVINE	Harnisch	25,318
1993	Houston	Phil. 3, Houston 1	MULHOLLAND	Drabek	44,560
1994	Houston	Houston 6, Montreal 5 (12)	Edens	Shaw	43,438
1995	San Diego	Houston 10, SD 2	Drabek	Benes	38,124
1996	Houston	LA 4, Houston 3	Martinez, R.	Reynolds	34,375
1997	Houston	Houston 2, Atlanta 1	Reynolds	Smoltz	44,618
1998	Houston	SF 9, Houston 4 (13)	Johnstone	Nitkowski	43,776
1999	Houston	Houston 4, Chicago 2	Reynolds	Trachsel	51,668
2000	Pittsburgh	Houston 5, Pittsburgh 2	Reynolds	Schmidt	54,399
2001	Houston	Houston 11, Milwaukee 5	Elarton	Haynes	36,526
2002	Houston	Milwaukee 9, Houston 3	Sheets	Miller	42,262
2003	Houston	Houston 10, Colorado 4	Oswalt	Jennings	43,241
2004	Houston	San Francisco 5, Houston 4	Rodriguez	Dotel	43,351
2005	Houston	St. Louis 7, Houston 3	Carpenter	Oswalt	43,567
2006	Houston	Houston 1, Florida 0	Oswalt	Johnson	43,666
2007	Houston	Pittsburgh 4, Houston 2	Capps	Qualls	43,803
2008	San Diego	San Diego 4, Houston 0	Peavy	Oswalt	44,965
2009	Houston	Chicago 4, Houston 2	Zambrano	Oswalt	43,827
2010	Houston	San Francisco 5, Houston 2	Lincecum	Oswalt	43,836*
2011	Philadelphia	Philadelphia 5, Houston 4	Baez	Lyon	45,237
2012	Houston	Colorado 5, Houston 3	Guthrie	W. Rodriguez	43,464
2013	Houston	Houston 8, Texas 2	Norris	Harrison	41,307
2014	Houston	Houston 6, New York (AL) 2	Feldman	Sabathia	42,117
2015	Houston	Houston 2, Cleveland 0	Keuchel	Kluber	43,753
2016	New York (AL)	Houston 5, New York (AL) 2	Keuchel	Tanaka	47,820
2017	Houston	Houston 3, Seattle 0	Keuchel	Hernandez	41,678
2018	Texas	Houston 4, Texas 1	Verlander	Hamels	47,253
2019	Tampa Bay	Houston 5, Tampa Bay 1	Verlander	Snell	25,025
2020	Houston	Houston 8, Seattle 2	Verlander	Gonzales	0
2021	Oakland	Houston 8, Oakland 1	Greinke	Bassitt	10,436
2022	Los Angeles (AL)	Houston 3, Los Angeles (AL) 1	Valdez	Ohtani	44,723
		endance record (regular or postse	The second second		

AVY IS THE HEAD COVY THE WEIGH

○ HOUSTON ★ASTROS ■ GOLDE

HOUSTON OPENING DAY LINEUPS (1990-2016)

⊕ HOUSTON *ASTROS - GOLDEN

I I I I I I I I I I I I I I I I I I I	1003	TON OPENING DA	T LINEUPS (1990-	2016)
1990		1997	2004	2011
Young	8	Biggio4	Biggio8	Bourn 8
Biggio		Listach6	Everett6	Sanchez6
Ooran		Bagwell3	Bagwell3	Pence9
Davis		Bell8	Kent4	Lee7
				Hall4
Vilson		Gonzalez7	Hidalgo9	
Anthony		Berry5	Berkman7	Johnson5
Caminiti		Abreu9	Ensberg 5	Wallace 3
Ramirez		Ausmus2	Ausmus2	Quintero2
Scott	1	Reynolds1	Oswalt1	Myers 1
1991		1998	2005	2012
/elding	6	Biggio4	Everett6	Schafer8
inley		Bell9	Biggio4	Altuve4
Biggio		Bagwell3	Bagwell3	Martinez
onzalez		Berry5	Ensberg 5	Lee3
aminiti		Alou7	Scott 7	Bogusevic
lagwell		Hidalgo8	Lane9	Johnson5
Rhodes	9	Gutierrez6	Ausmus2	Castro2
AcLemore	4	Ausmus2	Taveras8	Gonzalez6
Scott		Reynolds 1	Oswalt1	Rodriguez1
				•
1992		1999 Piggio 4	2006	2013
Biggio		Biggio4	Biggio4	Altuve4
inley		Bell9	Taveras8	Wallace
lagwell		Bagwell3	Berkman3	Carter 7
ncaviglia	9	Caminiti5	Ensberg 5	Pena DH
aminiti		Everett 8	Wilson7	Maxwell8
onzalez		Hidalgo7	Lane9	Castro2
ervais		Eusebio2	Ausmus2	Dominguez5
			Everett6	Barnes9
ledeno	0	Gutierrez6		
Harnsich	1	Reynolds1	Oswalt1	Cedeno 6 Norris 1
993		2000	2007	
Biggio	4	Biggio4	Biggio4	2014
inley		Spiers 7	Everett6	Fowler8
Bagwell		Bagwell3	Berkman3	Grossman7
Anthony		Caminiti5	Lee7	Altuve4
aminiti		Alou9	Ensberg5	Castro2
Gonzalez		Hidalgo8	Scott9	Guzman3
Cedeno	6	Eusebio2	Burke8	Carter DH
Taubensee	2	Bogar6	Ausmus2	Dominguez5
Orabek	1	Reynolds 1	Oswalt1	Hoes9
994		2001	2008	Villar6 Feldman1
				i elulilati
Mouton		Lugo6	Bourn 8	2015
inley	8	Biggio4	Pence9	2015
Biggio	4	Bagwell3	Berkman3	Altuve4
agwell		Berkman7	Lee7	Springer9
onzalez		Hidalgo8	Tejada6	Valbuena5
aminiti	5	Ward9	Wigginton5	GattisDH
ervais		Ausmus2	Loretta4	Carter
edeno		Truby5	Ausmus2	Castro2
				Lowrie6
larnisch	1	Elarton 1	Oswalt1	Rasmus 7
005		2002	2000	Marisnick
995		2002	2009	Keuchel1
iggio	4	Biggio4	Matsui4	Rederier
ionzalez		Zaun2	Rodriguez2	2016
agwell		Bagwell3	Berkman3	
ell		Berkman8	Lee7	Altuve4
				Springer
lantier		Hidalgo9	Tejada6	Correa6
lagadan		Ward7	Blum5	Rasmus 7
ervais		Ensberg5	Pence9	Gomez
Miller		Everett6	Bourn8	Valbuena5
rabek	1	Miller 1	Oswalt1	Tucker DF Gonzalez
996		2003	2010	Castro2
lunter	8	Biggio8	Bourn 8	Keuchel 1
liggio		Blum5	Matsui4	
lagwell		Bagwell3	Pence9	
ell		Berkman7	Lee7	
1ay		Kent4	Blum3	
erry	5	Hidalgo9	Feliz5	
Vilkins	2	Ausmus2	Towles2	
Λiller	6	Lugo6	Manzella6	

Reynolds1

Oswalt......1

O HOUSTON *ASTRUS HAMPS WEIGHT THE WARRY WEAR THE WEIGHT THE WARRY WEAR THE WEIGHT THE WARRY WEAR THE WEIGHT THE WEIGHT THE WARRY WEAR THE WEIGHT WAS THE WEIGHT W

2017	HE DYNA
Springer	8
Bregman	5
Altuve	4
Correa	6
Beltrán	DH
Reddick	9
Gurriel	
McCann	2
Aoki	7
Keuchel	
2021	
Altuve	4
Brantley	7
Bregman	5
Tucker	9
Correa	
Alvarez	DH
Gurriel	3
Straw	
Maldonado	2
Greinke	1

2018	n c
Springer	9
Bregman	5
Altuve	
Correa	
Gonzalez	
Reddick	
Gattis Marisnick	
McCann	
Verlander	
veriariaer	
2022	
Altuve	
Altuve Brantley	DH
Altuve Brantley Bregman	DH 5
Altuve	DH 5 7
Altuve	DH 5 7 3
Altuve	DH 5 7 3
Altuve	DH 5 7 3 9
Altuve	DH 5 7 3 9 6 8
Altuve	DH 5 7 3 9 6 8

2019		2020	
Springer	9	Springer	8
Altuve	4	Altuve	4
Bregman	5	Bregman	5
Brantley	7	Brantley	7
Gurriel		Gurriel	
White	DH	Correa	6
Chirinos	2	Reddick	9
Diaz	6	Diaz	DH
Marisnick	8	Maldonado	2
Verlander	1	Verlander	1

GOLDEN

PENING	DAY	START	LEADERS

POS	NAME	# of starts (last)	POS	NAME	# of starts (last)
C	Brad Ausmus	9 (2008)	LF	Jose Cruz	8 (1987)
1B	Jeff Bagwell	15 (2005)	CF	Cesar Cedeno	9 (1981)
2B	Craig Biggio	14 (2007)	RF	Terry Puhl	8 (1988)
3B	Ken Caminiti	8 (2000)	P	Roy Oswalt	8 (2010)
SS	Roger Metzger	8 (1978)	DH	Evan Gattis	2 (2018)

	FRANCHISE SINGLE-SEASON LEADERS BY POSITION									
Pos	Player	HR	Year	Player	RBI	Year	Player	Avg.	Year	
P	Dave Giusti	3	1967	Shane Reynolds	14	1999	Mike Hampton	.311	1999	
C	Evan Gattis	19	2016	Mitch Meluskey	67	2000	Mitch Meluskey	.306	2000	
1B	Jeff Bagwell	47	2000	Jeff Bagwell	133	1997	Jeff Bagwell	.368	1994	
2B	Jose Altuve	31	2019,21	Jeff Kent	106	2004	Jose Altuve	.348	2017	
SS	Carlos Correa	26	2021	Carlos Correa	93	2016	Carlos Correa	.318	2017	
3B	Morgan Ensberg	36	2005	Morgan Ensberg	101	2005	Dave Magadan	.323	1995	
LF	Moises Alou	37	1998	Moises Alou	121	1998	Lance Berkman	.324	2001	
CF	Richard Hidalgo	37	2000	Richard Hidalgo	103	2000	Richard Hidalgo	.330	2000	
RF	Hidalgo/Kyle Tucker	28	2003,22	Derek Bell	111	1996	Derek Bell	.336	1995	
DH	Chris Carter	34	2014	Evan Gattis	79	2015	Yordan Alvarez	.251	2021	

HISTORY AND RECORDS

ASTROS V

ASTROS COACHING STAFF

HOUSTON

SCOUTING + PLAYER DEVELOPMENT

2022 SEASON IN REVIEW

SINGLE-SEASON GAMES PLAYED LEADERS, BY POSITION								
CATCHER 1ST BASE 2ND BASE 3RD BASE								
1962	Smith	92	Larker	135	Amalfitano	110	Aspromonte	141
1963	Bateman	115	Staub	109	Fazio	84	Aspromonte	131
1964	Grote	98	Bond	76	Fox	115	Aspromonte	155
1965	Brand	102	Bond	74	Morgan	157	Aspromonte	147
1966	Bateman	121	Harrison	114	Morgan	117	Aspromonte	149
1967	Bateman	71	Mathews	79	Morgan	130	Aspromonte	133
1968	Bateman	108	Staub	147	Menke	120	Rader	86
1969	Edwards	151	Blefary	152	Morgan	132	Rader	154
1970	Edwards	139	Watson	83	Morgan	142	Rader	154
1971	Edwards	104	Menke	101	Morgan	157	Rader	135
1972	Edwards	105	May	146	Helms	139	Rader	152
1973	Jutze	86	May	144	Helms	145	Rader	152
1974	May	116	May	145	Helms	133	Rader	152
1975	May	103	Watson	118	Andrews	94	Rader	124
1976	Herrmann	79 122	Watson	155	Andrews	108	Cabell	143
1977	Ferguson		Watson	146	Howe	96	Cabell	144
1978	Pujols	55	Watson	128	Howe	107	Cabell	153
1979	Ashby	105	Cedeno	90	Landestoy	114	Cabell	132
1980	Ashby	114	Howe	76	Morgan	130	Cabell	149
1981 1982	Ashby	81 95	Cedeno	46 96	Pittman	35 136	Howe Howe	98 72
	Ashby		Knight		Garner			
1983	Ashby	85	Knight	143	Doran	153	Garner	154
1984	Bailey	108	Cabell	112	Doran	139 147	Garner	82
1985	Bailey	110	Davis	89	Doran		Garner	123
1986	Ashby	102	Davis	156	Doran	144	Walling	102 79
1987	Ashby	110	Davis	151 151	Doran	162	Walling	79 65
1988	Trevino	74 125	Davis		Doran	130	Bell	
1989	Biggio	125	Davis	156	Doran	138	Caminiti	160
1990 1991	Biggio	113 139	Davis	91 155	Doran	99 109	Caminiti Caminiti	149 152
1991	Biggio	103	Bagwell	159	Candaele	161		129
	Taubensee	90	Bagwell		Biggio		Caminiti	
1993 1994	Taubensee Servais	90 78	Bagwell	141 109	Biggio	155 113	Caminiti Caminiti	143 108
1994	Eusebio	103	Bagwell	114	Biggio	141		100
1995	Wilkins	82	Bagwell	162	Biggio	162	Magadan	110
1990	Ausmus	02 129	Bagwell Bagwell	159	Biggio	160	Berry	85
1998	Ausmus	129	Bagwell	147	Biggio Biggio	159	Berry Spiers	99
1999	Eusebio	99	Bagwell	161		155	Caminiti	75
2000	Meluskey	103	Bagwell	158	Biggio Biggio	101	Truby	74
2000	Ausmus	127	Bagwell	160	Biggio	154	Castilla	121
2001	Ausmus	129	Bagwell	153	Biggio	142	Blum	104
2002	Ausmus	143	Bagwell	158	Kent	128	Ensberg	111
2003	Ausmus	128	Bagwell	152	Kent	139	Ensberg	118
2005	Ausmus	134	Berkman	96	Biggio	141	Ensberg	148
2005	Ausmus	138	Berkman	112	Biggio	129	Ensberg	117
2007	Ausmus	114	Berkman	126	Biggio	114	Ensberg	68
2007	Ausmus	77	Berkman	152	Matsui	94	Wigginton	82
2009	Rodriguez	90	Berkman	131	Matsui	130	Blum	102
2010	Quintero	87	Berkman	85	Keppinger	126	Johnson	90
2010	Ouintero	77	Wallace	96	Altuve	55	Johnson	101
2011	Castro	77 79	Lee	65	Altuve	147	Johnson	88
2012	Castro	98	Carter/Wallace	61	Altuve	145	Dominguez	149
2013	Castro	114	Singleton	91	Altuve	156	Dominguez	153
2014	Castro	103	Carter	115	Altuve	153	Valbuena	99
2015	Castro	111	Gonzalez	92	Altuve	148	Valbuena	81
2010	McCann	95	Gurriel	131	Altuve	149	Bregman	132
2017	Stassi	82	Gurriel	109	Altuve	130	Bregman	136
2016	Chirinos	112	Gurriel	110	Altuve	121	Bregman	99
2019	Maldonado	47	Gurriel	55	Altuve	48		42
2020	Maldonado	123	Gurriel	55 142	Altuve	144	Bregman	90
2021	Maldonado	113	Gurriel	142	Altuve	136	Bregman	154
2022	Maidoriado	113	Guillei	142	Aituve	130	Bregman	134

HEAVY IS THE HEAD THE WEIGHT THE WEIGHT

NT THE DYNASTY

CEMENT THE DY

GOLDEN ER

HE DYNASTY GOLDEN BOOK HOUSTON ASTROS GOLDEN BOOK HOUSTON ASTROS OF HAMPS

USTON*ASTROS

BASEBALL WRITERS ASSOCIATION OF AMERICA AWARDS

As voted by the Houston Chapter of BBWAA

ASTROS MOST VALU	UABLE PLAYER
1962 1963	Bob Lillis
1963	Hal Woodeshick
1964	Roh Aspromonte
1965	Jimmy Wynn
1965	Rustý Staub
1967	Rusty Staub
1968	Denis Menke
1969	Larry Dierker
1970	loe Morgan
1971 1972	Don Wilson
1972	Cesar Cedeno
1973	Roger Metzger
1974 1975	Greg Gross
1975	Bob Watson
1976	J.R. Richard
1977	Jose Cruz
1978	Enos Cabell
1979	Joe Niekro
1980	Jose Cruz
1980 1981	Nolan Ryan
1982	Ray Knight
1983	Jose Cruz
1984	Jose Cruz
1985	Bill Doran
1986	Mike Scott
1987	
1988	Glenn Davis
1989	Mike Scott
1990	Danny Darwin
1989	Jeff Bagwell
1992	Doug Jones
1993	Jeff Bagwell
1993 1994	Jeff Bagwell
1005	Craia Riagio
1996	Jeff Bagwell
1996	Craig Biggio
1998	Craig Biggio
1999	Jeff Bagwell
2000	Jeff Bagwell
/001	I ance Berkman
2002	Lance Berkman
2003	Richard Hidalgo
2002	Lance Berkman
2005	Morgan Ensberg
2006	Lance Berkman
2007	Carlos Lee
2008	Lance Berkman
2009	Michael Bourn
2010	Hunter Pence
2011	Hunter Pence
2012	Jose Altuve
2013	Jason Castro
2014	Jose Altuve
2015	Dallas Keuchel
2016	Jose Altuve
2017	Jose Altuve
2017 2018	Alex Breaman
2019	Alex Bregman
2020	George Springer
2019 2020 2021	Carlos Correa
2022	Yordan Alvarez

⊕ HOUSTON *ASTROS < GOLDEN

ASTROS PITCHER OF THE YEAR				
1997	Darryl Kile			
1998	Darryl Kile Shane Reynolds			
1999	Mike Hampton			
2000	Scott Elarton			
2001	Wade Miller			
2002	Roy Oswalt			
2003	Billý Wagner			
2004	Roger Clemens			
2005	Andy Pettitte			
2006	Róy Oswalt			
	Roy Oswalt			
2008	Jose Valverde			
2009	Wandy Rodriguez Brett Myers			
2010	Brett Myers			
2011	Wandy Rodriguez			
	Wilton Lopez			
2013	Brett Oberholtzer			
	Dallas Keuchel			
	Dallas Keuchel			
2016	Chris Devenski			
	Dallas Keuchel/Brad Peacock			
	Justin Verlander			
	Justin Verlander			
	Framber Valdez			
	Lance McCullers Jr.			
7077	Justin Verlander			

ASTROS ROOKIE OF THE YEAR				
1994	John Hudek			
1995	Brian Hunter			
1996	Billy Wagner			
1997	Chris Holt			
1998	Scott Elarton			
1999	Darvle Ward			
2000	Mitch Meluskev			
2001	Rov Oswalt			
2002	Ricky Stone			
2003	Brad Lidge			
2004	Chad Oualls			
2005	Willy Taveras			
2006	Lúke Scott			
2007	Hunter Pence			
2008	Wesley Wright			
2009	Jeff Fulchino			
2010	Chris Johnson			
2011	J.D. Martinez			
2012	Lucas Harrell			
2013	Jarred Cosart			
2014	Collin McHuah			
2015	Carlos Correa			
2016	Chris Devenski			
2017				
2018	Max Stassi			
2019	Yordan Alvarez			
2020	Cristian Javier			
2021				
	1			

..Yordan Alvarez

	DARRYL	KILE	GOOD	GUY	OF	THE	YEAR
--	--------	-------------	------	------------	----	-----	-------------

Honoring an Astros player who exhibits "character and decency toward teammates, media and fans."Jeff BagwellRoy Oswalt 2004...Morgan Ensberg 2005...... Brad Lidge 2006...Lance Berkman 2007......Woody Williams 2008......Hunter Pence 2009.....Brian Moehler Geoff Blum 2010.... 2011.....Jason Bourgeois 2012......Jason Castro 2013......Carlos Corporan 2014.....Scott Feldman 2015......Hank Conger 2016......Collin McHugh 2017......Carlos Correa 2018.....Charlie Morton 2019......Will Harris

2021.....Alex Bregman

..... Martín Maldonado

FRED HARTMAN AWARD

For Long and Meritorious Service	
1985Donald David	son
1986Fred Hartr	man
1987 Gene Els	
1988Jim "Doc" E	
1989Vivian Sr	
1990Allen Rus	
1991	
1992Bob Gr	
1993Tal Sr	nith
1994Billy Joe Bowr	nan
1995Larry Die 1996Bob Wat	rker
1996 Bob Wat	son
1997Bill Vir	don
1998Dennis Lib	orio
1999Mickey Hersko	witz
2000Milo Hami	lton
2001Wayne Grah	nam
2002Harry Shatt	uck
2003Charlie Maior	ana
2004Gerry Hunsi	cker
2005Gene Coler	man
2006Dan Cunningl	nam
2007Jackie Mo	
2008Neil Hohl	
2009lvv McLem	
2010Barry Wa	
2011 Bill Bro	
2012 Rene' Carde	וועעכ
2013Steve P	
2013	erry
2014Jamie Hild	retn
2015Nolan R	yan
2016Mike I	
2017Bob Wat	
2018Willie B	
2019Bob F	
2020Carl Schne	
2021Mike Acc	osta
2022 Marian Ha	rper

ASTROS AWARD WINNERS

CY YOUNG

2022...

CITOUNG	
Mike Scott	1986
Roger Clemens	
Dallas Keuchel	2015
Justin Verlander	2019
Justin Verlander	2022

JACKIE ROBINSON ROOKIE OF THE YEAR

Jeff Bagwell	1991
Jen bagven	
Carlos Correa	2015
Yordan Alvarez	2019

BBWAA MANAGER OF THE YEAR

Hal Lanier	1986
Larry Dierker	1998

SPORTING NEWS MANAGER OF THE YEAR

DIII VII GOII	 1 200

MOST VALUABLE PLAYER

Jeff Bagwell	
Jose Altuve	2017

SPORTING NEWS PLAYER OF THE YEAR

Jeff Bagwell	1994
Jose Altuve	2016
Jose Altuve	2017

SPORTING NEWS ROOKIE OF THE YEAR

SI CHIMONENS ROOKE OF THE FE	***
Joe Morgan	1965
Tom Griffin (NL Rookie Pitcher of the Year)	1969
Greg Gross	1973
Jeffrey Leonard	
Jeff Bagwell	
Al Osuna (NL Rookie Pitcher of the Year)	
Roy Oswalt (NL Rookie Pitcher of the Year)	2001
Willy Taveras	2005
Carlos Correa	2015
Yordan Alvarez	2019

LOUISVILLE SLUGGER SILVER SLUGGER (Est. 1980)

Dickie Thon1983 (SS)
Jose Cruz1983, 1984 (OF)
Glenn Davis1986 (1B)
Craig Biggio
Jeff Bagwell1994, 1997, 1999 (1B)
Moises Alou1998 (OF)
Mike Hampton1999 (P)
Morgan Ensberg2005 (3B)
Carlos Lee
Jose Altuve2014, 2015, 2016, 2017, 2018, 2022 (2B)
George Springer2017, 2019 (OF)
Alex Bregman2019 (3B)
Zack Greinke2019 (P)
Yordan Alvarez
701001711101022101111111111111111111111

ASTROS FRONT OFFIC

COACHING STAFF

PLAYER DEVELOPMENT

2023 OPPONENTS

HISTORY AND RECORDS

ASTROS AWARD WINNERS

DAWI INCS C	OLD GLOVE WINN	EDC
1970	Doug Rader	third base
	Doug Rader	
	Doug Rader	
	Cesar Cedeno	
	Doug Rader	
	Cesar Cedeno	
	Roger Metzger	
1974	Doug Rader	third base
	Cesar Cedeno	
	Cesar Cedeno	
	Cesar Cedeno	
1994	Jeff Bagwell	first base
1994	Craig Biggio	second base
1995	Craig Biggio	second base
1996	Craig Biggio	second base
1997	Craig Biggio	second base
	Brad Ausmus	
	Brad Ausmus	
	Brad Ausmus	
	Michael Bourn	
	Michael Bourn	
	Dallas Keuchel	
	Jose Altuve	
	Dallas Keuchel	
	Dallas Keuchel	
	Dallas Keuchel	
2019	Zack Greinke	pitcher
	Carlos Correa	
2021	Yuli Gurriel	first base
2022	Kyle Tucker	right field
	Jéremy Peña	
	LATINUM GLOVE A	
Carlos Correa		2021

ROBERTO CLEMENTE AWARD

® HOUSTON ★ASTROS ◀ GOLDEN

Craig Biggio..... . 2007

HANK AARON AWARD

Jose Altuve....

Jose Altuve......2017 **LOU GEHRIG MEMORIAL AWARD**

PLAYERS OF	THE WEEK
Jimmy Wynn	April 9-15, 1973
Bob Watson	April 30-May 6, 1973
Lee May	
Don Wilson	July 1-7, 1974
Dave Roberts	Aug. 19-25, 1974
Cesar Cedeno	
Bob Watson	
Cesar Cedeno	Sept. 5-11, 19//
J.R. Richard	
Jose Cruz Ken Forsch	
Rafael Landestoy	
Joe Sambito	
Bob Knepper	
Nolan Ryan	
Nolan Rýan	
Nolan Ryan	
Jose Cruz	
Phil Garner	April 14-20, 1986
Kevin Bass	
Mike Scott	
Jose Cruz	April 6-12, 1987
Mike Scott	
Ken Caminiti	
Bill Doran	
Billy Hatcher	
WIRE SCOTT	

PLAYERS OF THE WEEK (CONT.)

CEMENT THE DY

Bill Doran May 15-21, 1989 Glenn Davis July 10-16, 1988 Craig Biggio July 24-30, 1989 Kevin Bass Aug. 14-20, 1989 Craig Biggio April 9-15, 1990 Franklin Stubbs Sept. 24-30, 1990 Ken Caminiti June 22-28, 1991 Andujar Cedeno Sept. 28-8, 1991 Ken Caminiti June 22-28, 1992 Steve Finley Sept. 28-Oct. 4, 1992 Jeff Bagwell June 21-27, 1993 Jeff Bagwell June 21-27, 1994 Jeff Bagwell June 21-27, 1994 Jeff Bagwell July 19-25, 1994 Craig Biggio May 15-21, 1995 Doug Drabek July 24-30, 1995
Glenn Davis July 10-16, 1989
Glenn Davis July 10-16 1989
Craig Piggio
Claig biggio
Kevin Bass Aug. 14-20, 1989
Craig Piggio
Claig biggio
Franklin StubbsSept. 24-30, 1990
Van Canalaiti
Ken CaminitiJune 22-28, 1991
Anduiar Cedeno Sept. 2-8, 1991
K. C. 121
Ken CaminitiJune 22-28, 1992
Steve Finley Sent 28-Oct 4 1992
Steve I line y
Jeπ Bagweii
Darryl Kile Sent 6-12 1993
Dan y Killer
Jeff BagwellJune 14-20, 1994
leff Ragwell lune 21-27 1994
Jen bagweiiJulie 21-27, 1994
Jeff Bagwell July 19-25, 1994
Craig Piggio May 15 21 1005
Craig biggio
Derek Bell June 26-July 2. 1995
Davis Drahak
Doug DrabekJuly 24-30, 1993
Ken Caminiti
1-# P
Jen Bagweii April 21-27, 1997
Darryl Kile July 14-20, 1997
Devol Poll Avg 19 24 1007
Derek Bell
Moises Alou
Derek Bell June 26-July 2, 1995 Doug Drabek July 24-30, 1995 Ken Caminiti Sept. 12-18, 1995 Jeff Bagwell April 21-27, 1997 Darryl Kile July 14-20, 1997 Derek Bell Aug. 18-24, 1997 Moises Alou .May 25-31, 1998 Jose Lima July 27-Aug. 2, 1998 Carl Everett May 10-16, 1999 Scott Elarton July 31-Aug. 6, 2000 Jeff Bagwell Aug. 7-13, 2000 Richard Hidalgo^\tag Sept. 5-11, 2000 Julio Lugo^\tag Sept. 5-11, 2000 Lance Berkman June 18-24, 2001 Lance Berkman April 29-May 5, 2002
G-15 1000
Cari Everett
Scott Elarton July 31-Aug. 6, 2000
leff Paguroll
Jen bagweii
Richard Hidalgo^Sept. 5-11, 2000
Julio Lugo
Julio Edgo
Lance BerkmanJune 18-24, 2001
Lance Berkman April 29-May 5, 2002
Morgan Encharg
worgan ensperg
Richard Hidalgo April 5-11, 2004
Pov Oswalt \ lune 21-27 2004
C D
Carlos Beltran Aug. 23-29, 2004
Morgan Ensherg June 27-July 3, 2005
Hunter Dence A May 14 20 2007
nunter rence*
Craig Biggio June 25-July 1, 2007
Lance Berkman April 21-27, 2008
Lance Berkman June 18-24, 2001 Lance Berkman April 29-May 5, 2002 Morgan Ensberg June 2-8, 2003 Richard Hidalgo April 5-11, 2004 Roy Oswalt^ June 21-27, 2004 Carlos Beltran Aug. 23-29, 2004 Morgan Ensberg June 27-July 3, 2005 Hunter Pence^ May 14-20, 2007 Craig Biggio June 25-July 1, 2007 Lance Berkman April 21-27, 2008 Lance Berkman May 5-11, 2008
Lance BerkmanMay 5-11, 2008
Carlos Lee
Tu Missintan A 11 17 2000
Ty Wigginton
Lance Berkman May 5-11, 2008 Carlos Lee Aug. 4-10, 2008 Ty Wigginton^. Aug. 11-17, 2008 Roy Oswalt^. Sept. 1-7, 2008
Roy Oswalt^
Roy Oswalt^
Roy Oswait^
Roy Oswait^
ROY OSWAIT^A. Sept. 1-7, 2008 Miguel Tejada May 18-24, 2009 Hunter Pence. Aug. 30-Sept. 5, 2010 Jason Castro. May 20-26, 2013
Roy Uswalt* Sept. 1-7, 2008 Miguel Tejada May 18-24, 2009 Hunter Pence Aug. 30-Sept. 5, 2010 Jason Castro May 20-26, 2013 Jason Castro Aug. 19-25, 2013
Roy Uswalt* Sept. 1-7, 2008 Miguel Tejada May 18-24, 2009 Hunter Pence Aug. 30-Sept. 5, 2010 Jason Castro May 20-26, 2013 Jason Castro Aug. 19-25, 2013
Roy Uswalt* Sept. 1-7, 2008 Miguel Tejada May 18-24, 2009 Hunter Pence Aug. 30-Sept. 5, 2010 Jason Castro May 20-26, 2013 Jason Castro Aug. 19-25, 2013
Roy Oswalt^A Sept. 1-7, 2008 Miguel Tejada May 18-24, 2009 Hunter Pence Aug. 30-Sept. 5, 2010 Jason Castro May 20-26, 2013 Jason Castro Aug. 19-25, 2013 Dallas Keuchel May 19-May 25, 2014 Chris Carter Aug. 11-Aug. 17, 2014
Roy Uswalt* Sept. 1-7, 2008 Miguel Tejada May 18-24, 2009 Hunter Pence Aug. 30-Sept. 5, 2010 Jason Castro May 20-26, 2013 Jason Castro Aug. 19-25, 2013 Dallas Keuchel May 19-May 25, 2014 Chris Carter Aug. 11-Aug. 17, 2014 April 27, May 3, 2015 April 27, May 3, 2015
Roy Uswalt* Sept. 1-7, 2008 Miguel Tejada May 18-24, 2009 Hunter Pence Aug. 30-Sept. 5, 2010 Jason Castro May 20-26, 2013 Jason Castro Aug. 19-25, 2013 Dallas Keuchel May 19-May 25, 2014 Chris Carter Aug. 11-Aug. 17, 2014 April 27, May 3, 2015 April 27, May 3, 2015
Roy Uswalt* Sept. 1-7, 2008 Miguel Tejada May 18-24, 2009 Hunter Pence Aug. 30-Sept. 5, 2010 Jason Castro May 20-26, 2013 Jason Castro Aug. 19-25, 2013 Dallas Keuchel May 19-May 25, 2014 Chris Carter Aug. 11-Aug. 17, 2014 Jose Altuve* April 27-May 3, 2015 Pallas Keuchel Muly 13-19, 2015
Roy Uswalt* Sept. 1-7, 2008 Miguel Tejada May 18-24, 2009 Hunter Pence Aug. 30-Sept. 5, 2010 Jason Castro May 20-26, 2013 Jason Castro Aug. 19-25, 2013 Dallas Keuchel May 19-May 25, 2014 Chris Carter Aug. 11-Aug. 17, 2014 Jose Altuve* April 27-May 3, 2015 Pallas Keuchel Muly 13-19, 2015
Roy Uswalt* Sept. 1-7, 2008 Miguel Tejjada May 18-24, 2009 Hunter Pence Aug. 30-Sept. 5, 2010 Jason Castro May 20-26, 2013 Jason Castro Aug. 19-25, 2013 Dallas Keuchel May 19-May 25, 2014 Chris Carter Aug. 11-Aug. 17, 2014 Jose Altuve* April 27-May 3, 2015 Dallas Keuchel July 13-19, 2015 Mike Fiers Aug. 17-23, 2015
Roy Lowart Sept. 1-7, 2008 Miguel Tejada May 18-24, 2009 Hunter Pence Aug. 30-Sept. 5, 2010 Jason Castro May 20-26, 2013 Jason Sastro Aug. 19-25, 2013 Dallas Keuchel May 19-May 25, 2014 Chris Carter Aug. 11-Aug. 17, 2014 Jose Altuve^ April 27-May 3, 2015 Dallas Keuchel July 13-19, 2015 Mike Fiers Aug. 17-23, 2015 Tyler White April 4-10, 2016
Roy Lowart Sept. 1-7, 2008 Miguel Tejada May 18-24, 2009 Hunter Pence Aug. 30-Sept. 5, 2010 Jason Castro May 20-26, 2013 Jason Castro Aug. 19-25, 2013 Dallas Keuchel May 19-May 25, 2014 Chris Carter Aug. 11-Aug. 17, 2014 Jose Altuve^\ April 27-May 3, 2015 Dallas Keuchel July 13-19, 2015 Mike Fiers Aug. 17-23, 2015 Mike Fiers April 4-10, 2016 Jose Altuve^\ April 11-17, 2016
Roy Lowart Sept. 1-7, 2008 Miguel Tejada May 18-24, 2009 Hunter Pence Aug. 30-Sept. 5, 2010 Jason Castro May 20-26, 2013 Jason Castro Aug. 19-25, 2013 Dallas Keuchel May 19-May 25, 2014 Chris Carter Aug. 11-Aug. 17, 2014 Jose Altuve^\ April 27-May 3, 2015 Dallas Keuchel July 13-19, 2015 Mike Fiers Aug. 17-23, 2015 Mike Fiers April 4-10, 2016 Jose Altuve^\ April 11-17, 2016
Roy Uswait^\ Sept. 1-7, 2008 Miguel Tejada May 18-24, 2009 Hunter Pence Aug. 30-Sept. 5, 2010 Jason Castro May 20-26, 2013 Jason Castro Aug. 19-25, 2013 Dallas Keuchel May 19-May 25, 2014 Chris Carter Aug. 11-Aug. 17, 2014 Jose Altuve^\ April 27-May 3, 2015 Dallas Keuchel July 13-19, 2015 Mike Fiers Aug. 17-23, 2015 Tyler White April 4-10, 2016 Jose Altuve^\ April 11-17, 2016 Colby Rasmus April 18-24, 2016
Roy Lowart Sept. 1-7, 2008 Miguel Tejada May 18-24, 2009 Hunter Pence Aug. 30-Sept. 5, 2010 Jason Castro May 20-26, 2013 Jason Sastro Aug. 19-25, 2013 Dallas Keuchel May 19-May 25, 2014 Chris Carter Aug. 11-Aug. 17, 2014 Jose Altuve^ April 27-May 3, 2015 Mike Fiers Aug. 17-23, 2015 Tyler White April 4-10, 2016 Jose Altuve^ April 11-17, 2016 Colby Rasmus April 18-24, 2016 Carlos Correa June 20-26, 2016
Roy Lowart Sept. 1-7, 2008 Miguel Tejada May 18-24, 2009 Hunter Pence Aug. 30-Sept. 5, 2010 Jason Castro May 20-26, 2013 Jason Sastro Aug. 19-25, 2013 Dallas Keuchel May 19-May 25, 2014 Chris Carter Aug. 11-Aug. 17, 2014 Jose Altuve^ April 27-May 3, 2015 Mike Fiers Aug. 17-23, 2015 Tyler White April 4-10, 2016 Jose Altuve^ April 11-17, 2016 Colby Rasmus April 18-24, 2016 Carlos Correa June 20-26, 2016
Roy Lowart Sept. 1-7, 2008 Miguel Tejada May 18-24, 2009 Hunter Pence Aug. 30-Sept. 5, 2010 Jason Castro May 20-26, 2013 Jason Sastro Aug. 19-25, 2013 Dallas Keuchel May 19-May 25, 2014 Chris Carter Aug. 11-Aug. 17, 2014 Jose Altuve^ April 27-May 3, 2015 Mike Fiers Aug. 17-23, 2015 Tyler White April 4-10, 2016 Jose Altuve^ April 11-17, 2016 Colby Rasmus April 18-24, 2016 Carlos Correa June 20-26, 2016
Roy Uswalt^\. Sept. 1-7, 2008 Miguel Tejada May 18-24, 2009 Hunter Pence. Aug. 30-Sept. 5, 2010 Jason Castro. May 20-26, 2013 Jason Castro. Aug. 19-25, 2013 Dallas Keuchel. May 19-May 25, 2014 Chris Carter Aug. 11-Aug. 17, 2014 Jose Altuve^\ April 27-May 3, 2015 Dallas Keuchel. July 13-19, 2015 Mike Fiers Aug. 17-23, 2015 Tyler White April 4-10, 2016 Jose Altuve^\ April 11-17, 2016 Colby Rasmus April 18-24, 2016 Carlos Correa June 20-26, 2016 Carlos Correa Aug. 8-14, 2016 George Springer May 29-June 4, 2017
Roy Uswalt^\. Sept. 1-7, 2008 Miguel Tejada May 18-24, 2009 Hunter Pence. Aug. 30-Sept. 5, 2010 Jason Castro. May 20-26, 2013 Jason Castro. Aug. 19-25, 2013 Dallas Keuchel. May 19-May 25, 2014 Chris Carter Aug. 11-Aug. 17, 2014 Jose Altuve^\ April 27-May 3, 2015 Dallas Keuchel. July 13-19, 2015 Mike Fiers Aug. 17-23, 2015 Tyler White April 4-10, 2016 Jose Altuve^\ April 11-17, 2016 Colby Rasmus April 18-24, 2016 Carlos Correa June 20-26, 2016 Carlos Correa Aug. 8-14, 2016 George Springer May 29-June 4, 2017
Roy Uswalt^\. Sept. 1-7, 2008 Miguel Tejada May 18-24, 2009 Hunter Pence. Aug. 30-Sept. 5, 2010 Jason Castro. May 20-26, 2013 Jason Castro. Aug. 19-25, 2013 Dallas Keuchel. May 19-May 25, 2014 Chris Carter Aug. 11-Aug. 17, 2014 Jose Altuve^\ April 27-May 3, 2015 Dallas Keuchel. July 13-19, 2015 Mike Fiers Aug. 17-23, 2015 Tyler White April 4-10, 2016 Jose Altuve^\ April 11-17, 2016 Colby Rasmus April 18-24, 2016 Carlos Correa June 20-26, 2016 Carlos Correa Aug. 8-14, 2016 George Springer May 29-June 4, 2017
Roy Uswalt^\ Sept. 1-7, 2008 Miguel Tejada May 18-24, 2009 Hunter Pence Aug. 30-Sept. 5, 2010 Jason Castro May 20-26, 2013 Jason Sastro Aug. 19-25, 2013 Chris Carter May 19-May 25, 2014 Jose Altuve^\ April 27-May 3, 2015 Dallas Keuchel July 13-19, 2015 Mike Fiers Aug. 17-23, 2015 Tyler White April 4-10, 2016 Jose Altuve^\ April 11-17, 2016 Colby Rasmus April 18-24, 2016 Carlos Correa June 20-26, 2016 Carlos Correa Aug. 8-14, 2016 George Springer May 29-June 4, 2017 Jose Altuve July 3-9, 2017 Jose Altuve July 3-9, 2017
Roy Lowart Sept. 1-7, 2008 Miguel Tejada May 18-24, 2009 Hunter Pence Aug. 30-Sept. 5, 2010 Jason Castro May 20-26, 2013 Jason Sastro Aug. 19-25, 2013 Chris Carter Aug. 11-Aug. 17, 2014 Jose Altuve^ April 27-May 3, 2015 Mike Fiers Aug. 17-23, 2015 Mike Fiers Aug. 17-23, 2015 Jose Altuve^ April 1-11, 2016 Colby Rasmus April 18-24, 2016 Carlos Correa June 20-26, 2016 Carlos Correa Aug. 8-14, 2016 George Springer May 29-June 4, 2017 Carlos Correa July 3-9, 2017 Carlos Correa Sept. 25-Oct. 1, 2017 Lustin Verlander Sept. 25-Oct. 1, 2017
Roy Lowart Sept. 1-7, 2008 Miguel Tejada May 18-24, 2009 Hunter Pence Aug. 30-Sept. 5, 2010 Jason Castro May 20-26, 2013 Jason Sastro Aug. 19-25, 2013 Chris Carter Aug. 11-Aug. 17, 2014 Jose Altuve^ April 27-May 3, 2015 Mike Fiers Aug. 17-23, 2015 Mike Fiers Aug. 17-23, 2015 Jose Altuve^ April 1-11, 2016 Colby Rasmus April 18-24, 2016 Carlos Correa June 20-26, 2016 Carlos Correa Aug. 8-14, 2016 George Springer May 29-June 4, 2017 Carlos Correa July 3-9, 2017 Carlos Correa Sept. 25-Oct. 1, 2017 Lustin Verlander Sept. 25-Oct. 1, 2017
Roy Lowart Sept. 1-7, 2018 Miguel Tejada May 18-24, 2009 Hunter Pence Aug. 30-Sept. 5, 2010 Jason Castro May 20-26, 2013 Jason Sastro Aug. 19-25, 2013 Dallas Keuchel May 19-May 25, 2014 Chris Carter Aug. 11-Aug. 17, 2014 Jose Altuve^ April 27-May 3, 2015 Mike Fiers Aug. 17-23, 2015 Mike Fiers Aug. 17-23, 2015 Jose Altuve^ April 1-11, 2016 Colby Rasmus April 18-24, 2016 Carlos Correa June 20-26, 2016 Carlos Correa June 20-26, 2016 George Springer May 29-June 4, 2017 Jose Altuve July 3-9, 2017 Carlos Correa Sept. 25-Oct. 1, 2017 Justin Verlander April 9-15, 2018 Evan Gattis June 11-17, 2018
Roy Lowart Sept. 1-7, 2018 Miguel Tejada May 18-24, 2009 Hunter Pence Aug. 30-Sept. 5, 2010 Jason Castro May 20-26, 2013 Jason Sastro Aug. 19-25, 2013 Dallas Keuchel May 19-May 25, 2014 Chris Carter Aug. 11-Aug. 17, 2014 Jose Altuve^ April 27-May 3, 2015 Mike Fiers Aug. 17-23, 2015 Mike Fiers Aug. 17-23, 2015 Jose Altuve^ April 1-11, 2016 Colby Rasmus April 18-24, 2016 Carlos Correa June 20-26, 2016 Carlos Correa June 20-26, 2016 George Springer May 29-June 4, 2017 Jose Altuve July 3-9, 2017 Carlos Correa Sept. 25-Oct. 1, 2017 Justin Verlander April 9-15, 2018 Evan Gattis June 11-17, 2018
Roy Lowart Sept. 1-7, 2018 Miguel Tejada May 18-24, 2009 Hunter Pence Aug. 30-Sept. 5, 2010 Jason Castro May 20-26, 2013 Jason Sastro Aug. 19-25, 2013 Dallas Keuchel May 19-May 25, 2014 Chris Carter Aug. 11-Aug. 17, 2014 Jose Altuve^ April 27-May 3, 2015 Mike Fiers Aug. 17-23, 2015 Mike Fiers Aug. 17-23, 2015 Jose Altuve^ April 1-11, 2016 Colby Rasmus April 18-24, 2016 Carlos Correa June 20-26, 2016 Carlos Correa June 20-26, 2016 George Springer May 29-June 4, 2017 Jose Altuve July 3-9, 2017 Carlos Correa Sept. 25-Oct. 1, 2017 Justin Verlander April 9-15, 2018 Evan Gattis June 11-17, 2018
Roy Lowart Sept. 1-7, 2018 Miguel Tejada May 18-24, 2009 Hunter Pence Aug. 30-Sept. 5, 2010 Jason Castro May 20-26, 2013 Jason Sastro Aug. 19-25, 2013 Dallas Keuchel May 19-May 25, 2014 Chris Carter Aug. 11-Aug. 17, 2014 Jose Altuve^ April 27-May 3, 2015 Mike Fiers Aug. 17-23, 2015 Mike Fiers Aug. 17-23, 2015 Jose Altuve^ April 1-11, 2016 Colby Rasmus April 18-24, 2016 Carlos Correa June 20-26, 2016 Carlos Correa June 20-26, 2016 George Springer May 29-June 4, 2017 Jose Altuve July 3-9, 2017 Carlos Correa Sept. 25-Oct. 1, 2017 Justin Verlander April 9-15, 2018 Evan Gattis June 11-17, 2018
Roy Lowart Sept. 1-7, 2018 Miguel Tejada May 18-24, 2009 Hunter Pence Aug. 30-Sept. 5, 2010 Jason Castro May 20-26, 2013 Jason Sastro Aug. 19-25, 2013 Dallas Keuchel May 19-May 25, 2014 Chris Carter Aug. 11-Aug. 17, 2014 Jose Altuve^ April 27-May 3, 2015 Mike Fiers Aug. 17-23, 2015 Mike Fiers Aug. 17-23, 2015 Jose Altuve^ April 1-11, 2016 Colby Rasmus April 18-24, 2016 Carlos Correa June 20-26, 2016 Carlos Correa June 20-26, 2016 George Springer May 29-June 4, 2017 Jose Altuve July 3-9, 2017 Carlos Correa Sept. 25-Oct. 1, 2017 Justin Verlander April 9-15, 2018 Evan Gattis June 11-17, 2018
Roy Lowart Sept. 1-7, 2018 Miguel Tejada May 18-24, 2009 Hunter Pence Aug. 30-Sept. 5, 2010 Jason Castro May 20-26, 2013 Jason Sastro Aug. 19-25, 2013 Dallas Keuchel May 19-May 25, 2014 Chris Carter Aug. 11-Aug. 17, 2014 Jose Altuve^ April 27-May 3, 2015 Mike Fiers Aug. 17-23, 2015 Mike Fiers Aug. 17-23, 2015 Jose Altuve^ April 1-11, 2016 Colby Rasmus April 18-24, 2016 Carlos Correa June 20-26, 2016 Carlos Correa June 20-26, 2016 George Springer May 29-June 4, 2017 Jose Altuve July 3-9, 2017 Carlos Correa Sept. 25-Oct. 1, 2017 Justin Verlander April 9-15, 2018 Evan Gattis June 11-17, 2018
Roy Lowart Sept. 1-7, 2018 Miguel Tejada May 18-24, 2009 Hunter Pence Aug. 30-Sept. 5, 2010 Jason Castro May 20-26, 2013 Jason Sastro Aug. 19-25, 2013 Dallas Keuchel May 19-May 25, 2014 Chris Carter Aug. 11-Aug. 17, 2014 Jose Altuve^ April 27-May 3, 2015 Mike Fiers Aug. 17-23, 2015 Mike Fiers Aug. 17-23, 2015 Jose Altuve^ April 1-11, 2016 Colby Rasmus April 18-24, 2016 Carlos Correa June 20-26, 2016 Carlos Correa June 20-26, 2016 George Springer May 29-June 4, 2017 Jose Altuve July 3-9, 2017 Carlos Correa Sept. 25-Oct. 1, 2017 Justin Verlander April 9-15, 2018 Evan Gattis June 11-17, 2018
Roy Lowart Sept. 1-7, 2018 Miguel Tejada May 18-24, 2009 Hunter Pence Aug. 30-Sept. 5, 2010 Jason Castro May 20-26, 2013 Jason Sastro Aug. 19-25, 2013 Dallas Keuchel May 19-May 25, 2014 Chris Carter Aug. 11-Aug. 17, 2014 Jose Altuve^ April 27-May 3, 2015 Mike Fiers Aug. 17-23, 2015 Mike Fiers Aug. 17-23, 2015 Jose Altuve^ April 1-11, 2016 Colby Rasmus April 18-24, 2016 Carlos Correa June 20-26, 2016 Carlos Correa June 20-26, 2016 George Springer May 29-June 4, 2017 Jose Altuve July 3-9, 2017 Carlos Correa Sept. 25-Oct. 1, 2017 Justin Verlander April 9-15, 2018 Evan Gattis June 11-17, 2018
Roy Lowart Sept. 1-7, 2018 Miguel Tejada May 18-24, 2009 Hunter Pence Aug. 30-Sept. 5, 2010 Jason Castro May 20-26, 2013 Jason Sastro Aug. 19-25, 2013 Dallas Keuchel May 19-May 25, 2014 Chris Carter Aug. 11-Aug. 17, 2014 Jose Altuve^ April 27-May 3, 2015 Mike Fiers Aug. 17-23, 2015 Mike Fiers Aug. 17-23, 2015 Jose Altuve^ April 1-11, 2016 Colby Rasmus April 18-24, 2016 Carlos Correa June 20-26, 2016 Carlos Correa June 20-26, 2016 George Springer May 29-June 4, 2017 Jose Altuve July 3-9, 2017 Carlos Correa Sept. 25-Oct. 1, 2017 Justin Verlander April 9-15, 2018 Evan Gattis June 11-17, 2018
Roy Lowart Sept. 1-7, 2018 Miguel Tejada May 18-24, 2009 Hunter Pence Aug. 30-Sept. 5, 2010 Jason Castro May 20-26, 2013 Jason Sastro Aug. 19-25, 2013 Dallas Keuchel May 19-May 25, 2014 Chris Carter Aug. 11-Aug. 17, 2014 Jose Altuve^ April 27-May 3, 2015 Mike Fiers Aug. 17-23, 2015 Mike Fiers Aug. 17-23, 2015 Jose Altuve^ April 1-11, 2016 Colby Rasmus April 18-24, 2016 Carlos Correa June 20-26, 2016 Carlos Correa June 20-26, 2016 George Springer May 29-June 4, 2017 Jose Altuve July 3-9, 2017 Carlos Correa Sept. 25-Oct. 1, 2017 Justin Verlander April 9-15, 2018 Evan Gattis June 11-17, 2018
Roy Lowart Sept. 1-7, 2018 Miguel Tejada May 18-24, 2009 Hunter Pence Aug. 30-Sept. 5, 2010 Jason Castro May 20-26, 2013 Jason Sastro Aug. 19-25, 2013 Dallas Keuchel May 19-May 25, 2014 Chris Carter Aug. 11-Aug. 17, 2014 Jose Altuve^ April 27-May 3, 2015 Mike Fiers Aug. 17-23, 2015 Mike Fiers Aug. 17-23, 2015 Jose Altuve^ April 1-11, 2016 Colby Rasmus April 18-24, 2016 Carlos Correa June 20-26, 2016 Carlos Correa June 20-26, 2016 George Springer May 29-June 4, 2017 Jose Altuve July 3-9, 2017 Carlos Correa Sept. 25-Oct. 1, 2017 Justin Verlander April 9-15, 2018 Evan Gattis June 11-17, 2018
Roy Lowart Sept. 1-7, 2018 Miguel Tejada May 18-24, 2009 Hunter Pence Aug. 30-Sept. 5, 2010 Jason Castro May 20-26, 2013 Jason Sastro Aug. 19-25, 2013 Dallas Keuchel May 19-May 25, 2014 Chris Carter Aug. 11-Aug. 17, 2014 Jose Altuve^ April 27-May 3, 2015 Mike Fiers Aug. 17-23, 2015 Mike Fiers Aug. 17-23, 2015 Jose Altuve^ April 1-11, 2016 Colby Rasmus April 18-24, 2016 Carlos Correa June 20-26, 2016 Carlos Correa June 20-26, 2016 George Springer May 29-June 4, 2017 Jose Altuve July 3-9, 2017 Carlos Correa Sept. 25-Oct. 1, 2017 Justin Verlander April 9-15, 2018 Evan Gattis June 11-17, 2018
Roy Lowart Sept. 1-7, 2018 Miguel Tejada May 18-24, 2009 Hunter Pence Aug. 30-Sept. 5, 2010 Jason Castro May 20-26, 2013 Jason Sastro Aug. 19-25, 2013 Dallas Keuchel May 19-May 25, 2014 Chris Carter Aug. 11-Aug. 17, 2014 Jose Altuve^ April 27-May 3, 2015 Mike Fiers Aug. 17-23, 2015 Mike Fiers Aug. 17-23, 2015 Jose Altuve^ April 1-11, 2016 Colby Rasmus April 18-24, 2016 Carlos Correa June 20-26, 2016 Carlos Correa June 20-26, 2016 George Springer May 29-June 4, 2017 Jose Altuve July 3-9, 2017 Carlos Correa Sept. 25-Oct. 1, 2017 Justin Verlander April 9-15, 2018 Evan Gattis June 11-17, 2018
Roy Lowart Sept. 1-7, 2018 Miguel Tejada May 18-24, 2009 Hunter Pence Aug. 30-Sept. 5, 2010 Jason Castro May 20-26, 2013 Jason Sastro Aug. 19-25, 2013 Dallas Keuchel May 19-May 25, 2014 Chris Carter Aug. 11-Aug. 17, 2014 Jose Altuve^ April 27-May 3, 2015 Mike Fiers Aug. 17-23, 2015 Mike Fiers Aug. 17-23, 2015 Jose Altuve^ April 1-11, 2016 Colby Rasmus April 18-24, 2016 Carlos Correa June 20-26, 2016 Carlos Correa June 20-26, 2016 George Springer May 29-June 4, 2017 Jose Altuve July 3-9, 2017 Carlos Correa Sept. 25-Oct. 1, 2017 Justin Verlander April 9-15, 2018 Evan Gattis June 11-17, 2018
Roy Lowart Sept. 1-7, 2008 Miguel Tejada May 18-24, 2009 Hunter Pence Aug. 30-Sept. 5, 2010 Jason Castro May 20-26, 2013 Jason Sastro Aug. 19-25, 2013 Dallas Keuchel May 19-May 25, 2014 Chris Carter Aug. 11-Aug. 17, 2014 Jose Altuve^ April 27-May 3, 2015 Mike Fiers Aug. 17-23, 2015 Mike Fiers Aug. 17-22, 2015 Jose Altuve^ April 4-10, 2016 Jose Altuve^ April 1-17, 2016 Colby Rasmus April 18-24, 2016 Carlos Correa June 20-26, 2016 Carlos Correa Aug. 8-14, 2016 George Springer May 29-June 4, 2017 Jose Altuve July 3-9, 2017 Carlos Correa Sept. 25-Oct. 1, 2017 Justin Verlander April 9-15, 2018 Evan Gattis June 11-17, 2018

ASTROS AWARD WINNERS

PLAYERS OF TH	IE MONTH
Bob Watson	May 1972
Cesar Cedeno	
Bob Watson	
Cesar Cedeno	
Art Howe	
Jose Cruz	
Kevin Bass	
Jeff Bagwell	
Richard Hidalgo	
Jeff Bagwell Lance Berkman	
Lance Berkman	
Jose Altuve	
Carlos Correa	
Jose Altuve	
Alex Bregman	
Yuli Gurriel	
Alex Bregman	
Kyle Tucker	Sept./Oct 2021
Yórdan Alvarez	June 2022
Alex Bregman	August 2022

HE DYNASTY

BY HOUSTON * ASTROS GOLDEN BY HOUSTON * ASTROS OF A M P S

ROOKIES	OF THE MON	ТН

Roy Oswalt	Aug. 2001
Kirk Saarloos	
Hunter Pence	May 2007
George Springer	
Collin McHugh	Sept. 2014
Carlos Correa	June 2015
Yuli Gurriel	July 2017
Yordan Alvarez	Juné 2019
Yordan Alvarez	July 2019
Yordan Alvarez	August 2019

PITCHERS OF THE MONTH

ASTROS FRONT OFFICE

J.R. Richard	Julv 1978
Ken Forsch	
Joe Niekro	
Joaquin Andujar	Juné 1979
J.R. Richard	Sept. 1979
J.R. Richard	
Nolan Rvan	
Nolan Rýan	May 1984
Mike Scott	
Danny Darwin^	
Darryl Kile^	
Doug Drabek	
Darryl Kile	
Randy Johnson	
Randy Johnson	
Wade Miller	April 2001
Roy Oswalt	
Roger Clemens	
Andy Pettitte	
Andy Pettitte	
Roy Oswalt	
Wandy Rodriguez	
Dallas Keuchel	April 2015
Dallas Keuchel	May 2015
Scott Kazmir	July 2015
Dallas Keuchel	Aug. 2015
Dallas Keuchel	April 2017
Lance McCullers Jr	May 2017
Justin Verlander	May 2018
Gerrit Cole	June 2019
Gerrit Cole	July 2019
Gerrit Cole	Sept. 2019
^ - shared award	

HOUSTON ALL-STAR GAME SELECTIONS

PITCHERS		IP	н	R	ER	ВВ	so	un.
1962	Turk Farrell (RHP) (28)	1.0	3	3	3	1	2	HISTORY AND RECORDS
1963	Hal Woodeshick (LHP) (30	2.0	1	0	0	1	3	STO
1964	Turk Farrell (RHP) (30)	2.0	2	1	1	1	1	ΞQ
1965	Turk Farrell (RHP) (31)	1.0	0	0	0	1	0	
1966	Claude Raymond (RHP) (2	9)		(Did not play))			
1967	Mike Cueller (LHP) (30)	2.0	1	0	0	0	2	
1969	Larry Dierker (RHP) (22)	0.1	1	0	0	0	0	
1971	Larry Dierker (RHP) (24)		(Did	l not play - inju	ured)			SPRING
	Don Wilson (RHP) (26)	2.0	0	0	0	1	2	A N
1976	Ken Forsch (RHP) (29)	1.0	0	0	0	0	1	Z X
1977	Joaquin Andujar (RHP) (24	4)	(Did	l not play - inju	ured)			
1979	Joaquin Andujar (RHP) (26	5) 2.0	2	2	2	1	0	
	Joe Niekro (RHP) (34)			(Did not play))			
	Joe Sambito (LHP) (27)	0.2	0	0	0	1	0	z
1980	J.R. Richard* (RHP) (30)	2.0	1	0	0	2	3	A P
1981	Bob Knepper (LHP) (27)	2.0	1	0	0	2	3	MEDIA
	Nolan Ryan (RHP) (34)	1.0	0	0	0	0	1	N N
1983	Bill Dawley (RHP) (25)	1,1	1	0	0	0	1	
1985	Nolan Ryan (RHP) (38)	3.0	2	0	0	2	2	
1986	Mike Scott (RHP) (31)	1.0	1	1	1	0	2	
	Dave Smith (RHP) (31)			(Did not play))			₽
1987	Mike Scott* (RHP) (32)	2.0	1	0	0	0	1	UTE MA
1988	Bob Knepper (LHP) (34)	1.0	2	1	1	1	0	E A
								¥

HOUSTON ALL-STAR GAME SELECTIONS

PITCHEE	RS (CONT.)	G			H REL	WINITE HEA	- Land	HE WEIG	HI
1989	Mike Scott (RHP) (34)	IP		Н	R (Did not play	injured)		BB	SO
1909	Dave Smith (RHP) (35)	0.2		1	(Did not play 0	- Injurea)		2	1
1991	Pete Harnisch (RHP) (24)	1.0		2	0	0		0	1
1992	Doug Jones (RHP) (35)	1.0		4	3	3		0	2
1993	Darryl Kile (RHP) (24)	1.0			(Did not play			U	
1994	Doug Drabek (RHP) (31)	0.2		4	3	1		0	1
1774	John Hudek (RHP) (27)	0.2		1	2	2		1	1
1997	Darryl Kile (RHP) (28)	0.2		•	(Did not			•	
1999	Mike Hampton (LHP) (26)	0.2		0	0	0		0	0
1,555	Jose Lima (RHP) (26)	1.0		1	0	0		0	0
	Billy Wagner (LHP) (27)	0.2		0	0	0		0	2
2000	Shane Reynolds (RHP) (32)	0.2		•	(Did not			•	-
2001	Billy Wagner (LHP) (29)	0.1		0	0	0		0	0
2003	Billy Wagner (LHP) (31)	1.0		1	1	1		0	0
2004	Roger Clemens* (RHP) (41)			5	6	3		0	2
2005	Roy Oswalt (RHP) (27)	1.0		2	2	2		1	1
2003	Roger Clemens (RHP) (42)	1.0		0	0	0		0	0
	Brad Lidge (RHP) (28)	1.0		0	0	0		0	3
2006	Roy Oswalt (RHP) (28)	1.0		0	0	0		0	1
2007	Roy Oswalt (RHP) (29)	1.0		U	(Did not			O	
2015	Dallas Keuchel* (LHP) (27)	2.0		2	1	0		0	1
2015	Will Harris (RHP) (31)	0.1		0	0	0		0	1
2010	Dallas Keuchel (LHP) (29)	0.1		U	(Did not			U	'
2017	Lance McCullers Jr. (RHP) (23)				(Did not				
		1.0		0	(Did 110t	(Diay)		0	1
2018	Justin Verlander (RHP) (35)	1.0		U	(Did not			U	'
2016	Gerrit Cole (RHP) (28)				(Did not				
	Charlie Morton (RHP) (34)	2.0		2	2	2 piay)		1	2
2019	Justin Verlander* (RHP) (36			0	0	0		0	2
2019	Ryan Pressly (RHP) (30)	1.0		U	(Did not			U	2
2021	Ryan Pressly RHP (32)				(Did not				
2021	Framber Valdez (LHP, 28)	1.0		0	(Did 110t	(Diay)		0	0
*Starter	Justin Verlander (RHP, 39)	1.0		Ü	(Did not			O	O
POSITIO	N PLAYERS								
		AB	R		H	RBI	PO	Α	E
1966	Joe Morgan* (2B) (22)	1		id not	play - Injure		0	0	0
1967	Rusty Staub (23)	1 1	0		1 1	0	0	0	0
1968	Jimmy Wynn (25)	1	0		0	0	0 0	0	0
1966	Rusty Staub (24) Denis Menke (28)	1	0		0	0	1	0	0
1970	Denis Menke (29)	0	0		0	0	2	1	0
1570	Joe Morgan (26)	2	1		1	0	0	0	0
1972	Cesar Cedeno (21)	2	1		1	0	0	0	0
	Lee May* (1B) (29)	4	0		1	1	13	2	0
1973	Cesar Cedeno* (CF) (22)	3	0		1	1	3	0	0
	Bob Watson (27)	0	0		0	0	0	0	0
1974	Cesar Cedeno (23)	2	0		0	0	2	0	0
1975	Bob Watson (29)	1	0		0	0	0	0	0
1976	Cesar Cedeno (25)	2	1		1	2	1	0	0
	Town, Dubl (21)			(Dic	d not play)				
1978	Terry Puhl (21)		0		0	0	0	1	0
1978 1979	Craig Reynolds (26)	2							
1978 1979 1980	Craig Reynolds (26) Jose Cruz (32)			(Dic	d not play)				_
1978 1979 1980 1982	Craig Reynolds (26) Jose Cruz (32) Ray Knight (29)	3	0	(Dic	0	0	1	4	0
1978 1979 1980 1982 1983	Craig Reynolds (26) Jose Cruz (32) Ray Knight (29) Dickie Thon (25)	3	0 0	(Dic	0 1	0	0	2	0
1978 1979 1980 1982 1983 1984	Craig Reynolds (26) Jose Cruz (32) Ray Knight (29) Dickie Thon (25) Jerry Mumphrey (31)	3 3 1	0 0 0	(Dic	0 1 0	0	0	2 0	0
1978 1979 1980 1982 1983 1984 1985	Craig Reynolds (26) Jose Cruz (32) Ray Knight (29) Dickie Thon (25) Jerry Mumphrey (31) Jose Cruz (37)	3 3 1	0 0 0 0	(Dic	0 1 0 0	0 0 0	0 0 0	2 0 0	0 0 0
1978 1979 1980 1982 1983 1984 1985	Craig Reynolds (26) Jose Cruz (32) Ray Knight (29) Dickie Thon (25) Jerry Mumphrey (31) Jose Cruz (37) Kevin Bass (27)	3 3 1 1	0 0 0 0 0	(Dic	0 1 0 0	0 0 0	0 0 0 0	2 0 0 0	0 0 0
1978 1979 1980 1982 1983 1984 1985 1986	Craig Reynolds (26) Jose Cruz (32) Ray Knight (29) Dickie Thon (25) Jerry Mumphrey (31) Jose Cruz (37) Kevin Bass (27) Glenn Davis (25)	3 3 1 1 1	0 0 0 0 0	(Dic	0 1 0 0 0	0 0 0 0	0 0 0 0	2 0 0 0 0	0 0 0 0
1978 1979	Craig Reynolds (26) Jose Cruz (32) Ray Knight (29) Dickie Thon (25) Jerry Mumphrey (31) Jose Cruz (37) Kevin Bass (27)	3 3 1 1	0 0 0 0 0	(Did	0 1 0 0	0 0 0	0 0 0 0	2 0 0 0	0 0 0

HOUSTON ALL-STAR GAME SELECTIONS

HEAD WY WEEK WEIGHT

** HOUSTON **ASTROS - GOLDEN & REIGNING CHAMPS

	N PLAYERS (CONT.)	AB	R	Н	RBI	PO	Α	Е	
1994	Jeff Bagwell (26)	4	1	2	0	3	2	0	
	Craig Biggio (28)	1	1	0	0	2	1	0	ASTROS COACHING STAFF
	Ken Caminiti (31)	1	0	0	0	0	0	0	20S
1995	Craig Biggio* (2B) (29)	2	1	1	1	2	1	0	AST
1996	Craig Biggio* (2B) (30)	3	0	0	1	1	2	Ō	OAO
.,,,	Jeff Bagwell (28)	2	0	0	0	5	0	0	0
1997 1998	Craig Biggio* (2B) (31)	3	0	0	0	0	4	0	
	Jeff Bagwell* (1B) (29)	3	0	0	0	8	1	0	
	Craig Biggio* (2B) (32)	3	0	0	0	0	1	0	
	Moises Alou (31)	3	1	1	0	0	0	Ō	N S
1999	Jeff Bagwell* (DH) (31)	3	0	1	0	0	0	0	HOUSTON
2001	Moises Alou (34)	1	0	0	0	0	0	0	HOI
2001	Lance Berkman (25)	2	0	1	0	0	0	0	
2002	Lance Berkman (26)	3	0	1	2	w8	1	0	
2004	Lance Berkman* (CF) (28)	2	Ō	0	0	1	0	Ō	
	Jeff Kent* (2B) (36)	2	1	1	0	2	4	1	5
	Carlos Beltran (27)	2	1	1	0	0	0	0	¥.
2005	Morgan Ensberg (29)	2	0	0	0	1	0	0	9 0
2006	Lance Berkman (30)	0	0	0	1	0	0	0	F.
2007	Carlos Lee (31)	1	Ö	0	0	Ö	Ö	0	SCOUTING + PLAYER DEVELOPMENT
2008	Lance Berkman* (1B) (32)	2	0	0	1	5	0	0	Ę
	Miguel Tejada (34)	3	1	2	0	2	2	0	_
2009	Hunter Pence (26)			(Did not play)					
	Miguel Tejada (35)	2	0	0	0	1	4	0	
2010	Michael Bourn (27)	1	0	0	0	0	0	Ō	2022 SEASON IN REVIEW
2011	Hunter Pence (28)	2	1	1	0	0	1	0	EAS
2012	Jose Altuve (22)	1	0	0	0	2	1	0	22 S
2013	Jason Castro (26)			(Did not play)					50 =
2014	Jose Altuve (24)	0	0	0	1	0	1	0	
2015	Jose Altuve* (2B) (25)	2	0	0	0	Ö	0	0	
2016	Jose Altuve* (2B) (26)	3	0	0	0	4	2	1	
2017	Jose Altuve* (2B) (27)	2	0	0	0	0	1	0	
	Carlos Correa* (SS) (22)	2	0	0	0	1	2	0	NTS
	George Springer* (LF) (27)	3	0	0	0	0	0	0	2023 OPPONENTS
2018	Jose Altuve* (2B) (28)	3	Ö	1	0	Ö	1	0	, q
	Alex Bregman# (PH-3B) (24)		1	1	1	0	0	0	•
	George Springer (CF) (28)	2	2	2	1	1	0	0	
2019	Michael Brantley* (LF) (32)	2	0	1	0	0	0	0	
	Alex Bregman* (3B) (25)	2	1	1	0	0	1	0	
	George Springer* (RF) (29)	2	1	1	0	0	Ö	0	DS
2021	Jose Altuve	-	,	(Did not play)	U	U	U	J	ORY
	Michael Brantley			(Did not play)					HISTORY AND RECORDS
	Carlos Correa			(Did not play)					+ N
2022	Kyle Tucker (RF, 25)	2	0	(Did flot play)	0	0	0	0	
2022	Jose Altuve (32)	2	U	(Did not play)	U	U	U	U	
	JUJE MILUVE (JZ)			(Did Hot play)					
*Starter	Yordan Alvarez (25)			(Did not play)					

HOUSTON ASTROS ALL-TIME ROSTER

Includes all players who have participated in one or more official Major League games for the Houston franchise, 1962 through 2020. (American League as of 2013)

Bland, Nate (LHP) - 2003

A (34)

® HOUSTON ★ASTROS ■ GOLDE

Abad, Fernando (LHP) - 2010-12 Abad, Fernando (LHP) - 2010-12 Abercombie, Reggie (OF) - 2008 Abreu, Bob (OF) - 1996-97 Abreu, Bryan (RHP) - 2019-2022 Abreu, Juan (RHP) - 2011 Adlesh, Dave (C) - 1963-68 Afenir, Troy (C) - 1987 Agee, Tommie (OF) - 1973 Agosto, Juan (LHP) - 1987-90, 93 Albers, Matt (RHP) - 2006-07, 14 Alfaro, Jason (IF) - 2004 Alou, Jesus (OF) - 1969-73, 78-79 Alou, Moises (OF) - 1998-01 Alou, Moises (OF) - 1998-01 Altuve, Jose (IF) - 2011-22 Alvarez, Jose (IF) - 2011-22 Alvarez, Yordan (OF) - 2019-22 Amalfitano, Joe (IF) - 1962 Amalfitano, Joe (IF) - 1962 Ambriz, Hector (RHP) - 2012-13 Andersen, Larry (RHP) - 1986-90 Anderson, John (RHP) - 1962 Anderson, Josh (OF) - 2007 Andrews, Rob (IF) - 1975-76 Andujar, Joaquin (RHP) - 1976-81, 88 Ankiel, Rick (OF) - 2013 Anthony, Eric (OF) - 1989-93 Aoki, Norichika (OF) - 2017 Arias, Alberto (RHP) - 2008-09 Arlich, Don (LHP) - 1965-66 Armenteros, Rogelio (RHP) - 2019-20 Ashby, Alan (C) - 1979-89 Aspromonte, Bob (IF) - 1962-68 Astacio, Ezequiel (RHP) – 2005-06 Astacio, Pedro (RHP) - 2001 Ausmus, Brad (C) - 1997-98, 01-08

B (94)

Backe, Brandon (RHP) - 2004-09 Baez, Pedro (RHP) - 2021 Bagwell, Jeff (IF) - 1991-05 Bailey, Brandon (RHP) - 2020 Bailey, Mark (C) - 1984-88 Bako, Paul (C) - 1999-00 Baldwin, Jeff (OF) - 1990 Baldwin, Reggie (C) - 1978-79 Bales, Lee (IF) - 1967 Banks, Josh (RHP) - 2010 Bannister, Alan (IF) - 1984 Bannister, Floyd (LHP) - 1977-78 Barker, Glen (OF) - 1999-01 Barlow, Mike (RHP) - 1976 Barmes, Clint (IF) - 2011 Barnes, Brandon (OF) - 2012-13 Barrios, Manuel (RHP) - 1997 Barzilla, Philip (LHP) - 2006 Bass, Anthony (RHP) - 2014 Bass, Kevin (OF) - 1982-89, 93-94 Bateman, John (C) - 1963-68 Batista, Raphael (IF) - 1973, 75 Bazardo, Yorman (RHP) - 2009 Beauchamp, Jim (OF) - 1964-65, 70 Bedard, Erik (LHP) - 2013 Belinsky, Bo (LHP) - 1967 Bell, Buddy (IF) - 1988 Bell, Derek (OF) - 1995-99 Bell, Eric (LHP) - 1993 Beltrán, Carlos (OF) - 2004, 2017 Bergman, Dave (IF/OF) - 1978-81 Bergman, Sean (RHP) - 1998-99 Berkman, Lance (OF) - 1999-10 Berra, Dale (IF) - 1987 Berry, Sean (IF) - 1996-98 Biagini, Joe (RHP) - 2019-20 Biancalana, Buddy (IF) - 1987 Bielak, Brandon (RHP) - 2020-22 Biggio, Craig (C/IF/OF) - 1988-07 Billingham, Jack (RHP) - 1969-71 Bixler, Brian (IF) - 2012 Bjorkman, George (C) - 1983 Blackley, Travis (LHP) - 2013 Blair, Willie (RHP) - 1992 Blanco, Ronel (RHP) - 2022

Blasingame, Wade (LHP) - 1967-72 Blefary, Curt (1B) - 1969 Blum, Geoff (IF) - 2002-03, 08-10 Bochy, Bruce (C) - 1978-80 Boever, Joe (RHP) - 1992 Bogar, Tim (IF) - 1997-00 Bogusevic, Brian (OF) - 2010-12 Bond, Walt (IF) - 1964-65 Boone, Aaron (IF) - 2009 Boone, Dan (RHP) - 1982 Borbon, Pedro (LHP) - 2002 Borders, Pat (C) - 1995 Borkowski, Dave (RHP) - 2006-08 Boswell, Ken (IF) - 1975-77 Bottenfield, Kent (RHP) - 2001 Bourgeois, Jason (OF) - 2010-11 Bourn, Michael (OF) - 2008-11 Bouton, Jim (RHP) - 1969-70 Bowen, Ryan (RHP) - 1991-92 Bradey, Don (RHP) - 1964 Brand, Ron (C) - 1965-68 Brandt, Jackie (OF) - 1967 Brantley, Michael (OF) - 2019-22 Bream, Sid (IF) - 1994 Bregman, Alex (IF) - 2016-22 Brocail, Doug (RHP) - 1995-96, 08-09 Brown, Hal (RHP) - 1963-64 Brown, Hunter (RHP) - 2022 Brown, Ollie (OF) - 1974 Browne, Byron (OF) - 1968 Browne, Pidge (IF) - 1962 Bruce, Bob (RHP) - 1962-66 Brumley, Mike (IF) - 1993, 95 Brunet, George (LHP) - 1962-63 Bruntlett, Eric (IF) - 2003-07 Bryant, Don (C) - 1969-70 Buchanan, Jake (RHP) - 2014-15 Buchholz, Taylor (RHP) - 2006 Buck, Travis (OF) - 2012 Buddin, Don (IF) - 1962 Bullinger, Kirk (RHP) - 2003-04 Bullock, Eric (OF) - 1985-86 Burke, Chris (IF) - 2004-07 Burns, Mike (RHP) - 2005 Busby, Jim (OF) - 1962 Busse, Ray (IF) - 1971, 73-74 Buzhardt, John (RHP) - 1967-68 Byrdak, Tim (LHP) - 2008-10

C (74)

Cabell, Enos (IF) - 1975-80, 84-85 Cabrera, Jose (RHP) - 1997-00 Cacek, Craig (IF) - 1977 Calhoun, Jeff (LHP) 1984-86 Camacho, Ernie (RHP) - 1988 Caminiti, Ken (IF) - 1987-94, 99-00 Campbell, Dave (IF) - 1973-74 Campbell, Jim (C) - 1962-63 Camppell, Jim (C) - 1962-63 Cancel, Robinson (C) - 2011 Candaele, Casey (IF) - 1988, 90-93 Cangelosi, John (OF) - 1995-96 Cannon, Joe (OF) - 1977-78 Cano, Jose (RHP) - 1989 Capel, Mike (RHP) - 1991 Cappuzzello, George (LHP) - 1982 Cardinal, Conrad (RHP) - 1963 Carpenter, David (RHP) - 2011-12 Carpenter, David (RHP) - 2011 Carpin, Frank (LHP) - 1966 Carr, Chuckie (OF) - 1997 Carter, Chris (IF/OF) - 2013-15 Cash, Kevin (C) - 2010 Cassel, Jack (RHP)-2008 Cassel, Jack (RHP) - 2008 Castellanos, Humberto (RHP) - 2020 Castilla, Vinny (3B) - 2001 Castilla, Vinny (3B) - 2001 Castro, Jason (C) - 2010-16, 2021-22 Cedeno, Andujar (IF) - 1990-94, 96 Cedeno, Cesar (OF) - 1970-81 Cedeno, Roger (OF) - 2000 Cedeno, Ronny (IF) - 2013 Cedeno, Xavier (LHP) - 2011-13

Centeno, Juan (C) - 2017 Cerv. Bob (OF) - 1962 Chacin, Gustavo (LHP) - 2010 Chacon, Shawn (RHP) - 2008 Chapman, Kevin (LHP) - 2013-16 Charles, Frank (C) - 2000 Chavez, Raul (C) - 2000, 02-05 Chen, Bruce (LHP) - 2003 Childress, Rocky (RHP) - 1987-88 Chiles, Rich (OF) - 1971-72, 76 Chirinos, Robinson (C) 2019 Cicotte, Al (RHP) - 1962 CLCOTTE, AI (RHP) - 1962 Cisnero, Jose (RHP) - 2013-14 Clancy, Jim (RHP) - 1989-91 Clark, Cody (C) - 2013 Clark, Dave (OF) - 1998 Clark, Terry (RHP) - 1990, 96 Clemens, Paul (RHP) - 2013-14 Clemens, Roger (RHP) - 2004-06 Clippard, Tyler (RHP) - 2017 Colbert, Nate (IF) - 1966, 68 Cole, Gerrit (RHP) - 2018-2019 Conger, Hank (C) - 2015 Cook, Ron (LHP) - 1970-71 Coombs, Danny (LHP) - 1963-69 Cooper, Gary (IF) - 1991 Cordero, Francisco (RHP) - 2012 Corporan, Carlos (C) - 2011-14 Correa, Carlos (IF) - 2015-21 Corsi, Jim (RHP) - 1991 Cosart, Jarred (RHP) - 2013-14 Cosgrove, Mike (LHP) - 1972-76 Coste, Chris (C) - 2009 Crawford, Jim (LHP) - 1973, 75 Crawford, Willie (OF) - 1977 Cromer, Tripp (IF) - 2000, 03 Crowe, Trevor (OF) - 2013 Cruz, Jose (OF) - 1975-87 Cruz Jr., Jose (OF) - 2008 Cruz, Nelson (RHP) - 2001-02 Cruz, Rhiner (RHP) - 2012-13 Cuellar, Mike (LHP) - 1965-68 Culver, George (RHP) - 1970-72

CEMENT THE D

D (51)

Dahl, Jay (LHP) - 1963 Daigle, Casey (RHP) - 2010 Dalgie, Casey (KHP) - 2010
Darwin, Danny (RHP) - 1986-90, 96
Daugherty, Jack (IF) - 1993
DaVanon, Jerry (IF) - 1975-76
Davidson, Mark (OF) - 1989-91
Davis, Brock (OF) - 1963-64, 66
Davis, J.D. (IF) - 2017-18
Davis, Ron (OF) - 1962, 66-68
Davis Tomy (OF) - 1962, 66-68
Davis Tomy (OF) - 1962, 76-87 Davis, Ron (OF) - 1962, 66-68 Davis, Tommy (OF) - 1969-70 Dawley, Bill (RHP) - 1983-85 Dawson, Ronnie (OF) - 2021 De Goti, Alex (IF) - 2021 de la Rosa, Jesus (OF) - 1975 De Leon, Jorge (RHP) - 2013-14 de los Santos, Ramon (LHP) - 1974 de los Santos, Ramon (LHP) - 1974 Deduno, Samuel (RHP) - 2014-15 Deetz, Dean (RHP) - 2018 Del Rosario, Enerio (RHP) - 2010-12 Deshaies, Jim (LHP) - 1985-91 Devenski, Chris (RHP) - 2016-20 Diaz, Alex (OF) - 1999 Diaz, Alex (OF) - 1999 Diaz, Alex (OF) - 1999 Diaz, Dayan (RHP) - 2017 Diaz, Yanier (C) - 2022 Dickson, Jim (RHP) - 1963 Dierker, Larry (RHP) - 1964-76 DiLauro, Jack (LHP) - 1970 DiPino, Frank (LHP) - 1982-86 DiPino, Frank (LHP) - 1982-86 Distefano, Benny (IF/OF) - 1992 Dixon, Tom (RHP) - 1977-79 Dominguez, Matt (IF) - 2012-14 Donnels, Chris (IF) - 1993-95 Doran, Bill (IF) - 1982-90 Dotel, Octavio (RHP) - 2000-04 Dougherty, Jim (RHP) - 1995-96

GOLDEN

E (15)

○ HOUSTON * ASTROS

Earley, Arnold (LHP) - 1967
Easler, Mike (OF) - 1973-75
Edens, Tom (RHP) - 1993-94
Edwards, John (C) - 1969-74
Eilers, Dave (RHP) - 1996-74
Eilers, Dave (RHP) - 1998-01
Elmore, Jake (IF) - 2013
Emanuel, Kent (LHP) - 2021
Ensberg, Morgan (IF) - 2000, 02-07
Erstad, Darin (OF) - 2008-09
Escalona, Sergio (LHP) - 2011
Esposito, Brian (C) - 2010
Eusebio, Tony (C) - 1991, 94-01
Everett, Adam (IF) - 2001-07
Everett, Carl (OF) - 1998-99

F (35)

Farnsworth, Kyle (RHP) - 2014 Farrell, Dick (RHP) - 1962-67 Fazio, Ernie (IF) - 1962-63 Federowicz, Tim (C) - 2018 Felder, Mike (OF) - 1994 Feldman, Scott (RHP) - 2014-16 Feliz, Michael (RHP) - 2015-17 Feliz, Pedro (IF) - 2010 Fenwick, Bob (IF) - 1972 Ferguson, Joe (C) - 1977-78 Fernandez, Jared (RHP) - 2003-04 Fernandez, Sid (LHP) - 1997 Fick, C.J. (RHP) - 2012 Fields, Josh (RHP) - 2013-16 Fiers, Mike (RHP) - 2015-17 Figueroa, Nelson (RHP) - 2010-11 Finley, Steve (OF) - 1991-94 Fischlin, Mike (IF) - 1977-78, 80 Fishel, John (OF) - 1988 Fisher, Brian (RHP) - 1990 Fisher, Derek (OF) - 2017-19 Fister, Doug (RHP) - 2016 Foltynewicz, Mike (RHP) - 2014 Forsch, Bob (RHP) - 1988-89 Forsch, Ken (RHP) - 1970-80 Fowler, Dexter (OF) - 2014 Fox, Nellie (IF) - 1964-65 France, J.P. (RHP) - 2022 Francisco, Ben (OF) - 2012 Franco, John (LHP) - 2005 Franklin, Wayne (LHP) - 2000-01 Freese, Gené (IF) - 1966 Fulchino, Jeff (RHP) - 2009-11 Fuller, Jim (OF) - 1977 Funk, Tom (LHP) - 1986

G (68)

Gaines, Joe (OF) - 1964-66
Gainey, Ty (OF) - 1985-87
Galarraga, Armando (RHP) - 2012
Gallagher, Bob (OF) - 1973-74
Gallo, Mike (LHP) - 2003-06
Garcia, Luis (RHP) 2020-22
Garcia, Kiko (IF) - 1981-82
Garcia, Ramon (RHP) - 1997
Garcia, Grain (RHP) - 2021
Garcia, Francis (RHP) - 2021
Gardner, Art (OF) - 1975, 77
Gardner, Chris (RHP) - 1991
Garner, Phil (IF) - 1981-87
Garza Jr., Ralph (RHP) - 2021
Gattis, Evan (OF) - 2015-18
Geary, Geoff (RHP) - 2008-09
Geidman, Rich (C) - 1990
Geidger, Gary (OF) - 1969-70

Gentile, Jim (IF) - 1965-66 Gernert, Dick (IF) - 1962 Gernert, Dick (IF) - 1962 Geronimo, Cesar (0F) - 1969-71 Gervacio, Sammy (RHP) - 2009-10 Gibbon, Joe (LHP) - 1972 Giles, Ken (RHP) - 2016-18 Gilson, Hal (RHP) - 1968 Gimenez, Hector (C) - 2006 Ginter, Keith (IF) - 2000-02 Gipson, Charles (OF) - 2005 Giusti, Dave (RHP) - 1962, 64-68 Gladding, Fred (RHP) - 1962, 64-68 Gladding, Fred (RHP) - 1968-73 Goff, Jerry (C) - 1995-96 Golden, Jim (RHP) - 1962-63 Gomez, Carlos (OF) - 2015-16 Gonzalez, Edgar (RHP) - 2012-13 Gonzalez, Julio (IF) - 1977-80 Gonzalez, Luis (OF) - 1990-95, 97 Gonzalez, Marwin (IF) - 2012-18, 21 Gooden, Dwight (RHP) - 2000 Goodman, Billy (IF) - 1962 Goodrum, Niko (OF) - 2022 Goodon, Tom (RHP) - 2002 Goss, Howie (OF) - 1963 Gotay, Julio (IF) - 1966-69 Granger, Wayne (RHP) - 1975 Grant, Mark (RHP) - 1993 Graveman, Kendall (RHP) - 2021 Green, Jason (RHP) - 2000 Greene, Tommy (RHP) - 1997 Greene, Tyler (IF) - 2012 Gregerson, Luke (RHP) - 2015-17 Greif, Bill (RHP) - 1971 Greinke, Zack (RHP) -2019-21 Griffin, Tom (RHP) - 1969-76 Griffiths, Jeremy (RHP) - 1969-/6 Griffiths, Jeremy (RHP) - 2004 Gross, Greg (OF/IF) - 1973-76, 89 Gross, Kip (RHP) - 2000 Grossman, Robbie (OF) - 2013-15 Grote, Jerry (C) - 1963-64 Grzanich, Mike (RHP) - 1998 Guduan, Reymin (LHP) - 2017-19 Guerrero, Juan (IF) - 1992 Guinn, Skip (LHP) - 1969, 71 Gullickson, Bill (RHP) - 1990 Gurriel, Yuli (IF) - 2016-22 Gurrier, Full (IF) - 2016-22 Gustave, Jandel (RHP) - 2016-17 Gutierrez, Juan (RHP) - 2007 Gutierrez, Ricky (IF) 1995-99 Guzman, Jesus (IF/OF) - 2014

H (67)

Hajek, Dave (IF) - 1995-96 Halama, John (LHP) - 1998 Hall, Bill (IF) - 2011 Hampton, Mike (LHP) - 1994-99, 09 Happ, J.A. (LHP) - 2010-12 Hardy, Carroll (OF) - 1963-64 Hardy, Larry (RHP) - 1976 Harnisch, Pete (RHP) - 1991-94 Harrell, Lucas (RHP) - 2011-14 Harris, Alonzo (OF) - 1967 Harris, Buddy (RHP) - 1970-71 Harris, Reggie (RHP) - 1998 Harris, Will (RHP) - 2015-19 Harrison, Chuck (IF) - 1965-67 Hartgraves, Dean (LHP) - 1995-96 Hartman, J.C. (IF) - 1962-63 Hartman, Ryan (LHP) - 2021 Harville, Chad (RHP) - 2004-05 Hatcher, Billy (OF) - 1986-89 Hawkins, LaTroy (RHP) - 2008-09 Hayes, Charlie (IF) - 2001 Heath, Bill (C) - 1966-67 Heathcock, Jeff (RHP) - 1983, 85, 87-88 Heep, Danny (OF) - 1979-82 Heist, Al (OF) - 1962 Helms, Tommy (IF) - 1972-75 Henderson, Steve (OF) - 1988 Henneman, Mike (RHP) - 1995 Hennis, Randy (RHP) - 1990 Henriquez, Oscar (RHP) - 1997 Hensley, David (UT) - 2022 Henry, Bill (LHP) - 1969 Henry, Butch (LHP) - 1992 Henry, Doug (RHP) - 1998-00 Henry, Dwayne (RHP) - 1991 Hernandez, Anderson (IF) - 2010

Hernandez, Carlos (IF) - 1999
Hernandez, Carlos (LHP) - 2001-02, 04
Hernandez, Enrique (IF/OF) - 2014
Hernandez, Manny (RHP) - 1986-87
Hernandez, Roberto (RHP) - 2015
Hernandez, Roberto (RHP) - 2015
Hernandez, Runelvys (RHP) - 2008
Hernandez, Runelvys (RHP) - 2008
Hernandez, Zwier (RHP) - 1990-93, 96
Herrera, Jose (OF/IF) - 1967-88
Hertz, Steve (IF) - 1964-78
Hertz, Steve (IF) - 1964-78
Hertz, Steve (IF) - 1964-79
Hidalgo, Richard (OF) - 1997-04
Hirsh, Jason (RHP) - 2006
Hoenner, Joe (LHP) - 1963-64
Hoes, L.J. (OF) - 2013-15
Hoffman, John (C) - 1964-65
Holt, Chris (RHP) - 1996-00
House, J.R. (C) - 2006, 08
House, Pat (LHP) - 1967-68
Householder, Paul (OF) - 1987
Howard, Larry (C) - 1970-73
Howard, Larry (C) - 1970-73
Howard, Wilbur (OF) - 1974-78
Howe, Art (IF) - 1976-82
Howell, Jack (IF) - 1998-99
Hoyt, James (RHP) - 2016-18
Hudek, John (RHP) - 2016-18
Hudek, John (RHP) - 2016-18
Hudek, John (RHP) - 2016-18
Hudek, Philip (RHP) - 2013
Hunter, Brian (OF) - 1994-96, 02-03

CEMENT THE

ASTROS FRONT OFFICE

SCOUTING + PLAYER DEVELOPMENT

2022 SEASON IN REVIEW

2023 OPPONENTS

HISTORY AND RECORDS

395

I (4)

Incaviglia, Pete (OF) - 1992, 98 Inglett, Joe (IF) - 2011 Ivey, Tyler (RHP) - 2021 Ivie, Mike (IF) - 1981-82

J (28)

Jackson, Chuck (IF) - 1987-88 Jackson, Mike (RHP) - 2001 Jackson, Sonny (IF) - 1963-67 James, Chris (OF) - 1993 James, Josh (RHP) - 2018-21 Jankowski, Jordan (RHP) - 2017 Javier, Cristian (RHP) - 2020-22 Javier, Ignacio (OF) - 1976 Javier, Stan (OF) - 1999 Jennings, Jason (RHP) - 2007 Jimerson, Charlton (OF) – 2005-06 Johnson, Chris (IF) - 2009-12 Johnson, Clifford (C/IF/OF) - 1972-77 Johnson, Jerry (RHP) - 1974 Johnson, Jonathan (RHP) - 2003 Johnson, Ken (RHP) - 1962-65 Johnson, Randy (LHP) - 1998 Johnson, Russ (IF) - 1997-00 Johnstone, John (RHP) - 1996 Jones, Chris C. (OF) - 1992 Jones, Chris D. (OF) - 1985 Jones, Doug (RHP) - 1992-93 Jones, Gordon (RHP) - 1964-65 Jones, Jimmy (RHP) - 1991-92 Jones, Taylor (IF) - 2020-22 Jones, Todd (RHP) - 1993-96 Juden, Jeff (RHP) - 1991, 93 Jutze, Skip (C) - 1973-76

K (22)

Kasko, Eddie (IF) - 1964-65 Kata, Matt (IF) - 2009 Kazmir, Scott (LHP) - 2015 Kelleher, Mick (IF) - 1974 Kemmerer, Russ (RHP) - 1962-63 Kemp, Tony (OF) - 2016-19 Kent, Jeff (IF) - 2003-04 Keough, Matt (RHP) - 1986 Keppinger, Jeff (IF) - 2009-11 Kerfeld, Charlie (RHP) - 1985-87, 90 Keuchel, Dallas (LHP) - 2012-18 Kile, Darryl (RHP) - 1991-97 King, Hal (C) - 1967-68 Knepper, Bob (LHP) - 1981-89 Knietly, Alan (C/OF) - 1979-82 Knight, Ray (IF) - 1982-84 Knorr, Randy (C) - 1996-97, 99 Knudson, Mark (RHP) - 1985-86 Konieczny, Doug (RHP) - 1973-75, 77 Kratz, Erik (C) - 2016 Krauss, Marc (OF) - 2013-14 Kroll, Gary (RHP) - 1966

⊕ HOUSTON*ASTROS < GOLDEN

L (42)

LaCorte, Frank (RHP) - 1979-83 LaCoss, Mike (RHP) - 1982-84 Ladd, Peter (RHP) - 1979 Laird, Brandon (IF) - 2012-13 Lamabe, Jack (RHP) - 1965 Lamb, Mike (IF) - 2004-07 Lampard, Keith (IF) - 1969-70 Landestoy, Rafael (IF) - 1978-81 Landis, Jim (OF) - 1967 Lane, Jason (OF) - 2002-07 Larker, Norm (IF) - 1962 Larsen, Don (RHP) - 1964-65 Larson, Dan (RHP) - 1976-77 Latman, Barry (RHP) - 1966-67 LeBlanc, Wade (LHP) - 2013 Lee, Carlos (OF) - 2007-12 Lee, Don (RHP) - 1965-66 Lee, Korey (C) - 2022 Lemaster, Denny (LHP) - 1968-71 Lemongello, Mark (RHP) - 1976-78 Leonard, Jeff (OF) - 1978-81 Lidge, Brad (RHP) - 2002-07 Lillis, Bob (IF) - 1962-67 Lima, Jose (RHP) - 1997-01 Lindeman, Jim (IF) - 1993 Lindstrom, Matt (RHP) - 2010 Linebrink, Scott (RHP) - 2000-03 Liriano, Francisco (LHP) - 2017 Listach, Pat (IF) - 1997 Lo, Chia-Jen (RHP) - 2013 Lofton, Kenny (OF) - 1991 Lombardozzi, Steve (IF) - 1989-90 Lombardozzi, Steve (IF) - 1989-5 Lopes, Davey (IF/OF) - 1986-87 Lopez, Aurelio (RHP) - 1986-87 Lopez, Minton (RHP) - 2009-12 Lopez, Wilton (RHP) - 2009-12 Loretta, Mark (IF) - 2002, 07-08 Loucks, Scott (OF) - 1980-83 Lowrie, Jed (IF) - 2012, 2015 Lugo, Julio (IF) - 2000-03 Lyles, Jordan (RHP) - 2011-13 Lyon, Brandon (RHP) - 2010-12

M (102)

MacKenzie, Ken (LHP) - 1965 Madden, Mike (LHP) - 1983-86 Maddux, Mike (RHP) - 2000 Magadan, Dave (IF) - 1995 Magnante, Mike (LHP) - 1997-98 Mahoney, Jim (IF) - 1965 Majewski, Gary (RHP) - 2010 Maldonado, Martín (C) - 2018-22 Mallicoat, Rob (LHP) - 1987, 91-92 Mancini, Trey (UT) - 2022 Mann, Jim (RHP) - 2001-02 Mantilla, Felix (IF) - 1966 Manwaring, Kirt (C) - 1996 Manzella, Tommy (IF) - 2009-10 Marisnick, Jake (OF) - 2014-19 Marshall, Mike (RHP) - 1970 Martes, Francis (RHP) - 2017 Martin, Corbin (RHP) - 2019 Martin, Tom (LHP) - 1997 Martinez, David (RHP) - 2013-14 Martinez, Fernando (OF) - 2012-13 Martinez, J.D. (OF) - 2011-13 Martinez, Marty (IF) - 1969-71 Martinez, Pedro (LHP) - 1995 Martinez, Seth (RHP) - 2021-22 Mason, Roger (RHP) - 1989 Mathews, Eddie (IF) - 1967 Mathews, T.J. (RHP) - 2002 Mathis, Ron (RHP) - 1985, 87 Matijevic, J.J. (OF) - 2022 Maton, Phil (RHP) - 2021-22 Matranga, Dave (IF) - 2003 Matsui, Kazuo (IF) - 2008-10 Maxwell, Justin (OF) - 2012-13 May, Derrick (OF) - 1995-96 May, Lee (IF) - 1972-74 May, Milt (C) - 1974-75 Mayberry, John (IF) - 1968-71 Maybin, Cameron (OF) - 2017

Mayfield, Jack (IF) - 2019-20 Maysonet, Edwin (IF) - 2008-09 McCann, Brian (C) - 2017-18 McCormick, Chas (OF) - 2020-22 McCullers Jr., Lance (RHP) - 2015-22 McCurry, Jeff (RHP) - 1999 McEwing, Joe (IF) - 2006 McFadden, Leon (IF) - 1968-70 McGriff, Terry (C) - 1990 McHugh, Collin (RHP) - 2014-19 McKnight, Tony (RHP) - 2000-01 McLaughlin, Mike "Bo" (RHP) - 1976-79 McLemore, Mark (IF) - 1991 McLemore, Mark (LHP) - 2007 McMahon, Don (RHP) - 1962-63 McMurtry, Craig (RHP) - 1995 Meacham, Rusty (RHP) - 2000 Meadows, Louie (OF) - 1986, 88-90 Meads, Dave (LHP) - 1987-88 Mejias, Roman (OF) - 1962 Melancon, Mark (RHP) - 2010-11 Meluskey, Mitch (C) - 1998-00, 03 Mendoza, Mike (RHP) - 1979 Menke, Denis (IF) - 1968-71, 74 Merced, Orlando (OF) - 2001-03 Metzger, Roger (IF) - 1971-78 Meyer, Brian (RHP) - 1988-90 Meyers, Jake (OF) - 2021-22 Miceli, Dan (RHP) - 2003-04 Micheals, Jason (OF) - 2009-11 Mieske, Matt (OF) - 1999-00 Milbourne, Larry (IF) - 1974-76 Miley, Wade (RHP) - 2019 Miller, Norm (OF) - 1965-73 Miller, Orlando (IF) - 1994-96 Miller, Trever (LHP) - 1998-99, 06-07 Miller, Wade (RHP) - 1999-04 Minor, Blas (RHP) - 1997 Mizerock, John (C) - 1983-86 Mlicki, Dave (RHP) - 2001-02 Moehler, Brian (RHP) - 2003, 07-10 Moffitt, Randy (RHP) - 1982 Montalvo, Rafael (RHP) - 1986 Monteagudo, Aurelio (RHP) - 1980 Monteagudo, Aurelio (RHP) - 1966 Montero, Rafael (RHP) - 2021-22 Montgomery, Ray (OF) - 1996-98 Moore, Scott (IF) - 2012 Moran, Colin (IF) - 2016-17 Moran, Omar (OF) - 1992 Moreno, Omar (OF) - 1983 Morgan, Joe (IF) - 1963-71, 80 Morman, Alvin (LHP) - 1996 Morton, Charlie (RHP) - 2017-18 Mota, Andy (IF) - 1991 Mouton, James (OF) - 1994-97 Mumphrey, Jerry (OF) - 1994-97 Mumphrey, Jerry (OF) - 1983-85 Munro, Pete (RHP) - 2002-04 Munson, Eric (C) - 2006-07 Murphy, Rob (LHP) - 1992 Murrell, Ivan (OF) - 1963-64, 67-68 Musgrove, Joe (RHP) - 2016-17 Mushinski, Parker (LHP) - 2022 Myers, Brett (RHP) - 2010-12

Maye, Lee (OF) - 1965-66

N (14)

Nagy, Mike (RHP) - 1974 Navarro, Oswaldo (IF) - 2010 Neris, Hector (RHP) - 2022 Neshek, Pat (RHP) - 2015-16 Nevin, Phil (IF) - 1995 Newhan, David (INF) - 2008 Nichols, Carl (C) - 1989-91 Nicholson, Dave (OF) - 1966 Niekro, Joe (RHP) - 1975-85 Niemann, Randy (LHP) - 1979-80 Nitkowski, C.J. (LHP) - 1998 Norris, Bud (RHP) - 2009-13 Nortis, Bud (RHP) - 2009-13

O (15)

Oberholtzer, Brett (LHP) 2013-15 Oberkfell, Ken (IF) - 1990-91 O'Bradovich, Jim (IF) - 1978 Odorizzi, Jake (RHP) - 2021-22 Oliver, Darren (LHP) - 2004 Olson, Gregg (RHP) - 1996 Ortiz, Javier (OF) - 1990-91 Ortiz, Russ (RHP) - 2009 Osinski, Dan (RHP) - 1970 Osteen, Claude (LHP) - 1974 Osuna, Al (LHP) - 1990-93 Osuna, Roberto (RHP) - 2018-20 Oswalt, Roy (RHP) - 2001-10 Owens, Jim (RHP) - 1964-67 Owens, Rudy (LHP) - 2014

CEMENT THE DY

P (48)

HEAD WOV THE WEIGH

Paciorek, John (OF) - 1963 Pagnozzi, Matt (C) - 2013 Palmeiro, Orlando (OF) - 2004-07 Pankovits, Jim (IF) - 1984-88 Paredes, Enoli (RHP) - 2020-22 Paredes, Jimmy (IF) - 2011-13 Parker, Rick (OF) - 1993 Paronto, Chad (RHP) - 2008-09 Patton, Troy (LHP) - 2007 Paulino, David (RHP) - 2016-17 Paulino, Felipe (RHP) - 2007, 09-10 Peacock, Brad (RHP) - 2013-20 Pearce, Steve (OF) - 2012 Pena, Bert (IF) - 1981, 83-87 Pena, Carlos (IF) - 2013 Peña, Jeremy (IF) - 2022 Pena, Tony (C) - 1997 Pence, Hunter (OF) - 2007-11 Pendelton, Jim (OF) - 1962 Pendleton, Lance (RHP) - 2011 Pentz, Eugene (RHP) - 1976-78 Pepitone, Joe (IF) - 1970 Pérez, Cionel (LHP) - 2018-20 Perez, Joe (IF) - 2022 Perez, Oliver (LHP) - 2015 Perez, Tomas (IF) - 2008 Perez, Yorkis (LHP) - 2000 Petagine, Roberto (IF) - 1994 Petit, Gregorio (IF) - 2014 Pettitte, Andy (LHP) - 2004-06 Phillips, J.R. (IF) - 1997-98 Pichardo, Hipolito (RHP) - 2002 Pittman, Joe (IF) - 1981-82 Pizarro, Juan (LHP) - 1973 Pladson, Gordon (RHP) - 1979-82 Plantier, Phil (OF) - 1995 Pointer, Aaron (OF) - 1963, 66-67 Porter, Colin (OF) - 2003 Portugal, Mark (RHP) - 1989-93 Powell, Brian (RHP) - 2000-01 Powell, Jay (RHP) - 1998-01 Powell, Ross (LHP) - 1994-95 Presley, Alex (OF) - 2014-15 Pressly, Ryan (RHP) - 2018, 2019-22 Pruitt, Austin (RHP) 2020-21 Puffer, Brandon (RHP) - 2002-03 Puhl, Terry (OF) - 1977-90 Pujols, Luis (C) - 1977-83

Q (2)

Qualls, Chad (RHP) - 2004-07, 14-15 Quintero, Humberto (C) – 2005-11

R (49)

Rader, Doug (IF) - 1967-75 Raley, Brooks (LHP) 2020-21 Ramirez, Rafael (IF) - 1988-92 Ramos, Ken (OF) - 1997 Randolph, Stephen (LHP) - 2007 Ranew, Merritt (C) - 1962 Ransom, Cody (IF) - 2007 Rasmus, Colby (OF) - 2015-16 Ratliff, Gene (IF) - 1965 Ray, Jim (RHP) - 1965-66, 68-73 Ray, Larry (OF) - 1982 Raymond, Claude (RHP) - 1964-67 Reddick, Josh (OF) - 2017-20 Redding, Tim (RHP) - 2001-04 Reed, AJ (IF) - 2016-18 Reed, Howie (RHP) - 1967 Reuss, Jerry (LHP) - 1972-73 Reynolds, Craig (IF) - 1979-89 Reynolds, Ronn (C) - 1987 Reynolds, Shane (RHP) - 1992-02 Rhoden, Rick (RHP) - 1989 Rhodes, Karl (OF) - 1990-93 Riccelli, Frank (LHP) - 1978-79

S (81)

 $_{\odot}$ Houston \star astros

Saarloos, Kirk (RHP) - 2002-03 Saccomanno, Mark (INF) - 2008 Sadler, Billy (RHP) - 2009 Sambito, Joe (LHP) - 1976-82, 84 Sampson, Chris (RHP) - 2006-10 Sanabria, Carlos (RHP) 2020 Sanchez, Aaron (RHP) - 2019 Sanchez, Angel (IF) - 2010-11 Santana, Domingo (OF) - 2014-15 Sarfate, Dennis (RHP) - 2007 Scanlan, Bob (RHP) - 1998 Schafer, Jordan (OF) - 2011-12 Schatzeder, Dan (LHP) - 1989-90 Scheid, Rich (LHP) - 1992 Scheid, Rich (LHP) - 1992 Scherman, Fred (LHP) - 1974-75 Schilling, Curt (RHP) - 1991 Schlueter, Jay (OF) - 1971 Schneider, Dan (LHP) - 1967, 69 Schourek, Pete (LHP) - 1998 Scott, Luke (OF) – 2005-07 Scott, Mike (RHP) - 1983-91 Scott, Tony (OF) - 1981-84 Scrubb, Andre (RHP) - 2020-21 Self, Todd (OF) - 2005 Sembera, Carroll (RHP) - 1965-67 Servais, Scott (C) - 1991-95, 01 Sexton, Jimmy (IF) - 1978-79 Shantz, Bobby (LHP) - 1962 Shea, Steve (RHP) - 1968 Sherry, Larry (RHP) - 1967 Shipley, Craig (IF) - 1995 Shuck, J.B. (OF) - 2011 Siebert, Paul (LHP) - 1974-76 Simms, Mike (OF/IF) - 1990-92, 94-96 Simpson, Dick (OF) - 1968 Sims, Greg (OF) - 1966 Singleton, Jon (IF) - 2014-15 Sipp, Tony (LHP) - 2014-18 Siri, Jose (OF) - 2021-22 Slusarski, Joe (RHP) - 1999-01 Smajstrla, Craig (IF) - 1988 Small, Mark (RHP) - 1996 Smith, Billy (RHP) - 1981 Smith, Dave (RHP) - 1980-90 Smith, Hal (C) - 1962-63 Smith, Jason (IF) - 2009 Smith, Joe (RHP) - 2018-19, 21 Smith, Will (LHP) - 2022 Sneed, Cy (RHP) - 2019-20 Snyder, Chris (C) - 2012 Solano, Julio (RHP) - 1983-87 Solomon, Peter (RHP) - 2021 Sosa, Henry (RHP) - 2011 Sosa, Jose (RHP) - 1975-76 Spangler, Al (OF) - 1962-65 Sperring, Rob (IF) - 1977 Spiers, Bill (IF/OF) - 1996-01 Spilman, Harry (IF) - 1981-85, 88-89 Spinks, Scipio (RHP) - 1969-71

Springer, George (OF) - 2014-19 Springer, Russ (RHP) - 1997, 04-06 Sprowl, Bobby (LHP) - 1979-81 Stanek, Ryne (RHP) - 2021-22 Stankiewicz, Andy (IF) - 1994-95 Stanton, Mike (RHP) - 1975 Stassi, Max (C) - 2013-19 Staub, Rusty (OF) - 1963-68 Stewart, Jimmy (IF) - 1972-73 Stinson, Bob (C) - 1972 Stone, Dean (LHP) - 1962 Stone, Ricky (RHP) - 2001-04 Storey, Mickey (RHP) - 2012 Straily, Dan (RHP) - 2015 Straw, Myles (OF) - 2018-21 Strickland, Scott (RHP) - 2005 Stubbs, Franklin (IF) - 1990 Stubbs, Garrett (C) - 2019-21 Sullivan, Cory (OF) - 2010 Sutherland, Gary (IF) - 1972-73 Sutton, Don (RHP) - 1981-82 Swindell, Greg (LHP) - 1993-96

T (34)

Tabaka, Jeff (LHP) - 1995-96
Taubensee, Eddie (C) - 1992-94
Taussig, Don (OF) - 1962
Taveras, Alex (IF) - 1976
Taveras, Allex (IF) - 1976
Taveras, Allex (IF) - 1976
Taveras, Allex (IF) - 2004-06
Taylor, Blake (LHP) - 2020-22
Taylor, Ron (RHP) - 1965-66
Tejada, Miguel (INF) - 2008-09
Temple, Johnny (IF) - 1962-63
Thatcher, Jon (LHP) - 2015
Thomas, Derrel (IF) - 1971
Thomas, Parank (OF) - 1965
Thomas, Lee (OF) - 1968
Thomas, Roy (RHP) - 1977
Thompson, Milt (OF) - 1994-95
Thompson, Milt (OF) - 1994-95
Thompson, George (RHP) - 1979
Tiefenauer, Bob (RHP) - 1972
Tiefenauer, Bob (RHP) - 1962
Tolentino, Jose (IF) - 1981-85
Toro, Abraham (IF) - 2011
Torres, Hector (IF) - 1988-87
Torros, Hosham (IF) - 2019-21
Torres, Hector (IF) - 1968-70, 73
Towles, J.R. (C) - 2007-11
Tremie, Chris (C) - 2004
Trevino, Alex (C) - 1988-90
Triandos, Gus (C) - 1965
Tropeano, Nick (RHP) - 2014
Truby, Chris (IF) - 2000-01
Tucker, Kyle (OF) - 2018-2022
Tucker, Preston (OF) - 2015-3, 95

U (4)

Umbricht, Jim (RHP) - 1962-63 Upshaw, Cecil (RHP) - 1973 Uribe, Jose (IF) - 1993 Urquidy, Jose (RHP) - 2019-22

V (19)

Valbuena, Luis (IF) - 2015-16 Valdes, Marc (RHP) - 2000 Valdes, Raul (LHP) - 2014 Valdespino, Sandy (OF) - 1969 Valdez, Framber (LHP) - 2018-22 Valdez, Jose (RHP) - 2011-12 Valverde, Jose (RHP) - 2008-09 Vaughan, Glenn (IF) - 1963 Vázquez, Christian (C) - 2022 Velasquez, Vince (RHP) - 2015 Veras, Jose (RHP) - 2013-14 Veres, Dave (RHP) - 1994-95 Verlander, Justin (RHP) - 2017-20, 2022 Villar, Henry (RHP) - 2010 Villar, Jonathan (IF) - 2013-15 Villarreal, Oscar (RHP) - 2008 Villone, Ron (LHP) - 2001, 03 Vizcaino, Jose (IF) - 2001-05 Von Hoff, Bruce (RHP) - 1965, 67

W (50)

Wagner, Billy (LHP) - 1995-03 Walker, Tony (OF) - 1986 Wall, Donne (RHP) - 1995-97 Wallace, Brett (IF) - 2010-13 Waller, Ty (OF) - 1987 Walling, Denny (OF/IF) - 1977-88, 92 Walton, Danny (IF) - 1968, 77 Ward, Daryle (OF/IF) - 1998-02 Warthen, Dan (LHP) - 1978 Warwick, Carl (OF) - 1962-63 Washington, Ron (IF) - 1989 Watkins, Bob (RHP) - 1969 Watson, Bob (IF/OF) - 1966-79 Weathers, David (RHP) - 2004 Weekly, Johnny (OF) - 1962-64 Weiland, Kyle (RHP) - 2012 Wesson, Barry (OF) - 2002 Wheeler, Dan (RHP) – 2004-07 White, Mike (OF) - 1963-65 White, Rick (RHP) - 2003, 07 White, Tyler (IF) - 2016-19 Wiedenbauer, Tom (OF) - 1979 Wieghaus, Tom (C) - 1984 Wigginton, Ty (IF) - 2007-08 Wilkins, Dean (RHP) - 1991 Wilkins, Rick (C) - 1995-96 Williams, Brian (RHP) - 1991-94, 99 Williams, George (IF) - 1962 Williams, Jerome (RHP) - 2014 Williams, Mike (RHP) - 2001 Williams, Mitch (LHP) - 1994 Williams, Rick (RHP) - 1978-79 Williams, Walt (OF) - 1964 Williams, Woody (RHP) - 2007 Willis, Ron (RHP) - 1969 Wilson, Don (RHP) - 1966-74 Wilson, Gary (RHP) - 1979 Wilson, Glenn (OF) - 1989-90 Wilson, Jacob (IF) - 2021 Wilson, Preston (OF) - 2006 Wine, Robbie (C) - 1986-87 Witt, George (RHP) - 1962 Wojciechowski, Asher (RHP) - 2015 Wolf, Randy (LHP) - 2008 Womack, Dooley (RHP) - 1969 Woodeshick, Hal (LHP) - 1962-65 Woods, Gary (OF) - 1980-81 Worth, Danny (IF) - 2016 Wright, Wesley (LHP) - 2008-13 Wynn, Jimmy (OF) - 1963-73

Y (6)

Yelding, Eric (IF) - 1989-92 Yellen, Larry (RHP) - 1963-64 York, Jim (RHP) - 1972-75 Young, Anthony (RHP) - 1996 Young, Gerald (OF) - 1987-92 Yount, Larry (RHP) - 1971

Z (6)

Zachary, Chris (RHP) - 1963-67 Zamora, Oscar (RHP) - 1978 Zaun, Gregg (C) - 2002-03 Zeid, Josh (RHP) - 2013-14 Zinter, Alan (IF) - 2002 Zosky, Ed (IF) - 2000 ASTROS FRONT OFFICE

ASTROS COACHING STAFF

HOUSTON

SCOUTING + PLAYER DEVELOPMENT

2022 SI IN REI

HISTORY AND RECORDS

SPRING

RMATION

HOUSTON ALL-TIME COACHES

Adair, Jimmy - 1962-65
Albert, Jeff - 2018
Alou, Jesus - 1979
Arnsberg, Brad - 2010
Ashby, Alan - 1997
Bagwell, Jeff - 2010
Baley, Mark - 2002-09
Baker, Dusty - 2020-22
Barfield, Jesse - 1995
Barnett, Mike - 2011-12
Berra, Yogi - 1986-89
Berry, Sean - 2006-10
Bjornson, Craig - 2012,14-17
Bragan, Bobby - 1962
Brocail, Doug - 2011-13
Brock, Tarrik - 2014
Busby, Jim - 1962-67
Cintron, Alex - 2018-22
Clines, Gene - 1988
Clark, Dave - 2008-13
Cluck, Bob - 1979, 90-93
Collins, Michael - 2021
Cooper, Cecil - 2005-07
Cora, Alex - 2017
Courtney, Clint - 1965
Craig, Roger - 1974-75
Cruz, Jose - 1997-09

Cubbage, Mike - 1997-01

⊕ HOUSTON *ASTROS - GOLDEN

Dauer, Rich - 2015-17
Deal, Cot - 1962-64, 83-85
Dickenson, Ralph - 2014
Engle, Dave - 1998
Espada, Joe - 2018-22
Everett, Adam - 2014
Fox, Nellie - 1965-67
Firova, Dan - 2021
Gaetti, Gary - 2004-05
Galante, Matt - 1985-96, 98-01
Garner, Phil - 1989-91
Gomez, Preston - 1973
Hancken, Buddy - 1968-72
Harris, Luman- 1962-64
Hatton, Grady - 1973-74
Heist, Al - 1978-74
Heist, Al - 1978-74
Hickey, Jim - 2004-05
Hill, Marc - 1988
Hillman, Trey - 2015-16
Hinch, AJ - 2015-19
Hines, Ben - 1994
Hooton, Burt - 2000-04
Hudgens, Dave - 2015-18
Jaramillo, Rudy - 1990-93
Jones, Deacon - 1976-82
Jones, Gordon - 1966-67
Kelly, Don - 2019

Kittle, Hub - 1971-75 Lamont, Gene - 2002-04 Lawless, Tom - 2014 Leppert, Don - 1980-85 Lillis, Bob - 1973-82 Linares, Julio - 1994-96 Listach, Pat - 2014 Lopez, Omar - 2020-22 Mallee, John - 2013-14 Mansolino, Doug - 2005-07 Martinez, Dennis - 2013 McCraw, Tom - 1997-00 Meacham, Bobby - 2010-12 Menke, Denis - 1983-88 Miller, Josh - 2019-22 Moore, Jackie - 2007-08 Moss, Les - 1982-89 McGaha, Mel - 1968-70 Murphy, Bill - 2021-22 Napoleon, Ed - 1989-90 Ott, Ed - 1989-93 Owens, Jim - 1967-72 Parker, Salty - 1968-72 Pacheco, Tony - 1976-82 Pedrique, Al - 2009-11 Perez, Eduardo - 2013 Pettini, Joe - 2012 Pettis, Gary - 2015-22

HEAD WOV THE WEIGH

Pollet, Howie - 1965
Porter, Bo - 2013-14
Powell, Alonzo - 2016-17
Quirk, Jamie - 2010-11
Radison, Dan - 2012-13
Robinson, Dewey - 2008-09
Romero, Ed - 2008-09
Ruhle, Vern - 1997-00
Snitker, Troy - 2019-22
Speier, Chris - 2020
Spencer, Tom - 1992-93
Spilman, Harry - 1999-04
Stottlemyre, Mel - 1994-95
Strom, Brent - 1996, 2014-21
Sweet, Rick - 1996
Tamargo, John - 1999-04
Tenace, Gene - 1986-87
Trembley, Dave - 2013-14
Van Burkleo, Ty - 2012
Virdon, Bill - 1997
Wallace, Dave - 2007
Walker, Jerry - 1983-85
White, Doug - 2018
Williams, Jim - 1975
Wright, Mel - 1976-82
Zinter, Alan - 2015

GOLDEN

CEMENT THE

HE DYNASTY STROS GOLDEN BOND HOUSTON ASTROS OF HAMPS

	• 1011111111111111111111111111111111111	HOUSTO	N A	LL-TIN	1E UNIFORM N	UME	BERS	AND WESTERN WHITEPE
Ĥ	Year	Player	05 <	65-66	Gentile, Jim	V IS T	70	Watson, Bob
	14-15	Hoes, L.J.	01	67 68-72	Adlesh, Dave Hancken, Buddy (Coach)	9 9181	71-72 72-73	Hiatt, Jack Sutherland, Gary
	21	Emanuel, Kent		76-82	Jones, Deacon (Coach)		73	Batista, Rafael
_				83-86	Mizerock, John		74-75	May, Milt
0	Year	Player		87	Berra, Dale		76-78	Herrmann, Ed
	68	Mayberry, John		88-89	Biggio, Craig		78-79	Pujols, Luis
		,,,		89-90	Lombardozzi, Steve		80	Morgan, Joe
	Year	Player		90-93	Rhodes, Karl		81	Roberts, Dave
	62-64	Craft, Harry (Manager)		93	Brumley, Mike		82-83	Bass, Kevin
	66-68, 74	Hatton, Grady (Mgr, Coach)		94-95	Stankiewicz, Andy		85-89	Berra, Yogi (Coach)
	81, 83-87	Pena, Bert		96	Hajek, Dave		90	McGriff, Terry
	88, 90-93	Candaele, Casey		97	Pena, Tony		97	Ashby, Alan (Coach)
	94-96	Linares, Julio (Coach)		97	Listach, Pat		98-01	Galante, Matt (Coach)
	99	Diaz, Alez		98 99	Meluskey, Mitch		03-04	Spillman, Harry (Coach)
	00-02	Ginter, Keith		00-03	Hernandez, Carlos Lugo, Julio		05-06 02	Gaetti, Gary (Coach) Zaun, Gregg
	03	Porter, Colin		03-03	Bruntlett, Eric		02, 07-08	Loretta, Mark
	03	Matranga, Dave		06	Wilson, Preston		09	Boone, Aaron
	04-06	Taveras, Willy		08	Moore, Jackie (Coach)		10-11	Keppinger, Jeff
	08	Abercrombie, Reggie Schafer, Jordan		09-11	Michaels, Jason		11	Shuck, J.B.
	11-12 14	Lawless, Tom (Manager)		12	Lowrie, Jed	1	13	Crowe, Trevor
	15-21	Correa, Carlos		13	Laird, Brandon	1	14	Presley, Alex
	13 21	Correa, Carros		14-19	Springer, George	1	15	Lowrie, Jed
	Year	Player	F			1	16	Moran, Colin
	62-63	Adair, Jimmy (Coach)	5	Year	Player	1	16-21	Pettis, Gary (Coach)
	62-63 64-65	Fox, Nellie		62-64	Deal, Cot (Coach)	0	v	DI.
	66-67	Fox, Nellie (Coach)		65	Pollet, Howie (Coach)	9	Year	Player
	68-72	Parker, Salty (Coach)		66	Busby, Jim (Coach)	1	62-63	Campbell, Jim
	74-75	Craig, Roger (Coach)		67	Jones, Gordon (Coach)		62-63	Smith, Hal
	76-82	Wright, Mel (Coach)		67	King, Hal	1	64-65	Hoffman, John
	83-85	Deal, Cot (Coach)		68-72	Owens, Jim (Coach)	1	65-68 70	Brand, Ron
	87-92	Young, Gerald		74-82, 83-8 88	5 Lillis, Bob (Coach, Mgr) Henderson, Steve	1	70 72	Pepitone, Joe Stinson, Roh
	90	Gedman, Rich		88 89	Henderson, Steve Napoleon, Ed (Coach)	1	72 73-76	Stinson, Bob Jutze, Skip
	94-96	Collins, Terry (Manager)		91-05, 10		1	73-76 73	Thornton, Otis
	97	Rivera, Luis			2007 - Jeff Bagwell	1	73 74	Kelleher, Mick
	99	Diaz, Alex	l _	carca iii	Jan Dagwen	1	77	Johnson, Cliff
	00	Ensberg, Morgan	6	Year	Player	1	77-80	Gonzalez, Julio
	02-03 03	Zaun, Gregg	<u> </u>	62-63	Harris, Luman (Coach)	1	81-82	Pittman, Joe
	03	Meluskey, Mitch Burke, Chris		63	Grote, Jerry	1	85-86	Bullock, Eric
	04-07	Erstad, Darin		65	Courtney, Clint (Coach)	1	87	Afenir, Troy
	10-11	Mills, Brad (Manager)		66-67	Heist, Al (Coach)		88-90	Trevino, Alex
	13	Barnes, Brandon		68	Adlesh, Dave	1	90	McGriff, Terry
	14-15	Villar, Jonathan		69-70	Bryant, Don	1	91-95	Servais, Scott
	16-22	Bregman, Alex		72-77	Johnson, Cliff	1	95-96	Goff, Jerry
				77	Cacek, Craig	1	96-97	Knorr, Randy
	Year	Player		78-79	Baldwin, Reggie	1	98-00	Johnson, Russ
	62	Bragan, Bobby (Coach)		80-83	Pujols, Luis	1	01	Cubbage, Mike (Coach)
	63-64	Runnels, Pete		84-88	Bailey, Mark	1	02 03	Pena, Tony (Coach) Porter, Colin
	65	Adair, Jimmy (Coach)		88	Spilman, Harry		05	Quintero, Humberto
	66	Jones, Gordon (Coach)	1	89	Gross, Greg		06	Huff, Aubrey
	67	Busby, Jim (Coach)		90-91	Rohde, Dave		07-11	Pence, Hunter
	68-70	McGaha, Mel (Coach)		92-94 95-97	Taubensee, Eddie		19-20	Mayfield, Jack
	71-75	Kittle, Hub (Coach)		95-97	Mouton, James Bako, Paul		21	Garcia, Robel
	76-79	Pacheco, Tony (Coach)		00-01	Truby, Chris		12-18,21	Gonzalez, Marwin
	80-81	Leppert, Don (Coach)		03-09	Bailey, Mark (Coach)		22	Vázquez, Christian
	81-87	Garner, Phil		10-11	Quirk, Jamie (Coach)	10		
	87	Biancalana, Buddy		12	Buck, Travis	10	Year	Player
	88 80-01	Drew, Cameron		13-14	Villar, Jonathan		62	Larker, Norm
	89-91 93-95	Garner, Phil (Coach) Donnels, Chris		14	Hernandez, Enrique		63-68	Staub, Rusty
	95-95	Wilkins, Rick	The same	14-19	Marisnick, Jake	199	69-70	Davis, Tommy
	96	Manwaring, Kirt		21	McCormick, Chas		70-73	Howard, Larry
	98-99	Everett, Carl		21	De Goti, Alex		73	Batista, Rafael
	01	Everett, Adam		21-22	Meyers, Jake	1	74-76	Milbourne, Larry
	03	Cromer, Tripp	7	Van	Dlaver		77-78, 80	Fischlin, Mike
	04	Williams, Jimy (Manager)	1/	Year	Player		81-87 88	Thon, Dickie
	05-07	Garner, Phil (Manager)		62	Ranew, Merritt		88 89	Clines, Gene (Coach) Spilman, Harry
	08-10	Matsui, Kazuo		63-68	Bateman, John		90-91	Oberkfell, Ken
	11	Inglett, Joe		65	Triandos, Gus		90-91	Eusebio, Tony
	11	Durango, Luis		69-74	Edwards, Johnny		92	Riles, Ernest
	12	Francisco, Ben		76-82	Virdon, Bill (Manager)	The same of	93-94	Cedeno, Andujar
	13	Perez, Eduardo (Coach)		84 86-87	Bannister, Alan Wine Robbie		95-99	Hampton, Mike
	14	Petit, Gregorio		86-87 89-07	Wine, Robbie		00	Cromer, Tripp
	15	Presley, Alex			Biggio, Craig 2008 - Craig Biggio		01-05	Vizcaino, Jose
	17	Aoki, Norichika	Section 1	neureu in .	2000 - Craig biggio		06	Bruntlett, Eric
	17	Maybin, Cameron	8	Year	Player		07	Ransom, Cody
	18-19 20-21	Tucker, Kyle Straw, Myles				- Comment	08-09	Tejada, Miguél
	20-21	Peña, Jeremy		62-63	Smith, Hal		10-12	Meacham, Bobby (Coach)
		. cha, sciently		63-64 63-65	Grote, Jerry Adlesh, Dave	6	13	Elmore, Jake
	Year	Player	9.0	66-67	Heath, Bill	-	14	Brock, Tarrik (Coach)
	62-65	Busby, Jim (Player, Coach)	and a	67	Brandt, Jackie		15-16 16-22	Pettis, Gary (Coach)
								Gurriel, Yuli

CEMENT THE DY

11	Year	THE WEIGHT	15	Year	Player HOU	BTON	95	Magadan, Dave
	62	Amalfitano, Joey	-	62-67	Lillis, Bob	TWIG	95 96	Shipley, Craig Sweet, Rick (Coach)
	63	Fazio, Ernie	200	68-70	Torres, Hector	DIVI	97	Virdon, Bill (Coach)
	64-65	Kasko, Eddie	Rua	71	Metzger, Roger	VA 12	98, 00-01	Alou, Moises
	66	Gotay, Julio	2031	72-75	Roberts, Dave	1 2 7 191	09	Maysonet, Edwin
	66	Freese, Gene	9101	76	Taveras, Alex		10	Sullivan, Cory
	67 67	Mathews, Eddie Watson, Bob		78 80-81	Drumright, Keith Woods, Gary		10 12	Hernandez, Ánders
	68-71, 74	Menke, Denis		81-82	lvie, Mike		13	Snyder, Chris Lyles, Jordan
	72-73	Stewart, Jimmy		83-88	Menke, Denis (Coach)		14	Krauss, Marc
	75-76	Andrews, Rob		87	Lopes, Davey		15-16	Valbuena, Luis
	77 79-82	Sperring, Rob Knicely, Alan		89 89-92	Washington, Ron		17-19	Kemp, Tony
	83-86	DiPino, Frank		93-96	Yelding, Eric Drabek, Doug		19 20	Sanchez, Aaron Lopez, Omar (Coac
	86-87	Lopes, Davey		97-04	Hidalgo, Richard		21-22	Castro, Jason
	87-94, 99-00	Caminiti, Ken		04	Beltran, Carlos	1.0		
		Ausmus, Brad		05-09	Cooper, Cecil (Coach, Mgr)	19	Year	Player
	09 10-11	Hampton, Mike Bourgeois, Jason		10,12-16 17	Castro, Jason Beltrán, Carlos		62	Fazio, Ernie
	12	Domiguez, Matt		18, 21-22	Maldonado, Martín		62	Williams, George
	13-14	Mallee, John (Coach)		.0, 2. 22	maraonaao, maran		63-65	Jackson, Sonny
	15-18	Gattis, Evan	16	Year	Player		67 67	Rader, Doug Reed, Howie
	19-21	Stubbs, Garrett		62	Warwick, Carl		69-70	Geiger, Gary
	22	Goodrum, Niko		62	Goodman, Billy		71	Thomas, Derrel
12	Year	Player		63	Temple, Johnny		72-75	Helms, Tommy
-	62	Richards, Paul (GM)		63-65 66-67	White, Mike Jackson, Sonny		78 79	Obradovich, Jim
	63	Morgan, Joe		71, 73-74	Busse, Ray		82-90	Wiedenbauer, Tom Doran, Bill
	66	Colbert, Nate		75-76	DaVanon, Jerry		91	Schilling, Curt
	67	Bales, Lee		77	Fuller, Jim		92	Geuerrero, Juan
	67-75 79-89	Rader, Doug Reynolds, Craig		78-81 81-85	Bergman, Dave Spilman, Harry		93	Lindeman, Jim
	90	Wilson, Glenn		88-92	Ramirez, Rafael		94-96 97	Hunter, Brian Johnson, Russ
	91-94	Finley, Steve		93	James, Chris		98-00	Henry, Doug
	95-99	Gutiérrez, Ricky		95	Shipley, Craig		00	Cedeno, Roger
	01-02	Spilman, Harry (Coach)		95-96	May, Derrick		01	Castillo, Vinny
	03-04 08	Kent, Jeff Berry, Sean (Coach)		98 97-99	Hidalgo, Richard McCraw, Tom (Coach)		04-07	Palmeiro, Orlando
	09	Rodriguez, Ivan		00	Gooden, Dwight		08 10-12	Saccomanno, Mark Bogusevic, Brian
	09-10	Manzella, Tommy		00	Valdes, Marc		13-15	Grossman, Robbie
	11	Barmes, Clint		01-03	Merced, Orlando		16	Duffy, Matt
	12	Bixler, Brian		05-07	Lane, Jason		16	Moran, Colin
	13 14-19	Pena, Carlos Stassi, Max		08-09 10-12	Romero, Ed (Coach) Downs, Matt		18 19-21	Federowicz, Tim
	19	Maldonado, Martin		13-14	Porter, Bo (Manager)		19-21	Espada, Joe (Coach
	20-21	Baker, Dusty (Manager)		15	Conger, Hank	20	Year	Player
13	Year	Player		16 17-18	Kemp, Tony McCann, Brian		62	Taussig, Don
	63-67	Farrell, Turk		19-22	Díaz, Aledmys		62-64 64	Warwick, Carl Hardy, Carroll
	69	Blefary, Curt	17	.,			64-65	Beauchamp, Jim
	77-78	Ferguson, Joe	17	Year	Player		65-66	Maye, Lee
	78-80	Bochy, Bruce		62 62	Gernert, Dick		67	Landis, Jim
	84 87	Wieghaus, Tom Mathis, Ron		62	Cerv, Bob Browne, Pidge		67-68	Murrell, Ivan
	88	Camacho, Ernie		63	Pointer, Aaron		68-70 70-71	McFadden, Leon Geronimo, Cesar
	89-90	Wilson, Glenn		64	Hertz, Steve		73-74	Campbell, Dave
	90	Young, Gerald		66-67	Harrison, Chuck		73	Agee, Tommie
	92 95-03	Riles, Ernie Wagner Rilly		68-69 71	Gotay, Julio		75	Rafael, Batista
	95-03 06-07	Wagner, Billy Munson, Eric		73	Schlueter, Jay Sutherland, Gary		75 76	Rosa, de la Jesus Chiles, Rich
	08	Perez, Tomas		73	Torres, Hector		76 77-78	Cannon, Joe
	08	Castillo, Jose		75-77	Boswell, Ken		79-80	Heep, Danny
	10-11	Pedrique, Al (Coach)		78-81	Landestoy, Rafael		81-82	Sutton, Don
	12 12	Pearce, Steve Laird, Brandon		82 84-89, 93-94	Moffitt, Randy Bass, Kevin		83	Bjorkman, George
	13	Cedeno, Ronny	Day.	90-93	Cedeno, Andujar	1000	84-88 89-90	Pankovits, Jim Schatzeder, Dan
	14-15	Santana, Domíngo	1	90	Baldwin, Jeff		91	McLemore, Mark
	16-19	White, Tyler		95	Borders, Pat		91	Tolentino, Jose
	19-21 21	Toro, Abraham	The same	95 96-98	Plantier, Phil Berry, Sean	1	92	Tucker, Eddie
	22	Wilson, Jacob Matijevic, J.J.	1	96-98	Knorr, Randy	1	93-94 94-01	Bass, Kevin Eusebio, Tony
		.,,		00-10	Berkman, Lance	1	02-04	Stone, Ricky
14	Year	Player	S. Francisco	21-22	Odorizzi, Jake	1	07	Anderson, Josh
	62-68	Aspromonte, Bob		22	Hensley, David		08	Cassel, Jack
	69-71	Martinez, Marty	18	Year	Player		09-13	Norris, Bud
	72-78 79-89	Metzger, Roger Ashby Alan		62	Buddin, Don		14 15-16	Listach, Pat (Coach) Tucker, Preston
	92-93	Ashby, Alan Ott, Ed (Coach)		62-63	Hartman, J.C.		17	Clippard, Tyler
	95-99	Bell, Derek		63	Wynn, Jimmy		17	Moran, Colin
	00	Cedeno, Roger	-	65-71	Morgan, Joe		18	Espada, Joe (Coach
	01	Hayes, Charlie		72	Fenwick, Bobby		19	Miley, Wade
	02-07	Ensberg, Morgan Bourn, Michael		74-75	Gomez, Preston (Mgr)	- Security	21-22	McCormick, Chas
	08 09-10	Bourn, Michael Berry, Sean (Coach)		76-82 84-85	Howe, Art Tolman, Tim	21	Year	Player
	11-13	Martinez, J.D.		86-87	Tenace, Gene (Coach)	= '	62-65	ACL IND. CO. T. CO.
	14	Guzman, Jesus		88	Fishel, John		65	Spangler, Al Ray, Jim
	15-19	Hinch, AJ (Manager)		89-92	Howe, Art (Manager)		66	Nicholson, Dave
	22	Dubón, Mauricio	1000	94-95	Mouton, James		67	Bales, Lee

ON *A	STRUS TO THE STRUST	AMPS	FUZE	HEAVY IS T	ARS THE A LEGA	CY		23 * CEMEN	000
	EHEAD LAN	THE WEIGHT		20	CEMENT THE DYNA	STY	STROS	GOLDEN ERA	ASTROS FRONT OFFICE
	67-73 73-76	Miller, Norm Gross, Greg		06 07	McEwing, Joe Jennings, Jason		82-83 84-90	LaCorte, Frank Davis, Glenn	ASI
	77	Crawford, Willie		08	Maysonet, Edwin	3//////	91-94	Harnisch, Pete	E.
	77-90	Puhl, Terry	F.05	09	Ortiz, Russ	V IS T	95-96	Cangelosi, John	
	91-92 93-96	Anthony, Eric Swindell, Greg	OU	09-12 12	Johnson, Chris Greene, Tyler	9 91 81	97-00 01	Bogar, Tim Astacio, Pedro	
	95	Nevin, Phil		13-15	Carter, Chris		04	Hernandez, Carlos	
	95	Hajek, Dave		16	Kratz, Erik			Blum, Geoff	ASTROS COACHING STAFF
	96 97	Montgomery, Ray Carr, Chuck		16-18 19-22	Reed, AJ Brantley, Michael		11-22	Altuve, Jose	ASTROS CHING ST
	98	Engle, Dave (Coach)		17-22	brantiey, Michael	28	Year	Player	A STE
	99-00	Meluskey, Mitch	24	Year	Player		64	Williams, Walt	OA
	01 02-03	Servais, Scott		62	Roberts, Dave		65	Gaines, Joe	۰
	04-06	Hunter, Brian Pettitte, Andy		62 62	Taussig, Don		66-67 67	Pointer, Aaron	
	07	White, Rick		63	Weekly, Johnny Adlesh, Dave		68	Gotay, Julio Thomas, Lee	
	07-08	Wigginton, Ty		64-73	Wynn, Jimmy		69	Valdespino, Sandy	
	09-11 12-13	Bourn, Michael Martinez, Fernando		74	de los Santos, Ramon		70-81	Cedeno, Cesar	Z v
	13	Humber, Philip		74 75, 77	Osteen, Claude Gardner, Art		83-85 86-89	Mumphrey, Jerry Hatcher, Billy	HOUSTON
	14	Fowler, Dexter		78-79	Sexton, Jimmy		89-91	Nichols, Carl	HOL
	15 17-19	Singleton, Jon		81-82	Heep, Danny		91	Lofton, Kenny	
	17-19	Fisher, Derek Greinke, Zack		83	Moreno, Omar		92	Incaviglia, Pete	
22	., 2.	Grenne, Zuen		85-87 89-91	Gainey, Ty Ott, Ed (Coach)		93 94	Uribe, Jose Felder, Mike	
22	Year	Player		90	Davidson, Mark		94-95	Thompson, Milt	5
	62, 66-68	Davis, Ron		90	Stubbs, Franklin		96-01	Spiers, Bill	, W
	62 63	Heist, Al Paciorek, John		92 93	Jones, Chris Anthony, Eric		02-07 09	Everett, Adam Keppinger, Jeff	9 g
	64	Beauchamp, Jim		94-96	Miller, Orlando		09	Kata, Matt	SCOUTING + PLAYER DEVELOPMENT
	64	Gaines, Joe		97-00	Cubbage, Mike (Coach)		10-11	Figueroa, Nelson	SCO
	65 66	Harrison, Chuck Sims, Greg		01 02-05	Barker, Glen		12 12	Carpenter, David Fick, C.J.	Ε¥
	68	Colbert, Nate			Lane, Jason 2005 - Jimmy Wynn		13	Ankiel, Rick	•
	68	Herrera, Jose	25				13-14	Hoes, L.J.	
		Alou, Jesus	25	Year	Player		14	Singleton, Jon	
	73-75 76-77	Easler, Mike Roberts, Leon		62	Mejias, Roman		15-16 17-18	Rasmus, Colby Davis, J.D.	z 、
	80	Loucks, Scott		64 65	Murrell, Ivan Mahoney, Jim		20-22	Jones, Taylor	2022 SEASON IN REVIEW
	81	Woods, Gary		66	Mantilla, Felix	29	V	DI	2 SE
	82-84 85	Knight, Ray Jones, Chris		67	Belinsky, Bo	29	Year	Player Canada	202
	86-88	Lanier, Hal (Manager)		69-72 73-74	Walker, Harry (Manager) Gallagher, Bob		63-64 63-64, 66	Jackson, Sonny Davis, Brock	
	89	Mason, Roger		75-87	Cruz, Jose		67	Harris, Candy	
	90-91 92-95	Davidson, Mark Simms, Mike		88	Bell, Buddy		67	Bales, Lee	
	93	Daugherty, Jack		92 97-09	Walling, Denny Cruz, Jose (Coach)		71-72 75	Chiles, Rich de la Rosa, Jesus	
	95	Magadan, Dave			1992 - Jose Cruz		76	Javier, Al	, Z
	96 96	Young, Anthony Cedeno, Andujar	26	.,			77-88	Walling, Denny	2023 OPPONENTS
	97	Howard, Thomas	26	Year	Player		88 89	Smajstrla, Craig Washington, Ron	, ч
	98	Incaviglio, Pete		62 63	Temple, Johnny Hardy, Carroll		90-91	Ortiz, Javier	_
	99 00	Berkman, Lance Barker, Glen		63-64	Weekly, Johnny		92-93	Osuna, Al	
	00	McCraw, Tom (Coach)		64	Roberts, Dave		94 95	Petagine, Roberto Barfield, Jesse (Coach)	
	01	Lopez, Mendy		65 67	Harris, Luman (Manager) Buzhardt, John		96	Abreu, Bobby	
	02-03 04-06	Williams, Jimy (Manager)		68	Watson, Bob		97-98	Phillips, J.R.	HISTORY AND RECORDS
	08	Clemens, Roger Cruz Jr., Jose		68	Colbert, Nate		97	Ramos, Ken	0 0
	08-09	Hawkins, LaTroy		69-70 73-74	Lampard, Keith		99-00 01-04	Barker, Glen Dotel, Octavio	HIS ID R
	10	Lindstrom, Matt		73-7 4 74-78	Jutze, Skip Howard, Wilbur		04	Alfaro, Jason	¥
	11 11-14	Hall, Bill Corporan, Carlos		80-81	Pladson, Gordie		05-06	Mansolino, Doug (Coach)	
	12	Maxwell, Justin		81-83	Loucks, Scott		07 08-09	Williams, Woody Geary, Geoff	
	15-16	Hillman, Trey (Coach)		86, 88-90 87	Meadows, Louie Householder, Paul		10-13	Wallace, Brett	
	17-19 21	Reddick, Josh Lopez, Omar (Coach)		90-97	Gonzalez, Luis		14-18	Sipp, Tony	
23	Year	Player		04-07	Lamb, Mike		19 19	Martin, Corbin Biagini, Joe	SPRING
	62	Pendleton, Jim		08-09 10	Brocail, Doug Navarro, Oswaldo		17	-	SPRING
	63-64	Murrell, Ivan		10	Sullivan, Corey	30	Year	Player	4 E
	64-65 66-67	Bond, Walt Wilson, Don		11-13	Brocail, Doug (Coach)		62-66	Bruce, Bob	
	67	Pointer, Aaron	1	15 16	Kazmir, Scott Worth, Danny		67 68	Belinsky, Bo Buzhardt, John	
	68-71	Lemaster, Denny		17	Cora, Alex (Coach)		71	Blasingame, Wade	
	72-74	May, Lee Cabell, Enos		18-19	Straw, Myles		73, 75	Crawford, Jim	,
	81-82	Garcia, Kiko		21-22	Siri, Jose		76-78	Pentz, Gene	Į
	85	Rivera, German	27	22 Year	Mancini, Trey Player		79-81 81-84	Leonard, Jeffrey Scott, Tony	MEDIA INFORMATION
	86	Driessen, Dan		62	Davis, Ron		84	Richardt, Mike	₹ ñ
	87-88 89-90	Jackson, Chuck Anthony, Eric	States.	62	Cerv, Bob		86	Walker, Tony	Z
	0000	Mota, Andy	-	62	Browne, Pidge	3	87 87	Reynolds, Ronn Waller, Ty	
	91		(A P 4)	63	Goss, Howie		90-91	Simms, Mike	
	92-93	Jones, Doug	The second	61	Calinac Ina				
	92-93 95-96	Jones, Doug Simms, Mike		64 65	Gaines, Joe Ratliff, Gene	-	92	Distefano, Benny	
	92-93 95-96 98	Jones, Doug		65 66-67	Ratliff, Gene Adlesh, Dave		92 93	Distefano, Benny Parker, Rick	9
	92-93 95-96 98 99-00 00	Jones, Doug Simms, Mike Grzanich, Mike Mieske, Matt Zosky, Eddie		65 66-67 67	Ratliff, Gene Adlesh, Dave Zachary, Chris		92	Distefano, Benny Parker, Rick Hajek, Dave	E MAID SK
	92-93 95-96 98 99-00	Jones, Doug Simms, Mike Grzanich, Mike Mieske, Matt		65 66-67	Ratliff, Gene Adlesh, Dave		92 93 96	Distefano, Benny Parker, Rick	MINUTE MAID PARK

					英 ·			
	OSHEAD LY	Chacon, Shawn		- 20	CEMENT THE DI	PARTIES.	66	Watson, Bob
	10-12	Happ, J.A.	35	Year	Player	DI DI	67	Von Hoff, Bruce
	12	Galarraga, Armando		62-63	Golden, Jim	P.W	69-76	Griffin, Tom
	12-14	Dominguez, Matt	R05	64	Morgan, Joe	DITT	77-78	Bannister, Floyd
	15-16	Gomez, Carlos		65 65-68	Ray, Jim Cuellar, Mike	MAIS	79	Williams, Rick
	17 18-19	Centeno, Juan Rondón, Héctor		65	Harrison, Chuck		81-84 86-87	Tolman, Tim Hernandez, Manny
	20-22	Tucker, Kyle		69, 71	Guinn, Skip		89-91	Clancy, Jim
		,.,,.,		75	Granger, Wayne		92	Reynolds, Shane
31	Year	Player		76-84	Sambito, Joe		94	Hampton, Mike
	62	Cicotte, Al		86-87 88-90	Lopez, Aurelio Meyer, Brian		95	McMurtry, Craig
	62-63	McMahon, Don		91	Capel, Mike		98-99 99	Bergman, Sean Javier, Stan
	64-65	Larsen, Don		93	Daugherty, Jack		00	Meacham, Rusty
	65 65	Lamabe, Jack Thomas, Frank		94-97	Hudek, John		01	Jackson, Mike
	66	Kroll, Gary		98	Clark, Dave		02-04	Lamont, Gene (Coac
	67	Farrell, Turk		99 01-02	Thompson, Ryan		05-06	Astacio, Ezequiel
	67	Sherry, Larry		01-02	Stone, Ricky Borbon, Pedro		07 08-10	Driskill, Travis
	67	Von Hoff, Bruce		02	Pichardo, Hipolito		11	Moehler, Brian Arnsberg, Brad (Coa
	67-69 70	Coombs, Danny DiLauro, Jack		03	Bland, Nate		11-13	Paredes, Jimmy
	71	Yount, Larry		04	Weathers, David		14	Downs, Darin
	74	Nagy, Mike		04-07	Wheeler, Dan		15	Perez, Oliver
	74	Brown, Ollie		09-13 14-16	Clark, Dave (Coach) Fields, Josh		17 17	Diaz, Dayan
	74-76	Siebert, Paul	1	16-17	Hernandez, Teoscar	1	18-21	Moran, Colin Smith, Joe
	77 78	Walton, Danny Warthen, Dan	1	17	Liriano, Francisco	1	22	Lee, Korey
	78 79-82	LaCorte, Frank	1	17-22	Verlander, Justin	1		, · · - ,
	82	Boone, Danny	36	Vane	Dlaver	20	.,	
	83, 85, 87-88	Heathcock, Jeff	30	Year	Player	39	Year	Player
	88-89	Forsch, Bob	1	62-63 62	Drott, Dick Johnson, Ken	1	62	Anderson, John
	90-93, 96 94	Hernandez, Xavier		62	Witt, George		62-63 64-68	Kemmerer, Russ
	9 4 95-96	Bream, Sid Tabaka, Jeff		64-67	Raymond, Claude		70	Giusti, Dave Osinski, Dan
	95	Tucker, Eddie		67	Eilers, Dave		70-72	Culver, George
	97	Springer, Russ		68-72	Blasingame, Wade		73	Pizarro, Juan
	98-02	Ward, Daryle		75-85	Niekro, Joe		76	Barlow, Mike
	03	Chen, Bruce		89 90	Rhoden, Rick Gullickson, Bill		76-79	McLaughlin, Bo
	03 04	Villone, Ron Duckworth, Brandon		91	Wilkins, Dean		79 81-89	Ladd, Pete Knepper, Bob
	05	Franco, John		91	Cooper, Gary		91	Gardner, Chris
	05	Gipson, Charles		93, 95	Tucker, Eddie		94	Hines, Ben (Coach)
	08	Newhan, David		95	Brumley, Mike		95	Henneman, Mike
	09	Smith, Jason		96 98-99	Small, Mark		96	Johnston, John
	09 09	Norris, Bud		00-03	Howell, Jack Linebrink, Scott		97-98 98-01	Montgomery, Ray
	10	Sadler, Billy Arnsberg, Brad (Coach)		00	Maddux, Mike		01	Powell, Jay Villone, Ron
	11-12	Barnett, Mike (Coach)		04-06	Springer, Russ		02	Mathews, T.J.
	12-13	Gonzalez, Edgar		07	Moehler, Brian		03	Moehler, Brian
	14-19	McHugh, Collin		09	Kata, Matt		06	Buchholz, Taylor
	20	Toro, Abraham		10 10-11	Cash, Kevin Sanchez, Angel		07	Mansolino, Doug (Coa
	21 21	Dawson, Ronnie Graveman, Kendall		14	Williams, Jerome		08 09	Wolf, Randy Fulchino, Jeff
	22	Perez, Joe		14	Everett, Adam (Coach)		09	Ortiz, Russ
		1 0.02,500		15-19	Harris, Will		10-12	Myers, Brett
32	Year	Player		20	Speier, Chris (Coach)		12	Barnes, Brandon
	62-63	Umbricht, Jim		21	Miller, Josh (Coach)		13	Clark, Cody
	Retired in 1	964 - Jim Umbricht	37	V	DI		14-15	Oberholtzer, Brett
33	.,		37	Year	Player		16-18 19-21	Hudgens, Dave (Coa James, Josh
33		Player		63-64 64-67	Yellen, Larry		13-21	Jannes, Josh
	62-63	Brunet, George		66	Zachary, Chris Monteagudo, Aurelio	40	Year	Player
	62 64-67	Stone, Dean Owens, Jim		67	Sherry, Larry		62-65	Johnson, Ken
	68	Gilson, Hal		68	Browne, Byron		65	Lee, Don
	68	Buzhardt, John		68	Simpson, Ďick		65-66	Taylor, Ron
	69-71	Mayberry, John	5000	69-71	Spinks, Scipio	72.7	67-74	Wilson, Don
	77	Dixon, Tom		69	Womack, Dooley		Retirea ir	n 1975 - Don Wilson
	79 70	Wiedenbauer, Tom		72-76 72	Gibbon, Joe	41	Year	Dlaver
	79 80	Throop, George Pladson, Gordie	No.	77-79	Dixon, Tom	71		Player
	83-91	Scott, Mike		82	Ray, Larry	1	63 65-67	Coombs, Danny
		992 - Mike Scott		85-87, 90	Kerfeld, Charlie	1	69	Sembera, Carroll Henry, Bill
2.4			A STATE OF THE STA	91-92	Jones, Jimmy	/	69	Schneider, Dan
34		Player		93-02 04	Reynolds, Shane Oliver, Darren	1	70-71	Cook, Ron
	62, 64	Giusti, Dave		04	Backe, Brandon		79-81	Sprowl, Bobby
	63	Cardinal, Conrad		05	Self, Todd		79	Wilson, Gary
	63 64-65	Dickson, Jim		10-12	Lyon, Brandon		85-86 88	Knudson, Mark Heathcock, Jeff
	64-65 65	Jones, Gordon MacKenzie, Ken		12	Cordero, Francisco		91	Corsi, Jim
	65-66	Miller, Norm		13	Martinez, Dennis (Coach)		92	Blair, Willie
	66	Monteagudo, Aurelio		06-07, 14	Albers, Matt		92	Bowen, Ryan
	67	Herrera, Jose		15-16	Nesek, Pat	and the same	95	Martinez, Pedro
	69	Geronimo, Cesar		18-21	Cintron, Alex (Coach)		95	Swindell, Greg
	73	Upshaw, Cecil	20		a.	7/7	96	Tabaka, Jeff
	76-77	Larson, Dan	38	Year	Player		96 97	Hernandez, Xavier Martin, Tom
	78 79	Williams, Rick Pladson, Gordie		63-64	Brown, Hal		98	Schourek, Pete
				65-66	Roberts, Robin		00	Jenourek, rete
	80-88	Ryan, Nolan	1000	66	Ray, Jim	100	00	Linebrink, Scott

	01-02	Cruz, Nelson	45	Year	CEMENT THE DYNA Player A DO HOUS	TONX	78-84	Ruhle, Vern	ASTROS FRONT OFFICE
	03-04	Fernandez, Jared	-13	62	Umbricht, Jim	TIVIC	85-96	Galante, Matt (Coach)	A O
	03 04-09	Johnson, Jonathan Backe, Brandon	00 4	64	Bradley, Don	2 IVIII	97-00 01-04	Ruhle, Vern (Coach) Hooton, Burt (Coach)	
	09	Coste, Chris	na = =	66	Latman, Barry	Y IS T	05-06	Hickey, Jim (Coach)	
	10	Daigle, Casey		67	Von Hoff, Bruce		08-10	Byrdak, Tim	
	10 11-12	Esposito, Brian Lyles, Jordan		68-73 74	Ray, Jim Nagy, Mike		12 13-14	Pettini, Joe (Coach) Cosart, Jarred	E
	13	Veras, Jose		76	Rondon, Gil		14	Foltynewicz, Mike	ASTROS COACHING STAFF
	13	Stassi, Max		77	Thomas, Roy		15-17	Dauer, Rich (Coach)	ASTROS CHING S
	14-19	Peacock, Brad		78-79 80-90	Riccelli, Frank Smith, Dave		19-20 21-22	Miller, Josh (Coach)	ACH AS
42	Year	Player		96-97, 99	Holt, Chris		21-22	Paredes, Enoli	8
	62	Shantz, Bobby		00-01	Powell, Brian	49	Year	Player	
	63	Dahl, Jay		01 02	Rodriguez, Wilfredo Gordon, Tom		64-76	Dierker, Larry	
	64 65	Adair, Jimmy (Coach) Von Hoff, Bruce		02	Wesson, Barry		84-86	Calhoun, Jeff	
	66	Carpin, Frank		03-06	Gallo, Mike		87-90, 93 92	Agosto, Juan Scheid, Rich	z
	67	Bales, Lee		07-12 12	Lee, Carlos Van Burkleo, Ty (Coach)		95-96	Dougherty, Jim	S 70
	67 68	House, Pat Shea, Steve		13	Bedard, Erik		97-01	Dierker, Larry (Manager)	HOUSTON
	69-71	Billingham, Jack		14	Bass, Anthony		Retired in 2	002 -Larry Dierker	-
	72-75	York, Jim		15 16-17	Deduno, Sam Feliz, Michael				
	76 77-78	Hardy, Larry		18-19	Cole, Gerrit	50	Year	Player	
	77-78 79	Lemongello, Mark Ladd, Pete		21-22	Stanek, Ryne		67	Sherry, Larry	-
	79-80, 82	Roberge, Bert	46	Year	Player		68 68	Walton, Danny House, Pat	Ä
	85 86	Mathis, Ron		62-65	Woodeshick, Hal		69	Willis, Ron	SCOUTING + PLAYER DEVELOPMENT
	86 88	Funk, Tom Anderson, Larry		65	Taylor, Ron		71-80	Richard, J.R.	1 2
	89	Davidson, Mark		65	Jones, Gordon		87-88 92	Childress, Rocky Henry, Butch	SCO ER D
	91-93 95	Jaramillo, Rudy (Coach)		65-66 66	Arlich, Don Gaines, Joe		97	Fernandez, Sid	Ϋ́
	96	Martinez, Pedro Strom, Brent (Coach)		67	Schneider, Dan		98-01	Elarton, Scott	4
	97-01	Lima, Jose		70-71	Harris, Buddy		02 03	Saarloos, Kirk White, Rick	
	Retired by M	LB in 1997 - Jackie Robinson		73-77 78	Konieczny, Doug Leonard, Jeffrey		08	Hernandez, Runelvys	
43	Year	Player		79-80	Niemann, Randy		08-09	Arias, Alberto	Z >
	62	Farrell, Turk		82-83	DiPino, Frank		12 13	Bjornson, Craig (Coach)	ASC
	63-65	Nottebart, Don		83-85 86	Dawley, Bill Keough, Matt			Fields, Josh Qualls, Chad	2022 SEASON IN REVIEW
	66	Lee, Don		91-92	Bowen, Ryan		16	Chapman, Kevin	202
	67-68 69	House, Pat Willis, Ron		93-94	Edens, Tom		17-18 22	Morton, Charlie Neris, Hector	
	70-80	Forsch, Ken		95-96 98-99	Brocail, Doug Miller, Trever		22	Neris, nector	
	70	Osinski, Dan		00	Perez, Yorkis	<u>51</u>	Year	Player	
	82-85 85-91	Leppert, Don (Coach) Deshaies, Jim		00, 02-05	Chavez, Raul		68 73	Shea, Steve Pizarro, Juan	50
	94-95	Veres, Dave		06-07 07-11	Quintero, Humberto Towles, J.R.		76	Lemongello, Mark	2023 OPPONENTS
	97 98	Minor, Blas Scanlan, Bob		12	Moore, Scott		78	Zamora, Oscar	202 0 N
	98	Henry, Doug		13	LeBlanc, Wade		79 82-84	Dixon, Tom LaCoss, Mike	9
	01	Williams, Mike		14-16 17	Feldman, Scott Tolliver, Ashur		86	Montalvo, Rafael	
	01 02	Mlicki, Dave Zinter, Alan		17	Liriano, Francisco		89-93	Portugal, Mark	
	04-05	Harville, Chad		18	Albert, Jeff (Coach)		94 96	Felder, Mike Morman, Alvin	
	05	Strickland, Scott		19-20	Snitker, Troy (Coach)		97-00	Cabrera, Jose	s
	06-10 11-12	Sampson, Chris	4-				98	Johnson, Randy	RY DRD
	13	Rodriguez, Fernando Peacock, Brad	47	Year	Player		01-04 05-12	Redding, Tim Rodriguez, Wandy	10 E
	15-22	McCullers Jr., Lance		63-64	Yellen, Larry		12-13	Radison, Dan (Coach)	HISTORY AND RECORDS
44	Vanu	Dlaver		67-68 69	Blasingame, Wade Watkins, Bob		14	Dickenson, Ralph (Coach)	4
	Year 62	Player Tiefenauer, Bobby		72-73	Reuss, Jerry		15 16-18	Hudgens, Dave (Coach) Hoyt, James	
	63	Dickson, Jim		74	Johnson, Jerry		19	Perez, Cionel	
	63	Zachary, Chris		76-81, 88 82, 84-85	Andujar, Joaquin Ross, Mark		20-21	Pruitt, Austin	
	64-68 63-64	Coombs, Danny Hoerner, Joe		86-90	Andersen, Larry		22	Smith, Will	. 0
	67-68	Dukes, Tom		91	Henry, Dwayne	52	Year	Player	SPRING
	67	Earley, Arnold		92 93	Murphy, Rob Grant, Mark		65	Gentile, Jim	SPE
	69 70	Bouton, Jim Beauchamp, Jim	J.	98	Nitkowski, C.J.		71	Greif, Bill	
	71	Greif, Bill		99	McCurry, Jeff		76 77	Andujar, Joaquin Gonzalez, Julio	
	74-75	Scherman, Fred	1	01 04	Bottenfield, Kent Griffiths, Jeremy	4	82	Cappuzzello, George	
	75-76 78	Sosa, Jose Zamora, Oscar		06-07	Miller, Trever		83-87	Solano, Julio	
	81-82	Pladson, Gordie		08-09	Valverde, Jose		89 90-92	Cano, Jose Osuna, Al	Z
	86-90, 96	Darwin, Danny		10-11 13	Fulchino, Jeff Trembley, Dave (Coach)		90-92	Spencer, Tom (Coach)	MEDIA
	91, 93 98	Juden, Jeff Harris Reggie		15	Straily, Dan		94-95	Powell, Ross	MEL
	98	Harris, Reggie Holt, Chris		16-19	Devenski, Chris		96 97-98	Clark, Terry Magnante, Mike	Ä
	01-10	Oswalt, Roy	-	21-22	Montero, Rafael		97-98	Miller, Wade	
	12 12-13	Bjornson, Craig (Coach) Maxwell, Justin	48	Year	Player	and the same of	05-06	Jimerson, Charlton	
	13	Pagnozzi, Matt		63	Hoerner, Joe		07, 09-10 11	Paulino, Felipe Escalona, Sergio	
	14	Valdes, Raul		65	Lee, Don		14-17	Bjornson, Craig (Coach)	۵
	14 14	Farnsworth, Kyle Deduno, Sam	1	66-67 67	Larman, Barry Dukes, Tom		20	Pérez, Cionel	MINUTE MAID PARK
		Deduno, Jaill	- 3		CL LU E	1	21-22	Baez, Pedro	₩ 8
	15-17	Gregerson, Luke	-	68-73 75	Gladding, Fred Stanton, Mike		22	Abreu, Bryan	5 &

		GOLDEN BINA HAMPS						
		THE WEIGHT		120	THE DY	MASI	ASTRO	S GULDEN
53	Year	Player		01-02	Mann, Jim	USTUN	13	Obernoitzer, Brett
	70	Marshall, Mike		03-04	Miceli, Dan	Mar	17	Jankowski, Jordan
	76	Hardy, Larry	-00	05 06	Driskill, Travis Munson, Eric	11/21/17	18 19-22	Valdez, Framber Urquidy, Jose
	77 83-86	Pujols, Luis	Bna .	06-08	Borkowski, Dave	ELVY IS	13-22	orquidy, sose
	87-88	Madden, Mike Meads, Dave	5 P	09	Bazardo, Yorman	66	Year	Player
	90	Clark, Terry		10-12	Abad, Fernando		01	Rodriguez, Wilfredo
	91-94, 99	Williams, Brian		11	Harrell, Lucas		10-11	Del Rosario, Enerio
	97	Abreu, Bobby		13	Murphy, Jeff (bullpen catcher)		13-15	Chapman, Kevin
	00-01	Franklin, Wayne		14-15 16	Buchanan, Jake Fister, Doug	67	19-22	Abreu, Bryan
	02-04 05	Munro, Peter		17	Martes, Francis	07	Year	Player
	06	Burns, Mike Hirsh, Jason		20-21	Raley, Brooks		11	Carpenter, David
	08-13	Wright, Wesley		22	Brown, Hunter		12 13-14	Valdez, Jose De Leon, Jorge
	09	Fulchino, Jeff	59	V	Diaman		15	Velasquez, Vince
	14-15	Strom, Brent (Coach)	39	Year	Player	-	18	Deetz, Dean
	16-18	Giles, Ken		93-96	Jones, Todd		20	Sneed, Cy
	18 20-22	White, Doug (Coach) Javier, Cristian		97 00-01	Garcia, Ramon McKnight, Tony		22	Mushinski, Parker
	20-22	Javier, Cristian		02-03	Puffer, Brandon	68	V	DI
54	Year	Player	1	04	Tremie, Chris	90	Year	Player
<u> </u>		Player Millor Norm	1	06, 08	House, J.R.		11 13-14	Abreu, Juan
	65 68	Miller, Norm Gilson, Hal	1	07	Sarfate, Dennis		13-14 15	Cisnero, Jose Feliz, Michael
	79	Mendoza, Mike	1	09-12	Lopez, Wilton		20-21	Rodriguez, Nivaldo
	83-85	Walker, Jerry (Coach)	1	13 13	Humber, Philip Krauss Marc	-		-
	88	Hill, Marc (Coach)	1	15	Krauss, Marc Wojciechowski, Asher	69	Year	Player
	90	Fisher, Brian	1	16-17	Musgrove, Joe		21	Hartman, Ryan
	90 91-92	Hennis, Randy Cluck, Bob (Coach)	1	18	Pérez, Cionel	70		·
	91-92	Boever, Joe		19-22	Valdez, Framber	70	Year	Player
	93	Bell, Eric	60	V	Diaman		20-21	Scrubb, Andre
	97	Greene, Tommy	00	Year	Player	71	V	DI
	97	Henriquez, Oscar		67	King, Hal	<u> </u>	Year	Player
	98	Halama, John		75 00	Sosa, Jose Franklin, Wayne		07	Gutierrez, Juan
	00	Green, Jason		02-03	Robertson, Jeriome		21	Solomon, Peter
	02-07 08-09	Lidge, Brad Paronto, Chad		03	Rosario, Rodrigo	72	Year	Player
	10-11	Melancon, Mark		08	Abercrombie, Reggie	<u></u>	20	Castellanos, Humber
	13	Blackley, Travis		10	Banks, Josh		20	Castellarios, Humber
	13-14	Martinez, David		11	Valdez, Jose	73	Year	Player
	15	Thatcher, Joe		11 12-18	Pendleton, Lance Keuchel, Dallas		10	Chacin, Gustavo
	15-17	Fiers, Mike		20	Paredes, Enoli			
	18 18-19	White, Doug (Coach) Osuna, Roberto		20	r dredes, Erion	75	Year	Player
		Osuria, Noberto	61	Year	Player		08-09	Robinson, Dewey (Coac
55	Year	Player	-	13-14	Zeid, Josh	76		
	83-89	Moss, Les (Coach)		16-17	Gustave, Jandel	76	Year	Player
	90	Fisher, Brian		19-20	Armenteros, Rogelio		09	Pedrique, Al (Coach)
	93	Cluck, Bob (Coach)		21 21-22	Garza Jr, Ralph Martinez, Seth	77	V	DI
	94-96	Henderson, Steve (Coach)		21-22	Martinez, Setti	//	Year	Player
	97 01-02	Barrios, Manuel Hernandez, Carlos	62	Year	Player		09	Rodriguez, Ivan
	01-02	Paulino, Felipe	1 —	03	Robinson, Jeriome	-	10 20-22	Feliz, Pedro Garcia, Luis
	07-11	Quintero, Humberto	1	07	McLemore, Mark		20 22	Gurcia, Luis
	12-13	Cruz, Rhiner	1	11-12	Rodriguez, Aneury	84	Year	Player
	14	Veras, Jose		12-13	Ambriz, Hector		18-19	Collins, Michael (Bullpen
	15	Zinter, Alan (Coach)		16, 19	Rodgers, Brady	catcher		
	16-17 18-22	Procely Ryan		20-22	Taylor, Blake			
56	18-22 Year	Pressly, Ryan Player	Ι.			85	Year	Player
	69-70	Bouton, Jim	63	Year	Player		02-19	Bracamonte, Javier (Bullpen ca
	87, 91-92	Mallicoat, Rob		91	McLemore, Mark	-		
	95-97	Wall, Donne		07	Randolph, Stephen	88	Year	Dlaver
	00	Gross, Kip		09-10	Gervacio, Sammy	30		Player Maten Phil
	00	Charles, Frank		11-13	Cedeno, Xavier		21-22	Maton, Phil
	03	Fernandez, Jared		13	Lo, Chia-Jen	93	Year	Player
	03-04	Bullinger, Kirk		14	Tropeano, Nick	1	21	
	05 06	Duckworth, Brandon Barzilla, Phil		15 16-17	Duffy, Matt Paulino, David		21	Garcia, Yimi
	06	Gimenez, Hector		18	James, Josh	96	Year	Player
	08	Villarreal, Oscar				1	15-17	Munoz, Carlos (Bullpen catch
	10	Majewski, Gary	1	20	Bailey, Brandon	1	13 17	manos, canos (punpen calcii
	10	Villar, Henry	Part I	21	Ivey, Tyler	99	Year	Player
	12	Weiland, Kyle		22	Diaz, Yainer	1	94	Williams, Mitch
	13-14 15	Clemens, Paul Hernandez, Roberto	64	Year	Player		14	Owens, Rudy
	15	Thatcher, Joe		06, 08	Nieve, Fernando			
	16-19	Strom, Brent (Coach)		11	Cancel, Robinson			
	22	Blanco, Ronel		11-14	Harrell, Lucas			
			-	17-19	Guduan, Reymin	100		
<u>57</u>	Year	Player		20-22	Bielak, Brandon	. A.		
	65	Hoffman, John				and the same of the same of		
	91-97	Kile, Darryl	65	Year	Player			
5Ω	Vone	Diagram		79	Williams, Rick			
20	Year	Player	100	07	Patton, Troy			
	69	Schneider, Dan	-	11	Sosa, Henry			
	95-96	Hartgraves, Dean	136		Jusa, Helliy			

HOUSTON'S LAST TRADE WITH...

ARIZONA: RHP Zack Greinke for IF Seth Beer, RHP, J.B. Bukauskas, RHP Corbin Martin and IF Josh Rojas. on July 31, 2019

ATLANTA: PTBNL or cash considerations for OF Preston Tucker on Dec. 20, 2017.

BALTIMORE: SP Chayce McDermott for UT Trey Mancini as part of a three-team deal with Tampa Bay on Aug. 1, 2022

BOSTON: OF Wilyer Abreu and IF Enmaunel Valdez for C Christian Vázquez on Aug. 1, 2022.

CHICAGO (AL): RHP Tyler Clippard for a PTBNL or cash considerations on Aug. 13, 2017.
CHICAGO (NL): C Martin Maldonado for OF Tony Kemp on July 31, 2019
CINCINNATI: C Luke Berryhill for LHP Cionel Perez on Jan. 23, 2021.

*ASTROS

WASHINGTON:

CLuke Berryhill for LHP Cionel Perez on Jan. 23, 2021.

CLEVELAND: RHP Phil Maton and C Yanier Diaz for OF Myles Straw on July 30, 2021

COLORADO: OF Dexter Fowler and cash considerations for OF Brandon Barnes and RHP Jordan Lyles on Dec. 3, 2013.

DETROIT: RHP Justin Verlander and OF Juan Ramirez for OF Daz Cameron, RHP Franklin Perez and C Jake Rogers on Aug. 31, 2017.

KANSAS CITY: RHP Angel Baez for cash considerations on March 28, 2015.

LOS ANGELES (AL): OF Rainier Rivas and OF Raider Uceta for C Max Stassi on July 31, 2019

LOS ANGELES (NL): IF/OF Yordan Alvarez for RHP Josh Fields on Aug. 1, 2016.

MIAMI: RHP Yimi Garcia for OF Bryan De La Cruz and RHP Austin Pruitt on July 28, 2021

MILWAUKEE: Future considerations for C Tyler Heineman on March 26, 2017.

MINNESOTA: RHP Ryan Pressly for OF Gilberto Celestino and RHP Jorge Alcala on July 27, 2018.

NEW YORK (AL): C Brian McCann for RHP Albert Abreu and RHP Jorge Guzman on Nov. 17, 2016.

NEW YORK (NL): RHP Blake Taylor and OF Kenedy Corona for OF Jake Marisnick on Dec. 15, 2019

OAKLAND: RHP Brandon Bailey for OF Ramon Laureano on Nov. 20, 2017.

PHILADELPHIA: OF Logan Cerny for C Garrett Stubbs on Nov. 19, 2021

PITTSBURGH: RHP Gerrit Cole for RHP Michael Feliz, OF Jason Martin, IF Colin Moran and RHP Joe Musgrove on Jan. 13, 2018.

SAN DIEGO: C Erik Kratz for RHP Dan Straily on March 28, 2016.

SAN FRANCISCO: C Michael Paierski for UT Mauricio Dubón on May 14, 2022.

SEATTLE: RHP Kendall Graveman for RHP Joe Smith and IF Abraham Toro on June 27, 2021

C Danny Ardoin for IF Wade Robinson on March 26, 2007.

TRIPLES

ST. LOUIS: IF Tyler Greene for cash considerations on Aug. 10, 2012.

TAMPA BAY: OF Jose Siri for SP Jayden Murray as part of a three-team

TAMPA BAY: OF Jose Siri for SP Jayden Murray as part of a three-team deal with Baltimore on Aug. 1, 2022
TEXAS: RHP Akeem Bostick for C Carlos Corporan on Jan. 21, 2015.

TORONTO: RHP Joe Biagini, RHP Aaron Sanchez and OF Cal Stevenson for OF Derek Fisher on July 31, 2019.

ASTROS MINUTE MAID PARK ALL-TIME LEADERS: BATTING

.....Hunter Pence ..Lance Berkman

ASTROSTINOTE
GAMES 791 Jose Altuve 779 Lance Berkman 590 Craig Biggio 501 Brad Ausmus 422 Jeff Bagwell
AT-BATS 3088
RUNS 500 Jose Altuve 498 Lance Berkman 413 Craig Biggio 341 Jeff Bagwell 257 George Springer
HITS 945 Jose Altuve 822 Lance Berkman 666 Craig Biggio 465 Carlos Lee 457 Jeff Bagwell
DOUBLES 187 Lance Berkman 183 Jose Altuve 164 Craig Biggio 100 Yuli Gurriel 97 Alex Bregman

15	Michael Bourn
13	Richard Hidalgo
	Jose Altuve
	Craig Biggio
	3 33
HOME RUNS	
151	Lance Berkman
108	Jeff Bagwell
104	Jose Altuve
79	Craig Biggio
79	George Springer
RBI	
	Lance Berkman
327	Jose Altuve
310	Jeff Bagwell
289	Carlos Lee
263	Craig Biggio
BATTING AVER	AGE (min. 600 PA)

BATTING AV	ERAGE (min. 600 PA)
.322	Miguel Tejada
	Jose Altuve
	Lance Berkman
.303	Jeff Bagwell
.303	Yordan Alvarez
CTOLEN DAG	TC

STOLEN BASES	
145	Jose Altuve
95	Michael Bourn
39	Craig Biggio
39	
37	Hunter Pence

WALKS	
516	Lance Berkman
	Jose Altuve
	Jeff Bagwell
	Alex Bregman
209	George Springer

STRIKEOUTS	
	Lance Berkman
	Jose Altuve
	George Springer
	Craig Biggio
342	Jason Castro

TOTAL BASES	
	Lance Berkman
1314	Jose Altuve
1091	Craig Biggio
878	Jeff Bagwell
786	Carlos Lee

SLUGGING PCI.	(MIN. 600 PA)
.599	Yordan Alvarez
.583	Jeff Bagwell
.557	Lance Berkman
.524	Richard Hidalgo
.524	Morgan Ensberg
ON-BASE DCT	COO DA\
UNI-RUCE DUT (min 600 PA)

ON BASE PCI.	(IIIIII. OUU PA)
.419	Lance Berkman
	Jeff Bagwell
.391	Morgan Ensberg
.383	Yordan Alvarez
.382	Alex Bregman

MINUTE MAID PARK ALL-TIME LEADERS: OPPONENTS HITTING

Albert Pujols
Albert Pujols

O HOUSTON *ASTROS OF GOLDEN BOOK OF THE PROPERTY OF THE PROPER

TRIPLES	
4	Elvis Andrus
HOME RUNS	
33	Albert Pujols
RBI	
	Albert Pujols
BATTING AVERA	NGE (min. 120 PA)
.400 Joey Vo	tto/Chipper Jones
OBP (min. 120 PA	()
.472	Chipper Jones

· ONLINIO	
SLG (min. 120 PA)	
.736	Chipper Jones
STOLEN BASES	
15	Jose Reyes
WALKS	
64	Albert Pujols
STRIKEOUTS	
86	Kole Calhoun
TOTAL BASES	
283	Albert Pujols

ASTROS MINUTE MAID PARK ALL-TIME LEADERS: PITCHING

AS	TROS MINOTE
GAMES	
202	Brad Lidge
	Chad Qualls
	Will Harris
	Octavio Dotel
149	Roy Oswalt
STARTS	
	Roy Oswalt
	Wandy Rodriguez
90	Dallas Keuchel
65	Lance McCullers Jr.

LO33E3	
	Wandy Rodriguez
34	Roy Oswalt
	Dallas Keuchel
	Bud Norris
15	Jordan Lyles
	Wade Miller
15	Collin McHugh
SAVES	
72	Brad Lidge
60	Billy Wagner
	Jose Valverde
38	Ryan Pressly
29	Ken Giles
STRIKEOUTS	

	ERA (min. 200IP)	
	2.27Justin Verland	der
	2.55Roger Cleme	ns
	2.67Lance McCullers	Jr.
	2.79 Gerrit Co	
	2.89Roy Osw	alt
	,	
	COMPLETE GAMES	
ı	13 Roy Osw	alt

61	Bud Norris
WINS	
77	Roy Oswalt Wandy Rodriguez
46	Wandy Rodriguez
40	Dallas Keuchel
31	Collin McHugh
30	Wade Miller

41	Jose vaiveide
38	Ryan Pressly
29	Ken Giles
STRIKEOUT	S
864	Roy Oswalt
585	Wandy Rodriguez
489	Daĺlas Keuchel
447	Justin Verlander
434	Lance McCullers Jr.

6	Dallas Keuchel
2	Wade Miller
2	Andy Pettitte
2	Wandy Rodriguez
SHUTOU	тѕ
	TSRoy Oswalt
6	
6 4	Roy Oswalt

LONGEST HOME RUNS AT MINUTE MAID PARK										
PLAYER	PITCHER	DATE	DISTANCE	LOCATION						
Randall Grichuk, TOR	Will Harris	6-25-18	471	Left Center						
Nelson Cruz, SEA	Luke Gregerson	5-1-15	469	Left Center						
Jake Marisnick, HOU	David Price, TB	6-18-17	469	Left Center						
C.J. Cron, LAA	Collin McHugh	6-21-16	467	Left						
Lance Berkman	Jeremi Gonzalez, TB	6-7-03	464	Right						
Matt Stairs, PIT	Wade Miller	5-5-03	461	Center						
Lance Berkman	Kyle Lohse, STL	6-8-08	460	Center						
Barry Bonds, SF	Wade Miller	9-13-00	458	Center						
Sammy Sosa, CHI (NL)	Scott Elarton	8-21-00	457	Left						
Andy Tracy, MON	lose Lima	8-5-00	457	Center						

Overall Home Record

...189-186(.504)

LONGEST ASTROS HOME RUNS AT MINUTE MAID PARK										
PLAYER	PITCHER	DATE	DISTANCE	LOCATION						
1. Jake Marisnick	David Price, BOS	6-18-17	469	Left						
2. Lance Berkman	Jeremi Gonzalez, TB	6-7-03	464	Right						
	Kyle Lohse, STL									
	Kýle Cody, TEX									
	Danny Salazar, CLE									
6. George Springer	Wade Miley, SEA	7-4-16	454	Left-Center						
	Lance Lynn, TEX									
	Jaime Garcia, CHC									
9. Yordan Alvarez	Humberto Castellanos, ARI	9-18-21	453	Center						

... Miguel Gonzalez, BAL6-3-15.......453......453......Left Center

Year

10. Chris Carter.....

Roof Open

SHORTEST HOME RUNS AT MINUTE MAID PARK										
PLAYER	PITCHER	DATE	DISTANCE	LOCATION						
1. Adam Everett	Brett Tomko, STL	5-22-03	321	Left						
2. Jason Castro	Paul Blackburn, OAK	10-2-21	326	Left						
3. Colby Rasmus	Sam Freeman, TEX	9-26-16	327	Right						
	Emilio Pagán, SEA									
	Pat Hentgen, STL									
6. Jeff Kent	Aaron Harang, CIN	9-6-04	329	Left						
	PHÍCory Lidle, PHÍ									
	Bud Norris									
	Zack Godley, ARI									
10. Yordan Alvarez	Andrew Kittredg, TB	8-27/19	329	Left						

MINUTE MAID PARK SINGLE-GAME RECORDS: TEAM

Category	Astros	Opponent
Most At-Bats	Astros 66, 8/15/06 vs. Chicago (NL)	66, 8/15/06 by Chicago (NL)
Most Runs	21, 9/8/19 vs. Seattle	21, 9/10/19 by Oakland
	22, 9/8/19 vs. Seattle	
Most Doubles	11, 9/8/19 vs. Seattle	7 (5x), last, 4/20/13 by Cleveland
Most Triples	3, 8/23/13 vs. Toronto	3 (2x), last, 4/2/13 by Texas
Most Home Runs	7, 9/9/19 vs. Oakland	6 (5x), 9/10/19 by Oakland
Most RBI	19, 9/8/19 vs. Seattle	21, 9/10/19 vs. Oakland
Most Walks	12, 5/11/16 vs. Cleveland	
Most Intentional Walks	4, 5/13/21 vs. TEX	3 (8x), last, 9/16/12 by Philadelphia
Most Strikeouts	19 (2x), last, 8/19/15 vs. Tampa Bay	24, 6/12/2019 vs. Milwaukee
Most Stolen Bases	6, (2x), last 8/5/13 vs. Boston	6, 9/18/04 by Milwaukee
Most Caught Stealing	3 (3x), last, 9/13/13 vs. Los Angeles (AL)	2 (22x), last, 8/27/22 by Baltimore
	4 (10x), last, 10/5/22 vs. Philadelphia	

MINUTE MAID PARK: ROOF OPEN VS. CLOSED

Roof Closed and Open

Roof Closed

2000	13-17	10-9	16-16	39-42
2001	10-17	13-8	21-12	44-37
2002	11-9	16-11	20-14	47-34
2003	11-10	22-10	15-13	48-33
2004	17-11	26-17	5-5	48-33
			2-0	
2006	16-10	28-26	0-1	44-37
			0-0	
			0-0	
2009	6-9	38-28	0-0	44-37
			0-0	
			0-0	
			0-0	
			0-0	
			2-0	
			0-3	
			0-0	
			0-0	
			0-0	
			0-0	
			0-0	
			0-0	
2027	0.1	FF 2F	0.0	

2022 0-1 55-25

When the roof is OPEN the entire game, the Astros are:
When the roof is CLOSED the entire game, the Astros are:
When the roof is closed and opens in the same game:
Overall home record at Minute Maid Park:
*Only games played at MMP. Three home games in 2017 played at Tropicana Field (Hurricane Harvey) ...731-554 (.568)81-64 (.559) .. 1002-807 (.553)

MINUTE MAID PARK RECORDS (REGULAR SEASON ONLY)

THE HEAD THE WEIGHT

Longe	est Games	
	5:36	8/15/06 vs. Chicago (NL) (18 inn.)
	5:18	9/18/13 vs. Cincinnati (13 inn.)
	5:09	5/11/16 vs. Cleveland (16 inn.)
		7/7/07 vs. New York (NL) (17 inn.)
	5:08	5/29/21 vs. San Diego (12 inn.)
	5:03	4/24/16 vs. Boston (12 inn.)
	4:58	8/24/07 vs. Pittsburgh (15 inn.)
	4:50	5/2/13 vs. Detroit (14 inn.)
	4:49	7/7/19 vs. Los Angeles (AL) (10 inn
	4:48	4/25/06 vs. Los Angeles (NL) (14 in
lona	oct Nino In	ing Games - Time
Luiig		6/28/21 vs. Baltimore
		6/18/17 vs. Boston
	4.00	5/9/13 vs. Los Angeles (AL)
		4/25/14 vs. Oakland
		9/23/13 vs. Tallipa Bay 9/22/18 vs. Los Angeles (AL)
	4.04	4/14/21 vs. DET
	2.50	8/9/13 vs. Texas
	3.50	
	3.57	7/23/12 vs. Cincinnati
		8/6/13 vs. Boston
Chaut	est Games	10/3/01 VS. 3dH FIdHCISCO
Snort		6/12/05 vs. Toronto
		6/12/03 vs. Toronto
	1.54	6/8/03 Vs. Tarripa Bay 6/27/12 vs. San Diego
	1.50	4/16/04 vs. Milwaukee
	2:00	8/30/10 vs. St. Louis
	2:06	4/23/10 vs. Pittsburgh
		9/13/03 vs. St. Louis
		9/13/03 vs. 3t. Louis 9/14/11 vs. Philadelphia
		8/21/14 at New York (AL)
		5/7/12 vs. Miami
Large	st Crowds	
5		9/26/01 vs. St. Louis
		4/5/10 vs. San Francisco
		4/6/09 vs. Chicago (NL)
		9/30/07 vs. Atlanta
		6/22/06 vs. Minnesota
		4/6/15 vs. Cleveland
	43,734	10/4/01 vs. San Francisco
	43,704	9/24/06 vs. St. Louis
		4/3/06 vs. Florida
		10/3/01 vs. San Francisco
Small	est Crowds	
	11,686	4/24/13 vs. Seattle
		5/28/13 vs. Colorado
		5/21/13 vs. Kansas City
		5/22/13 vs. Kansas City
	12.584	9/24/12 vs. St. Louis
	12,722	7/1/13 vs. Tampa Bay
	12.707	4/28/21 vs. Seattle
	12,835	8/30/12 vs. San Francisco
	12,906	5/8/13 vs. Los Angeles (AL)
		5/20/13 vs. Kansas City
		,

O HOUSTON * ASTROS O GOLDEN BORDEN BO

Extra-Inning Games (1	1+ innings)
	8/15/06 vs. Chicago (NL) (L, 6-8)
17 innings	7/7/07 vs. New York (NL) (L. 3-5)
16 innings	5/11/16 vs. Cleveland (W, 5-3)
15 innings	5/11/16 vs. Cleveland (W, 5-3) 8/5/14 at Philadelphia (L, 1-2)
	8/24/07 vs. Pittsburgh (L, 3-8) 6/12/19 vs. Milwaukee. (L, 3-6)
14 innings	6/12/19 vs. Milwaukee. (L, 3-6)
	8/1/16 vs. Toronto (W, 2-1) 9/29/13 vs. New York (AL) (L, 1-5)
	E /2 /12 vs. Dotroit /1.2.7)
	8/18/10 vs. New York (NL) (L. 2-3)
	3/2/13 vs. Detroit (L,3-7) 8/18/10 vs. New York (NL) (L, 2-3) 4/25/06 vs. Los Angeles (NL) (W, 4-3) 8/7/20 at Oakland (L, 2-3)
13 innings	8/7/20 at Oakland (L, 2-3)
	9/120 at Sandid (L, 2-3) 7/29/20 vs. Los Angeles (NL) (L, 2-4) 9/519 vs. Seattle (W, 11-9) 4/5/17 vs. Seattle (W, 5-3)
	9/519 vs. Seattle (W, 11-9)
	4/5/17 VS. Seattle (W, 5-3) 5/24/16 vs. Baltimore (W, 3-2)
	9/31/1 vs. Seattle (W, 3-2) 8/19/16 vs. Baltimore (W, 3-2) 8/19/15 vs. Tampa Bay (W, 3-2) 9/18/14 vs. Cleveland (L, 1-2) 9/18/13 vs. Cincinnati (L, 5-6)
	9/18/14 vs. Cleveland (L. 1-2)
	9/18/13 vs. Cincinnati (L, 5-6)
	9/24/11 VS. COIOTAGO (L, 2-4)
	6/11/09 vs. Chicago (NL) (W, 2-1)
	7/13/07 vs. Philadelphia (W, 5-4) 9/2/05 vs. St. Louis (W, 6-5)
	5/16/04 vs. New York (NL) (L, 2-3)
	8/9/02 vs. Atlanta (L, 5-6)
12 innings	5/29/21 vs. San Diego (L, 8-11)
	6/23/18 vs. Kansas Čity (W, 4-3)
	4/9/17 vs. Kansas City (W, 5-4)
	4/24/16 vs. Boston (L, 5-7)
	6/4/16 vs. Oakland (W, 6-5) 9/12/16 vs. Texas (L, 3-4)
	9/3/13 vs. Minnesota (L, 6-9)
	5/27/13 vs. Colorado (W, 3-2)
	8/7/12 vs. Washington (L, 2-3)
	5/9/12 vs. Miami (Ľ, 3-5)
	5/4/08 vs. Milwaukee (W, 8-6)
	5/17/07 vs. San Francisco (L, 1-2) 4/10/06 vs. Washington (W, 5-4) 7/9/06 vs. St. Louis (L, 5-7)
	7/9/06 vs. St. Louis (L. 5-7)
	//2/04 vs. St. Louis (L, 1-2) 6/22/02 vs. Seattle (W, 3-2) 4/7/02 vs. St. Louis (W, 7-6) 4/4/01 vs. Milwaukee (W, 8-6)
	6/22/02 vs. Seattle (W, 3-2)
	4/7/02 vs. St. Louis (W, 7-6)
11 innings	8/22/21vs. Seattle (L, 3-6)
1 1 IIIIII193	8/6/21 vs. Minnesota (L, 4-5)
	5/28/21 vs. San Diego (L, 3-10)
	5/13/21 vs. TEX (W, 4-3)
	6/7/19 vs. Baltimore (W, 4-3)
	7/23/19 vs. Oaklamd (L, 3-4) 7/10/18 vs. Oakland (W 6-5)
	8/24/17 vs. Washington (L, 4-5)
***************************************	6/1/16 vs. Arizona (W, 5-4)
	6/17/16 vs. Cincinnati (L, 2-4)
	6/18/16 vs. Cincinnati (W, 5-4)
	8/7/16 vs. Texas (L, 3-5)
	9/26/16 vs. Seattle (L, 3-4) 8/15/15 vs. Detroit (L, 2-4)
	5/13/13 vs. Detroit (L, 2-4) 5/29/15 vs. Chicago (AL) (L 3-6)
	4/16/14 vs. Kansas City (L, 4-6)
	6/27/14 vs. Detroit (W 4-3)
	5/2/14 vs. Seattle (W, 5-4) 7/4/13 vs. Tampa Bay (L, 5-7)
	//4/13 vs. Tampa Bay (L, 5-7)
	0/0/12 vs. Washington (L, 4-5)
	//4/13 vs. Idilipa bay (L, 5-7) 8/6/12 vs. Washington (L, 4-5) 8/21/11 vs. San Francisco (L, 4-6) 7/20/11 vs. Washington (W, 3-2) 7/17/11 vs Pittsburgh (L, 5-7) /10/10 vs. Les Angels (M) (1, 2-4)
	7/17/11 vs Pittsburgh (L, 5-7)
	9/10/10 vs. Los Angeles (NL) (L, 2-4) 5/9/10 vs. San Diego (W, 4-3)
	5/9/10 vs. San Diego (W, 4-3)
	6/24/09 vs. Kansas City (L, 3-4) 6/2/09 vs. Colorado (W, 3-2)
1 /20	8/10/07 vs. Colorado (W, 3-2) 8/10/07 vs. Milwaukee (L, 4-5)
AV	9/11/07 vs. Chicago (NL) (W, 5-4)

4000		aut I	ROS F	RANC	HISE PO	STSEASO	N GAME	-BY-GA	ME	
1980 Date	VLCS Gm	. ,	W/L	Score	Astros POR	Opp. POR	Save	Atten.	Time	D/N
10/7	1	Opp. @PHI	L L	1-3	FORSCH	Carlton	McGraw	65,277	2:35	N
10/7	2	@PHI	W	7-4 (10)	LaCorte	Reed	Andujar	65,476	3:34	N
10/10	3	PHI	W	1-0 (11)	Smith	McGraw	—	44.443	3:22	D
10/11	4	PHI	Ĺ	3-5 (10)	Sambito	Brusstar	McGraw	44,952	3:55	D
10/12	5	PHI	Ĺ	7-8 (10)	LaCorte	Ruthven	_	44,802	3:38	N
1981 N	NLDS	(2-3)								
Date	Gm	Орр.	W/L	Score	Astros POR	Opp. POR	Save	Atten.	Time	D/N
10/6	1	LA	W	3-1	RYAN	Stewart	_	44,836	2:22	N
10/7	2	LA	W (11)	1-0	Sambito	Stewart	_	42,398	3:39	D
10/9	3	@LA	L	1-6	Knepper	Hooton	_	46,820	2:35	D
10/10	4	@LA	L	1-2	RUHLE	VALENZUELA	_	55,983	2:00	N
10/11	5	@LA	L	0-4	Ryan	REUSS	_	55,979	2:52	D
1986 I	NLCS	(2-4)								
Date	Gm	Орр.	W/L	Score	Astros POR	Opp. POR	Save	Atten.	Time	D/N
10/8	1	NY	W	1-0	SCOTT	Gooden	_	44,131	2:56	N
10/9	2	NY	L	1-5	Ryan	Ojeda	_	44,391	2:40	N
10/11	3	@NY	L	5-6	Smith	Orosco	_	55,052	2:55	D
10/12	4	@NY	W	3-1	SCOTT	Fernandez	_	55,038	2:23	N

Date	Gm	Opp.	W/L	Score	Astros POR	Opp. POR	Save	Atten.	Time	D/N
10/8	1	NY	W	1-0	SCOTT	Gooden	_	44,131	2:56	N
10/9	2	NY	L	1-5	Ryan	Ojeda	_	44,391	2:40	N
10/11	3	@NY	L	5-6	Smith	Orosco	_	55,052	2:55	D
10/12	4	@NY	W	3-1	SCOTT	Fernandez	_	55,038	2:23	N
10/14	5	@NY	L	1-2 (12)	Kerfeld	Orosco	_	54,986	3:45	D
10/15	6	NY	L	6-7 (16)	Lopez	Orosco	_	45,718	4:42	D
1997	אוו שכ	(O-3)								

1227	INLUS	(0-3)								
Date	Gm	Opp.	W/L	Score	Astros POR	Opp. POR	Save	Atten.	Time	D/N
9/30	1	@ATL	L	1-2	Kile	MADDUX	_	46,467	2:15	D
10/1	2	@ATL	L	3-13	Hampton	Glavine	_	49,200	3:06	D
10/3	3	ATL	L	1-4	Reynolds	SMOLTZ	_	53,688	2:36	D

1998	NLDS	(1-3)								
Date	Gm	Орр.	W/L	Score	Astros POR	Opp. POR	Save	Atten.	Time	D/N
9/29	1	SD	L	1-2	Johnson	Brown	Hoffman	50,080	2:38	D
10/1	2	SD	W	5-4	Wagner	Miceli	_	45,550	2:53	D
10/3	3	@SD	L	1-2	Elarton	Miceli	Hoffman	65,235	2:32	N
										_

Date	Gm	Opp.	W/L	Score	Astros POR	Opp. POR	Save	Atten.	Time	D/N
9/29	1	SD	L	1-2	Johnson	Brown	Hoffman	50,080	2:38	D
10/1	2	SD	W	5-4	Wagner	Miceli	_	45,550	2:53	D
10/3	3	@SD	L	1-2	Elarton	Miceli	Hoffman	65,235	2:32	N
10/4	4	@SD	L	1-6	Johnson	Hitchcock	_	64,898	2:39	D
1999	אוו חג	(1-3)								

1000	INLUS	(1)								
Date	Gm	Орр.	W/L	Score	Astros POR	Opp. POR	Save	Atten.	Time	D/N
10/5	1	@ATL	W	6-1	Reynolds	Maddux	_	39,119	3:03	D
10/6	2	@ATL	L	1-5	Lima	MILLWOOD	_	41,913	2:13	D
10/8	3	ATL	L	3-5 (12)	Powell	Rocker	Millwood	48,625	4:19	D
10/9	4	ATL	L	5-7	Reynolds	Smoltz	Rocker	48,553	3:12	D
2004		(0.0)								

2001	NLDS	(0-3)								
Date	Gm	Орр.	W/L	Score	Astros POR	Opp. POR	Save	Atten.	Time	D/N
10/9	1	ATL	L	4-7	Jackson	Seanez	Smoltz	35,553	2:51	D
10/10	2	ATL	L	0-1	Mlicki	Glavine	Smoltz	35,704	2:41	D
10/12	3	@ATL	L	2-6	Reynolds	Burkett	+	39,923	2:33	D
2004	NLDS	(3-2)					1			
	_	W .	****	1/0		0 000	_	***		5 (1)

Date	Gm	Opp.	W/L	Score	Astros POR	Opp. POR	Save	Atten.	Time	D/N	_
10/6	1	@ATL	W	9-3	Clemens	Wright	/ -	41,464	3:08	N	ě
10/7	2	@ATL	L	2-4 (11)	Miceli	Alfonseca	-	40,075	3:27	N	MAI
10/9	3	ATL	W	8-5	Backe	Byrd	Lidge	43,457	3:19	D	⊼ ñ
10/10	4	ATL	L	5-6	Smoltz	Springer	3	43,336	3:24	D	Z
10/11	5	@ATL	W	12-3	Oswalt	Wright	-	54,068	3:12	N	

2022 SEASON IN REVIEW

2023 OPPONENTS

HISTORY AND RECORDS

SPRING TRAINING

ASTROS FRANCHISE POSTSEASON GAME-BY-GAME

		CS		

⊕ HOUSTON *ASTROS < GOLUEN

2004	NLCS	(3-4)								
Date	Gm	Орр.	W/L	Score	Astros POR	Opp. POR	Save	Atten.	Time	D/N
10/13	1	@STL	L	7-10	Qualls		Isringhausen	52,323	3:15	N
10/14	2	@STL	L	4-6	Miceli		sringhausen	52,347	3:02	N
10/16	3	STL	W	5-2	Clemens	Suppan	Lidge	42,896	2:57	D
10/17	4	STL	W	6-5	Wheeler	Tavarez	Lidge	42,760	3:01	D
10/18	5	STL	W	3-0	Lidge	Isringhause	n –	43,045	2:33	N
10/20	6	@STL	L	4-6 (12)	Miceli	Tavarez	-	52,144	3:54	N
10/21	7	@STL	L	2-5	Clemens	Suppan I	sringhausen	52,140	2:51	N
2005	NLDS	(3-1)								
Date	Gm	Орр.	W/L	Score	Astros POR	Opp. POR	Save	Atten.	Time	D/N
10/5	1	@ATL	W	10-5	Pettitte	Hudson	-	40,590	3:11	D
10/6	2	@ATL	L	1-7	Smoltz	Clemens	-	46,181	2:52	N
10/8	3	ATL	W	7-3	Oswalt	Sosa	-	43,759	2:50	N
10/9	4	ATL	W	7-6 (18)	Clemens	Devine	-	43,413	5:50	D
2005	NLCS	(4-2)								
Date	Gm	Орр.	W/L	Score	Astros POR	Opp. POR	Save	Atten.	Time	D/N
10/12	1	@STL	L	3-5	Pettitte		Isringhausen	52,332	2:29	N
10/13	2	@STL	W	4-1	Oswalt	Mulder	Lidge	52,358	3:03	N
10/15	3	STL	W	4-3	Clemens	Morris	Lidge	42,823	3:00	D
10/16	4	STL	W	2-1	Oualls	Marquis	Lidge	43,010	3:11	D
10/17	5	STL	Ĺ	4-5	Lidge	Isringhause		43,470	3:19	N
10/19	6	@STL	w	5-1	Oswalt	Mulder	_	52,438	2:53	N
	WS (0	_	•••	J .	o s r r a r c	marac.		32, .30	2.55	
Date	Gm	Opp.	W/L	Score	Astros POR	Opp. POR	Save	Atten.	Time	D/N
10/22	1	@CWS	L	3-5	Rodriguez	Contreras	Jenks	41,206	3:13	N
10/22	2	@CWS	Ĺ	6-7	Lidge	Cotts	Jenks	41,432	3:11	N
10/25	3	CWS	Ĺ	5-7 (14)	Astacio	Marte	- Buehrle	42,848	5:41	N
	4	CWS								N
10/26			_ L	0-1	Lidge	Garcia	Jenks	42,936	3:20	IN
		ld Card (
Date	Gm	Орр.	W/L	Score	Astros POR	Opp. POR	Save	Atten.	Time	D/N
10/6	1	@NYY	W	3-0	Keuchel	Tanaka	Gregerson	50,113	3:04	N
	ALDS	/								
Date	Gm	Орр.	W/L	Score	Astros POR	Opp. POR	Save	Atten.	Time	D/N
10/8	1	@KC	W	5-2	McHugh	Ventura	Gregerson	40,146	3:14	N
10/9	2	@KC	L	4-5	Harris	Herrera	Davis	40,008	3:27	D
10/11	3	KC	W	4-2	Keuchel	Volquez	Gregerson	42,674	3:20	D
10/12	4	KC	L	6-9	Sipp	Madson	Davis	42,387	4:05	D
10/14	5	@KC	L	2-7	McHugh	Cueto	-	40,566	2:42	N
2017	ALDS	(3-1)								
Date	Gm	Орр.	W/L	Score	Astros POR	Opp. POR	Save	Atten.	Time	D/N
10/5	1	BOS	W	8-2	Verlander	Sale	-	43,102	3:26	D
10/6	2	BOS	W	8-2	Keuchel	Pomeranz	-	43,410	4:00	D
10/8	3	@BOS	L	3-10	Liriano	Kelly	-	38,010	3:38	D
10/9	4	@BOS	W	5-4	Verlander	Salé	Giles	37,305	4:07	D
	ALCS									
Date	Gm	Opp.	W/L	Score	Astros POR	Opp. POR	Save	Atten.	Time	D/N
10/13	1	NYY	W	2-1	Keuchel	Tanaka	Giles	43,116	3:20	N
10/13	2	NYY	W	2-1	VERLANDER	Chapman	-	43,110	3:00	D
10/14	3	@NYY	L	1-8	Morton	Sabathia		49,373	3:25	N
10/10	4	@NYY	Ĺ	4-6	Giles	Green	Chanman	48,804	3:37	N N
10/17	5	@NYY	Ĺ	0-5	Keuchel	Tanaka	Chapman	49,647	3:18	N
10/18			W	7-1			/			N N
	6 7	NYY NYY	W	4-0	Verlander	Severino Sabathia	- McCullers	43,179 43,201	3:23	N N
10/21			VV	4-0	Morton	Sabatilla	wicculiers	43,201	3:09	IN
	WS (4-		1000	_		W A				F 07
Date 10/24	Gm	Opp.	W/L	Score	Astros POR	Opp. POR	Save	Atten.	Time	D/N
10/24	1	@LAD	L	1-3	Keuchel	Kershaw	Jansen	54,253	2:28	N
10/25	2	@LAD	W	7-6 (11)	Devenski	McCarthy	D	54,293	4:19	N
10/27	3	LAD	W	5-3	McCullers	Darvish	Peacock	43,282	3:46	N
10/28	4	LAD	L	2-6	Giles	Watson	-	43,322	3:06	N
10/29	5	LAD	W	13-12 (10)	Musgrove	Jansen	-	43,300	5:17	N
10/31	6	@LAD	L	1-3	Verlander	Watson	Jansen	54,128	3:22	N
11/1	7	@LAD	W	5-1	Morton	Darvish	-	54,124	3:37	N

GAME-BY-GAME

		ASTRO	S FR	ANCHI	SE POST	SEASO	N GAME-	BY-GA	ME	
າ1ຂ	ALDS	(3-0)	ASII	CTROS	COLUEN	attitu RI	ZIMIVITE	HEAD POUT	THE WEIGH	
ate	Gm	Opp.	W/L	Score	Astros POR	Opp. POR	Save	Atten.	Time	D/N
0/5	1	CLE	W	7-2	Verlander	Kluber	-	43,514	3:36	D
)/6	2	CLE	W	3-1	Cole	Carrasco	Osuna	43,520	3:12	D
)/8	3	@CLE	W	11-3	McHugh	Bauer	-	37,252	4:02	D
	ALCS	. ,								
ate 0/13	<u>Gm</u> 1	Opp. @BOS	W/L W	Score 7-2	Astros POR Verlander	Opp. POR	Save	Atten.	4:03	D/N N
/14	2	@BOS	L	7-2 5-7	Cole	Kelly Barnes	_	38,007 37,960	3:45	N
/16	3	BOS	Ĺ	2-8	Smith	Eovaldi	-	43,102	3:52	N
)/17	4	BOS	L	6-8	James	Kelly	Kimbrel	43,277	4:33	N
/18	5	BOS	L	1-4	Verlander	Price	Kimbrel	43,210	3:32	N
	ALDS	` '	****							
te /4	Gm 1	Opp. TB	W/L W	Score 6-2	Astros POR Verlander	Opp. POR Glasnow	Save	Atten. 43,360	3:24	D/N D
/5	2	TB	W	3-1	Cole	Snell	Harris	43,378	3:46	N
/7	3	@TB	L	3-10	Greinke	Morton		32,251	3:37	D
/8	4	@TB	L	1-4	Verlander	Yarbrough	Snell	32,178	3:49	N
/10	5	TB	W	6-1	Cole	Glasnow	-	43,418	3:12	N
)19 ate	ALCS (, ,	W/L	Score	Astros POR	Onn DOD	Carra	Atton	Time	D/N
/12	<u> </u>	Opp.	L	0-7	Greinke	Opp. POR Tanaka	Save	Atten. 43,311	3:11	D/N N
/13	2	NYY	W	3-2	James	Нарр	-	43,359	4:49	N
/15	3	@NYY	W	4-1	Cole	Severino	Osuna	48,998	3:44	D
/17 /18	4 5	@NYY @NYY	W L	8-3 1-4	Pressly Verlander	Tanaka Paxton	- Chapman	49,067 48,483	4:19 2:59	N N
)/19	6	NYY	W	6-4	Osuna	Chapman	-	43,357	4:09	N
	WS (3-							,		
ate	Gm	Opp.	W/L	Score	Astros POR	Opp. POR	Save	Atten.	Time	D/N
)/22	1	WAS	L	4-5	Cole	Scherzer	Doolittle	43,339	3:43	N
)/23	2	WAS	L	3-12	Verlander	Strasburg	-	43,357	4:01	N
)/25)/26	3 4	@WAS @WAS	W	4-1 8-1	James Urquidy	Sanchez Corbin	Osuna	43,867 43,889	4:03 3:48	N N
)/27	5	@WAS	W	7-1	Cole	Ross	_	43,910	3:19	N
)/29	6	WAS	L	2-7	Verlander	Strasburg	-	43,384	3:37	N
/30	7	WAS	L	2-6	Corbin	Harris	-	43,326	3:42	N
	WC (2		****							
ate 29	Gm 1	Opp. MIN	W/L W	Score 4-1	Astros POR Valdez	Opp. POR Romo	Save	Atten.	3:49	D/N D
30	2	MIN	W	3-1	Javoer	Stashak	Pressly	-	3:32	D
020	ALDS	(3-1)								
ate	Gm	Орр.	W/L	Score	Astros POR	Opp. POR	Save	Atten.	Time	D/N
)/5	1	OAK	W	10-5	Taylor	Wendelken		-	3:30	D
)/6)/7	2	OAK OAK	W L	5-2 7-9	Valdez Raley	Manaea Hendriks	Pressly	-	2:54 3:36	D D
)/8	4	OAK	W	11-6	Javier	Montas	-	-	3:43	D
020	ALCS	(3-4)								
ate	Gm	Opp.	W/L	Score	Astros POR	Opp. POR	Save	Atten.	Time	D/N
)/11	1	TB	L	1-2	Valdez	Snell	Castillo	-/	3:50	N
0/12	2	TB TB	L	2-4 2-5	McCullers Jr. Urquidy	Morton Yarbrough	Anderson Castillo		3:01 3:59	D N
)/14	4	TB	W	4-3	Greinke	Glasnow	Pressly	-	3:08	N
)/15	5	TB	W	4-3	Pressly	Anderson	. (-	-	3:36	D
/16	6	TB	W	7-4	Valdez	Snell	Pressly	-	4:01	N
/17	7	TB (2 1)	L	2-4	McCullers Jr.	iviorton I	airbanks (1)			
	ALDS		14//1	Ca	Actus - DOD	Onn 202	Court	Λ44	Time	D/N
	Gm	Opp.	W/L W	Score 6-1	Astros POR McCullers Jr.	Opp. POR Lynn	Save	Atten. 40,497	3:34	D/N D
ate		CWS	W	9-4	Stanek	Bummer	- /	41,315	3:52	D
1/7 1/8	2							40 200		
ate	2 3 4	@CWS @CWS	L W	6-12 10-1	Y. Garcia Y. Garcia	Kopech Rodon	-	40,288 40,170	4:27 4:32	N D

ASTROS FRANCHISE POSTSEASON GAME-BY-GAME

THE WEIGHT

2021 ALCS (4-2)	2021	AL	CS	(4-2)
-----------------	------	----	----	-------

O HOUSTON *ASTROS GOLDEN SI

	ALCS			ASTROS =	THE	201 4011111	LUL WY IS	THE HEAD	1711	
Date	Gm	Opp.	W/L	Score	Astros POR	Opp. POR	Save	Atten.	Time	D/N
10/15	1	BOS	W	5-4	Stanek	Robles	Pressly	40,534	4:07	N
10/16	2	BOS	L	5-9	L. Garcia	Eovaldi	-	41,476	4:08	D
10/18	3	@BOS	L	3-12	Urquidy	Rodriguez	-	37,603	3:16	N
10/19	4	@BOS	W	9-2	Graveman	Eovaldi	-	38,010	4:04	N
10/20	5	@BOS	W	9-1	Valdez	Sale	-	37,599	3:32	N
10/22	6	BOS	W	5-0	L. Garcia	Eovaldi	-	42,718	3:28	N
2021	WS (2	-4)								
Date	Gm	Орр.	W/L	Score	Astros POR	Opp. POR	Save	Atten.	Time	D/N
10/26	1	ATL	L	2-6	Valdez	Minter	-	42,825	4:06	N
10/27	2	ATL	W	7-2	Urquidy	Fried	-	42,833	3:11	N
10/29	3	@ATL	L	0-2	Garcia	Anderson	Smith	42,898	3:24	N
10/30	4	@ATL	L	2-3	Javier	Matzek	Smith	43,125	3:45	N
10/31	5	@ATL	W	9-5	Urquidy	Minter	-	43,122	4:00	N
11/2	6	ATL	L	0-7	Fried	Garcia	-	42,868	3:22	N
2022	ALDS	(3-0)								
Date	Gm	Орр.	W/L	Score	Astros POR	Opp. POR	Save	Atten.	Time	D/N
10/11	1	SEA	W	8-7	Montero	Ray	-	41,125	3:39	D
10/13	2	SEA	W	4-2	Neris	Castillo	Pressly	41,774	3:15	D
10/15	3	@SEA	W	1-0 (18)	Garcia	Murfee	- '	47,690	6:22	D
2022	ALCS	(4-0)								
Date	Gm	Орр.	W/L	Score	Astros POR		Save	Atten.	Time	D/N
10/19	1	NYY	W	4-2	Verlander	Schmidt	Pressly	41,487	3:21	N
10/20	2	NYY	W	3-2	Valdez	Severino	Pressly	41,700	3:16	N
10/22	3	@NYY	W	5-0	Javier	Cole	-	47,569	3:35	N
10/23	4	@NYY	W	6-5	Neris	Loaisiga	Pressly	46,545	3:37	N
2022	WS (4	-2)								
Date	Gm	Орр.	W/L	Score	Astros POR	Opp. POR	Save	Atten.	Time	D/N
10/28	1	PHI	L	5-6 (10)	Garcia	Dominguez	Robertson	42,903	4:34	N
10/29	2	PHI	W	5-2	Valdez	Wheeler	-	42,926	3:18	N
11/1	3	@PHI	L	0-7	McCullers Jr.	Suarez	-	45,712	3:08	N
11/2	4	@PHI	W	5-0	Javier	Nola	-	45,693	3:25	N
11/3	5	@PHI	W	3-2	Verlander	Syndergaard	Pressly	45,693	3:57	N
11/5	6	PHI	W	4-1	Valdez	Wheeler	Pressly	42,958	3:13	N

Playing for the injured Pete Rose, Willie Mays led off in the bottom of the 1st and singled to left field. In a failed pick-off at first, Luis Tiant's (CLE) throw went wild, advancing Mays to second. Curt Flood (STL) was then walked, and a fourth-ball wild pitch moved Mays to third. First baseman Willie McCovey (SF) grounded into a double play, but Mays took advantage to score the only run of the game.

With the victory, the NL stretched its winning streak to six. The sixman NL pitching staff held the AL to just three hits, as Tom Seaver (NYM) tossed five strikeouts late in the game and Juan Marichal pitched 2.0 perfect innings. Nine pitchers in the game did not allow a single walk.

The game was the first played indoors and on an artificial surface, as many players got their first look at the Astrodome.

NATIONAL LEAGUE 1, AMERICAN LEAGUE 0

American League	000	000	000	031
National League	100	000	00X	150

AL: TIANT, Odom (3), McLain (5), McDowell (7), Stottlemyre (8), John (8). NL: DRYSDALE, Marichal (4), Carlton (6), Seaver (7), Reed (9), Koosman (9). HR: None. Attendance: 48,321 2:10 Time:

MVP: Willie Mays (Giants)

HE

AMENICAN LLAGOL	INTITIONAL LEAGUE
Dick Williams, BOS Manager	Red Schoendienst, STL Manager
Cal Ermer, MINCoach	
Mayo Smith, DET Coach	Herman Franks, SFCoach

Atlanta (1) - *Hank Aaron, OF; Felipe Alou, OF; Ron Reed, P; Chicago (2) -*Don Kessinger, SS; *Ron Santo, 3B; Cincinnati (4) - Johnny Bench, C; *Tommy Helms, 2B; Tony Perez, 3B; *Pete Rose, OF (Rose replaced by Billy Williams, OF, Chicago); Houston (1) - Rusty Staub, 1B; Los Angeles (2) - Don Drysdale, P; Tom Haller, C; New York (3) - *Jerry Grote, C; Jerry Koosman, P; Tom Seaver, P; Philadelphia (1) - Woodie Fryman, P; Pittsburgh (2) - Gene Alley, SS; Matty Alou, OF (Alley replaced by Leo Cardenas, SS, Cincinnati); St. Louis (4) - Steve Carlton P; *Curt Flood, OF; Bob Gibson, P; Julian Javier, 2B; San Francisco (3) - Juan Marichal, P; Willie Mays, OF; *Willie McCovey, 1B.

AMERICAN LEAGUE	NATIONAL LEAG
Dick Williams, BOS Manager	Red Schoendienst, ST

Baltimore (3) – Dave Johnson, 2B;
John (Boog) Powell, 1B; *Brooks
Robinson, 3B; Boston (3) - Ken
Harrelson, OF; Jose Santiago, P; *Carl
Yastrzemski, OF; (Santiago replaced
by Garry Bell, P, Boston); California
(1) - *Jim Fregosi, SS; Chicago (2) -
Tommy John, P; Duane Josephson,
C; Cleveland (3) – Joe Azcue, C; Sam
McDowell, P; Luis Tiant, P; Detroit
(4) - *Bill Freehan, C; *Willie Horton,
OF; Denny McLain, P; Don Wert, 3B;
Minnesota (3) - *Rod Carew, 2B;
*Harmon Killebrew, 1B; Tony Oliva,
OF; New York (2) - Mickey Mantle, OF;
Mel Stottlemyre, P; Oakland (3) – Bert
Campaneris, SS; Rick Monday, OF; John
(Blue Moon) Odom, P; Washington
(1) – *Frank Howard, OF.

	AST	ROS	IN TI	HE GAM	1E		
	AB	R	н	RBI	PO	Α	Е
Rusty Staub, 1B	1	0	0	0	0	0	0

1968 ALL-STAR GAME

The 1968 All-Star Game in Houston was the first played indoors and on artificial turf.

FRONT OFFI ASTROS

PLAYER DEVELOPMEN

DPPONENTS

HISTORY AND RECORDS

413

ALL-STAR GAME #57 | ASTRODOME, HOUSTON | JULY 15, 1986



→ HOUSTON * ASTROS

Los Angeles left-hander Fernando Valenzuela fanned five consecutive batters to tie Carl Hubbell's 52-yearold All-Star record, but the National League's pitching triumphs weren't enough as the American League recorded the 3-2 victory on two home runs.

The NL pitching staff sat down 12 total batters, but the AL's Roger Clemens (BOS) had a strong night of his own. He tossed 3.0 perfect innings which included just three balls and 21 strikes. The AL bats came through at the same time as second baseman Lou Whitaker (DET) followed a Dave Winfield (NYY) double with a two-run shot off Dwight Gooden (NYM) in the 2nd. In the 7th inning, Frank White (KC) came in to pinch-hit for Whitaker, knocking an 0-2 pitch from Mike Scott (HOU) over the left-center field wall to seal the Al's second All-Star win in the 1980s

Valenzuela tied the 1934 record for consecutive strikeouts, setting down (in order): Don Mattingly, Cal Ripken, Jesse Barfield, Whitaker, and Ted Higuera.

AMERICAN LEAGUE 3, NATIONAL LEAGUE 2

American Lea	_	020 000	000 000	100 020	350 251	
	CLEMENS, Higuera (4), Hough (7), Righetti (8), Aase (9).					

NL: GOODEN, Valenzuela (4), Scott (7), Fernandez (8), Krukow (9).
HR: Whitaker, White Attendance: 45,774
MVP: Roger Clemens (Red Sox) Time: 2:28

AMERICAN LEAGUE

Dick Howser, KC Manager
Pat Corrales, CLE Coach
John McNamara, BOS Coach

Baltimore (3) - Don Aase, P; Eddie Murray, 1B; *Cal Ripken, SS; Boston (4) - Wade Boggs, 3B; Roger Clemens, P; Rich Gedman, C; Jim Rice, OF; California (2) – *Wally Joyner, 1B; Mike Witt, P; Chicago (1) - Harold Baines, OF; Cleveland (1) - Ken Schrom, P; Detroit (3) - Willie Hernandez, P; *Lance Parrish, C; *Lou Whitaker, 2B; Kansas City (2) - *George Brett, 3B; Frank White, 2B; Milwaukee (1) - Teddy Higuera, P; Minnesota (1) – *Kirby Puckett, OF; **New York (4)** – *Rickey Henderson, OF; Don Mattingly, 1B; Dave Righetti, P: *Dave Winfield, OF; Oakland (1) - Jose Canseco, OF; Seattle (1) - Jim Presley, 3B; Texas (1) - Charlie Hough, P; Toronto (3) -Jesse Barfield, OF; Tony Fernandez, SS; Lloyd Moseby, OF.

NATIONAL LEAGUE

Whitey Herzog, STL Manager
Davey Johnson, NYM Coach
Tom Lasorda, LA Coach

Atlanta (1) - *Dale Murphy, OF; Chicago (2) - Jody Davis, C; *Ryne Sandberg, 2B; Cincinnati (2) – John Franco, P; Dave Parker, OF; Houston (4) - Kevin Bass, OF; Glenn Davis, 1B; Mike Scott, P; Dave Smith, P; Los Angeles (2) - Steve Sax, 1B; Fernando Valenzuela, P; Montreal (3) - Hubie Brooks, SS; Tim Raines, OF; Jeff Reardon, P; New York (5) - *Gary Carter, C; Sid Fernandez, P; Dwight Gooden, P; *Keith Hernandez, 1B; *Darryl Strawberry, OF; Philadelphia (2) - Shane Rawley, P; *Mike Schmidt, 3B; Pittsburgh (2) - Tony Pena, C: Rick Rhoden, P; St. Louis (1) - *Ozzie Smith, SS; San Diego (1) - *Tony Gwynn, OF; San Francisco (3) - Chris Brown, 3B; Chili Davis, OF; Mike Krukow, P.



The American League displayed its offensive prowess early, scoring six runs in the 1st inning en route to a 9-4 win over the National League in the third All-Star Game played in Houston and the first at Minute Maid Park.

Astros right-hander Roger Clemens, who also started the 1986 All-Star Game in Houston, allowed six runs and five hits in suffering the loss. Clemens allowed two 1st-inning homers, to Manny Ramirez (BOS) and Alfonso Soriano (TEX). Mark Mulder (OAK) pitched 2.0 innings and allowed one run to earn the win. Soriano was named the game's Most Valuable Player after finishing 2x3 with three RBI. Soriano was the first leading vote-getter to also earn MVP honors in the same season.

The National League cut the lead to 7-4 with a three-run 4th, including an RBI double by Edgar Renteria (STL) and a two-run double by Albert Pujols (STL). David Ortiz' (BOS) homer against Carl Pavano (FLA) in the 6th ended the game's scoring.

The AL pitching staff held the NL scoreless through the final 5.0 innings, thanks to scoreless efforts from Javier Vazquez (NYY), Ted Lilly (TOR), Joe Nathan (MIN), Tom Gordon (NYY), Francisco Rodriguez (ATL), and Mariano Rivera (NYY).

The American League won its seventh consecutive victory, not counting the 2002 tie at Miller Park in Milwaukee. The NL remained winless since 1996.

AMERICAN LEAGUE 9, NATIONAL LEAGUE 4

Unn.	1	2	3	4	5	6	7	8	9	R	Н	Ε
American	6	0	0	1	0	2	0	0	0	9	14	0
National	1	0	0	3	0	0	0	0	0	4	9	1

E—Kent. DP—National 1. LOB—American 7, National 7. 2B—Suzuki, Renteria, Pujols 2. HR—Ramirez, Ortiz, Soriano. GIDP-Sheffield. HBP—Rolen (by Mulder). Time—2:59. Attn.—41,886. U—Montague, plate; Hirschbeck, first; Eddings, second; Reynolds, third; Hudson, left field; Holbrook, right field.

9 14 9

41

0 0 0 0

AMERICAN LEAGUE

	_			
	AB	R	Н	ВІ
Ichiro Suzuki, CF	4	1	1	0
Javier Vazquez, P	0	0	0	0
Ronnie Belliard, 2B	1	0	0	0
Ivan Rodriguez, C	4	1	2	1
Victor Martinez, C	1	0	0	0
Vladimir Guerrero, RF	4	1	1	0
Ted Lilly, P	0	0	0	0
Miguel Tejada, SS	1	0	0	0
Manny Ramirez, LF	2	1	1	2
David Ortiz, PH-1B	1	2	1	2
Alex Rodriguez, 3B	3	0	1	1
Hank Blalock, PH-3B	2	0	0	0
Jason Giambi, 1B	2	1	1	0
Carl Crawford, PH-LF	2	0	0	0
Hideki Matsui, PH-LF	1	0	0	0
Derek Jeter, SS	3	1	3	0
Matt Lawton, CF	2	0	1	0
Alfonso Soriano, 2B	3	1	2	3
Gary Sheffield, RF	1	0	0	0
Mark Mulder, P	1	0	0	0
Ken Harvey, PH	1	0	0	0
Esteban Loaiza, P	0	0	0	0
C.C. Sabathia, P	0	0	0	0
Michael Young, PH-SS	2	0	0	0
Joe Nathan, P	0	0	0	0
Tom Gordon, P	0	0	0	0
Francisco Rodriguez, I		0	0	0
Mariano Rivera, P	0	0	0	0

IP H R ER BB Mark Mulder (W 1-0) 2.0 2 Esteban Loaiza 1.0 1 0 0 C.C. Sabathia 1.0 4 3 3 Javier Vazquez 1.0 0 0 Ted Lilly 10 2 0 Joe Nathan 0 0 1.0 0 Tom Gordon 0.1 0 0 0 0

0.2

1.0 0 0 0

Totals

Francisco Rodriguez

Mariano Rivera

NATIONAL LEAGUE

FRONT OFFIC ASTROS

COACHING STAFF

SCOUTING + PLAYER DEVELOPMENT

HISTORY AND RECORDS

NATIONAL LEAG	JE			
	AB	R	Н	ВІ
Edgar Renteria, SS	3	1	1	1
Jack Wilson, SS	2	0	0	0
Albert Pujols, 1B	3	1	2	2
Jim Thome, 1B	2	0	0	0
Barry Bonds, LF	2	0	0	0
Carl Pavano, P	0	0	0	0
Tom Glavine, P	0	0	0	0
Bobby Abreu, PH	1	0	0	0
Ben Sheets, P	0	0	0	0
Paul Lo Duca, C	0	0	0	0
Scott Rolen, 3B	1	0	1	0
Mike Lowell, PH-3B	2	0	0	0
Sammy Sosa, RF	2	0	1	1
Miguel Cabrera, RF	2	0	0	0
Mike Piazza, C	2	0	0	0
Johnny Estrada, C	2	0	0	0
Eric Gagne, P	0	0	0	0
Lance Berkman, CF	2	0	0	0
Moises Alou, LF	2	0	1	0
Jeff Kent, 2B	2	1	1	0
Mark Loretta, PH-2B	2	0	1	0
Roger Clemens, P	0	0	0	0
Dan Kolb, P	0	0	0	0
Barry Larkin, PH	1	0	0	0
Randy Johnson, P	0	0	0	0
Carlos Zambrano, P	0	0	0	0
Carlos Beltran, PH-CF	2	1	1	0
Todd Helton, PH	1	0	0	0
Totals	36	4	9	4

	ΙP	н	R	ER I	BB	K
Roger Clemens (L 0-1)	1.0	5	6	3	0	2
Dan Kolb	1.0	1	0	0	0	0
Randy Johnson	1.0	3	0	0	0	1
Carlos Zambrano	1.0	1	1	1	1	1
Carl Pavano	2.0	3	2	2	0	1
Tom Glavine	1.0	1	0	0	0	0
Ben Sheets	1.0	0	0	0	0	1
Eric Gagne	1.0	0	0	0	1	2

ASTROS IN THE GAME

Players			AB	R	Н	ВІ
Lance Berkman, CF*	1	Constanting	2	0	0	0
Jeff Kent, 2B*			2	1	1	0
Carlos Beltran, PH-CF			2	1	1	0
Pitchers	IP	Н	R	ER	BB	K
Roger Clemens (L 0-1)	1.0	5	6	3	0	2



2023 SEASON

SPRING TRAINING



READYEREICN

HOUSTON ASTROS SPRING TRAINING

THE BALLPARK OF THE PALM BEACHES

HOUSTON * ASTROS

5444 HAVERHILL ROAD, WEST PALM BEACH, FLORIDA 33407

Telephone (area code 561):

relephone (area	couc sory.
Main	500-4487 (HITS)
Ticket Information	500-4487 x3
Tickets by Phone	(977) 935-5669

PLAYING FIELD DISTANCES

Foul Lines	LF-335 ft / RF-336 ft
Power Alleys	LF-377 ft / RF-386 ft
Center Field	406 feet
Capacity	7,858



The Ballpark of the Palm Beaches enters its seventh season in 2023 as the Spring Training home of the Houston Astros and Washington Nationals.

The Ballpark of the Palm Beaches is conveniently located just off I-95 in the heart of West Palm Beach, Fla. The 7,800-seat facility features a fantastic wrap-around concourse, ample parking, inviting sight-lines and unique fan areas to enhance the Spring Training experience.

The Spring Training home of the Astros and Nationals was built on a 160-acre site, and features separate, modern training complexes that include several baseball diamonds, clubhouses, weight-training facilities and offices for front office personnel.

For more information, please visit **BallparkPalmBeaches.com** or follow along on Twitter at @**Ballpark_PB**.

THE BALLPARK OF THE PALM BEACHES COMPLEX AMENITIES

- 7,800+ seat main stadium with lighting fixtures provided by Musco Lighting
- · Lawn Seating blanket or towel (no chairs allowed)
- Suites with panoramic views of the stadium and practice fields, air conditioning, TVs, refrigerators, private suite level restrooms, superior hospitality service and customized catering options...sponsored suite: Engel Cooler Coolest Suite
- Party Decks located on the Suite Level...accommodates up to 80 people...features full-service bars, food and drink rail overlooking the field and ticket packages that include an All-You-Can-Eat experience...Third Base Party Deck accommodates up to 90 people...1st base Party Deck accommodates up to 70 people
- Left Field Bar (Craft Corner) that features a full view of the game action...full-service bar offers a variety of domestic, import and craft beers, mixed drinks, frozen drinks and wine.

- The Hilton Garden Inn Patio offers unique socially distanced seating options, available at picnic tables or within the 3rd base lawn area. Picnic tables are available seating four baseball fans each.
- 160 acres of multi-purpose fields
- 5, 120 yard x 80 yard multi-sports fields featuring Celebration Bermuda grass...can accommodate a variety of team sports including baseball, softball, football, lacrosse, rugby and more
- 13, professionally manicured baseball fields, with two half fields and two agility fields
- A 12-acre city park (Lincoln Park) located at SW corner of Haverhill Road entrance, open from sunrise to sunset... the park features a family playground, four lighted basketball courts, splash park and a 1.8-mile walking/jogging trail that follows the perimeter of the campus.

THE BALLPARK OF THE PALM BEACHES STAFF DIRECTORY

STADIUM OPERATIONS

Mike Sophia	General Manager
	Assistant General Manager
Mike McAdams	Director, Corporate Partnerships
Danielle Kenney	Director of Ticket Operations
Nathan Sterner	Facilities Manager
Alberto Cabrera	Facilities Maintence Tech
Kyle Barnes Elle Winder	Operations Assistants

GROUNDS CREW/ MAINTENANCE

Matt Eggerman	Director of Field Operations
Mallory Noble	Asst. Director of Field Operations
Brendan Seaver .	Asst. Director of Field Operations
Steve Dunn	Stadium Mechanic
Jamie Carriker	Irrigation & Landscape Manager

YEARRECORD	YEARRECORD	YEARRECORD	
1962 17-11	1978 11-10	1993 14-12-2	2008 12-17-1
1963 16-11	1979 12-12	1994 13-18-1	2009 12-20-4
1964 13-12	1980 8-11	1995 23-14-5	2010 13-15-2
1965 15-9	1981 10-13	1996 10-17	2011 12-24
1966 14-14	1982 7-14	1997 16-13-1	2012 14-17-1
1967 15-14	1983 3-16	1998 17-10-2	201315-16-4
1968 13-14	1984 17-11	1999 14-15	2014 12-15
1969 14-13	1985 14-17	2000 19-12	2015 12-12-4
1970 16-12	1986 9-18-1	200115-13-3	2016 18-11-2
1971 14-13	1987 13-15	2002 19-9-1	2017 15-15-3
1972 10-9	1988 17-15-1	200316-12-1	2018 21-9-4
1973 11-14	1989 10-22	200414-14-1	2019 18-12-2
1974 14-10	1990 7-7	2005 13-14	2020 7-11-1
1975 14-15	1991 17-10	2006 10-21	2021 6-14-4
1976 7-8	1992 14-17	200718-11-1	2022 8-5-1
1977 12-12			

ASTROS 2022 SPRING TRAINING RESULTS

DATE	OPP	SITE	RESULT	HOU POR	OPP POR	SAVE	HOME ATT
March 18	St. Louis	Jupiter	2-4	France (0-1)	Cabrera (1-0)	Ryan (1)	5,007
March 19	Miami	Jupiter	2-10	Endersby (0-1)	Lopez (1-0)	-	3,173
March 20	Washington	W. Palm Beach	2-3	Donato (0-1)	Cavalli (1-0)	-	2,792
March 22	New York (NL)	Port St. Lucie	0-1	Rosscup (0-1)	Williams (1-0)	Zastryzny (1)	4,967
March 23	St. Louis	W. Palm Beach	10-3	Verlander (1-0)	Wainwright (0-1)	-	2,649
March 24	Washington	W. Palm Beach	10-8	Abreu (1-0)	Doolitte (0-1)	Olczak (1)	2,167
March 25	New York (NL)	W. Palm Beach	2-1	Brown (1-0)	Megill (0-1)	Blanco (1)	3,398
March 27	Miami	Jupiter	4-3	Solomon (1-0)	Bleier (0-2)	Martinez (2)	3,942
March 28	St. Louis	Jupiter	2-1	Valdez (1-0)	Wainwright (0-2)	Taylor (1)	3,176
March 29	Washington	W. Palm Beach	3-1	Verlander (2-0)	Rainey (0-1)	James (1)	1,794
March 30	New York (NL)	Port St. Lucie	5-3	Martinez (1-0)	Nogosek (0-1)	Rosscup (1)	4,149
April 1	Miami	W. Palm Beach	2-1	Garcia (1-0)	Luzardo (0-1)	Conn (1)	1,559
April 2	St. Louis	W. Palm Beach	CANCELLE	DUE TO RAIN			· ·
April 3	Washington	W. Palm Beach	6-9	Montero (0-1)	Harvey (1-0)	Clippard (1)	2,692
April 4	New York (NL)	W. Palm Beach	3-3	-	-		1,963

			FIN	AL 2	2022	2 AS	STRO	OS SF	PRINC	3 TR	AINI	NG S	STAT	ISTIC	S				
NAME	BA	OBP	SLG	G	AB	R	н	ТВ	2B	3B	HR	RBI	ВВ	so	SB	CS :	SAC	SF HBP	
Abreu, W	.200	.200	.400	2	5	0	1	2	1	0	0	1	0	3	0	0	0	0 0	
Adolph, R Altuve, J	.500 .348	.750 .360	.500 .522	3 8	2 23	1	1	1 12	0 1	0	0	0	2 1	0	1	0	0	0 0	
Alvarez, Y	.200	.304	.500	7	20	2	4	10	ò	Ö	2	3	3	6	ò	Ö	ő	0 0	
Arias, B	.000	.000	.000	1	0	0	0	0	0	0	0	0	0	0	0	0	0	0 0	
Barber, C	.333 .400	.333 .400	.333 1.000	2	3 5	0	1	1 5	0	0	0	0	0	2 0	0	0	0	0 0	
Barreto, F Berryhill, L	.500	.600	.750	2	4	1	2	3	1	0	1 0	0	0 1	1	0	0	0	0 0	
Brantley, M	.200	.259	.440	8	25	3	5	11	Ö	0	2	3	1	6	0	0	0	0 1	
Bregman, A	.250	.280	.375	8	24 2	2	6	9	3	0	0	1 0	1 0	6 1	0	0	0	0 0	
Brewer, J Brinson, L	.000	.000	.000 .467	2 6	15	0	0 5	0 7	0 2	0	0	1	0	5	1	1	0	0 0	
Castro, J	.333	.333	.333	4	9	i	3	3	ō	Ö	Ö	i	Ö	3	Ö	Ö	Ö	0 0	
Cerny, L	.000	.000	.000	1	2	0	0	0	0	0	0	0	0	2	0	0	0	0 0	
Corona, K Correa, J	.000	.000	.000	1	2	0	0	0	0	0	0	0	0 1	0 1	0	0	0	0 0	
Costes, M	.250	.333	.375	5	8	1	2	3	1	0	Ö	0	i	Ó	Ö	0	Ö	0 0	
Daniels, Z	.000	.600	.000	3	1	3	0	0	0	0	0	1	3	0	0	0	0	1 0	1
De Goti, A	.100 .154	.100 .353	.100 .154	6 6	10 13	0	1	1 2	0	0	0	0	0 4	5 2	0	0	0	0 0	
Díaz, A Dirden, J	.000	.000	.000	1	2	0	0	0	0	0	0	0	0	1	0	0	0	0 0	
Espinosa, R	.000	.200	.000	3	4	Ö	Ö	Ö	Ö	Ö	0w	Ö	1	2	Ö	Ö	Ö	0 0	
Gonzalez, C	.667	.667	1.000	2	3	0	2	3	1	0	0	0	0	0	0	0	0	0 0	
Gonzalez, N Gonzalez, R	.333	.333	.333	2	3	0	1	1 0	0	0	0	0	0	0 2	0	0	0	0 0	
Goodrum, N	.167	.167	.333	6	12	1	2	4	2	0	0	0	Ó	9	0	ő	Ö	0 0	
Guilamo, F	.000	.000	.000	1	1	0	0	0	0	0	0	0	0	0	0	0	0	0 0	
Gurriel, Y	.421	.476	.947	8	19	6	8	18	1	0	3	9	2	4	0	0	0	0 0	
Hamilton, Q Hensley, D	.500 .333	.500 .385	1.000 .417	1 8	2 12	0 2	1	2 5	1 1	0	0	0	0	0 4	0 1	0	0	0 0	
Holderbach, A		.500	.500	1	2	ō	1	1	ò	Ö	Ö	1	ò	0	ò	Ö	Ö	0 0	
Jones, T	.333	.333	.333	2	3	1	1	1	0	0	0	1	0	1	0	0	0	0 0	
Julks, C Kessinger, G	.143 .182	.250 .250	.286 .364	4 8	7 11	0	1	2	1 2	0	0	1	1 1	3 6	0	0	0	0 0	
Lee. A	.000	.000	.000	1	2	0	0	0	0	0	0	0	0	1	0	0	0	0 0	
Lee, K	.429	.429	.571	5	7	Ō	3	4	1	0	Ō	Ō	0	2	Ō	Ō	Ō	0 0	
Leon, P	.375	.375	.750	6	8	1	3	6	0	0	1	2	0	1	0	0	0	0 0	
Loperfido, J Lorenzo, D	.000	.000	.000	2	2 5	0	0	0	0	0	0	0	0	2	0	0	0	0 0	
Machandy, R	.000	.000	.000	1	2	0	Ö	Ö	0	Ö	Ö	Ö	Ö	1	0	0	0	0 0	
Maldonado, M		.263	.125	8	16	2	2	2	0	0	0	0	2	8	0	0	0	0 1	
Manea, S Martinez, Y	.333	.333	.333	3 1	3	1	1	1 0	0	0	0	0	0	1	0	0	0	0 0	
Matijevic, J	.167	.167	.167	6	12	1	2	2	0	0	0	0	0	4	0	0	0	0 0	
McCormick, C	.222	.263	.222	10	18	2	4	4	Ö	Ö	Ö	Ö	0	8	1	0	0	0 1	
McKenna, A	.286	.286	.429	4	7	1	2	3	1	0	0	1	0	1	0	0	0	0 0	
Molina, L Nieves, H	.167	.167 .000	.167	2	6 3	1	1	1 0	0	0	0	0	0	2	0	0	0	0 0	
Orr, C	.000	.000	.000	1	2	ő	0	0	0	0	0	0	0	2	Ö	0	Ö	0 0	
Palma, M	.000	.000	.000	1	1	0	0	0	0	0	0	0	0	1	0	0	0	0 0	
Papierski, M Peña, J	.143 .350	.333 .381	.143 .700	6 8	7 20	2	1 7	1 14	0	0	0	0	2 1	2 5	0	0	0	0 0	
	1.000	1.000	2.000	1	1	0	1	2	1	0	0	0	1	0	0	0	0	0 0	
Perez, J	.667	.750	1.000	2	3	2	2	3	i	Ö	Ö	1	1	Ö	Ö	Ö	Ö	0 0	
Perry, N	.000	.000	.000	1	2	0	0	0	0	0	0	0	0	0	0	0	0	0 0	
Ramirez, Y Rivas, R	.000	.000 .667	.000	1	2	0	0	0 1	0	0	0	0	0 1	1 0	0	0	0	0 0	
Rodriguez, N	.000	.000	.000	1	2	0	0	0	0	0	0	0	0	2	0	0	0	0 0	
Rodriguez, R	.000	.500	.000	1	1	0	0	0	0	0	0	1	0	1	0	0	0	0 1	
Salazar, C	.000	.000	.000	4	7	0	0	0	0	0	0	0	0	1	0	0	0	0 0	
Sandle, M Santana, L	.250 .400	.250 .400	.500 1.000	2	4 5	0	1	2 5	1	0	0	0 2	0	0	0	0	0	0 0	
Santander, J	.000	.000	.000	2	2	0	0	0	0	0	0	0	0	1	0	0	0	0 0)
Schreiber, S	.500	.600	1.250	3	4	1	2	5	0	0	1	3	1	1	0	0	0	0 0	
Siri, J	.231	.231	.231	5	13	1	3	3	0	0	0	0	0	3 2	0	0	0	0 0	
Stevens, C Tucker, K	.333	.261	.227	8	22	1	5	5	0	0	0	0	0	5	0	0	0	0 0	
Valdez, E	.000	.000	.000	2	3	0	0	0	0	Ö	0	0	0	1	0	Ö	Ö	0 0)
Whitaker, T	.000	.000	.000	1	2	0	0	0	0	0	0	0	0	2	0	0	0	0 0	
Williams, J Zimmermann,	.000 P 500	.000	.000	3	4	1	0	0	0	0	0	0	0	1 0	0	0	0	0 0	
Ziiiiiieiiiidiii,	.239	.298	.381	14	465	53	111	177	24	0	14	52	34	148	6	2	0	2 6	

THE HEAD THE WEIGHT

GOLDEN BRA © 0 © 0 HO

HE DYNASTY

O HOUSTON *ASTROS GOLDEN ST

CHAMPS

	THE W	_				_	_	_	_	_			TROS			ne	
		F	INAL 2	022	2 AS	TRO	s spf	RING	TRAI	NING	STA	TISTI	CS				
NAME	W	L	ERA	G	GS	sv	INN	Н	R	ER	HR	НВ	BB		WP	ВК	ВА
Abreu, B	1	0	3.86	4	0	0	4.2	4	2	2	0	0	5	8	1		.222
Báez, P	0	0	6.75	3	0	0	2.2	5	3	2	1	0	3	2	0		.333
Bermudez, J	0	0	9.00	1	0	0	1.0	4	1	1	0	0	1	1	0		.571
Betances, J	0	0	0.00	1	0	0	0.2	1	2	0	0	1	0	1	0		.250
Bielak, B	0	0	12.00	2	1	0	3.0	9	4	4	0	0	0	1	0	0	.600
Blanco, R	0	0	0.00	5	0	1	5.0	1	0	0	0	0	2	7	0		.063
Bravo, J	0	0	13.50	1	0	0	2.0	3	3	3	1	0	0	1	0		.375
Brown, H	1	0	1.59	2	2	0	5.2	3	1	1	0	0	4	6	1		.158
Cobos, F	0	0	0.00	2	0	0	1.1	0	0	0	0	0	1	2	0		.000
Conine, B	0	0	0.00	1	0	0	3.0	2	0	0	0	0	1	3	0		.200
Conn, D	0	0	0.00	2	0	1	1.1	1	0	0	0	0	0	0	0		.200
Donato, C	0	1	6.00	1	0	0	3.0	4	2	2	0	0	2	2	1		.333
indersby, J	0	1	18.00	1	1	0	3.0	4	6	6	2	0	4	2	0		.308
rance, Ĵ	0	1	13.50	2	0	0	4.0	6	6	6	1	0	6	4	1	0	.333
Garcia, L	1	0	0.00	2	2	0	5.2	2	0	0	0	0	1	9	1		.111
Garcia, R	0	0	0.00	1	0	0	1.0	0	0	0	0	0	1	1	0	0	.000
lenderson, L	0	0	0.00	1	0	0	1.0	0	0	0	0	0	0	2	0	0	.000
Hernandez, N	0	0	0.00	2	0	0	1.2	0	0	0	0	0	0	2	0	0	.000
Horrell, M	Ō	0	0.00	1	0	Ō	1.0	0	ō	0	0	0	1	1	Ō		.000
vey, T	Ō	0	18.00	1	0	Ō	1.0	3	2	2	0	0	2	0	Ō	Ō	.500
ames, J	Ō	0	4.50	2	0	1	2.0	3	1	1	0	0	1	1	Ō		.333
avier, C	Ö	0	0.00	- ī	Ö	0	2.0	Ö	ó	ò	Õ	Ö	i	3	Õ		.000
Nartinez, S	1	0	0.00	5	Ö	1	5.1	2	0	Õ	Õ	Ö	ò	4	Õ		.111
Naton, P	ò	Ö	11.57	3	Ö	0	2.1	5	3	3	1	Ö	Ö	3	Õ		.417
Montero, R	Ô	1	54.00	1	0	0	0.1	3	3	2	ò	0	1	0	Ô		.600
Norgan, A	Ô	ò	16.20	2	0	0	1.2	5	3	3	1	ő	ò	1	Ô		.500
Nushinski, P	Ô	0	2.25	3	0	0	4.0	4	1	1	ò	0	1	6	Ô		.267
Veris, H	0	0	3.60	5	0	0	5.0	4	2	2	1	0	2	5	0		.222
Odorizzi. J	0	0	0.00	1	1	0	2.0	1	0	0	Ó	0	1	1	0		.167
Olczak, J	0	0	0.00	3	0	1	4.0	i	0	0	0	0	i	4	0		.077
Paredes, E	0	0	0.00	2	0	0	2.0	1	0	0	0	1	2	1	0		.167
raredes, E Pressly, R	0	0	0.00	1	0	0	1.0	0	0	0	0	0	0	1	0		.000
ressiy, k Record, J	0	0	0.00	2	0	0	2.0	1	0	0	0	0	0	3	0		.143
	0	1		3	0	1		2	2	1	0	0	1	3	0		.167
Rosscup, Z	0	0	3.00 6.75	2	0	0	3.0	3	1	1	0	0	0	2	0	0	.500
Ruppenthal, M							1.1	0	0					0			.000
cheetz, K	0	0	0.00	1	0	0	0.1			0	0	0	0		0		
olomon, P	1	0	2.25	2	0	0	4.0	8	1	1	0	0	1	3	0		.421
itanek, R	0	0	0.00	2	0	0	1.2	0	0	0	0	0	0	4	0		.000
aylor, B	0	0	3.38	3	0	1	2.2	4	1	1	0	0	1	3	0		.333
Jrquidy, J	0	0	0.00	2	2	0	8.0	6	0	0	0	0	2	1	0		.214
/aldez, F	1	0	0.00	1	1	0	3.0	0	0	0	0	1	0	3	0		.000
/erlander, J	2	0 5	1.32 3.44	14	4	0 7	13.2	11 116	2	2	0	0	<u>4</u> 53	15	0	0	.216

ON*ASTROS GOLDEN E

ASTROS COACHING STAFF

HOUSTON T ASTROS

SCOUTING +
PLAYER DEVELOPMENT

2022 SEASON IN REVIEW

2023 OPPONENTS

HISTORY AND RECORDS

SPRING TRAINING

MEDIA

MINUTE MAID PARK

2023 SPRING TRAINING

⊕ HOUSTON*ASTROS - GOLDEN

FEBRUARY/MARCH



*EXHIBITION GAME AT MINUTE MAID PARK +EXHIBITION GAME IN SUGAR LAND SUBJECT TO CHANGE ALL TIMES LOCAL

HOME

AWAY

ASTROS SPRING TRAINING PRE-GAME TIMING

FOR 1:05 P.M. ET STARTS -	TIMES SUBJECT TO CHANGE	**FOR 6:05 P.M. ET STARTS	S - TIMES SUBJECT TO CHANGE**
10:10 a.m	Astros BP	3:10 p.m	Astros BF
11:10 a.m	Visiting BP	4:10 p.m	Visiting BF
12:25 p.m	Visiting infield	5:25 p.m	Visiting infield
12:35 p.m	Grounds Crew	5:35 p.m	Grounds Crev

NEWEST SPRING TRAINING FACILITIES IN FLORIDA

TEAM	SITE	FIRST YEAR	YEARS
Atlanta	North Port	2019	4
Houston/Washington	West Palm Beach	2017	6
Boston	Fort Myers	2012	11
		2010	
Tampa Bay	Port Charlotte	2009	14
Philadelphia	Clearwater	2004	19

SPRING TRAINING HOME ATTENDANCE SINCE 1985

1985 6-9 50,877 3,392 2005 6-7 58,581 4,50 1986 5-10 50,788 3,384 2006 6-9 62,134 4,14 1987 9-6 64,656 4,294 2007 7-7 58,565 4,18 1988 11-5 64,412 4,026 2008 7-8 61,027 4,06 1989 8-7 66,227 4,415 2009 10-6-3 65,804 3,46 1990 5-1 18,913 3,152 2010 10-4-1 59,784 3,98 1991 8-6 66,811 4,772 2011 5-12 65,367 3,84 1992 6-7 62,482 4,806 2012 8-6 56,379 4,02 1993 8-5 57,400 4,416 2013 9-5-2 53,603 3,57 1994 5-9-1 59,237 3,949 2014 4-8 44,715 3,72 1995 *10-6-1<	YEAR	RECORD	ATTENDANCE	AVG	YEAR REC	ORDATTENDAN	ICE AVG
1987. .9-6. .64,656. 4,294 2007 7-7 58,565. 4,18 1988. .11-5. .64,412 4,026 2008 .7-8. .61,027. .4,06 1989. .8-7. .66,227 .4,415 2009. .10-6-3. .55,804 .3,46 1990. .5-1. .18,913 .3,152 2010. .10-4-1. .59,784 .3,98 1991. .8-6. .66,811. .4,772 2011. .5-12. .55,367. .3,84 1992. .6-7. .62,482 .4,806 2012. .8-6. .56,379. .4,02 1993. .8-5. .57,400. .4,16 2013. .9-5-2. .53,603. .3,57 1994. .5-9-1. .59,237. .3,949. 2014. .4-8. .44,715. .3,72 1995. *10-6-1. .23,971. .1,410. 2015. .6-5-2. .47,781. .3,67 1996. .6-6. .41,368. .3,449. 2016. .8-4. <td>1985</td> <td>6-9</td> <td>50.877</td> <td>3.392</td> <td>20056</td> <td>-758.581 .</td> <td>4.506</td>	1985	6-9	50.877	3.392	20056	-758.581 .	4.506
1988. 11-5 .64,412 4,026 2008 .7-8 61,027 4,06 1989. 8-7 .66,227 .4,415 2009 .10-6-3 .55,804 .3,46 1990. 5-1 .18,913 .3,152 2010 .10-4-1 .59,784 .3,98 1991. .8-6 .66,811 .4,772 2011 .5-12 .65,367 .3,84 1992. .6-7 .62,482 .4,806 2012 .8-6 .56,379 .4,02 1993. .8-5 .57,400 .4,416 2013 .9-5-2 .53,603 .3,57 1994. .5-9-1 .59,237 .3,949 2014 .4-8 .44,715 .3,72 1995. *10-6-1 .23,971 .1,410 2015 .6-5-2 .47,781 .3,67 1996. .6-6 .41,368 .3,449 2016 .8-4 .56,472 .4,34 1997. .8-5-1 .45,596 .3,257 2017* .4-9-2 .55,081 <td< td=""><td>1986</td><td>5-10</td><td>50,758</td><td>3,384</td><td>20066</td><td>-9 62,134.</td><td>4,142</td></td<>	1986	5-10	50,758	3,384	20066	-9 62,134.	4,142
1989	1987	9-6	64.656	4,294	20077	-758 <i>.</i> 565 .	4.183
1990. .5-1 .18,913 3,152 2010 10-4-1 .59,784 .3,98 1991. .8-6 .66,811 .4,772 2011 .5-12 .65,367 .3,84 1992. .6-7 .62,482 .4,806 2012 .8-6 .56,379 .402 1993. .8-5 .57,400 .4,416 2013 .9-5-2 .53,603 .3,57 1994. .5-9-1 .59,237 .3,949 2014 .4-8 .44,715 .3,72 1995. *10-6-1 .23,971 .1,410 2015 .6-5-2 .47,781 .3,67 1996. .6-6 .41,368 .3,449 2016 .8-4 .56,472 .4,34 1997. .8-5-1 .45,596 .3,257 2017* .4-9-2 .55,081 .3,67 1998. .7-5-1 .38,340 .2,949 .2018* .7-6-2 .67,931 .4,52 1999. .4-9 .46,007 .3,539 .2019* .9-5-2 .58,583	1988	11-5	64.412	4.026	20087	-861.027.	4,068
1991. 8-6. .66,811 4,772 2011 .5-12 .65,367 .3,84 1992. .6-7 .62,482 4,806 2012 .8-6 .56,379 .4,02 1993. .8-5 .57,400 .4,416 2013 .9-5-2 .53,603 .3,57 1994. .5-9-1 .59,237 .3,949 2014 .4-8 .47,715 .3,72 1995. .*10-6-1 .23,971 .1,410 2015 .6-5-2 .47,781 .3,67 1996. .6-6 .41,368 .3,449 2016 .8-4 .56,472 .4,34 1997. .8-5-1 .45,596 .3,257 2017* .4-9-2 .55,081 .3,67 1998. .7-5-1 .38,340 .2,949 2018* .7-6-2 .67,931 .4,52 1999. .4-9 .46,007 .3,539 2019* .9-5-2 .58,583 .3,66 2000. .9-5 .46,034 .3,288 2020* .3-6-0 .34,559 .3,84 2001. .4-7-2 .34,992 .2,692 2021* .4-6-0 .18,199 .1,51 2002. .8-4-1 .46,941 .3,611 2022* .4-1-0 .14,155	1989	8-7	66,227	4,415	200910-	6-365,804.	3,463
1992 6-7 62/482 4,806 2012 8-6 56,379 4,02 1993 8-5 57,400 4,416 2013 9-5-2 53,603 3,57 1994 5-9-1 59,237 3,949 2014 4-8 44,715 3,72 1995 *10-6-1 23,971 1,410 2015 6-5-2 47,781 3,67 1996 .6-6 41,368 3,499 2016 8-4 56,472 4,34 1997 .8-5-1 .45,596 3,257 2017* .4-9-2 55,081 3,67 1998 .7-5-1 .38,340 .2,949 2018* .7-6-2 67,931 .452 1999 .4-9 .46,007 .3,539 2019* .9-5-2 58,583 3,66 2000 .9-5 .46,034 .3,288 2020* .3-6-0 .34,559 .3,84 2001 .4-7-2 .34,992 .2,692 2021* .4-6-0 18,199 .1,51	1990	5-1	18.913	3.152	201010-	4-159.784	3.986
1993 .8-5 .57,400 .4,416 2013 .9-5-2 53,603 .3,57 1994 .5-9-1 .59,237 .3,949 2014 .4-8 .47,15 .3,72 1995 .*10-6-1 .23,971 .1,410 2015 .6-5-2 .47,781 .3,67 1996 .6-6 .41,368 .3,449 2016 .8-4 .56,472 .4,34 1997 .8-5-1 .45,596 .3,257 2017* .4-9-2 .55,081 .3,67 1998 .7-5-1 .38,340 .2,949 2018* .7-6-2 .67,931 .452 1999 .4-9 .46,007 .3,539 2019* .9-5-2 .58,583 .3,66 2000 .9-5 .46,034 .3,288 2020* .3-6-0 .34,559 .3,84 2001 .4-7-2 .34,992 .2,692 2021* .4-6-0 .18,199 .1,51 2002 .8-4-1 .46,941 .3,611 2022* .4-1-0 .14,155 .2,35	1991	8-6	66.811	4.772	20115-	1265,367.	3.845
1994. 5-9-1 59,237 3,949 2014 4-8 44,715 3,72 1995. *10-6-1 23,971 1,410 2015 .6-5-2 47,781 3,67 1996. 6-6 41,368 3,449 2016 8-4 56,472 4,34 1997. 8-5-1 45,596 3,257 2017* 4-9-2 55,081 3,67 1998. 7-5-1 38,340 2,949 2018* 7-6-2 67,931 4,52 1999. 4-9 46,007 3,539 2019* 9-5-2 58,583 3,66 2000. 9-5 46,034 3,288 2020* 3-6-0 34,559 3,84 2001. 4-7-2 34,992 2,692 2021* 4-6-0 18,199 1,51 2002. 8-4-1 46,941 3,611 2022* 4-1-0 14,155 2,35	1992	6-7	62,482	4,806	20128	-656,379.	4,027
1995 *10-6-1 23,971 1,410 2015 .6-5-2 47,781 3,67 1996 .6-6 .41,368 3,449 2016 .8-4 .56,472 .4,34 1997 .8-5-1 .45,596 3,257 2017* .4-9-2 .55,081 .3,67 1998 .7-5-1 .38,340 2,949 2018* .7-6-2 .67,931 .4,52 1999 .4-9 .46,007 .3,539 2019* .9-5-2 .58,583 .3,66 2000 .9-5 .46,034 .3,288 2020* .3-6-0 .34,559 .3,84 2001 .4-7-2 .34,992 .2,692 2021* .4-6-0 .18,199 .1,51 2002 .8-4-1 .46,941 .3,611 2022* .4-1-0 .14,155 .2,35	1993	8-5	57,400	4,416	20139-	5-253.603 .	3.574
1996 .6-6 .41,368 3,449 2016 8-4 56,472 .4,34 1997 .8-5-1 .45,596 3,257 2017* .4-9-2 .55,081 .367 1998 .7-5-1 .38,340 .2,949 2018* .7-6-2 .67,931 .452 1999 .4-9 .46,007 .3,539 2019* .9-5-2 .58,583 .3,66 2000 .9-5 .46,034 .3,288 2020* .3-6-0 .34,559 .3,84 2001 .4-7-2 .34,992 .2,692 2021* .4-6-0 .18,199 .1,51 2002 .8-4-1 .46,941 .3,611 2022* .4-1-0 .14,155 .2,35	1994	5-9-1	59.237	3,949	20144	-844,715.	3.726
1997. 8-5-1 45,596. 3,257 2017* 4-9-2. 55,081. 3,67 1998. 7-5-1 38,340. 2,949 2018* 7-6-2. 67,931. 4,52 1999. 4-9. 46,007. 3,539 2019* 9-5-2. 58,583. 3,66 2000. 9-5. 46,034. 3,288 2020* 3-6-0. 34,559. 3,84 2001. 4-7-2 34,992. 2,692. 2021* 4-6-0. 18,199. 1,51 2002. 8-4-1 46,941. 3,611. 2022* 4-1-0. 14,155. 2,35	1995	*10-6-1	23,971	1,410	20156-	5-247,781 .	3,675
1997. 8-5-1 45,596. 3,257 2017* 4-9-2. 55,081. 3,67 1998. 7-5-1 38,340. 2,949 2018* 7-6-2. 67,931. 4,52 1999. 4-9. 46,007. 3,539 2019* 9-5-2. 58,583. 3,66 2000. 9-5. 46,034. 3,288 2020* 3-6-0. 34,559. 3,84 2001. 4-7-2 34,992. 2,692. 2021* 4-6-0. 18,199. 1,51 2002. 8-4-1 46,941. 3,611. 2022* 4-1-0. 14,155. 2,35	1996	6-6	41,368	3,449	20168	-456.472.	4.344
1998							
2000. 9-5. 46,034. 3,288 2020*. 3-6-0. 34,559. 3,88 2001. 4-7-2 34,992. 2,692. 2021*. 4-6-0. 18,199. 1,51 2002. 8-4-1 46,941. 3,611. 2022*. 4-1-0. 14,155. 2,35	1998	7-5-1	38,340	2,949			
2000. 9-5. 46,034. 3,288 2020*. 3-6-0. 34,559. 3,88 2001. 4-7-2 34,992. 2,692. 2021*. 4-6-0. 18,199. 1,51 2002. 8-4-1 46,941. 3,611. 2022*. 4-1-0. 14,155. 2,35	1999	4-9	46.007	3.539	2019#9-	5-258.583 .	3.661
2001 4-7-2 34,992 2,692 2021* 4-6-0 18,199 1,51 2002 8-4-1 46,941 3,611 2022* 4-1-0 14,155 2,35							
	2001	4-7-2	34,992	2,692	2021*4-	5-018,199.	1,517
	2002	8-4-1	46,941	3,611	2022*4-	1-014,155.	2,359
4,142							
2004							

^{*} Reflects games in 1995 played by both minor league (9-2-1 record, 12,142 attendance) and Major League (1-4 record, 11,829 attendance) players.
*Indicates Ballpark of the Palm Beaches. Attendance figures from 1985-2016 are from Osceola County Stadium in Kissimmee, Fla.







COMMUNICATIONS

Mailing Address: 1800 Congress St. • Houston, TX 77002 Physical Address: 501 Crawford St. • Houston, TX 77002

Physical Address: 501 Crawford St. • Houston, 1X 7/002

Anita Sehgal. Senior Vice President, Marketing and Communications
Gene Dias Vice President, Communications
Steve Grande Director, Communications
Rachel Caton Manager, Business Communications
Shaq Sullivan Senior Coordinator, Communications
Ryan Posner Coordinator, Communications

MEDIA INFORMATION

CREDENTIALS

HOUSTON * ASTROS

The Houston Astros utilize MLB's online credentialing system. All media credential requests and applications for coverage of the Houston Astros must go through MLB's online credentialing system at http://credentials.mlb.com. Additionally, all credentials – whether issued by Major League Baseball, the BBWAA, or the Astros – will bear photographs. Scout identification cards will also require photos.

- Houston Astros season credentials will be issued only to those legitimate news-gathering agencies that cover the Astros on a daily
 basis. Daily passes will be issued to approved media members who do not qualify for season credentials and who meet Major
 League Baseball's policies for media access. Requests for daily credentials must come directly from the affiliation editor, producer
 or director, via the online credential system at least 24 hours in advance of the game being requested. CREDENTIALS MUST BE
 DISPLAYED IN A VISIBLE MANNER AT ALL TIMES.
- ALL credential requests, whether season or daily, must go through MLB's online credential system. This will also be the process for Astros Spring Training, regular season, Wild Card and American League Division Series credential applications.
- Daily credentials will be available at the First Base Entrance, located in the Diamond Lot near the intersection of Preston and Hamilton Streets, four hours prior to first pitch.
- No spouses, guests or children of media members will be issued passes.
- · Credentials are not transferable.
- Credentialed media are also prohibited from requesting autographs. Any violations will result in the immediate revocation of the credential.
- · Credentials may be revoked at any time without cause.

SECURITY: To comply with security measures implemented by Major League Baseball and the Houston Astros, all media will be required to follow the following procedures upon entering Minute Maid Park and while covering the game.

When entering Minute Maid Park, please be prepared to:

- Enter the ballpark at the First Base Entrance, located in the Diamond Lot near the intersection of Preston and Hamilton Streets.
- · Provide photo identification.
- · Sign in at the media entrance.
- Allow bags to be searched upon entering the ballpark.

While covering the game, please be prepared to:

- · Clearly display working credentials at all times.
- · Allow bags and equipment cases to be randomly searched if requested by ballpark security officials.
- Observe credential regulations as set forth by Major League Baseball and the Houston Astros. Only those individuals with the
 proper credentials will be admitted in the clubhouses, on the field and in the press box.

MEDIA SERVICES

PARKING: Working media may park in the B and C lots at Minute Maid Park with a season credential, BBWAA credential or media identification badge. Entrances to these lots are located on St. Emanuel St., Preston St. and Texas Ave.

MAIN PRESS BOX: The press box and broadcast booths are located on the Club Level behind home plate and are accessible from the press box elevator and the elevator at the First Base Entrance (level C) prior to the opening of gates and after the game. The escalators on the main concourse are available at all times.

MEDIA DINING ROOM: Media dining is located in the press box on the Club Level just behind the broadcast booths. There is a monetary

charge per meal. Media dining is open to accredited members of the media only. Spouses/children are not allowed in the media dining room. Cash and credit card accepted.

CLUBHOUSES: Both clubhouses are located on the Service Level and are accessible via the press box elevator. The Astros clubhouse is located on the first base side of the ballpark, while the visiting teams and umpires are on the third base side. Pre- and postgame access rules are determined by Major League Baseball. The Astros clubhouse opens approximately four hours before game time and closes once the team takes the field for batting practice. When the team does not hit outside or under unusual circumstances, the Astros will use their discretion on when to open and close the clubhouse. All times are approximate and subject to change.

General clubhouse rules include:

- · Absolutely no autographs or gifts of any kind.
- Do not sit in the player's chairs.

· No still photography in the clubhouse.

- · No shooting B-roll inside the clubhouse.
- When shooting video interviews, please make sure it is only of the player at his locker or in front of a wall while he is giving the interview. Players should be shot from the chest up.



FIELD: All media must leave the field 45 minutes prior to the first pitch. No person will be allowed on the field unless that individual has credentials expressly specifying field privileges (i.e., club pass, photo pass).

PHOTOGRAPHERS/PHOTO WELLS: In-game access to photo wells is limited to still photographers and rightsholders broadcasting the game. There are four photo wells, located on either side of both the home and visiting dugouts. All photographers must remain in the photo wells while the game is in progress. Photographers are only permitted to change location between innings. No ball - in play or dead - should be handled by anyone other than a ballboy.

PHOTOGRAPHER WORK ROOM: A photographer work room is located on the Service Level behind home plate.

HOUSTON * ASTROS

PRESS CONFERENCE ROOM: The press conference room is located on the Service Level across from the home clubhouse down the first-base side.

NOTES: Game notes, updated Major League statistics, lineup sheets and other pertinent media information will be available near the entrance of the press box on the Club Level two hours prior to first pitch. Box scores, play-by-play sheets and postgame notes will be available in the same area after each game.

MEDIA GUIDES: Media guides are available upon request in the press box from Astros Communications staff members and are available online at MLBPressbox.com.

WI-FI: Wireless Internet access is available in Minute Maid Park. Contact the Astros Communications department for details.

ASTROS ON THE WEB: The official website of the Houston Astros is Astros.com. The site is updated daily with news, statistics, game notes, feature stories and minor league information. The Major League Baseball website, MLB.com, can also be accessed via Astros. com. The Astros also offer a Spanish website, AstrosDeHouston.com. The site features daily news coverage of the team as well as feature stories from international sports writers.

MLB PRESSBOX: With approved registration, media members gain electronic access to numerous Major League Baseball resources by logging onto MLBPressbox.com (on the official MLB website). Some of the information on this site includes: public relations contacts; daily statistical updates; daily game notes; current and archived press releases; media guides; press kits; credential language and media regulations; and historical information about MLB and its entities. In addition, this site provides media the opportunity to download HD-quality video, hi-resolution logos and information on special events for all 30 clubs, as well as headshots of players, coaches, umpires and select executives. All media covering the Astros should register on the MLB Pressbox site to access these resources.

ASTROS ENGLISH RADIO AFFILIATES THROUGH THE YEARS

1962-83 KPRC 950 AM	1991-95 KPRC 950 AM	2013-presentKBME 790 AM
1984-85 KENRIOZO and KRBEKA FM	1996-98 KILT 610 AM	
1986-90KTRH 740 AM	1999-2012 KTRH 740 AM	

ON THE AIR

The Astros TV and Radio broadcasts cover Texas and the Gulf Coast region at home and on the road.

- KTRH 740 AM and KBME 790 AM serve as the flagship radio stations of the Astros 30-plus station English network, and broadcasts all Spring Training games and all regular season games.
- TUDN Radio 93.3 FM and 1010 AM serves as the Spanish flagship radio stations of the Astros.
- AT&T SportsNet SW provides exclusive television coverage of the Astros at home and on the road.

SOCIAL MEDIA

The Astros maintain an active presence on social media which will continue in 2023. The Astros engage, entertain and inform fans through several online platforms, including Twitter (@astros and @losastros), Instagram (@astros-baseball), Facebook (Facebook.com/Astros) and Astros.com. In 2023, fans will enjoy behind-the-scenes access to Astros players and coaches, community events, exclusive fan giveaways and increased fan engagement. We encourage open conversation with our fans and look forward to a social 2023 season!



MAJOR LEAGUE BASEBALL **DRESS GUIDELINES**

Major League Baseball requests members of the media covering our games to dress in an appropriate and professional manner that reflects their respect for their colleagues, the teams and the players they are covering. Clubhouses, dugouts, press boxes, interview rooms and the playing field are working areas, and MLB expects members of the media to adhere to a business casual dress code. In that regard, media members are requested to adhere to following dress guidelines:

Flip-flops are not permitted in clubhouses

HOUSTON *ASTROS - COLDEN

- Jeans should be clean, neat and presentable (e.g., Ripped jeans should be avoided)
- T-shirts bearing offensive, disrespectful or inappropriate messages are not permitted
- Clothing bearing MLB club logos should not be worn in press areas
- · Clothing should be appropriate for a business casual work environment. The following are some non-exclusive examples of apparel that should be avoided:
 - » Sheer or see-through clothing
 - » Excessively short skirts, dresses or shorts (e.g., Cut more than 3-4 inches above the knee)
 - » Tank tops, muscle shirts, one-shouldered or strapless shirts
 - » Clothing exposing bare midriffs or visible undergarments

We ask all members of the media to respect these guidelines. MLB will consider appropriate actions in those cases in which the guidelines are violated.

Major League Baseball Online Audio, Photography and Video Rules

The following are rules established by Major League Baseball regarding the usage of audio, photos and video online during the regular season by non-rightsholders.

- Any media member credentialed to cover a Major League game must notify and receive permission from the host club or Major League Baseball that he/she intends to post audio or video content online.
- The gathering of audio and video content in clubhouses pre-game and post-game is subject to the host club rules regarding electronic media access.
- 3) The manager's pre-game media availability may not be carried live and audio and video postings may be no longer than 120 seconds.
- 4) One-on-one interviews that are posted online with players, team personnel and baseball officials must be pre-arranged, can be posted for a maximum of 72 hours, must be no longer than 120 seconds long and cannot include any game highlights.
- 5) Any video captured within the ballpark, excluding press conferences, must be limited to 120 seconds and cannot be carried live.
- 6) No live or taped audio or video is permitted to be captured by any entities other than rightsholders from 45 minutes prior to game time until the game has concluded.
- 7) The post-game manager's press conference may be captured via video and audio and posted online but may not be carried live. This specific content may be archived for 72 hours.
- 8) Entities credentialed for photography may transmit on-line or display up to seven still pictures or photographs of any Game during its progress; provided, however, that under no circumstances may Bearer display any more than seven still pictures or photographs of any Game during its progress regardless of whether Bearer obtained such pictures or photographs at the Game.

COACHING

ASTROS FRONT OFFICE

ASTROS

SCOUTING + PLAYER DEVELOPMENT

2022 SEASON IN REVIEW

OPPO

THE ASTROS TELEVISION BROADCAST TEAM



○ HOUSTON ★ ASTROS

TODD KALAS

TELEVISION PLAY-BY-PLAY BROADCASTER

- The 2022 season marks Todd Kalas' 31st year as an MLB broadcaster and seventh as the Astros play-by-play voice on television. The Astros have advanced to the ALCS or further in each of Todd's first six seasons with the club.
- · Kalas has won three Lone Star Emmys in the last three sesons for his work on Astros telecasts.
- Todd is the son of Hall of Famer and former Astros broadcaster Harry Kalas.
- Prior to joining the Astros in 2017, Todd spent the previous 19 seasons (1998-2016) as part of the Tampa Bay Rays TV
 broadcast team. While his primary duties for the Rays were as pre- and postgame host and in-game reporter, Todd also
 handled play-by-play duties for hundreds of Rays games on both television and radio during his time there.
- Known for his distinctive voice and personality, Todd grew to be a popular figure with Rays fans as a result of his work on the broadcasts and was a three-time Suncoast Emmy award winner. Prior to joining the Rays, Todd worked with the New York Mets radio (1992-93) and Philadelphia Phillies television (1994-96) broadcast teams.
- A native Houstonian, Todd was born at St. Luke's Episcopal Hospital in Houston while his father, Harry, served as an Astros broadcaster from 1965-70. Harry would later call Phillies games from 1971-2009 en route to a Hall of Fame career.
 When the Phillies and Rays met in the 2008 World Series, Todd and his father called an inning together on radio during Game One of the Fall Classic.
- Todd graduated with a degree in broadcast journalism from Syracuse University, and began his baseball career with the Louisville Redbirds in 1991.
- In past years, Todd has called college football, basketball and baseball games and has been a studio host for NHL and NBA teams.
- Todd and his wife, Michele, reside in Houston.



GEOFF BLUM

TELEVISION COLOR BROADCASTER

- Geoff Blum returns for his 11th season with the Astros TV broadcast team in 2022, which will be his eighth as the everyday color analyst for Astros telecasts. Geoff, who retired after 14 Major League seasons as an infielder (1999-2012), made the transition from the playing field to the broadcast booth in 2013.
- Geoff has won two Lone Star Emmys for his work on Astros broadcasts.
- During his playing career, Geoff had two stints with the Astros, totaling five seasons in Houston (2002-03, 2008-10). Over the course of his tenure with the Astros, Geoff hit .259 with 228 RBI, 46 homers, 77 doubles and a .711 OPS.
- A switch-hitter, Geoff was known as one of the top pinch-hitters and utility players in baseball, appearing at all four infield positions in nine straight years (2000-08). He appeared in the postseason three times in his career (2005-06, 2011).
- Geoff was originally drafted by the Montreal Expos in the 1994 June Draft. Prior to his professional career, Geoff was a standout at the University of California, Berkeley. He also played a season in the Cape Cod League.
- Geoff and his wife, Kory, have four daughters: Mia Lea and triplets Ava, Audrey and Kayla.



JULIA MORALES

TELEVISION SIDELINE REPORTER

- Julia Morales returns for her 11th season as the Astros TV sideline reporter. As a reporter and anchor for AT&T SportsNet,
 Julia serves as the primary in-game reporter on Houston Astros telecasts. She has three Lone Star Emmys for her work covering the Astros.
- Before moving to Houston, Julia worked as a sports reporter for Time Warner Cable News, formerly YNN in Austin, covering a wide range of events, including the Super Bowl, NBA Finals, World Series, and the College Baseball WS.
- Prior to joining the Time Warner Cable sports crew, Julia was the weekend sports anchor/reporter for KYTX-TV in Tyler,
 TX. Julia began her television career at KTEN-TV in Denison, Texas.
- A native of Crandall, TX, Julia spent two years as a "World Famous Kilgore College Rangerette" before graduating from UT Austin, where she was a member of Texas Pom for the Longhorns' 2005 National Championship season.
- Julia and husband Matt had their first baby in 2020 with the birth of daughter Valerie Rose.
- Julia is extremely passionate about animals and serves on the Board of Directors for Houston Pets Alive!, a no-kill animal
 rescue. She and Matt foster rescue dogs in the offseason.

RONT OFFICE ASTROS



® HOUSTON ★ASTROS

ROBERT FORD

RADIO PLAY-BY-PLAY BROADCASTER

- · Robert Ford was named to the Astros radio broadcast team to work alongside Steve Sparks as the play-by-play commentator on Feb. 13, 2013. He enters his 11th season as the radio voice of the Astros. In their 10 seasons, the duo of Robert and Steve have called seven postseasons, including six ALCS and four World Series. The 92 postseason games that they have called in that span are the most in the Majors.
- This offseason, Robert was named the 2022 Texas Sportscaster of the Year.
- Prior to joining the Astros, Robert had served as the radio pre- and postgame host for Kansas City Royals games on 610 AM KCSP, the Royals flagship station, since 2009.
- · Robert has seven years of experience broadcasting minor league baseball, having called more than 800 games during stints with the Binghamton Mets, Kalamazoo Kings and Yakima Bears. In that span, Robert was twice named Frontier League Broadcaster of the Year (2003 and 2004). He also has extensive play-by-play experience in college basketball, including calling games for ESPN in recent years.
- · Robert is a 2001 graduate of Syracuse University, where he earned a bachelor's degree in broadcast journalism.
- · Robert has twice been a finalist for the Esurance MLB Award for "Best Call, TV/Radio," including in 2017 for his call of Alex Bregman's walk-off RBI single in Game 5 of the World Series.
- · Robert lives in Houston and has a daughter, Elena.



STEVE SPARKS

RADIO BROADCASTER

- Steve Sparks was named to the Astros radio broadcast team to work alongside Robert Ford as the color commentator on Feb. 13, 2013. He enters his 11th season on the Astros radio broadcast.
- Since 2015, Steve and partner Robert have called six ALCS' and four World Series. The 92 postseason games that they have called in that span are the most in the Majors.
- · A knuckleballer in his playing days, Steve pitched in the Major Leagues in parts of nine seasons (1995-2004) for the Brewers, Angels, Tigers, A's and Diamondbacks. His best season was in 2001 while with Detroit when he went 14-9 in 35 appearances (33 starts) with a 3.65 ERA while leading the Majors in complete games with eight. He also tallied a career high in innings pitched (232.0) that season.
- · Steve attended Sam Houston State University, where he helped lead the Bearkats to back-to-back Gulf Star Conference baseball titles and an NCAA Division II Regional playoff appearance in 1986 and again in the school's first year at the Division I level in 1987. On Nov. 3, 2017, Steve was inducted into the Sam Houston Letterman's Association Hall of Honor.



MATT BOLTZ

RADIO BROADCAST ENGINEER

- · Matt Boltz enters his ninth season with the Houston Astros and his 23rd overall in Major League Baseball.
- · Matt is the Radio Broadcast Engineer & Producer for the Astros Radio Network. He generates, maintains and produces all live audio for the entire Spring Training, regular season & postseason schedule. Since 2015, Matt and the Astros broadcast team have produced more postseason games 92 than any other team in baseball.
- · In 2020, while MLB was on hold due to the pandemic, Matt started an entertaining Astros podcast, that featured current and former players as guests, with Astros broadcasters serving as hosts.
- · Matt also orchestrates all broadcast material, live commercial inventory, promotions and live interviews with the broadcasters, the front office, the radio flagship and the entire radio network.
- · His offseason duties include editing and archiving all recorded sound, managing and servicing technical elements and assisting with network affiliate relations. Matt also engineers and produces Astroline, the Astros weekly offseason hot stove radio show which has been on the air since 1988.
- · Prior to joining the Astros, Matt served as the Radio Producer Engineer for the Chicago Cubs Radio Network from 2001-2014. During that time, he also engineered game broadcasts for WGN Chicago and Northwestern Wildcats basketball and football programs.
- · Matt resides in Pearland, Texas, with his wife, Melissa, and their two children: Emma Lucille and Theodore Matthew.

NFORMATION

THE ASTROS SPANISH RADIO BROADCAST TEAM



FRANCISCO ROMERO

SPANISH RADIO BROADCASTER

- Francisco Romero enters his 16th season of play-by-play on the Astros Spanish radio network and has called over 2,000 games in his career, including six no-hitters and a perfect game.
- Francisco and partner Alex Treviño are one of the longest-tenured broadcast duos in the Majors. The two have been a team since 2008, and have called 92 postseason games since 2015, which is the most in baseball in that span.
- Prior to coming to Houston, he spent five seasons broadcasting Milwaukee Brewers games in Spanish on Telemundo Wisconsin. His MLB broadcasting experience also includes selected Minnesota Twins games over five seasons (2003-08).
- wisconsini. In MLD Broadcasting experience also includes selected minites of a living games over live seasons (2003-06).

 His Major League broadcast debut was for the Arizona Diamondbacks on Telemundo Arizona in 1999, and he spent two years on Diamondbacks broadcasts from 1999-2000.
- Other Major League broadcasting experience includes select games on Spanish Radio with the Cincinnati Reds in 2005.
 Francisco also spent four seasons as the play-by-play broadcaster and pre- and postgame show producer on Spanish radio broadcasts for the Triple A Tucson Sidewinders of the Pacific Coast League.
- Additional sports broadcasting experience includes both football and basketball for the University of Arizona Spanish Radio Network (1999-present), as well as three seasons on the Arizona Cardinals radio halftime report.
- In 2015, Francisco and his broadcast partner Alex had the distinction of starting the Spanish broadcast efforts for the Kansas City Royals as they were asked to simulcast for both markets (Houston and Kansas City) during the Royals Hispanic Heritage Celebration while playing the Houston Astros.
- Francisco and Alex also currently produce a series of webisodes for the Astros Spanish social media channels.
- Francisco has been part of three Spanish broadcast effort debuts (Brewers, Reds and Royals) and is the only Spanish broadcaster to have broadcast games for six different MLB teams (D-backs, Brewers, Twins, Reds, Royals and Astros).
- In addition to broadcasting baseball games, Francisco was the English as a Second Language instructor for the Arizona Diamondbacks and the Chicago White Sox (extended Spring Training) players from 1998 - 2001.
- A graduate of the University of Arizona, Francisco spent 10 years as the sports anchor for the Telemundo affiliate in Tucson, Arizona, as well as one year as general assignment reporter.
- As a sports anchor/reporter for Telemundo, Francisco has covered some of the most important sports events in the
 world, such as: MLB World Series and All-Star Games, the Super Bowl, NBA Finals, Road to the World Cup, NCAA Basketball
 Tournaments, NCAA Softball Tournaments, NCAA Baseball Tournaments, NASCAR and Championship Boxing.
- In 2005, Francisco was inducted into his High School Media Hall of Fame, Pueblo High School in Tucson, Ariz. Francisco
 was also elected to the Pueblo High School Warrior Foundation Hall of Fame Class in 2017.
- He earned a 2004 Emmy Award from the Rocky Mountain Chapter in the sports reporting category; that same year he also earned the Communicators Award for sports reporting. In 2003, the Arizona Daily Star named him as one of the Top 100 Sports Figures of Southern Arizona.
- In 2014, the Association of Sports Broadcasters of Nicaragua invited Francisco to speak on MLB broadcasting.
- Francisco was ranked No. 3 in the Top 100 Sports Figures of Southern Arizona by the Arizona Daily Star, behind former Astros pitching coach Brent Strom and former Astros bullpen coach Craig Bjornson in 2017.



ALEX TREVIÑO

SPANISH RADIO BROADCASTER

- Alex Treviño returns for his 28th season as color analyst on the Astros Spanish radio network. He and partner Francisco Romero have been a team since 2008, making them one of the longest-tenured teams in baseball. The two have called 92 postseason games since 2017, which is the most in the Majors in that span.
- Alex joined the Astros broadcast booth in 1996 and has called more than 3,000 Astros games, 12 postseason appearances and four World Series (2005, 2017, 2019, 2021 and 2022).
- Alex's 27 seasons in the broadcast booth are the most in franchise history by a Spanish broadcaster, besting Orlando Sanchez Diago's record of 21 years.
- A native of Monterrey, Mexico, Alex spent 13 seasons playing in the Majors, primarily as a catcher, including the 1988-90 seasons with the Astros. He also spent time with the Mets, Reds, Braves, Giants and Dodgers. While with the Mets in 1980, he threw out 44% (47 of 106) of attempted basestealers, which was tops in the NL. Later in his career, while with the Dodgers on June 13, 1986 vs. the Padres in San Diego, he was part of history when he and pitcher Fernando Valenzuela formed the first Mexican-born battery in Major League history.
- · Alex' older brother, Bobby Treviño, played in the Major Leagues as an outfielder for the Angels.
- Alex hit a career-high .290 while serving as Houston's backup catcher in 1989 and hit .364 (32x88) in 25 starts.
- He played in 939 Major League games and had a .249 lifetime average.
- In September 2014, Alex was inducted into the Houston Baseball Media Wall of Honor for his significant and lasting contributions to the landscape of Houston baseball through his work in broadcasting.

*ASTROS

DIRECTOR, COMMUNICATIONS

- Steve Grande (@AstrosGrande) is in his 16th season (2008-23) as a full-time member of the Houston Astros Communications staff, his first full season as Director of Communications.
- In addition to his day-to-day media relations and communications duties, Grande is responsible for coordinating front
 office, manager, coach, and player interview requests, producing the Astros media guide, overseeing the production of the
 department's baseball information, reviewing all season credential requests and is the media and scheduling coordinator
 for the Houston College Classic and the Houston Winter Invitational.
- Grande travels on the majority of the club's road trips and has traveled on select road trips in each of his 15 full-time seasons.
 He has worked 15 Spring Trainings, 17 playoff series (2022 ALDS, 2022 ALCS and 2022 WS; 2021 ALDS, 2021 ALCS, 2021 WS; 2020 NLDS; 2019 ALDS, 2019 ALCS, and 2019 WS; 2018 ALDS and 2018 ALCS; 2017 ALCS and 2017 WS; 2015 ALDS; 2010 NLCS) and the 2015 AL Wild Card Game, as well as the 2017 and 2018 Major League Baseball All-Star Game.
 Additionally, he helped plan and coordinate the media aspects of MLB's 2012 and 2013 Urban Invitational in Houston.
- Prior to joining the Astros full-time in 2008, Grande split his 2007 season interning in the Media Relations departments for the then Florida Marlins and the Astros.
- Grande also has experience outside the sports industry while working at two different public relations entities, both based out of Austin, Texas. In 2006, Grande got his professional start as an intern with BookPros Publishing Company in their publicity department. He moved on to intern for the public relations agency GCI Read-Poland in their public affairs department before pursuing a career in sports.
- Grande received his bachelor's degree in public relations with a minor in business from Texas State University-San Marcos in May of 2006. A native Houstonian, Grande graduated from Klein Oak High School in Spring, TX. He resides in Tomball with his wife, Ginny, and their two sons, James (5) and Wesley (2).



RACHEL CATON

MANAGER, BUSINESS COMMUNICATIONS

- Rachel Caton enters her second full season as a member of the Houston Astros Communications staff after joining the team in July 2021.
- Caton is responsible for the organization's business PR and communications, as well as internal and external publications, including the monthly Game Day Magazine. She will also assist in day-to-day media relations and be the main contact for any community or special event.
- Prior to joining the Astros, Caton spent 12 seasons working in college athletics and came to the Astros after a year as the
 Director of Football Communications at Army West Point, where she handled the day-to-day football PR and social media
 for the Black Knights, along with overseeing the communications team covering 30 sports.
- Caton has a strong baseball background, spending nine seasons as a Division I baseball communications contact at Baylor University, Army West Point, Pepperdine University and the University of Southern California.
- Caton also assisted with football media relations at Baylor University as a secondary contact for two seasons and a tertiary contact at Boise State for one season.
- Caton's career started as a student-intern in the communications offices at the University of Washington and the University
 of Southern California. She was a two-season communications fellow for the Pac-12 Conference office and she also
 completed an internship with the Los Angeles Dodgers in community affairs, along with a high school internship for the
 single-A Rancho Cucamonga Quakes.
- Caton is a two-time graduate of the University of Southern California, with a bachelor's in communications, a minor in news, media and society and a master's in communication management.

NON

ASTROS FRONT OFFIC

PLAYER DEVELOPMENT

EVIEW

PPONENTS

HISTORY AND RECORDS

RAINING

ASTROS COMMUNICATIONS STAFF



○ HOUSTON ★ASTROS ← GOLDE

MESHACH SULLIVAN

SENIOR COORDINATOR, COMMUNICATIONS

- · Meshach Sullivan is in his fifth season as a full-time member of the Houston Astros Communications staff.
- In addition to contributing to the day-to-day media relations responsibilities, Sullivan oversees media credentials, prepares
 the press box for every home game, writes content for the Astros media guide and contributes to the Astros Gameday
 Magazine.
- Sullivan first joined the Astros Communications department as a summer intern in 2018.
- Before joining the Astros organization full-time, Sullivan was a full-time High School Sports Reporter for The Beaumont Enterprise. Sullivan received his bachelor's degree in broadcast journalism from Texas Southern University in May of 2017.
- While at TSU, Sullivan was an intern at The Houston Forward Times and received a scholarship from the National Newspaper Publishers Association (Black Press of America). After graduating from TSU, Sullivan became a freelance sports reporter for the Houston Chronicle and The Galveston Daily News.
- A native of La Marque, Texas, Sullivan graduated from Dickinson High School in Dickinson, TX.



RYAN POSNER

COORDINATOR, COMMUNICATIONS

- Ryan Posner enters his first full season as a member of the Houston Astros Communications staff, joining full-time in March 2023
- Posner spent the previous five baseball seasons as the media relations manager for the Sugar Land Space Cowboys and then-Sugar Land Skeeters. He handled all baseball, business and special-event communications for the franchise, which was a member of the independent Atlantic League of Professional Baseball prior to becoming the Triple A affiliate of the Houston Astros in 2021. He also assisted with Space Cowboys social media, predominantly in live-game coverage, and other various marketing initiatives.
- Posner graduated from San Diego State University with a bachelor's degree in journalism and a minor in marketing. While at San Diego State, he worked for the independent student-run newspaper, "The Daily Aztec," covering the men's basketball and baseball teams, and serving as the sports editor his senior year.
- · Posner is a native of Poway, CA., and graduated from Mt. Carmel High School in San Diego, CA.

ASTROS ON-FIELD STAFF



Alex Herko
Director of
Content



Evan Triplett Team Photographer



Matt Rewis Content Producer



Jenloy Herrera Spanish Translator



Michael Eng Content Producer



Matt Blum Content Producer

2023 SEASON

MINUTE MAID PARK



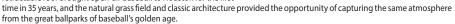
READY 2REIGN

The 2023 season marks the 24th year of baseball at Minute Maid Park. The venue has hosted numerous special events, including the 2004 All-Star Game and Home Run Derby, the World Series (2005, 2017, 2019), the 2014 Civil Rights Game, Super Bowl LI Opening Night, major concert events, weddings, graduations, galas, and COVID-19 vaccine drives.

○ HOUSTON ★ ASTROS


The year 2000 saw something the grand old game of baseball had not experienced since 1964 — a Major League team in Houston playing on natural grass outdoors. While clear skies and real grass were welcome additions for fans, the Bayou City hardball-faithful also enjoyed another first, Minute Maid Park's 242 foot-tall retractable roof. More than 3 million fans embraced the new ballpark in its inaugural season. Since then, the club has welcomed more than 55 million visitors during the facility's 22-season tenure.

Minute Maid Park has become a welcome home for the Houston Astros and has ushered in a new era of Major League sports in the city. With the downtown ballpark, Houston continues to stand on the forefront of modern stadium construction that began with the club's previous home – the Astrodome. The park's retractable roof brought open-air baseball to Houston for the first



Approval of the ballpark, however, was not limited to the applause of the fans. Less than one calendar year after its opening, Minute Maid Park had already been recognized on local, state and national levels with several awards. The following are the first three major awards with which the new home of the Astros were honored:

- Greater Houston Preservation Alliance, 2000 Good Brick Award. The President's Award was presented to former
 owner Drayton McLane, the Astros and the Harris County-Houston Sports Authority for the renovation of the 1911 Union
 Station building. The Good Brick Awards are presented annually in recognition of leadership and excellence in historic
 preservation.
- Most Outstanding Civil Engineering Project. This honor came from the Texas Section of the American Society of Civil Engineers (ASCE), a professional organization that represents the vast majority of civil engineers.
- National Honor Award for Engineering Excellence. This national recognition for engineering excellence came from the American Consulting Engineers Council (ACEC). This honor stamped Minute Maid Park as one of the top 24 engineering projects among all buildings and civil works projects nationally.
- **LOCATION:** Minute Maid Park is located at 501 Crawford Street on the northeast end of downtown Houston. Situated near the George R. Brown Convention Center, Discovery Green and BBVA Compass Stadium, the ballpark is located one block west of U.S. 59 and is bound by Congress Avenue on the north, Texas Avenue on the south, Crawford Street on the west and Hamilton Street on the east.
- **HISTORY:** The idea for a public-private financing drive for a downtown Houston ballpark was conceived in 1996. Fourteen leading Houston companies joined together to form the Houston Sports Facility Partnership. The Partnership agreed to provide a \$35 million interest-free loan with no repayment due until 10 years of ballpark operation had passed. With the Partnership's initial commitment, the Harris County-Houston Sports Authority had the support it needed to present a ballpark proposal to the public in November 1996. Voters approved the \$250 million project.





ALL-STAR GAME: In 2004, Minute Maid Park played host to the 75th Major League Baseball All-Star Game. More than 350,000 people participated

HOUSTON * ASTROS

in All-Star Week activities, which included the Futures Game, the Legends/Celebrity Softball Game, and the Home Run Derby - all of which took place at Minute Maid Park - in addition to the John Hancock All-Star Fan Fest. The week culminated with the All-Star Game and a 9-4 American League win over the National League squad. Four Astros played for the National League squad, including the NL starting pitcher Roger Clemens, Carlos Beltran, Jeff Kent and Lance Berkman.

GAMES: The Houston Astros FIRST and New York Yankees played an exhibition game on March 30, 2000, with Houston winning 6-5. The Astros hosted the Philadelphia Phillies in the first official regular-season game on April 7, 2000, with Philadelphia winning 4-1.

ARCHITECT: The Architect of Minute Maid Park was HOK Sports Facilities Group, along with Construction Manager Brown & Root Services, a business unit of Halliburton Company.

NAME: On June 5, 2002, the Houston Astros and The Minute Maid Company announced that they had expanded their relationship to create a long-term marketing and community partnership. The multi-year partnership agreement included naming rights for the downtown ballpark, rechristening the field "Minute Maid Park."

The partnership agreement also stipulated the pouring rights for products of The Coca-Cola Company, ongoing advertising and marketing programs, and a commitment by Minute Maid to support youth baseball programs in the Houston area.

The Minute Maid Company is an operating unit of The Coca-Cola Company and the flagship of its worldwide fruit beverage business. The Minute Maid Company has been headquartered in Houston since 1967.

Houston's downtown ballpark was originally named Enron Field on April 7, 1999, and was renamed Astros Field on Feb. 27, 2002, by an agreement between the Houston Astros and Enron Corporation.

SIZE: The building dimensions cover 28.97 acres of gross square footage, a total of 1,263,240 square feet. The height is 93 feet to the last seating tread. equivalent to a nine-story building.

TRAIN: A replica of a 19th century locomotive (circa 1860) and linked coal tender is a fan favorite. The train provides an architectural icon which combines sight, sound and motion for a dynamic entertainment and celebration feature. It also provides a link to the past for Houston and the Union Station site. The train was designed by Uni-Systems and built by SMI & Hydraulics, which also provided the transporters for the retractable roof. Weighing close to 50,000 pounds, the train runs some 800 feet along the low roof track on the west side of the ballpark.





NEW YORK YANKEES VS. HOUSTON ASTROS **MARCH 30, 2000**

R н Ε New York 000 5 6 0 002 000 a Houston 04x

HR: New York - O'Neill, Ledee HR: Houston - Ward Clemens, Erdos (6) and GRIMSLEY (7) Gooden, Cabrera (6), Perez (7), J. POWELL (8), Wagner (9, S) Time: 2:50 Attendance: 40,624

LINEUPS

Yankees	Astros	
Knoblauch, 2b	Biggio, 2b	
Jeter, ss	Cedeno, cf	
O'Neill, rf	Bagwell, 1b	
Williams, cf	Caminiti, 3b	
Martinez, 1b	Alou, rf	
Spencer, If	Hidalgo, If	
Posada, c	Meluskey, c	
Brosius, 3b	Bogar, ss	
Clemens, p	Gooden, p	

REGULAR SEASON OPENER





PHILADELPHIA PHILLIES VS. HOUSTON ASTROS **APRIL 7, 2000**

R н Philadelphia 000 000 220 4 6 0 Houston 000 000 100 5 0

HR: Philadelphia - Rolen, Gant HR: Houston - Hidalgo WOLF, Gomes (8, S) DOTEL, Henry (7), J. Powell (9) Time: 2:43 Attendance: 41,583

LINEUPS

Phillies	
Glanville, cf	
Gant, If	
Abreu, rf	
Rolen, 3b	
Brogna, 1b	
Lieberthal, c	
Morandini, 2b	
Arias, ss	
Wolf, p	

Astros

UNION STATION: According to HOK's design

platform, the most literal tie between Houston's past and its new ballpark is a physical line to Union Station. On March 2, 1911, Houston's second downtown Union Station, rebuilt at a cost of \$500,000, opened its doors for the first time. In the 104 years since, it has served as an epicenter of the city's population growth, been a catalyst for commercial evolution, and become an identifying landmark within the downtown skyline.

Houston was once described as "Where 17 Railroads Meet the Sea". An article in a 1913 issue of "The



Rotarian" called Houston the "City of First Consideration" and "The Largest Manufacturing City in the Southwest." Union Station was at the center of it all, the hub of a strong industrial municipality that specialized in oil, rice, sugar and lumber. The historic landmark has also served as a shelter for hurricane refugees and has been visited by Presidents of the United States.

Trains with names such as Acadian, Argonaut, Katy Flyer, California Special, Lone Star, Orleanean and Pioneer made hundreds of stops at Union Station during its active period (1911-1974). Other trains with monikers such as Sam Houston Zephyr, Southerner, Sunset Limited, Sunshine Special, Texas Chief, Texas Eagle, Texas Rocket and Valley Eagle routinely picked up passengers there as well.

The first-floor Great Hall still includes much of Union Station's original architectural work. It currently serves as a general reception area for guests, functions as an event space, and houses the Astros Team Store. Each Astros fan who enters Minute Maid Park through Union Station retraces the steps of passengers who boarded trains in another era.

Today, the conference rooms and event spaces occupying the second and third floor of the renovated Union Station at Minute Maid Park (open 365 days a year) are named after some of the trains listed above. They are honored as both a tribute to hardworking rail personnel and in remembrance of Union Station's historic importance.

The Houston Astros executive offices occupy the fourth and fifth floors of the building. The sixth floor houses the Roof Deck and Club House at Union Station, where groups of up to 100 people can watch Astros baseball with scenic views of downtown Houston as a backdrop.

Though it sat vacant for a quarter century from 1974-1999, the former transit hub has re-taken its rightful place on the Houston skyline, now serving as the gateway to Astros baseball and remaining an important landmark in downtown Houston.

MINUTE MAID PARK FIRSTS

First Game:	April 7, 2000 vs. Philadelphia Phillies
Astros Starting Lineup:2B Craig Biggio, CF Roger Cedeno,	I B Jeff Bagwell, 3B Ken Caminiti, KF Moises Alou, LF Kichard
E . D. I	
First Pitch:	
First Game Time And Temperature:	
First Batter:	
Winning Pitcher:	
Losing Pitcher:	
First Save:	
First Hit:	
First Astros Hit:	
First Run: Philli	
First Astros Run:	
First Single:	
First Double:	
First Triple:	
First Home Run:	Rolen in the 7th
First Astros Home Run:	Hidalgo in the 7th
First Grand Slam:As	
First Inside-the-park Home Run:SS Adam Evere	tt on Aug. 6, 2003 off New York Mets LHP Pedro Feliciano
First RBI:	Rolen in the 7th inning
First Putout:	Eusebio on a strikeout of Phillies LF Ron Gant
First Error: Phillies C Tom Prince in the 5tl	h inning trying to catch Biggio stealing second on April 8
First Stolen Base:	
First Caught Stealing: Phillies RF Bol	oby Abreu in the 4th inning (Eusebio To Bogar) on April 9
First Strikeout:	Gant swinging in the 1st inning
First Walk:	Bagwell in the 1st inning
First Day Game:	Saturday, April 8, 2000 At 2:05 p.m. vs. Philadelphia
First Cycle:	
First Astros Cycle:	
First No-Hitter:	

PLAYING FIELD: Featuring Platinum TE Paspalum grass, the playing surface covers 2.5 acres.

The drainage and irrigation systems include 6,682 linear feet of perforated pipe and 4,406 linear feet of PVC pipe, respectively. A total of 51 irrigation heads help make the job for Head Groundskeeper Izzy Hinojosa and his staff much easier.

All grassed areas of the playing field are also constructed to USGA golf green construction specifications, allowing for excellent drainage and a growing media which is ideal for maintaining high-performance turfgrass.



SOUNDS: More than 400 speaker cabinets are

scattered throughout the seating areas and almost 1,000 are found along the concourses. The speakers are distributed throughout the ballpark to have cabinets as close to the fans as possible.

THE ROOF: Architects from the HOK Sports Facilities Group recommended early on that a retractable roof would be appropriate for the Texas climate. Since building the first retractable-roof ballpark – the Skydome in 1989 – designers have crafted several kinds of retractable roofs. Some, for instance, open only over a small central section. The roof at Minute Maid Park, however, retracts completely off the ballpark to reveal the largest open area of any retractable roofed baseball stadium in existence today. A total of 50,000 square feet of glass in the west wall of the retractable roof gives fans a view of the Houston skyline, even when the roof is in the closed position.

Uni-Systems provided the technical expertise to design the best roof structure for Minute Maid Park. Mechanized roof panels open and close in 14-20 minutes. The roof moves back and forth an estimated 160 times a year, a distance of 14.6 miles. To cover the ballpark, steel panels roll in sequence along tracks on the east and west sides of the stadium. When the roof is open, the southern and northern panels, each of which measures 537 by 120 feet and weighs 1,905 metric tons, rest at the north end below the large middle section with its dimension of 589 by 242 feet and a weight of 3,810 metric tons. Designers determined the roof's shape – lower side panels flanking the high center panel – by tracking a batted baseball's hyperbolic flight path. Forged steel wheels, 140 in total, measuring 35 inches in diameter transport the three roof panels.

partner, Aramark, unveiled a \$1.8 million renovation to Minute Maid Park's main concourse, featuring eight new food and beverage concepts. As part of the transformation to enhance the dining experience, the Astros and Aramark completely overhauled the look and feel of the stands by re-branding each concept with a new name and menu, adding more vibrant signage and lighting, and introducing contemporary color schemes and decor. With the 2014 extension of the Astros and Aramark partnership, future enhancements will continue to incorporate fan feedback and market research into the development and design of new menu concepts and dining options throughout Minute Maid Park. In addition, they will explore new and unique ways to showcase Houston's cuisine and culinary talent, such as local top chefs Jimmy Coatsworth and Scott Strickland who have partnered with Aramark to bring their signature menu items to Minute Maid Park.

TECHNOLOGY: Following the 2010 season, the Houston Astros installed two new, high-definition video boards and a large ribbon board at Minute Maid Park in time for the start of the 2011 Major League Baseball season. The new primary video board is located in right field and measures 54 feet high and 124 feet wide (approximately 6,695 square feet), making it the third-largest board of its kind in the Major Leagues when installed. The Astros previous video board that had been in the ballpark since its inception in 2000 was 26 feet high and 45 feet wide. Additionally, the Astros have the largest video board in the Major Leagues featuring 1080i display format. A smaller video board, measuring 24 feet high by 40 feet wide, was installed in left field, and a ribbon board, stretching from foul pole to foul pole and more than 1,000 feet long, was also added. A speed pitch board and an old-fashioned, manually-operated scoreboard keep fans on top of the action in the ballpark and in every other big league venue. When it opened in 2000, Minute Maid Park was the first major sports facility to feature a closed-captioning board for the hearing impaired. Prior to the 2023 season, the video boards and ribbon boards in the stadium were replaced with new 4K Samsung LED boards. Ross Video now powers the control room and integration allowing the Astros to provide fans with award-winning special video features and effects created by Astros Productions.

RENOVATIONS: Prior to the 2017 sesaon, the Astros made major renovations to the center field area. The center field area is now home to new concessions including fan-favorites Shake Shack, Torchy's Tacos and Pluckers, the Lexus Club, retail and more. Following the 2019 season, the Houston Astros renovated the suite level to create the Michelob Ultra Bar. In addition, a new club, Gallagher Club, was added down the left field line to hold up to 120 people.

AINUTE MAID

CEMENT THE DY

O HOUSTON *ASTROS O GOLDEN & G

MINUTE MAID PARK BY THE NUMBERS		
MMP SEATING		
Total Seating: 41,592 Diamond Club: 343 Insperity Club: 178 Gallagher Club: 116 Lexus Field Club: 100 Field Boxes: 9,531 Dugout: 6,297 Crawford Boxes: 640 Bullpen Boxes: 2,334 Center Field: 407 Club Level: 4,739 Mezzanine: 1,489 Suite Level: 1,753 Terrace Deck: 3,097 View Deck: 7,885 Outfield Deck: 2,683 Disabled Seating (all levels): 741 spaces Home Plate to First Row Spectator: 49 feet 1st/3rd Base to First Row Spectator: 43 feet 1st/3rd Base to First Row Spectator: 57 feet Right/Left Field seats to Foul Line: five feet		
ONSTRUCTION FACTS		
Miles around Main Concourse: 1/3 of a mile; you would have to circle the concourse 79 times to equal the length of the Houston Marathon. Main Concourse Width: 45 feet Upper Concourse Width: 52 feet Honda Club Concourse Width: 52 feet PUBLIC RESTROOMS Total Men's: 54 feet Total Women's: 55 fotal Hen's: 56 fotal Family: 57 fotal Family: 57 fotal Family: 57 fotal Family: 57 fotal Family: 58 fixture Ratios: 59 fixture Ratios: 50 fixture Ratios: 50 fixture Ratios: 51 for every 70 women, 51 for every 70 women, 52 for every 70 women, 53 for every 70 women, 54 for every 70 women, 55 fixture Ratios: 57 fotal Family: 58 fixture Ratios: 58 fixture Ratios: 59 fixture Ratios: 50 for every 70 women, 50 for every 70		

FROM THE OUTSIDE Enclosed on-site parking:....

ballpark with street parking excluded

Entry Points:..... Ticket Windows:

Reserved on-site parking: ______2,040 spaces
Off-site parking: ______25,179 within a half mile of the

..96 spaces



HOUSTON * ASTROS

BOB FORD

ASTROS PUBLIC ADDRESS ANNOUNCER

- The 2023 season marks Bob's 30th as the Astros Public Address Announcer.
- Bob first joined the Astros in 1994 and has been with the organization ever since, announcing the final six seasons in the Astrodome as well as the MLB All-Star Game in 2004, the Astros World Series runs in 2005, 2019 and 2021 and the Astros World Series Championships in 2022 and 2017.
- He began his career as a PA announcer at Galveston's Pony-Colt Stadium at the age of 13 where he played shortstop and first base two nights a week and served as PA the other three nights.
- Bob started in radio at the age of 15 at Galveston's KGBC and KILE stations. He spent more than 20 years on the radio in the Houston market on KXYZ, KAUM, KSRR 97 Rock, KLOL Rock 101 and KZFX Z107 where he worked with longtime Houston DJ Crash Collins on the "Bob & Crash" morning show.
- He also served as the backup PA announcer for the Dallas Cowboys at Texas Stadium, and was the image voice for the Cowboy's Silverstar Network.
- Bob currently owns and operates Bob Ford Productions, Inc. and has been doing voice-overs for radio and TV since 1986. He voiced award-winning projects for PBS, Showtime, Encore and Cartoon Network as well as TV and radio stations coast to coast.
- · Bob was inducted into the Texas Radio Hall of Fame in 2021.
- The 2023 season also marks Bob's 10th as the PA Voice of TDECU Stadium for University of Houston football.
- Bob is also the PA announcer for the Houston Roughnecks of the XFL.
- Bob is married to the late Pamela Terry from Humble, Texas. He has three sons: Chris (32), Charlie (30) and Colton (28).
- · He is a fifth-generation Galvestonian, and still lives on the island.

MLB GUIDELINES FOR THE MOVEMENT OF RETRACTABLE ROOFS

The decision as to whether a game begins with the roof open or closed rests solely with the home club.

If the game begins with the roof open: it shall be closed only in the event of impending rain or other adverse weather conditions. The decision to close the roof shall be made by the home club, after consultation with the Umpire Crew Chief.

The Umpire Crew Chief shall notify the visiting club, which may challenge the opening of the roof if it feels that a competitive imbalance will arise. In such an event, the Umpire Crew Chief shall make a final decision based on the merits of the challenge.

Once the roof is closed during a game, it shall not be re-opened.

<u>If the game begins with the roof closed</u>: it may be opened when, in the opinion of the home club, the climatic environment has reached a level where fan comfort and enjoyment will be best served by opening the roof to the natural atmospheric conditions. Notwithstanding the foregoing, the following guidelines should be applied to opening the roof during a game.

- > The roof may only open once during a game.
- > The Umpire Crew Chief will be notified at the commencement of the inning that the roof will be opened at the inning's conclusion.
- > The Umpire Crew Chief shall notify the visiting club, which may challenge the opening of the roof if it feels that a competitive imbalance will arise. In such an event, the Umpire Crew Chief shall make a final decision based on the merits of the challenge.
- > The opening of the roof shall only commence between innings.

2022 SEASON IN REVIEW

PLAYER DEVELOPMENT

ASTROS FRONT OFFICE

ASTROS COACHING STAFF

2023 OPPONENTS

> HISTORY IND RECORDS

441

Minute Maid Pab

○ HOUSTON ★ASTROS **■ COLDE**

Barton Marlow Empire Construction Structural Steel: Hirschfeld Steel Company Electrical: Fisk Electric Company Concrete: Hensel Phelps Construction Grass: Milberger Turf Sales Mechanical:......Way Engineering Company

A VENUE FOR ANY EVENT

Anniversary Celebration, 2010

MD Anderson's 75th Anniversary

Microsoft WPC Conference

Taylor Swift's 'Speak Now'

Starbucks Vice President's

- 2000 George Strait Music University of Houston Festival yn Commencer
- Annual Houston College Classic One Houston United Fundraiser for Hurricane Allison

THE HEAD COVY THE WEIGH

- Harmon (with Fred Couples and other professional golfers) 2003 American Idol Auditions 2004 Bud Bowl Concerts, Staind & Madonna's 'Sticky & Sweet'
- tour, 2008 The Rachael Ray Show: Brides of Harris County wedding Coca-Cola Super Bowl Batting Practice
- special, 2008 41@80 - President George The Boy Scouts 100th
- Lakewood Church Faster Service 2004 Futures Game
- Birthday Party 2004 Home Run Derby
- 2004 All-Star Game
- Anniversary Gala
- 2006 CONCACAF Champions

- President Obama Fundraiser
- Paul McCartney 2012 "On the (Fall and Spring) Run Tour Redstone Golf Event Beyoncé and Jay-Z "On the Run celebrating the life of Butch
 - Tour", 2014 Taylor Swift *1989 World

CEMENT THE DY

- Tour", 2015
- Cricket All-Stars, 2015

GOLDEN

- Super Bowl LI Opening Night, 2017
- 2017 Geico Bassmaster Classic
- American Tour
- The Eagle Tour with Chris on "An Evening with the Eagle"tour
- COVID-19 Vaccine Drives
- Two Bad Bunny "World's Hottest



FIRST LEVEL SECOND LEVEL THIRD LEVEL PHILLIPS 66 DIAMOND CLUB CLUB BOX HOMEPLATE - HONDA CLUB LEVEL TERRACE DECK HOME PLATE FIELD BOX II INSPERITY CLUB FIFI D ROX III CLUB I - HONDA CLUB LEVEL TERRACE DECK INFIELD DUGOUT BOX A CLUB II - HONDA CLUB LEVEL TERRACE DECK OUTFIELD FIELD BOX IV - SEC. 132-134 VIEW DECK I DUGOUT BOX B FIELD BOX V - SEC. 104-108 POWER CLUB - HONDA CLUB LEVEL LANDRY'S CRAWFORD BOXES VIEW DECK II DUGOUT BOX C CHEVY MEZZANINE OUTFIELD DECK I PARTY DECK DUGOUT I RIII I PEN ROYES OUTFIELD DECK II JIM BEAM BOURBON BAR DUIGNUT II FIFED CLUB THE ULTRA CLUB PATIO DUGOUT III BATTERS EYE BOX BUDWEISER BREW HOUSE FIELD BOX A FIELD BOX I

A JUICY TWIST ON TRADICIÓN JUGOSO TOQUE A LA TRADICIÓN

